2019 MEDIA GUIDE



FEAM INFORMATION Alphabetical/Numerical Roster	40 41
2018 SEASON IN REVIEW	
2018 Season Recap	. 63 63 4-68
RECORDS & HONORS	
Regular Season Records	7-90 1-94 5-98
Fop Single-Game Performances 100 Fop Single-Game Performances 100 Foar-by-Year Team Statistics	-102
All-Time All-Conforance 107	-106

Early Football Beginnings	134
Memorial Stadium	136
UND Traditions	137
Sitting Bull Trophy	138
Nickel Trophy	138
Potato Bowl USA	139
UND in the Pros	140-143
UND Coaching History	144
UND in the Postseason	145-164

FOOTBALL HISTORY

CREDITS


The 2019 University of North Dakota football media guide is a production of the UND Athletics Communications office. The guide was written and edited by assistant director of athletic communications Alec Stocker Johnson with help from Senior Assistant AD for Athletic Communications Mitch Wigness. Editorial assistance was also provided by the UND football staff. Action photos by Russ Hons, Kory Wallen, Eric Clausen, Tyler Ingham, Ryan Hellevang, Gene Richter and Allen Sorbo. Action photos from 2001 by Chuck Kimmerle except where noted. Special thanks to the Washington Redskins and Winnipeg Blue Bombers for allocated photo use. All other photos are UND athletics file photos except where noted.

Cover design by Amy Chandler, UND Athletics.

Special thanks to the keen editing eyes of former North Dakota letterwinners Corey Colehour (1964-66) and DeWayne "Dewey" King (1945-46, 1948).







Stretching out from the banks of the scenic English Coulee, the 548-acre University of North Dakota campus has been nationally recognized for its landscaping and beauty. The 240-plus buildings demonstrate both classic university architecture blended with more futuristic facilities in the Aerospace

graduate students, 220 law students, and 290

medical students - come from every state in

the union and more than 85 countries.







complex. UND's newest additions are the Gorecki Alumni Center, nationally recognized for its environmentally friendly sustainability features, Robin Hall, a privately-funded headquarters for the school's Unmanned Aircraft Systems division; the College of Engineering and Mines' Collaborative Energy Center, a private-public project dedicated to campus-wide academic and research partnerships with the oil and gas industry; the remodeled and expanded energy-efficient and environmentally conscious Education Building, the \$20 million Wellness Center, University Place, an innovative apartmentstyle residence hall, the \$124-million School of Medicine and Health Sciences building; a renovated and expanded School of Law; the High Performance Athletics Center; and a renovated Wilkerson Hall, which will provide more dining options and gathering space for students.

With 243 fields of study and nearly 3,000 courses, including internationally recognized programs in aviation, aerospace, and unmanned aircraft systems, UND has a vast array of educational choices. The most popular programs include engineering, health professions, business, aerospace, and education, The University is characterized

- The University of North Dakota (UND) is the state's oldest and largest University, with nearly 15,000 students and 200+ fields of study.
- UND offers opportunity at an affordable price tag.
 UND's tuition and fees and room/meal plans cost
 \$4,000 less per year than the national average for four-year public universities (College Board).
- With 3,000 courses, nearly 40 online degree programs, and 80 graduate education programs; UND has more offerings than any higher education institution the state.
- UND's diverse student body represents all 50 states and over 60 countries.
- NCAA Division I athletics gives UND fans across the country something to look forward to every season.
- The state's flagship research university, UND has a reputation for research and scholarship in health sciences, energy and the environment, aerospace, and entrepreneurship.
- UND is one of only 47 public universities in the nation with both accredited graduate schools of law and medicine.
- Student life is an important element of the UND experience. With service-learning groups, internships, leadership positions in 275+ clubs and organizations, and education abroad, there are plenty of ways make a difference.
- Located in Grand Forks, North Dakota, UND is right at home in this vibrant college town of over 50,000 people located on the border of North Dakota and Minnesota.

by a solid foundation of the liberal arts with professional programs, a manageable size, high-quality students and faculty, a varied curriculum, nine colleges and schools, a widely recognized program of graduate education and research, rich cultural resources, and an outstanding record of alumni support.

UND is consistently ranked highly in college guides, including U.S. News & World Report, Forbes, Princeton Review, and more. Its economic impact on the state of North Dakota and region is more than \$1 billion.

UND offers more than 55 master's and more than 35 doctoral programs, as well as professional programs in law (J.D.) and medicine (M.D.), and undergraduate degrees in 91 fields of study in its nine degreegranting colleges and schools: College of Arts & Sciences, College of Business & Public Administration, College of Education & Human Development, School of Graduate Studies, The John D. Odegard School of Aerospace Sciences, College of Nursing and Professional Disciplines, College of Engineering and Mines, School of Law, and School of Medicine and Health Sciences.






Chuck Klosterman ('94), best-selling author of such books as Fargo Rock City and Downtown Owl, is one of America's foremost authorities on pop culture.



Legendary NBA coach and player Phil Jackson ('67), pictured during his August 2008 return to UND to receive an honorary Doctor of Letters degree, won 11 NBA titles, more championships than any coach in professional sports history.



Jonathan Toews is a three-time Stanley Cup Champion and two-time Olympic gold medalist.

NOTABLE ALUMNI

Tom Amberry, '46

Former world-record holder with 2,750 consecutive free throws

Maxie Anderson, '56

First to cross Atlantic Ocean, North America in balloon

James Maxwell Anderson, 1911

Pulitzer Prize-winning playwright

Sam Anderson, '69, '71

Actor, notably in Lost, Forrest Gump, Friends, ER

Ed Belfour, '87

Hockey Hall of Fame goaltender

Mark Chipman, '83, '85

Owner, NHL's Winnipeg Jets Board of Governors, NHL

Ronald Davies, '27, '61

U.S. District Judge, ordered 1957 integration of Little Rock (Ark.) high schools

Carl Ben Eielson, '21

Aviator, explorer, first to cross Arctic Ocean and Antarctica by plane

Ralph Engelstad, '54

Las Vegas entrepreneur, casino owner

R. Richard Fontaine, '65

Co-founder, GameStop Corp.

Terry Ingstad, '67

Known as Shadoe Stevens, replaced Casey Kasem as host of "American's Top 40", announcer for *Hollywood Squares*, *Late Night with Craig Ferguson*

Phil Jackson, '67, HON '08

Naismith Basketball Hall of Fame inductee

Chuck Johnson, '48

Sports writer and author, member of the Wisconsin Sports Hall of Fame

Rick Kelleher, '69

Known as Don Bleu, host of The Gong Show

Cora Smith King, 1889

One of first graduates; first woman to pass N.D. state medical examination and perform surgery

Chuck Klosterman, '94

Best-selling author

Karen Nyberg, '94

NASA astronaut

Greg Page, '73

Executive Chairman, Cargill, Inc.

Fritz Pollard, Jr., '39

1936 Olympic bronze medalist, 110 hurdles

Dave St. Peter, '89

President, MLB's Minnesota Twins

Mark O. Stutrud, '75

Founder/Brewmaster, Summit Brewing Co.

Edward K. Thompson, '27, '58

Writer, editor of *Life Magazine*, publisher of *SMITHSONIAN Magazine*

Era Bell Thompson, '29, '69

Author, editor and journalist for *Ebony Magazine*

Jonathan Toews, '07

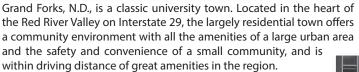
Captain of NHL's Chicago Blackhawks, three-time Stanley Cup Champion and two-time Olympic gold medalist



Karen Nyberg ('94), a NASA astronaut, displays the University of North Dakota flag while training in outer space.








Grand Forks has outdoor activities for every season:

- 900 acres of park land with trails, sports fields and courts, lakes, playground equipment.
- The Greenway 2,200 acres along the Red River
- Twenty miles from Turtle River State Park.
- Five golf courses including King's Walk, the only PGA-rated golf course in North Dakota.
- One-of-a-kind Japanese Garden at Sertoma Park.

Greater Grand Forks is an impressively cosmopolitan city, boasting a regional population of roughly 75,000 residents and spanning two states. Because of its diversity, there's always live theatre, musical performances, art shows or a concert from rock to the Grand Forks Symphony somewhere in Grand Forks:

- Alerus Center
- Empire Arts Center
- Ralph Engelstad Arena complex
- · Fire Hall Theatre
- The North Dakota Museum of Art
- Chester Fritz Auditorium
- Grand Cities Art Fest
- · First Night Celebration

Wherever one lives in Grand Forks, great shops and restaurants are always within a short distance. Additional commercial growth has sprouted at the southwest end of the city, anchored by the Columbia Mall and Market Place. However, the heart of the Grand Cities is downtown, which spans the Red River. Downtown features a large variety of options and events, from a Farmer's Market at the Town Square to fine dining.



Photos courtesy of the Greater Grand Forks Convention & Visitors Bureau





ALERUS CENTER

North Dakota plays its football home games at the Alerus Center (above and right), a 12,283-seat stadium located just minutes from the UND campus in Grand Forks.

New turf, AstroTurf's GameDay Grass 3D60H, was installed prior to the 2012 season and new highdefinition video boards were added prior to the 2014 season.



SIOUX CENTER H H H

BETTY ENGELSTAD SIOUX CENTER

The Betty Engelstad Sioux Center (left and below) opened in August 2004 and is home to the UND volleyball and basketball teams.

One of the premiere arenas of its kind in the country, the Sioux Center has a capacity of approximately 3,300. There are 2,600 seats with molded chair backs, 700 telescopic bleacher seats and additional seating in the VIP area. A pair of video screens were added prior to the 2016-17 season.



APOLLO SPORTS COMPLEX

The North Dakota softball team plays its home games at the Apollo Softball Complex (left), located minutes from campus. Dugout renovations, asthetic improvements and windscreen fence graphics have been added in recent years.



tennis teams.



University of North Dakota men's and women's golf teams. The Arnold Palmer-designed course recreates the atmosphere found on the great links courses of Scotland and Ireland.





RALPH ENGELSTAD ARENA

The most visited tourist destination in North Dakota, the Ralph Engelstad Arena (above and right) has become widely regarded as the finest hockey facility in the world. The premiere home to college hockey, the Engelstad Arena has just about everything.

As soon as fans enter the doors, they are surrounded by history: eight NCAA and 16 conference championship banners hang proudly from the rafters.

In the summer of 2019, REA installed the largest scoreboard in NCAA hockey, a project that saw \$6 million dollars in video enhancements overall.




UND ATHLETICS HIGH PERFORMANCE CENTER

Phase One of UND's state-of-the-art practice facility, which features a 100-meter football field and an 8-lane, 300-meter track, was completed in August 2015. Once fully completed, the facility will also include spectator seating, an academic center, a sports medicine facility, and strength and conditioning amenities. Among the finest of its kind in North America, the facility will be utilized by all of UND's athletics programs in addition to hosting area competitions.

New stadium bleachers and graphics were added this last year with plans for other phases of expansion in the coming years.









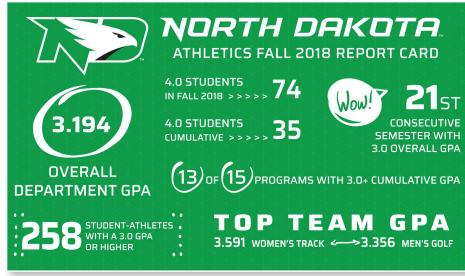
Andres Freeman Assistant Athletics Director, Student-Athlete Support Services

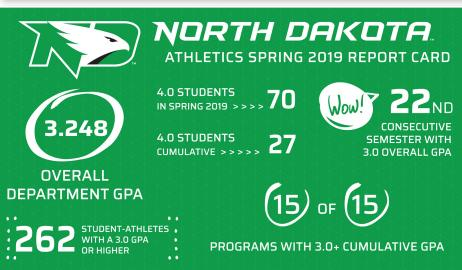
UND Athletics prides itself on the academic excellence of its student-athletes, whose athletic achievements are matched by academic distinction on a yearly basis.

The George and Arlene Schubert Athletics Academic Center, which opened in April 2008, serves as a study center for student-athletes and is conveniently located in the Hyslop Sports Center.

UND Student-Athlete Support Services director Andres Freeman oversees the study center, which features 12 state-of-the-art, desktop computers and provides an excellent location for student-athletes to utilize between classes for valuable daytime study. The academic center is also available on demand to student-athletes for evening study table.

UND's student-athletes also have access to a variety of laptop computers for use on road trips, further emphasizing a department-wide commitment to academics.







ALL-TIME ACADEMIC ALL-AMERICANS

A longtime hallmark of North Dakota Athletics has been academic excellence.

Since making the transition to Division I competition in 2008-09, UND's student-athletes have earned 27 Academic All-America honors, 12 NCAA Postgraduate Scholarships, and five prestigious NCAA academic awards.

UND established its academic reputation with 64 Academic All-Americans at the Division II level, fourth-most all-time among DII schools.



Outfielder and kinesiology major Taylor Nadler became UND's most recent CoSIDA Academic All-American when she earned first-team honors as a senior in 2018.

a senior in 2018	n honors as	when she earned first-tear	ın w	Americar	Academic All-						
	4 - C -l	CAA De et eure de e	16	N.		ey (W) cont'd					Baseb
	ite Scho	CAA Postgradua	VC.	N	3rd Team	Monique Lamoureux	13		2nd Team	Lowell Schweigert	1978
Footb		Dale Lian	[1979	3rd Team	Shelby Amsley-Benzie	14		3rd Team	Patrick Riewer	2014
Footb		Todd Thomas	7	1980	1st Team	Shelby Amsley-Benzie	15				
Footb		Doug Moen	[1981	1st Team	Shelby Amsley-Benzie	16	-	2 17	tball (M)	
Footb		Paul Franzmeier	F	1982					3rd Team	Fred Lukens	1977
Teni		Alison Myhra	A		2I.T		ftba			41 11 (34()	Dl
Footb		Glen Kucera	(1984	3rd Team	Holly Bonk			On al Talama	tball (W)	
Footb		Kurt Otto	ŀ	1988	3rd Team	Casie Hanson	07		2nd Team	Lori Carriere	1985
Footb		Matt Gulseth			1st Team	Casie Hanson Casie Hanson	08		1st Team	Jenny Walter	1992
Wrestli		Kris Presler		1991	1st Team		10 18		1st Team 3rd Team	Tracey Pudenz Jaime Pudenz	1994 1999
Track & Fie		Steve Burian			1st Team	Taylor Nadler	10	•	2nd Team	Jaime Pudenz	2000
Footb		Tim Gelinske		1992		ming & Diving (M)	vimn		3rd Team	Jenny Boll	2003
Basketb				1772	3rd Team	Carlo Waldfried	93		3rd Team	Becky Moen	2003
		Jenny Walter		1996	2nd Team		99		Siu lealii	becky Moerr	2003
Footb		Tim Tibesar		1990	1st Team	Ryan Requist	00			all	Footb
Footb		Tom Langer			1st Team	Ryan Requist	01		2nd Team	Fred Slone	1975
Basketb		Tiffany Pudenz		1998	3rd Team	Sebastian Andersson	02		2nd Team	Fred Slone	1977
Track & Fie		Marc Sondreal		1999	2nd Team		04		2nd Team	Glen Kucera	1984
Swimmi		Stacy Brown		2000	Ziid icaiii	Sebastian / macroson	0.		1st Team	Kurt Otto	1987
Basketb		Jaime Pudenz	J			ming & Diving (W)	vimm		1st Team	Chuck Clairmont	1988
Track & Fie		Missy Berg	1	2001	3rd Team	Kim Edwards	84		2nd Team	Rusty Ekness	1988
Hock		Karl Goehring	ŀ		2nd Team		85		1st Team	Matt Gulseth	1988
Track & Fie		Becky Leppard	E		2nd Team		90		1st Team	Mark Ewen	1992
Swimmi		Ryan Requist	F		1st Team	Janine Etchepare	91		1st Team	Tim Gelinske	1992
Track & Fie		Mike Backes		2002	2nd Team		01		1st Team	Tim Tibesar	1996
Swimmi		Katie Bjerke			1st Team	Katie Bjerke	02	:	2nd Team	Marcus McKenzie	1998
Volleyb		Kate Cahill		2003	3rd Team	Lauren Mickelson	06	:	2nd Team	Brant Grimes	1999
Footb		Kelby Klosterman		2003	3rd Team	Steph Frey	17	:	2nd Team	Mac Schneider	2001
Basketb		Becky Moen				. ,			1st Team	Mac Schneider	2002
Track & Fie		Jessica Schill		2004		s (W)	nnis		2nd Team	Jesse Ahlers	2003
		Michael Greenwood			3rd Team	Erin Sullivan	06		1st Team	Jeff Glas	2005
Footb	T 1. 0 F:			2007					2nd Team	Digger Anderson	2005
eld/Cross Count	Track & FIG	Heidi Evans		2008		& Field/Cross Country (M)			2nd Team	Danny Gagner	2005
Footb		Rory Manke		2009	1st Team	Steve Burian	89		1st Team	Weston Dressler	2006
G		Amanda Kaler		2009	1st Team	Steve Burian	90		1st Team	Michael Greenwood	2006
Footb		Andrew Miller		2010	1st Team	Marc Sondreal	99		1st Team	Mitch Braegelmann	2007
eld/Cross Count	Track & Fie	Kristi Dahlheimer	ŀ	2010	1st Team	Mike Backes	02		1st Team	Weston Dressler	2007
Hock		Brad Eidsness	E	2012	2nd Team	Jimmy Evers	16		2nd Team	Rory Manke	2007
Footb		Brett Cameron	E	2013					1st Team	Mitch Braegelmann	2008
Hock		Jocelyne Lamoureux	J			& Field/Cross Country (W)			1st Team	Rory Manke	2008
Hock		Shelby Amsley-Benzie	9	2016	3rd Team	Kari McIntire	84		2nd Team	Andrew Miller	2008
Track & Fie		Jimmy Evers			2nd Team		85		2nd Team	Brady Trenbeath	2008
Hock		Nick Mattson			2nd Team		92		1st Team	Brandon Hellevang	2009
Hock		Halli Krzyzaniak		2017	1st Team	Steph Bruening	93		2nd Team	Nick Nolte	2009
Swimmi		Steph Frey		2017	1st Team	Steph Bruening	94			40	C - 16 ()
Swiiiiiiii		Stephiney	-		2nd Team		10		On al Talama	•	Golf (\
									zna ream	Amanda Kaler	2009
rds	al Awar	NCAA Speci			ard ream	Kirsten Haas	113	•		(MA)	Uo elco
			Δ Το	NCAA		المطاء	llovk	,	2nd Toom		
Hockey, Softb	Jimichly 10				2nd Toam						
										9	
Hock		Jocelyne Lamoureux	J	2014							
11:4- 00 4 11	. Flit. 00 F	Tite OO Amend (fam.	۸	NCA.							
	/ Elite 88, E				Jiu lealii	Laaren Clarke	1.5		ZIIG ICAIII	TAICK MULLSOIT	2013
Hock						lina	restli	,		v (W)	Hocke
Hock					1st Team				2nd Team		
Hock		Nick Mattson	1	2015						,	
p \	ormerly To	NCAA Speci Foday's Top 10 Award (for Casie Hanson Jocelyne Lamoureux Elite 90 Award (formerly Brad Eidsness Nick Mattson Nick Mattson	A To () A EI ()	2011 2014	2nd Team 3rd Team 2nd Team 3rd Team 3rd Team 3rd Team 3rd Team 1st Team	Lindsay Anderson Kirsten Haas yball Karla Danielson Kate Cahill Ronni Munkeby Lauren Clarke	12 13		2nd Team 2nd Team 1st Team 3rd Team 3rd Team 2nd Team 2nd Team 1st Team	Amanda Kaler (M) Karl Goehring Karl Goehring Chay Genoway Nick Mattson Nick Mattson	Hocke 2009 2001 2009 2014 2015 Hocke 2012 2013

1	IA	CAA Postgradua	ite Scholarships
١	1979	Dale Lian	Football
١	1980	Todd Thomas	Football
١	1981	Doug Moen	Football
١	1982	Paul Franzmeier	Football
١		Alison Myhra	Tennis
١	1984	Glen Kucera	Football
١	1988	Kurt Otto	Football
١		Matt Gulseth	Football
١	1991	Kris Presler	Wrestling
١		Steve Burian	Track & Field
١	1992	Tim Gelinske	Football
١		Jenny Walter	Basketball
١	1996	Tim Tibesar	Football
١	.,,,	Tom Langer	Football
١	1998	Tiffany Pudenz	Basketball
١	1999	Marc Sondreal	Track & Field
١	2000	Stacy Brown	Swimming
١	2000	Jaime Pudenz	Basketball
1	2001	Missy Berg	Track & Field
١	2001	Karl Goehring	Hockey
١		Becky Leppard	Track & Field
١		Ryan Requist	Swimming
١	2002	Mike Backes	Track & Field
١	2002	Katie Bjerke	Swimming
١	2003	Kate Cahill	Volleyball
١	2003	Kelby Klosterman	Football
١		Becky Moen	Basketball
١	2004	Jessica Schill	Track & Field
١	2007	Michael Greenwood	Football
١	2008	Heidi Evans	Track & Field/Cross Country
١	2009	Rory Manke	Football
١	2009	Amanda Kaler	Golf
١	2010	Andrew Miller	Football
١	2010	Kristi Dahlheimer	Track & Field/Cross Country
١	2010	Brad Eidsness	Hockey
١	2012	Brett Cameron	Football
١	2013	Jocelyne Lamoureux	Hockey
١	2016	Shelby Amsley-Benzie	Hockey
١	2010	Jimmy Evers	Track & Field
١		Nick Mattson	Hockey
١	2017	Halli Krzyzaniak	Hockey
١	2017	Steph Frey	Swimming
١		этериттеу	Swiiiiiiiig
١			
١		NCAA Speci	al Awards
١	NCAA	Today's Top 10 Award (f	ormerly Top VIII Award)
١	2011	Casie Hanson	Hockey, Softball
١	2014	Jocelyne Lamoureux	Hockey
	NGS	Elit - 00 A 1/	File on File on A
			y Elite 88, Elite 89 Award)
1	2011	Brad Eidsness	Hockey
1	2014	Nick Mattson	Hockey
1	2015	Nick Mattson	Hockey
Ĺ			



Team National Champions

ican	i itational Ci
1959	Men's Hockey
1963	Men's Hockey
1980	Men's Hockey
1982	Men's Hockey
1987	Men's Hockey
1997	Men's Hockey
1997	Women's Basketball
1998	Women's Basketball
1999	Women's Basketball
2000	Men's Hockey
2001	Football
2016	Men's Hockey (right)



Individual National Champions

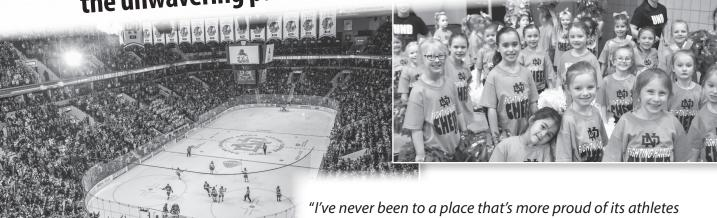
		Individual Nati
1969	Arjan Gelling	Track & Field (Six Mile)
1984	Kim Edwards	Swimming (50 Free)
1985	Dave Levos	Track & Field (Shot Put)
	Mary Beth Dunlevy	Swimming (100 Fly, 200 Freestyle Relay)
	Kim Edwards	Swimming (200 Freestyle Relay)
	Janine Owens	Swimming (200 Freestyle Relay)
	Peggy Schmidt	Swimming (200 Freestyle Relay)
1986	Dave Levos	Track & Field (Discus)
1987	Norm McGee	Track & Field (100M, 55M)
1988	Norm McGee	Track & Field (100M, 55M)
1989	Norm McGee	Track & Field (100M)
1989	Janine Etchepare	Swimming (200 Medley Relay)
	Kristin McClocklin	Swimming (200 Medley Relay)
	Michelle Puetz	Swimming (200 Medley Relay)
	Jodie Schwartz	Swimming (200 Medley Relay)
1990	Janine Etchepare	Swimming (50 Freestyle)
1990	Marion Warner	Swimming (110 Breaststroke,
		100 Butterfly, 200 Medley Relay)
	Janine Etchepare	Swimming (200 Medley Relay)
	Michelle Puetz	Swimming (200 Medley Relay)
	Jodie Schwartz	Swimming (200 Medley Relay)
1991	Shelly Ebbighausen	Swimming (200 Medley Relay)
	Janine Etchepare	Swimming (200 Medley Relay)
	Jodie Schwartz	Swimming (200 Medley Relay)
	Marion Warner	Swimming (200 Medley Relay)
1992	Shelly Ebbighausen	Swimming (100 Butterfly)
1993	Shelly Ebbighausen	Swimming (100 Butterfly)
1993	Tisha Yantzer	Swimming (200 Breaststroke)
1994	Marie Crep	Track & Field (800 Meter)
1007	Andrea Rudser Tania Younkin	Swimming (100 Butterfly, 200 Butterfly)
1997		Swimming (100 Butterfly)
1998	Tara Bruels Sarah Doeden	Swimming (200 Medley Relay)
	Katherine Poole	Swimming (200 Medley Relay) Swimming (200 Medley Relay)
	Tania Younkin	
1999	Sarah Doeden	Swimming (200 Medley Relay) Swimming (200 Medley Relay)
1999	Rebecca Fischer	Swimming (400 Individual Medley)
	Brook McKee	Swimming (200 & 400 Medley Relay)
		g (100 Breaststroke, 200 & 400 Medley Relay)
	Holly Skarsgard	Swimming (200 & 400 Medley Relay)
	Trish Stoutenberg	Swimming (400 Medley Relay)
2000	Marie Burdkhard	Swimming (400 Medley Relay)
2000	Barb Colbert	Swimming (200 & 400 Medley Relay)
	Brook Mckee	Swimming (200 & 400 Medley Relay)
	Beth Morris	Swimming (200 & 400 Medley Relay)
	Trish Stoutenberg	Swimming (400 Medley Relay)
2001	Sebastian Andersson	Swimming (200 Medley Relay)
	Mats Liden	Swimming (200 Medley Relay)
	Jacob Mills	Swimming (200 Medley Relay)
	Vesa Nurmiviita	Swimming (200 Medley Relay)
		3 () () () () ()

,,,,	Cilampions	
2002	Fernando Alves	Swimming (400 Medley Relay)
	Sebastian Andersso	
	Janice Berry	Swimming (400 Indi. Medley, 200 Breaststroke)
	Andrew Burckhard	Swimming (200 Medley Relay)
	Rodrigo Cintra	Swimming (1650 Freestyle)
	Mats Liden	Swimming (200 & 400 Medley Relay)
	Jacob Mills	Swimming (200 & 400 Medley Relay)
	Beth Morris	Swimming (100 Breaststroke)
	Vesa Nurmiviita	Swimming (200 Medley Relay)
2003	Fernando Alves	Swimming (400 Medley Relay)
	Erin Borgschatz	Diving (1 Meter)
	Andrew Burckhard	Swimming (400 Medley Relay)
	Jacob Mills	Swimming (400 Medley Relay)
	Jeffrey Schnieder	Swimming (400 Medley Relay)
2004	Fernando Alves	Swimming (200 Freestyle Relay, 100 Butterfly,
200.		200 Butterfly & 400 Freestyle Relay)
	Sebastian Andersso	
	Jenny Bachmeier	Swimming (100 Backstroke)
	Andy Burckhard	Swimming (200 Freestyle Relay)
	Rodrigo Ferreira	Swimming (200 Freestyle Relay, 100 Backstroke)
		Swimming (200 Freestyle Relay, 400 Freestyle Relay)
	Kasey Moseley	Diving (1 Meter)
2005	Fernando Alves	Swimming (100 Butterfly & 200 Freestyle Relay)
2003	Rodrigo Ferreira	Swimming (100 Backstroke & 200 Freestyle Relay)
	Eric Knight	Swimming (200 Freestyle Relay)
	Jason Mraule	Swimming (200 Freestyle Relay)
	Rodrigo Cintra	Swimming (500 Freestyle)
2006	Jeff Schneider	Swimming (200 Medley Relay)
2000	Jared Peters	Swimming (200 Medley Relay, 400 Medley Relay)
	Eric Knight	Swimming (200 Medley Relay)
	Rodrigo Ferreira	Swimming (100 Backstroke, 400 Freestyle Relay,
	noungo i en en u	200 Medley Relay, 400 Medley Relay)
	Pedro Pereira	Swimming (400 Medley Relay)
	Per Westergren	Swimming (400 Freestyle Relay, 400 Medley Relay)
	Adam Rollins	Swimming (400 Freestyle Relay)
	Eric Knight	Swimming (400 Freestyle Relay)
2007	Anthony Buhr	Swimming (200 Freestyle Relay)
2007		Swimming (100 Backstroke, 200 & 400 Medley Relay
		nming (200 Freestyle Relay, 200 & 400 Medley Relay)
		nming (200 Freestyle Relay, 200 & 400 Medley Relay)
	Per Westergren	Swimming (200 Freestyle Relay, 200 & 400 Medley Relay)
	Dan Zabler	Swimming (400 Medley Relay)
2008	Carissa Gormally	Swimming (50 & 100 Freestyle)
2008	Heidi Evans	Track (1500M)
	Matt Litzinger	Track (Javelin)
	matt Litziligei	Hack (Javelili)





The foundation of UND's athletics success is the unwavering passion of UND fans, the nation's best.



"I've never been to a place that's more proud of its athletes and its athletics than UND."

 UND All-American, United States Olympian and current Minnesota Wild star Zach Parise







Nate BaukolDirector
Strength and Conditioning

MISSION

It is our mission to physically and mentally prepare the student-athlete for the rigors of collegiate athletics, by implementing professionally designed, scientifically sound training programs, designed specifically to reduce the incidence of injury and help each team and student-athlete reach their full athletic potential.

PHILOSOPHY

We believe that strength and conditioning is crucial to the complete development of the student-athlete. The philosophy of our strength and conditioning program is based on the belief that what occurs in the

weight room and field transfers to the playing surface. We train sport specifically with the goal of enhancing athleticism. We also believe in the importance of work ethic, attitude, accountability and mental toughness and that these qualities can be developed and enhanced through our strength and conditioning program.

At the University of North Dakota, one program, functioning behind the scenes, but which should not be taken lightly, is the strength and conditioning program. The strength and conditioning program at UND is among the finest in Division I and vital to the success of all UND athletic teams. The strength and conditioning staff commits themselves to the development of size, strength, power, speed, agility, conditioning, and body composition of each student-athlete. The goal of the strength staff is to develop the athlete and team to reach their maximum potential throughout their career while staying injury free.

Nate Baukol, director of strength and conditioning, oversees the program and facilities. Baukol has three full-time assistant coaches and one graduate assistant coach to assist him.

Together they direct and monitor the training of over 300 student-athletes on 16 teams at UND. UND also boasts some of the finest strength training facilities around. The facilities include weight rooms at the Ralph Engelstad Arena, the Betty Engelstad Sioux Center, and the Hyslop Sports Center.

















Steve Westereng
Chair
Department of Sports Medicine

One of the unfortunate aspects of athletics is that injuries do occur. However, every student-athlete at the University of North Dakota is under excellent care thanks to the UND Department of Sports Medicine.

With a staff of ore than a dozen faculty athletic trainers and 30-plus athletic training students headed by Chair of Sports Medicine Steve Westereng, UND's student-athletes are in good hands and are returned safely to participation.

The Department of Sports Medicine was formed in 1990. Additionally, the


development of the Bachelor of Science in Athletic Training degree and the UND Center for Sports Medicine were also founded that same year. The athletic training education program was the first program in the nation to be placed directly in a School of Medicine and Health Sciences. Prior to the transition, UND did not offer a major in athletic training and it was only a field of concentration within the College of Arts and Sciences.

UND's progressive thinking makes the institution a leader in the field of athletic training. Moreover, the program's affiliation with the School of Medicine and Health Sciences helps both the athletic training student and the student-athlete. Completion of the Bachelor of Science in Athletic Training allows the student to sit for the Board of Certification exam to become a Certified Athletic Trainer (ATC). The student-athletes also benefit from being treated by a wealth of competent individuals.

In order to be accepted into the athletic training program, which is accredited by the Commission on Accreditation of Athletic Training Education (CAATE), has recently been re-accredited for 10 years through 2027-28.

The Department of Sports Medicine also has an outpatient facility, the UND Center for Sports Medicine, which specializes in rehabilitation of orthopedic injuries. UND student-athletes, as well as the general public, utilize this facility to decrease pain, increase strength, and improve range of motion of injuries. Many of the injuries seen in the Center for Sports Medicine are significant, such as pre- and post-surgical issues.

The Center is staffed by Cathy Ziegler (PT, ATC, SCS) and S. Jake Thompson (PT, ATC, Cert ND, Cert SMT), who have experience with high school, collegiate and professional athletes.







Dr. Greg Greek Team Physician



Dr. William Mann Team Physician



Whether it is reading to area school children or lending their time to countless charitable organizations or providing disaster relief, UND's student-athletes pride themselves on their community involvement and have long been looked upon as pillars within the UND and Grand Forks communities. During the 2017-18 academic year alone, UND student-athletes logged more than 6,000 of community service.



Above Left: Student-athletes serve their fans at the World's Largest French Fry Feed in University Park during Potato Bowl USA week. **Above:** The Student Athlete Advisory Committee (SAAC) raised more than \$13,000 for earthquake relief efforts in Haiti in 2010. **Below Right:** The football team's Holiday Magic For Markus program provides Christmas presents to sick children.



Above: Members of the volleyball team lend a helping hand with yard work during The Big Event in Spring 2016. **Below:** The men's hockey team helped UND Athletics raise more than \$30,000 for cancer research with the North Dakota Strong campaign in Fall 2013.





2019 MEDIA GUIDE

The University of North Dakota boasts a proud history of varsity athletics nicknames. UND's first official nickname was the "Flickertails," although its origin remains somewhat a mystery. The nickname made its first public appearance in a *Grand Forks Herald* account of UND's football loss to Minnesota on Oct. 8, 1904, 15 years after UND's first athletics contest was played. According to Lee Bohnet's *A Century of UND Sports*, "the author was not identified, but there is strong evidence the nickname was coined by a Minneapolis sportswriter who may have covered the game for the Herald. The writer lauded the fighting spirit of the North Dakota players."

In 1911, UND's student body officially adopted "Flickertails" as its nickname. UND would remain known as the "Flickertails" (as well, unofficially, as the "Nodaks") for a third of a century, establishing an early athletics history.

In the fall of 1930, the university adopted the nickname "Sioux" for its varsity teams following a successful renaming campaign by the *Dakota Student*, UND's student newspaper. The word "Fighting" was later added and UND would be known as the "Fighting Sioux" until the summer of 2012.

The university utilized several "Fighting Sioux" logos throughout the decades, perhaps most notably the green geometric logo introduced in 1976 and the most recent full-color logo was unveiled in 1999. The former was designed by an artist at the UND News Bureau with input from American Indian students, while the latter was created by noted Native American artist and UND alum Bennett Brien.

The University of North Dakota officially retired its longtime "Fighting Sioux" nickname and logo prior to the 2012-13 athletics season. Following the retirement of the Fighting Sioux nickname, UND's varsity athletics teams operated without an official nickname for three seasons.

On Nov. 18, 2015, UND began a new chapter in its athletics history when President Robert Kelley announced that 'Fighting Hawks' would be the University's new athletics nickname effective immediately.

With a new nickname selected, Kelley also announced that the University would begin the process of developing, selecting and implementing a visual identity to accompany the name. In June 2016, Interim President Edward T. Schafer introduced the new Fighting Hawks primary mark (top right) at a ceremony at the UND Athletics High Performance Center.




Following the University's first athletic competition in 1889, UND's earliest teams were known unofficially as the "Nodaks" (pictured above is the 1896 football team). The "Flickertails" nickname made its first appearance in a 1904 Grand Forks Herald article and was officially adopted in 1911.



UND adopted its current Fighting Hawks mark in June 2016. The primary logo features a stoic hawk head icon emphasized by a resolute hawk eye to personify the persistence, hard work and determination of UND student-athletes. The icon rests within an "ND" ligature to place UND Athletics at the heart of North Dakota.



The University of North Dakota adopted the interlocking ND as its official logo during the summer of 2012 following the retirement of the Fighting Sioux nickname and logo. The interlocking ND servied as UND Athletics' primary logo until June 2016.







The geometric Fighting Sioux logo was introduced in 1976 and remained in use through the 1999-2000 season.

The current University of North Dakota logo has been in use since the close of Centennial year activities in 1984. It serves as the official logo of the University, but typically is not used for athletics purposes.





FIGHTINGHAWKS.COM

The University of North Dakota, in partnership with industry leader SIDEARM Sports, unveiled in July 2018, a completely re-designed athletics website at FightingHawks.com to serve as the online home to North Dakota's 17 men's and women's varsity programs.

Formerly UNDsports.com, North Dakota's new official website features a responsive layout and design scaled to fit the user device on desktop, tablet and mobile, providing Fighting Hawks fans with the ability to easily access information on the go.

It also includes larger photos, easier navigation between pages, quick access to social media outlets, more accessible content from UND Insider, a new scoreboard displaying recent scores and upcoming events, student-athlete spotlights, fan polls and much more.

UND Insider:

Live video for volleyball, men's and women's basketball and softball are available on UND Insider at FightingHawks. com and the North Dakota app. UND Insider also provides live audio streams as well as on-demand content such as interviews and highlights of your favorite North Dakota teams and full episodes of "Through These Doors."

NCHC.tv:

Live video for home and away hockey games against conference opponents will be available through NCHC. tv with the exception of any game airing on CBS Sports Network. The site and streams can be viewed on any computer or mobile device supporting HTML5. Conference and school-only packages are available through NCHC.tv.

Pluto TV:

Live video for select football games. These free video streams are available at plutoty.com. The site and streams can be viewed on any computer or mobile device supporting HTML5.

Social Media:



Facebook

www.facebook.com/UNDAthletics



Twitter

www.twitter.com/UNDSports

Instagram Instagram

www.instagram.com/UNDsports

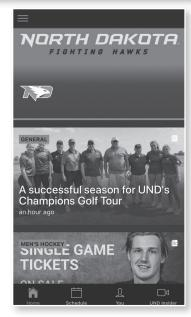


YouTube

http://www.youtube.com/UNDsports







In August 2018, North Dakota, in partnership with industry leader SIDEARM Sports, launched for its fans a brand new Fighting Hawks moblie арр.

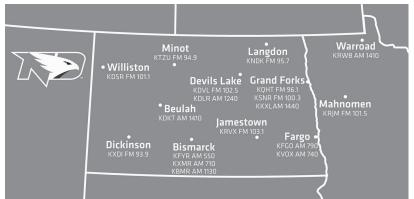
The new app featurescustomizable news, audio and video streaming, push notifications, schedules, direct links to live audio, live stats and tickets, individual sports feeds, photo galleries, and links to all UND Insider videos.



HOME OF ECONOMY RADIO NETWORK

The Home of Economy Radio Network produces live broadcasts for all North Dakota football, hockey and basketball games, as well as select volleyball matches and a weekly Wednesday coaches show. Listen to the UND Coaches Show live from Rhombus Guys Brewery in Grand Forks every Tuesday night from 6-7 p.m. Central on many Home of Economy Radio Network stations.

2018-19 Home of Economy Radio Network Affiliates:



			/
Grand Forks	KQHT	FM 96.1 The Fox	Football, Hockey
(flagships)	KSNR	FM 100.3 Cat Country	Basketball
	KKXL	AM 1440 The Fan	Coaches Show
Fargo	KFGO	AM 790	Football, Hockey
	KVOX	AM 740	Basketball, Coaches Show
Bismarck	KFYR	AM 550	Football, Hockey
	KXMR	AM 710	Football, Hockey, Coaches Shov
	KBMR	AM 1130	Football, Coaches Show
Beulah	KDKT	AM 1410	Football, Hockey
Devils Lake	KDVL	FM 102.5	Football, Hockey
Dickinson	KXDI	FM 93.9	Football, Hockey
Jamestown	KRVX	FM 103.1	Hockey
Langdon	KNDK	AM 1080	Football, Hockey
Mahnomen	KRJM	FM 101.5	Football, Hockey
Warroad	KRWB	AM 1410	Hockey
		FM 102.9	Hockey
Williston	KDSR	FM 101.1	Football, Hockey

TV BROADCAST PARTNERS

CBS Sports Network

CBS SPORTS NETWORK

is the primary broadcast partner

of the National Collegiate Hockey Conference (NCHC). It will broadcast a select number of home and road hockey games. Check with your local cable or satellite TV provider for channel information

Midco Sports Network
(MidcoSN) will broadcast
all home football contests,
select volleyball, men's basketball and
women's basketball games and other
events as schedule allows. MidcoSN will
also broadcast all home hockey games
not televised by CBS Sports Network.
Check with your local cable or satellite TV

provider for channel information.

FOX Sports North will air select volleyball games and men's and women's basketball games this season. The games shown on FOX Sports North are produced by UND Insider through a partnership with campus. Games will air on either FOX Sports North or FOX Sports North PLUS, check with your local cable or satellite TV providers for channel information.

FOX College Sports



will continue to broadcast select North Dakota sporting events

nationwide through a partnership with UND Athletics and Midco Sports Network. Hockey will not be a part of this package. Check with your local cable or satellite TV provider for channel information.

WHERE TO WATCH

The University of North Dakota is proud to offer Fighting Hawks fans extensive broadcast and streaming coverage of UND Athletics once again in 2019-20. Follow @UNDInsider on Twitter for updates to the broadcast schedule.





2018-19 BROADCAST AND STREAMING BREAKDOWN

		ND IDER VIDEO	PRIMARY STREAMING PLATFORM	TELEVISION
M BASKETBALL	✓	✓	WATCH ESPN	MIDCOSN, FS NORTH
W BASKETBALL	✓	✓	WATCH ESPN	MIDCOSN, FS NORTH
FOOTBALL	✓		PLUTO TV	MIDCO SPORTS NETWORK
HOCKEY	✓		NCHC.TV	MIDCOSN, CBS SPORTS NETWORK
SOFTBALL	✓*	✓	UND INSIDER	MIDCO SPORTS NETWORK*
VOLLEYBALL	√ *	✓	WATCH ESPN	MIDCOSN, FS NORTH

INCLUDES ALL HOME GAMES. SOME AWAY GAMES MAY BE AVAILABLE ON PLATFORMS, BUT ARE NOT GUARANTEED DUE TO COMFERENCE RESTRICTIONS, LIVE VIDEO FOR NOCKEY AND FOOTBALL ARE NOT AVAILABLE ON UND INSIDER GAMES BROADCAST ON FOX SPORTS NORTH WILL BE AVAILABLE ON FOX SPORTS GO WITH CABLE SUBSCRIPTION LIGHT.

Interîm Joshua Wynne



The North Dakota State Board of Higher Education in May 2019 named Dr. Joshua Wynne, UND vice president for health affairs and dean of the School of Medicine & Health Sciences, to be the University's interim president while a permanent successor is sought for outgoing UND President Mark Kennedy. The vote was unanimous by the State Board.

North Dakota University System Chancellor Mark Hagerott had submitted to the board

two finalists for the position: Wynne and Dennis Elbert, a former longtime dean of the UND College of Business & Public Administration.

"I thank Dr. Wynne for accepting the position as interim president at the University of North Dakota," said Hagerott in a prepared statement. "I have faith that his demonstrated leadership qualities and deep understanding of UND's culture make him an excellent interim selection that will bring a strength of connecting the community stakeholders and wide-ranging alumni network with the faculty, staff, and students, which together provide a solid foundation to our state's flagship university.

"We have an opportunity, through his leadership, to provide a seamless transition in the selection process of a permanent UND president."

Wynne is set to take over on an interim basis once Kennedy departs UND for his new job as the president of the four-campus University of Colorado System in June. Wynne will retain his current duties as vice president and dean while he is serving as interim president.

"It's truly an honor to accept this important role in the history of this great institution," Wynne said. "I am humbled by the chance to work with the students, staff, faculty, alumni and friends of the University of North Dakota as interim president. Together, we will continue the momentum we've already achieved through the One UND Strategic Plan."

DeAnna Carlson Zink, CEO of the UND Alumni Association & Foundation, gave voice to her support of Wynne in a Thursday message to alumni and other friends of the University.

"In working with Dr. Wynne over the years, he has been a key player in relating to donors to create opportunities for students," she said. "He is a great partner to us here at the Foundation and is someone who truly cares about this University, its students, our alumni and our community."



Wynne has been with UND since 2004, when he was recruited to serve as executive associate dean and associate dean for academic affairs at the UND School of Medicine & Health Sciences. He will maintain his duties as vice president for health affairs and dean while in the interim role.

More about Joshua Wynne, MD, MBA, MPH:

After receiving his medical degree from Boston University, Wynne completed residencies in internal medicine and cardiology at Harvard Medical School's Brigham and Women's Hospital in Boston. Following two decades in Michigan, in 2004 he was recruited to UND to serve as executive associate dean and associate dean for academic affairs at the UND School of Medicine & Health Sciences. Wynne was named UND's vice president for health affairs and dean of its medical school in 2010. Wynne's work with the University, the City of Grand Forks, regional health partners and the State Legislature was instrumental in the funding and eventual construction of UND's new \$124-million School of Medicine & Health Sciences headquarters. The ribbon was cut on the building in 2016. He also has helped lead the successful implementation of the North Dakota Healthcare Workforce Initiative, which is transforming health-care delivery and the health of everyday North Dakotans each day in a variety of ways. Wynne also has authored or co-authored more than 80 peer-reviewed manuscripts, 60 review articles, several book chapters, and one book.



Sue Jeno, Faculty Athletics Representative

Sue Jeno, an associate professor in UND's Department of Physical Therapy, serves as the Faculty Athletics Representative (FAR) to the National Collegiate Athletics Association (NCAA), a position she has held the position since November 2006.

Jeno has served as a member of UND's Intercollegiate Athletics Committee (IAC) since 2001, as well as numerous other university committees, and was the chair of the University Senate during the 2005-06 academic year. She is also active in her professional organization, having served as treasurer of the North Dakota Physical Therapy Association.

Jeno is a former NCAA Division I student-athlete and coach. After competing for the University of Michigan varsity synchronized swimming team, she graduated and served as an assistant coach for the Wolverines for two seasons.



ATHLETICS DIRECTOR

Bill Chaves was named director of athletics at the University of North Dakota on Jan. 13, 2018 and officially began his tenure at the helm of UND Athletics on March 1, 2018. A two-time recipient of national Athletic Director of the Year honors, Chaves came to Grand Forks after having spent the previous decade as director of athletics at Eastern Washington University.

Chaves was honored in 2015-16 for the second time by the National Association of Collegiate Directors of Athletics (NACDA) as one of 28 winners of the Under Armour AD of the Year Award (ADOY). One of four athletic directors in the NCAA Football Championship Subdivision to be honored, Chaves had also previously won the honor in 2012-13.

Highlighted by the installation of the first-ever red synthetic surface in America, the tenure of Chaves at EWU was punctuated by progress and innovation – but with a definite eye toward the future. He played an integral role in advancing an overall athletics facility vision for the department. His accomplishments also included several key revenue generation initiatives which played a major part in growing EWU's athletic department with an eye toward keeping pace with other NCAA Division I programs.

In 2015, Chaves was appointed to the NCAA Division I Council representing the Big Sky, and served for three years. During his time on the council, he also served on the competition oversight committee and on the women's basketball oversight committee.

Recently, Chaves was the only Division I athletic director to serve on the 2-year NCAA Governance Working Group as requested by the NCAA's Board of Directors. He also has served on a national working group that studied transfers.

In addition, Chaves served four years (2008-12) on the NCAA Administration Cabinet and in his last year served as chair. He also spent 2013-14 on the NCAA Committee on Sportsmanship and Ethical Conduct.

Chaves came to Eastern after three years as an associate athletic director for external affairs at Baylor University. He has vast experience in marketing and development at several schools, including two years at Northern Colorado (1999-2001), which became a member of the Big Sky in the 2006-07 school year.

The high point of Eastern's existence in NCAA Division I and the Big Sky Conference came under the direction of Chaves. Eastern's football program won its final 11 games of the 2010 season and captured the NCAA Division I Championship. It was Eastern's fourth national team title, but its first as a member of NCAA Division I. The football program also advanced to the semifinals in 2012, 2013 and 2016.

He provided the initial idea and was a driving force in having Eastern's football field at Roos Field (formerly Woodward Field) re-surfaced in red. The project was completed in September 2010 and the Eagles were 8-0 on the red Sprinturf surface at "The Inferno" en route to the national title.

Besides the turf project, his tenure in Cheney, Wash., included several key fundraising initiatives to help the athletic department grow and keep pace with other NCAA Division I programs. Most recently, as part of a \$1.1 million project, EWU installed a new videoboard/scoreboard at Roos Field and a new videoboard at Reese Court. In addition, a seating project at Reese Court provided new seating options and upgrades for fans for the 2012-13 school year and beyond.

Eastern also completed a \$1.5 million locker-room project that enhanced all of Eastern's 14 athletic programs. His guidance also helped provide a new throws area for the track and field program, as well as improvements to the strength and conditioning center and a dedicated student-athlete academic facility.

Eastern's success on the field and in the classroom was also impressive. EWU's sports teams have had collective grade point averages in excess of 3.3 and have had a greater than 3.0 GPA since the Fall Quarter of 2007.



In the 2009-10 school year, Eastern won its first Big Sky Presidents' Cup Award. The winner of this award is determined by overall athletic success combined with team grade point averages, graduation rates, and all-conference performers with grade point averages of at least 3.0. The Eagles jumped to the top of the Presidents' Cup standings with a first-place finish in academics, compiling the highest overall grade point average in the league at 3.244.

Eastern added its second and third President's Cup trophies in 2014-15 and 2015-16 while finishing second in 2016-17 to North Dakota.

EWU's football program had seven playoff berths in an 11-year span (2007-17) under Chaves. The women's basketball program won the Big Sky regular-season title in the 2009-10 school year, and appeared in three NIT Tournaments (2010-2013-2015) – winning it's first-ever national postseason game in 2015.

Under Chaves' leadership, the men's basketball team made their second alltime appearance in the NCAA tournament in 2015 by virtue of winning the Big Sky Tournament in Missoula, Mont. In 2016, the men's program won its first-ever postseason game as a member of NCAA Division I with a victory over Pepperdine in the College Basketball Invitational.

His first year at the helm at EWU began with the football team finishing 9-4 and advancing to the quarterfinals of the 2007 NCAA FCSPlayoffs. Also in 2007-08, Eastern won the Big Sky title in men's tennis – Eastern's first-ever championship in that sport.

In his second year at the helm, Eastern's volleyball program won the Big Sky regular season title and host status for the 2009 league tournament.

Chaves has also served on the Big Sky Championship and Competition Committee since 2008, including as chair from 2010-12. Since 2010 he has also served on the league's Eligibility Committee.

Besides three years at Baylor, Chaves was also at the University of Massachusetts-Amherst as an assistant athletic director (2002-04) and at Northeastern University as director of external affairs for the athletic department (2001-02).

Chaves was also sports information director from 1990-95 at Quinnipiac University in Hamden, Conn. Chaves received his bachelor's degree in sports administration from Saint Thomas University in Miami Gardens, Fla., in 1988. He received the first of two master's degrees from Oklahoma State in 1991 in health, physical education and leisure. He earned a second master's degree in sport management in 1999 from Massachusetts.

Chaves was born June 2, 1966. He and his wife of 23 years, Liz, have a daughter, Erin (19), and two sons, Derek (16) and Kevin (14).



North Dakota Athletics Department Staff



Steve Brekke Senior Associate A.D. Major Gifts



Kyle Doperalski Associate A.D. External Relations



Kara Helmig Associate A.D. Compliance/SWA



Becky Lucke Business & Finance



Erik Martinson Associate A.D. Operations



Coltyn Sanderson Associate AD Athletics Major Gifts



Derick Stoulil Senior Assistant A.D. Marketing



Mitch Wigness Senior Assistant A.D.



Debbie Beiswenger Assistant AD **Business Operations**



Andres Freeman Assistant A.D. S-A Support Services



Cassie Niles Assistant A.D. Video Production



Tyler O'Hara Assistant A.D. Compliance



Nate Baukol Director Strength & Conditioning



Travis Kahlbaugh Director **Equipment Operations**



Paul Ralston Director **Broadcast Properties**



Brian Strom Director Aquatics



Val Sussex Champions Club



Steve Westereng Director Sports Medicine



Nicole Brush Assistant Director Marketing



Tyler Burmeister Coordinator S-A Development



Amy Chandler Graphic Design



Derrick Endres Assistant



Tony Goldenstein General Manager Fighting Hawk Sports Prop.



Devon Grenier Equipment Operations



Shane Hylton Coordinator S-A Support Services



Alec Johnson Assistant Director Communications



Breanna (Linert) Kofstad Coordinato Licensing



Katie Martinez Coordinator S-A Support Services





Top: Aerial view of some of UND's athletic facilities as they sat in 2012. At bottom right, the old Ralph Engelstad Arena footprint is the new home for the High Performance Center with Memorial Stadium at center and the Hyslop Sports Center across the street. Plans are in place to continue upgrades to these areas of campus. The new Ralph Engelstad Arena is shown in the upper left. Below: UND's High Performance Center.



Heather Reardon Manager, Ticket Office



Betsy Reimer Compliance Coordinator



Lindsay Sannes Administrative Assistant



Bryant Wright



TBA Video Production



TBA Coordinator Human Resources/Payroll



Kristi Turano Athletics Insurance



Coordinator Fighting Hawk Sports Prop.





North Dakota Head Coaches







J. Travis Brewster



Christine Engel Track & Field/Cross Country



Chris Logan



Paul Sather



TBA



Bubba Schweigert Football



Softball



Jeremiah Tiffin Volleyball



Kristyl Sunderman Women's Golf



Tom Wynne Tennis

Athletics Department Phone Directory

Unless noted, all phone numbers begin with 77 followed by the 7.XXXX number, and are all in the 701 area code.

ADMINISTRATION Athletic Department Phone7.2234

Jeno, Sue (Faculty Athletics Rep.)
AQUATICS Strom, Brian (Director)
BASKETBALL - MEN'S Sather, Paul (Head Coach)
BASKETBALL - WOMEN'S Brewster, J. Travis (Head Coach)
BROADCAST PROPERTIES Ralston, Paul (Director)
BUSINESS OPERATIONS Lucke, Becky (Associate AD)

CHAMPIONS CLUB

Sandeson, Coltyn (Associate AD)......7.4216

UND Alumni Assoc. & Foundation ... 800.543.8764

CHEER/DANCE TEAM

Kofstad, Breanna (Coach)......651.249.9299

COMMUNICATIONS	
Wigness, Mitch (Sr. Assistant AD)	.7.4210
Johnson, Alec (Assistant Director)	.7.2986
Scheerer, Matt (Assistant Director)	.7.2985

COMPLIANCE

Helmig, Kara (Associate AD)	7.5585
O'Hara, Tyler (Assistant AD)	7.3169
Reimer, Betsy (Coordiator)	7.2110

Golde

FIGHTING HAWKS SPORTS PROPERTIES

Joidenstein, Iony (General M	anager)/.53/3
Wright, Bryant (Coordinator)	7.4036

FOOTBALL

Freund, Danny (Off. Coord./Quarterbacks)	7.4192
Schmidt, Eric (Def. Coord./Outside LBs)	7.2996
Kostich, Shawn (ST Coord./TEs/FBs)	7.2997
Agnew, Malcolm (Running Backs)	7.4863
Holinka, Brett (Linebackers)	7.2995
King, Sam (Wide Receivers)	7.4193
Pawlak, Joe (Off. Line)	7.4193
Schwenzfeier, Joel (Rec. Coord./Safeties)	7.2229
Stepps, Travis (Defensive Backs)	7.4193
Reinholz, Carl (Video Coord./Inside LBs)	7.4193
Kahlbaugh, Travis (Dir. of Football Ops.)	7.2340
GOLF	

HOCKEY

LICENSING

Berry, Brad (Head Coach)	
Jackson, Dane (Associate Head Coach)7.3117	
Goehring, Karl (Assistant Coach)	
Swanson, Patrick (Director of Operations) 7.5209	
Johansson, Dan (Equipment Manager)7.3110	
Duden, Whitney (Administrative Asst.) 7.3103	

MARKETING

Derick Stoulil (Sr. Assistant AD)	.7.1373
Bush, Nicole (Assistant Director)	.7.6953
Endres, Derrick (Marketing Assistant)	.7.3666
Chandler, Amy (Graphic Design Coord.)	.7.4582

OPERATIONS

Martinson, Erik (Associate AD)	7.0835
Grenier, Devon (Equipment Ops. Coord.)	7.2987

SOCCER

Logan, Chris (Head Coach)	./.39/2
Macias, Damian (Associate Head Coach)	.7.3684
Raso, Amanda (Assistant Coach)	.7.2987

SOFTBALL

Stevens, Jordan (Head Coach)	/ .4952
Stopa, Don (Assistant Coach)	7.2353
Tellez, Naomi (Assistant Coach)	7.2353

SPORTS MEDICINE

Westereng, Steve (Chair)7.3	886
Ziegler, Cathy (Clinic Coord./Phys. Therapist) 7.4	846
Bjerke, Sara (Asst. Athletic Trainer)7.3	883
Champagne, Alicia (Asst. Athletic Trainer) 7.6	934
Cuthbertson, Alicia (Asst. Athletic Trainer)7.0	723
Howard, Jake (Asst. Athletic Trainer)7.6	593
Poolman, Mark (Asst. Athletic Trainer)7.3	107
Seamon, Matt (Asst. Athletic Trainer)7.3	177
Shock, Travis (Asst. Athletic Trainer)	723
Thompson, Jake (Physical Therapist) 7.6	732
Tsuchiya, Makoto (Asst. Athletic Trainer)7.0	579
Vanderpan, McKynsay (Asst. Athletic Trainer) 7.6	147
TBA (Asst. Athletic Trainer)	TBA

STRENGTH & CONDITIONING Baukol, Nate (Director)

Daukoi, Nate (Director)	213.7 700
McKee-Crow (Assistant Coach)	213.6059
Ochsenwald, Jamie (Assistant Coach).	7.3993
Ratelle, Will (Assistant Coach)9	52.250.8581

213 7400

STUDENT-ATHLETE SUPPORT SERVICES

Freeman, Andres (Assistant A.D.)	./.211
Hylton, Shane (Coordinator)	.7.535
Martinez, Katie (Coordinator)	.7.674
Burmeister, Tyler (Coordinator, SA Dev.)	.7.352

TENNIS

Wynne, Tom (Head Coach)	.701.213.7007
Anderson, Kyle (Assistant Coach)	

TICKET OFFICE

Reardon, Heather (Box Office Manager)	.7.4694
Ticket Office (REA)	.7.0855
REA Ticket Office FAX	.7.2973

TRACK & FIELD/CROSS COUNTRY

Engel, Christine (Head Coach)	7.236
TBA (Assistant Coach)	TB/
Jones, Drew (Assistant Coach)	7.0446
McCarty, Dan (Assistant Coach)	7.2973

VIDEO PRODUCTION

Niles, Cassie (Assistant AD)	7.2668
TBA (Director)	7.6827

VOLLEYBALL

Tiffin, Jeremiah (Head Coach)	7.235
Green, Erin (Assistant Coach)	7.457
TBA (Assistant Coach)	7.250
Laidley, Ashley (Director of Operations)	7.5630

OTHER DEPT. NUMBERS

Smith, Donna (Title IX Coord./AA Officer)	.7.4171
Facilities	.7.2591
Hyslop Conference Room	.7.2364
Hyslop Pool	.7.3050
Hyslop Pool (hours of operation)	.7.2739
NoDak Nation	.7.3666
Pride of the North Band	.7.4396
Swim ND	.7.4451





»GENERAL

School	
Founded	
Enrollment	
School Colors	
Home Arena (Capacity)	Alerus Center (12,283)
National Affiliation	NCAA Division I
Conference	Independent
Interim President	
Director of Athletics	Bill Chaves
Senior Woman Administrator	
Faculty Athletic Representative	Sue Jeno
Athletic Department	(701) 777-2234
Ticket Office	(701) 777-0855
Press Box	(701) 792-1501/1502

»HISTORY

First Year of Football	
All-time Record	648-420-30 (124 seasons)
All-time DI Record	61-61 (11 seasons)
All-time DII Record	590-349-30 (110 seasons)

»COACHING STAFF

Head Coach	Bubba Schweigert (Jamestown, 1985)
Record at UND	30-27 .526 (Five seasons)
Career Record as Head Co	each 5 İ-47 (Eight seasons)

Defensive Coordinator/DL	Eric Schmidt (6th season)
Offensive Coordinator/QBs	Danny Freund (9th season)
Special Teams Coord./TEs	
Running Backs	Malcolm Agnew (3rd season)
Wide Receivers	Sam King (1st season)
Offensive Line	Joe Pawlak (1st season)
Defensive Backs	Travis Stepps (4th season)
Outside Linebackers	Brett Holinka (1st season)
Recruiting Coordinator/Safeties	Joel Schwenzfeier (7th season)
Video Coordinator/ILBs	Carl Reinholz (6th season)
Athletic Trainer	Alex McKee-Crow (1st season)
Athletic Trainer	Will Ratelle (1st season)
Strength & Conditioning	Nate Baukol (17th season)
Football Operations	Travis Kahlbaugh (17th season)

»TEAM INFORMATION

2018 Overall Record	6-5
2018 Home Record	3-2
2018 Away Record	
Starters Returning/Lost	17/8
•	Offense: 8/3
	Defence 6/F



»2018 RESULTS

DATE	OPPONENT	RESULT	ATTEN	RECORD
08/30	MISSISSIPPI VALLEY STATE	W, 35-7	8,884	1-0
09/08	at No. 9 Washington	L, 45-3	68,093	1-1
09/15	at No. 5 Sam Houston State	W, 24-23	5,373	2-1
09/22	IDAHO STATE	L, 25-21	11,157	2-2
09/29	at Northern Colorado	W, 38-13	4,902	3-2
10/13	No. 22 MONTANA	W, 41-14	10,497	4-2
10/20	at Sacramento State	W, 41-15	10,709	5-2
10/27	No. 4 WEBER STATE	L, 35-30	8,650	5-3
11/3	at Idaho	L, 31-27	7,899	5-4
11/10	PORTLAND STATE	W, 17-10	7,494	6-4
11/17	at Northern Arizona	L, 31-16	4,306	6-5
Home ga	mes listed in BOLD			

»2019 REGULAR SEASON SCHEDULE

DATE	OPPONENT	SITE	TIME
08/31	DRAKE	Alerus Center	4 p.m.
09/07	at North Dakota State	Fargo, N.D.	2:30 p.m.
09/14	SAM HOUSTON STATE	Alerus Center	4 p.m.
09/28	at Eastern Washington	Cheney, Wash.	TBA
10/05	UC DAVIS	Alerus Center	1 p.m.
10/12	at Idaho State	Pocatello, Idaho	2:05 p.m.
10/19	at Cal Poly	San Luis Obispo, Calif.	7:05 p.m.
10/26	MONTANA STATE	Alerus Center	Noon
11/09	at Weber State	Ogden, Utah	TBA
11/16	NORTHERN COLORADO	Alerus Center	1 p.m.
11/23	SOUTHERN UTAH	Alerus Center	1 p.m.

Home games listed in BOLD

»MEDIA INFORMATION

Emailalec.stocker.johnson@und.edu	Alec Stocker Johnson (701) 777-2986 (701) 412-6169 ker johnson@und.edu
Email alec.stoci	

»SOCIAL MEDIA

Twitter	@UNDFootball
Instagram	UNDFootball
Facebook	www.Facebook.com/UNDFootball

Defense: 6/5 Specialists: 3/0 ****HOME OF ECONOMY RADIO NETWORK**

Play-By-Play	Jack Michaels
Color Analyst	Mike Berg
Sideline Reporter	Paul Ralston





Mitch Wigness
Senior Assistant A.D.,
Communications



Alec Stocker Johnson
Assistant Director
Communications



Matt Scheerer
Assistant Director,
Communications

»MEDIA INFORMATION

The 2019 University of North Dakota football media guide has been produced by the UND athletic communications office to provide information for the media. We appreciate your interest and will do everything possible to meet your needs. Please take a few minutes to read through the information on this page to familiarize yourself with this publication.

Thanks again for your interest and coverage and enjoy the season.

»ATHLETIC COMMUNICATIONS Mailing Address:

Hyslop Sports Center Rm 127 2751 2nd Ave N Stop 9013 Grand Forks, ND 58202-9013 Fax: 701.777.4352

Mitch Wigness

Senior Assistant A.D., Communications Hockey, Golf, Website Office: 701.777.4210 Cell: 317.989.2731 E-mail: mitchell.wigness@und.edu

Alec Stocker Johnson (CONTACT)

Assistant Director, Communications Men's Basketball, Football, Softball, Tennis Office: 701.777.2986

Cell: 701.412.6169

 $\hbox{E-mail: alec.} stocker.johnson@und.edu$

Matt Scheerer

Assistant Director, Communications Women's Basketball, Volleyball, Soccer, Track & Field/ Cross Country Office: 701.777.2985 Cell: 360.931.1132

E-mail: matt.scheerer@und.edu

Cassie Niles

Asst. Ad, Video Production Office: 701.777.2668 Cell: 540.419.2421

E-mail: cassie.niles@und.edu

»MEDIA CREDENTIALS

Credentials will be issued ONLY to working media, sports information personnel, league officials or staff members of competing institutions with a legitimate need for access to the press box. All requests for working media credentials for the 2019-20 season must be made in advance with Alec Stocker Johnson (701.777.2986) in the UND Athletics Communications office.

Please make requests at least one week prior to the game you plan on covering.

»PHOTOGRAPHERS

Photographers must have a media credential issued by the UND athletics department and are reminded that they must shoot from the sideline areas outside the 25-yard lines.

»INTERVIEWS

Requests for interviews with players or members of the coaching staff may be made through the UND Athletics Communications office. Players will return phone calls from the media either collect or from the athletic communications office. Please make arrangements through the athletic communications office. Early afternoons are the best time to reach head coach Bubba Schweigert. Players and coaches are available for media interviews between 1-2 p.m. each Monday during the season. It would be appreciated if media would call ahead to inform the athletic communications office of their attendance at practice.

NO media interviews will be conducted with players on game day prior to games.

»RADIO TELEVISION

The Alerus Center press box has electronic media booths from which on-air talent may broadcast games, along with limited space above the main press box. Space is reserved for North Dakota's home radio station, for the visiting team's radio station and for TV, if necessary. Stations wishing to broadcast games are asked to contact the UND athletic communications office at least three weeks in advance of the game you intend to cover.

»PRESS BOX OPERATIONS

Game programs, game notes, statistics and media guides will be available in the press box prior to all North Dakota home games.

- Live stat monitors
- Quarter flash stats, final stats and play-by-play description will be available postgame.
- Media have access to phones (credit card and collect calls) and electrical outlets.
- The press box will be equipped with a copy machine.
- Cheering or betting in the press box will not be tolerated and violators will be asked to leave.

»UND ON THE INTERNET

FightingHawks.com is the official online home of University of North Dakota athletics.

FightingHawks.com is a veritable one-stop shop for the most hardcore UND fan, featuring breaking news, feature stories, game notes, live and archived video webcasts, FREE audio, FREE live stats, podcasts, blogs, player profiles, merchandise, photo galleries, news feeds, camp registration and much, much more.

PRIMARY MEDIA OUTLETS

Grand Forks Herald

Sports Editor: Wayne Nelson Hockey Beat Writer: Brad Schlossman E-mail: bschlossman@gfherald.com Phone: 701.7801129

Fargo Forum

Sports Editor: Kevin Schnepf E-mail: kschnepf@forumcomm.com Phone: 701.241.5546

Bismarck Tribune

Sports Editor: Dave Selvig

E-mail: david.selvig@bismarcktribune.com

Phone: 701.250.8246

Minot Daily News

Sports Editor: Alex Eisen

E-mail: aeisen@minotdailynews.com

Phone: 1.800.735.3229

Dakota Student

Sports Editor: Madison Feltman E-mail: madison.feltman@und.edu

Phone: 701.777.2677

Associated Press (N.D.)

E-Mail: ndsports@ap.org Phone: 800.472.2186

iHeart Radio

Sports Director: Tim Hennessy E-mail: cctimh@hotmail.com Phone: 701.746.1417

Leighton Broadcasting (KNOX Radio)

Programming Director: Ryan Cunningham E-mail: ryan.myer.cunningham@gmail.com Phone: 701.775.4611

KFGO Radio

Sports Director: Jack Michaels E-mail: jackmichaels@radiofargomoorhead.com Phone: 701.237.5346

Dakota News Network

Sports Director: Steve Carlson E-mail: stevecarlson@dakotanewsnetwork.com Phone: 701.237.5000

WDAY-TV & Radio (ABC)

Sports Director: Dom Izzo E-mail: dizzo@wday.com Phone: 701.237.6500

Valley News (NBC & CBS, Fargo)

Sports Director: Beth Hoole E-mail: bethh@valleynewslive Phone: 701.237.5211

KVRR-TV (FOX)

Sports Director: Nick Couzin E-mail: ncouzin@kvrr.com Phone: 701.277.1515



»ALERUS CENTER

North Dakota plays its football home games at the Alerus Center a 12,283-seat stadium located just minutes from the UND campus in Grand Forks.

The Alerus Center features a new AstroTurf playing surface that was installed for the 2012 season that allows for rapid field conversion. Locker rooms are adorned in UND colors and are dividable into four 25-locker sections. There are also dressing rooms for coaches and officials. State-of-the art scoreboards, 15by-30 Daktronics video replay boards and a BOSE sound system make the stadium one of the most exciting places in the nation to watch Football Championship Subdivision football.

The Alerus has 18 luxury VIP suites, eight concession stands, two vending stands, 14 ticket windows in three locations and four merchandise stands. There are 4,075 parking spaces available.

»HOME-FIELD ADVANTAGE

Over a million fans have seen UND post an 86-27 record at the Alerus Center in its 18 seasons of existence. That mark includes a 10-1 postseason record and a school record 23-game home winning streak from 2002 to 2005.

In 2004, UND led the nation in Division II total attendance for the second straight year, with 75,110 fans passing through the gates to watch Fighting Sioux football - an average of 9,389 per game.

In 2008, which was the team's first at the FCS level, fans broke yet another attendance record as UND averaged 10,617 fans for its five home games.

UND fans have been enthusiastic ever since the Alerus Center opened, but one of the most vocal crowds came in that first year as the venue hosted a 2001 NCAA semifinal game against UC Davis. In that game, UC Davis was flagged seven times for illegal procedure among its 12 penalties on the day. After the game, UC Davis players cited the noise level of the Alerus Center crowd as one of the reasons for the penalties.

During the 2001 season, more than 100,000 fans turned out to watch their home team play at the Alerus, and UND's regular season average attendance of 10,517 was a school record. The previous school record was 9,150 in 1976 when UND drew an estimated 36,600 for four games at Memorial Stadium.

UND's average attendance was also the third-best figure nationally in NCAA Division II for 2001. UND finished fourth nationally in Division II attendance in 2000, its final season at Memorial Stadium.



2001 Sea			2010 Sea	
Sept. 8	UM-Crookston	10,396	Sept. 18	Northeastern State
Sept. 15	Northern Colorado	9,265	Sept. 25	
Sept. 21	New Haven	8,850	Oct. 9	
Sept. 29	South Dakota State North Dakota State	9,182 13,500	Oct. 30 Nov. 6	Lamar UC Davis
Oct. 6 Oct. 20	Nebraska-Omaha#	12,580	NOV. O	40,771 (
Nov. 3	Augustana	9,847	2011 Sea	
Nov. 17	Winona State\$	6,700	Sept. 1	
Nov. 24	Pittsburg State\$	8,222	Sept. 24	
Dec. 1	UC Davis\$	11,696	Oct. 8	Montana Western
	100,238 (*	10,023)	Oct. 22	Cal Poly#
2002 Sea			Nov. 4	Sioux Falls
Aug. 29	UM-Crookston	9,277	Nov. 18	South Dakota
Sept. 7		10,518	20126	47,045
Sept. 14		9,653	2012 Sea	
Oct. 19 Nov. 2	St. Cloud State# MSU, Mankato	11,368	Aug. 30	South Dakota Mines Portland State
Nov. 2 Nov. 16	South Dakota	8,786 7,328	Sept. 8 Sept. 29	
1404. 10	56,930		Oct. 13	Northern Arizona#
2003 Sea		(-,,	Oct. 20	Montana
Sept. 6	UM-Crookston	9,253	Nov. 3	Southern Utah
Sept. 20	Newberry	7,669		53,770 (
Sept. 27	Augustana#	10,173	2013 Sea	
Oct. 4	St. Cloud State	7,647	Aug. 29	Valparaiso
Oct. 18	North Dakota State	12,267	Sept. 7	South Dakota State
Nov. 1	Nebraska-Omaha	9,534	Sept. 14	
Nov. 22	Pittsburg State\$ Winona State\$	7,160 7,944	Sept. 28 Oct. 12	Montana State Eastern Washington#
Nov. 29 Dec. 6	North Alabama\$	9,652	Oct. 12	Sacramento State
Dec. 0	81,299		Nov. 9	Northern Colorado
2004 Sea		(2,000)		58,501 (
Aug. 28	Delta State	10,613	2014 Sea	
Sept. 4	Mesa State	8,441	Sept. 6	Robert Morris
Sept. 11	Central Washington	10,584	Sept. 20	Stony Brook
Oct. 9	Ferris State	9,212	Oct. 4	Montana
Oct. 16	Minnesota Duluth#	11,665	Oct. 11	Portland State#
Oct. 23	Minnesota State	8,301	Nov. 8	Weber State
Nov. 6 Nov. 27	South Dakota Grand Valley State\$	8,072 8,222	Nov. 15	Northern Arizona 44,915 (
1100.27	75,110		2015 Sea	
2005 Sea		(2,002)	Sept. 12	
Sept. 3	West Chester	9,356	Sept. 26	UC Davis
Sept. 17	Western Washington	10,681	Oct. 10	Idaho State#
Sept. 24		8,952	Oct. 31	Montana State
Oct. 1	St. Cloud State#	12,202	Nov. 14	Northern Colorado
Oct. 8	Ferris State	8,838	20166	41,589 (
Oct. 29 Nov. 12	Nebraska-Omaha	10,728	2016 Sea	
NOV. 12				
	Minn. Duluth\$	5,223 (9.426)	Sept. 17	South Dakota
2006 Sea	65,980		Oct. 1	Cal Poly
2006 Sea Sept. 16	65,980 son	(9,426)	Oct. 1 Oct. 15	Cal Poly Southern Utah
Sept. 16	65,980	(9,426) 10,333	Oct. 1	Cal Poly
_	65,980 son Winona State	10,333 1 9,007 11,463	Oct. 1 Oct. 15 Oct. 29	Cal Poly Southern Utah Weber State
Sept. 16 Sept. 23 Oct. 7 Oct. 28	65,980 son Winona State Western Washington Minnesota State# Minnesota Duluth	10,333 9,007 11,463 8,009	Oct. 1 Oct. 15 Oct. 29 Nov. 12 Dec. 3	Cal Poly Southern Utah Weber State Northern Arizona Richmond\$ 59,665 (
Sept. 16 Sept. 23 Oct. 7 Oct. 28 Nov. 11	65,980 son Winona State Western Washington Minnesota State# Minnesota Duluth South Dakota	10,333 1 9,007 11,463 8,009 9,078	Oct. 1 Oct. 15 Oct. 29 Nov. 12 Dec. 3	Cal Poly Southern Utah Weber State Northern Arizona Richmond\$ 59,665 (
Sept. 16 Sept. 23 Oct. 7 Oct. 28	65,980 son Winona State Western Washington Minnesota State# Minnesota Duluth South Dakota Winona State\$	10,333 1 9,007 11,463 8,009 9,078 5,073	Oct. 1 Oct. 15 Oct. 29 Nov. 12 Dec. 3 2017 Sea Sept. 9	Cal Poly Southern Utah Weber State Northern Arizona Richmond\$ 59,665 (ason Missouri State
Sept. 16 Sept. 23 Oct. 7 Oct. 28 Nov. 11 Nov. 18	65,980 son Winona State Western Washington Minnesota State# Minnesota Duluth South Dakota Winona State\$ 52,963	10,333 1 9,007 11,463 8,009 9,078 5,073	Oct. 1 Oct. 15 Oct. 29 Nov. 12 Dec. 3 2017 Sea Sept. 9 Sept. 23	Cal Poly Southern Utah Weber State Northern Arizona Richmond\$ 59,665 (son Missouri State Montana State
Sept. 16 Sept. 23 Oct. 7 Oct. 28 Nov. 11 Nov. 18	65,980 Winona State Western Washington Minnesota State# Minnesota Duluth South Dakota Winona State\$ 52,963 son	10,333 1 9,007 11,463 8,009 9,078 5,073 (8,827)	Oct. 1 Oct. 15 Oct. 29 Nov. 12 Dec. 3 2017 Sea Sept. 9 Sept. 23 Oct. 7	Cal Poly Southern Utah Weber State Northern Arizona Richmond\$ 59,665 (Ison Missouri State Montana State Northern Colorado#
Sept. 16 Sept. 23 Oct. 7 Oct. 28 Nov. 11 Nov. 18 2007 Sea Aug. 23	65,980 son Winona State Western Washington Minnesota State# Minnesota Duluth South Dakota Winona State\$ 52,963 son Humboldt State	10,333 1 9,007 11,463 8,009 9,078 5,073 (8,827)	Oct. 1 Oct. 15 Oct. 29 Nov. 12 Dec. 3 2017 Sea Sept. 9 Sept. 23 Oct. 7 Oct. 21	Cal Poly Southern Utah Weber State Northern Arizona Richmond\$ 59,665 (ISON Missouri State Montana State Northern Colorado# Sacramento State
Sept. 16 Sept. 23 Oct. 7 Oct. 28 Nov. 11 Nov. 18 2007 Sea Aug. 23 Sept. 15	65,980 son Winona State Western Washington Minnesota State# Minnesota Duluth South Dakota Winona State\$ 52,963 son Humboldt State Central Washington	10,333 1 9,007 11,463 8,009 9,078 5,073 (8,827) 10,178 10,743	Oct. 1 Oct. 15 Oct. 29 Nov. 12 Dec. 3 2017 Sea Sept. 9 Sept. 23 Oct. 7	Cal Poly Southern Utah Weber State Northern Arizona Richmond\$ 59,665 (ISON Missouri State Montana State Northern Colorado# Sacramento State Eastern Washington
Sept. 16 Sept. 23 Oct. 7 Oct. 28 Nov. 11 Nov. 18 2007 Sea Aug. 23 Sept. 15 Sept. 29	65,980 son Winona State Western Washington Minnesota State# Minnesota Duluth South Dakota Winona State\$ 52,963 son Humboldt State Central Washington Augustana#	10,333 1 9,007 11,463 8,009 9,078 5,073 (8,827) 10,178 10,743 12,148	Oct. 1 Oct. 15 Oct. 29 Nov. 12 Dec. 3 2017 Sea Sept. 9 Sept. 23 Oct. 7 Oct. 21	Cal Poly Southern Utah Weber State Northern Arizona Richmond\$ 59,665 (ISON Missouri State Montana State Northern Colorado# Sacramento State
Sept. 16 Sept. 23 Oct. 7 Oct. 28 Nov. 11 Nov. 18 2007 Sea Aug. 23 Sept. 15	65,980 son Winona State Western Washington Minnesota State# Minnesota Duluth South Dakota Winona State\$ 52,963 son Humboldt State Central Washington	10,333 1 9,007 11,463 8,009 9,078 5,073 (8,827) 10,178 10,743	Oct. 1 Oct. 15 Oct. 29 Nov. 12 Dec. 3 2017 Sea Sept. 9 Sept. 23 Oct. 7 Oct. 21	Cal Poly Southern Utah Weber State Northern Arizona Richmond\$ 59,665 (ISON Missouri State Montana State Northern Colorado# Sacramento State Eastern Washington 52,139 (1
Sept. 16 Sept. 23 Oct. 7 Oct. 28 Nov. 11 Nov. 18 2007 Sea Aug. 23 Sept. 15 Sept. 29 Oct. 13	65,980 winona State Western Washington Minnesota State# Minnesota Duluth South Dakota Winona State\$ 52,963 son Humboldt State Central Washington Augustana# Nebraska-Omaha	(9,426) 10,333 1,9,007 11,463 8,009 9,078 5,073 (8,827) 10,178 10,743 12,148 11,563	Oct. 1 Oct. 15 Oct. 29 Nov. 12 Dec. 3 2017 Sea Sept. 9 Sept. 23 Oct. 7 Oct. 21 Nov. 11	Cal Poly Southern Utah Weber State Northern Arizona Richmond\$ 59,665 (Ison Missouri State Montana State Northern Colorado# Sacramento State Eastern Washington 52,139 (1
Sept. 16 Sept. 23 Oct. 7 Oct. 28 Nov. 11 Nov. 18 2007 Sea Aug. 23 Sept. 15 Sept. 29 Oct. 13 Nov. 3 Nov. 17	65,980 son Winona State Western Washington Minnesota State# Minnesota Duluth South Dakota Winona State\$ 52,963 son Humboldt State Central Washington Augustana# Nebraska-Omaha St. Cloud State Winona State\$ 59,322	10,333 1 9,007 11,463 8,009 9,078 5,073 (8,827) 10,178 10,743 12,148 11,563 9,320 5,370	Oct. 1 Oct. 15 Oct. 29 Nov. 12 Dec. 3 2017 Sea Sept. 9 Sept. 23 Oct. 7 Oct. 21 Nov. 11 2018 Sea Aug. 30 Sept. 22	Cal Poly Southern Utah Weber State Northern Arizona Richmond\$ 59,665 (ISON Missouri State Montana State Northern Colorado# Sacramento State Eastern Washington 52,139 (1 ISON Mississippi Valley St. Idaho State#
Sept. 16 Sept. 23 Oct. 7 Oct. 28 Nov. 11 Nov. 18 2007 Sea Aug. 23 Sept. 15 Sept. 29 Oct. 13 Nov. 3 Nov. 17	65,980 son Winona State Western Washington Minnesota State# Minnesota Duluth South Dakota Winona State\$ 52,963 son Humboldt State Central Washington Augustana# Nebraska-Omaha St. Cloud State Winona State\$ 59,322 son	10,333 1 9,007 11,463 8,009 9,078 5,073 (8,827) 10,178 10,743 12,148 11,563 9,320 5,370 (9,887)	Oct. 1 Oct. 15 Oct. 29 Nov. 12 Dec. 3 2017 Sea Sept. 9 Sept. 23 Oct. 7 Oct. 21 Nov. 11 2018 Sea Aug. 30 Sept. 22 Oct. 13	Cal Poly Southern Utah Weber State Northern Arizona Richmond\$ 59,665 (ISON Missouri State Montana State Northern Colorado# Sacramento State Eastern Washington 52,139 (1 ISON Mississippi Valley St. Idaho State# Montana
Sept. 16 Sept. 23 Oct. 7 Oct. 28 Nov. 11 Nov. 18 2007 Sea Aug. 23 Sept. 15 Sept. 29 Oct. 13 Nov. 3 Nov. 17 2008 Sea Aug. 28	65,980 son Winona State Western Washington Minnesota State# Minnesota Duluth South Dakota Winona State\$ 52,963 son Humboldt State Central Washington Augustana# Nebraska-Omaha St. Cloud State Winona State\$ 59,322 son Texas A&M-Kingsville	10,333 1,9,007 11,463 8,009 9,078 5,073 (8,827) 10,748 10,743 12,148 11,563 9,320 5,370 (9,887)	Oct. 1 Oct. 15 Oct. 29 Nov. 12 Dec. 3 2017 Sea Sept. 9 Sept. 23 Oct. 7 Oct. 21 Nov. 11 2018 Sea Aug. 30 Sept. 22 Oct. 13 Oct. 27	Cal Poly Southern Utah Weber State Northern Arizona Richmond\$ 59,665 (ISON Missouri State Montana State Northern Colorado# Sacramento State Eastern Washington 52,139 (1 ISON Mississippi Valley St. Idaho State# Montana Weber State
Sept. 16 Sept. 23 Oct. 7 Oct. 28 Nov. 11 Nov. 18 2007 Sea Aug. 23 Sept. 15 Sept. 29 Oct. 13 Nov. 3 Nov. 17 2008 Sea Aug. 28 Sept. 6	65,980 son Winona State Western Washington Minnesota State# Minnesota Duluth South Dakota Winona State\$ 52,963 son Humboldt State Central Washington Augustana# Nebraska-Omaha St. Cloud State Winona State\$ 59,322 son Texas A&M-Kingsville St. Cloud State	10,333 1 9,007 11,463 8,009 9,078 5,073 (8,827) 10,178 10,178 10,743 12,148 11,563 9,320 5,370 (9,887) e11,434 9,143	Oct. 1 Oct. 15 Oct. 29 Nov. 12 Dec. 3 2017 Sea Sept. 9 Sept. 23 Oct. 7 Oct. 21 Nov. 11 2018 Sea Aug. 30 Sept. 22 Oct. 13	Cal Poly Southern Utah Weber State Northern Arizona Richmond\$ 59,665 (Ison Missouri State Montana State Northern Colorado# Sacramento State Eastern Washington 52,139 (1 Ison Mississippi Valley St. Idaho State# Montana Weber State Portland State
Sept. 16 Sept. 23 Oct. 7 Oct. 28 Nov. 11 Nov. 18 2007 Sea Aug. 23 Sept. 15 Sept. 29 Oct. 13 Nov. 3 Nov. 17 2008 Sea Aug. 28 Sept. 6 Sept. 13	65,980 son Winona State Western Washington Minnesota State# Minnesota Duluth South Dakota Winona State\$ 52,963 son Humboldt State Central Washington Augustana# Nebraska-Omaha St. Cloud State Winona State\$ 59,322 son Texas A&M-Kingsville St. Cloud State Wisconsin-LaCrosse	10,333 1,9,007 11,463 8,009 9,078 5,073 (8,827) 10,178 10,743 12,148 11,563 9,320 5,370 (9,887) e11,434 9,143 10,256	Oct. 1 Oct. 15 Oct. 29 Nov. 12 Dec. 3 2017 Sea Sept. 9 Sept. 23 Oct. 7 Oct. 21 Nov. 11 2018 Sea Aug. 30 Sept. 22 Oct. 13 Oct. 27	Cal Poly Southern Utah Weber State Northern Arizona Richmond\$ 59,665 (ISON Missouri State Montana State Northern Colorado# Sacramento State Eastern Washington 52,139 (1 ISON Mississippi Valley St. Idaho State# Montana Weber State
Sept. 16 Sept. 23 Oct. 7 Oct. 28 Nov. 11 Nov. 18 2007 Sea Aug. 23 Sept. 15 Sept. 29 Oct. 13 Nov. 3 Nov. 17 2008 Sea Aug. 28 Sept. 6	winona State Western Washington Minnesota State# Minnesota Duluth South Dakota Winona State\$ 52,963 son Humboldt State Central Washington Augustana# Nebraska-Omaha St. Cloud State Winona State\$ 59,322 son Texas A&M-Kingsville St. Cloud State Wisconsin-LaCrosse Western Washington	10,333 1,9,007 11,463 8,009 9,078 5,073 (8,827) 10,178 10,743 12,148 11,563 9,320 5,370 (9,887) e11,434 9,143 10,256	Oct. 1 Oct. 15 Oct. 29 Nov. 12 Dec. 3 2017 Sea Sept. 9 Sept. 23 Oct. 7 Oct. 21 Nov. 11 2018 Sea Aug. 30 Sept. 22 Oct. 13 Oct. 27 Nov. 10	Cal Poly Southern Utah Weber State Northern Arizona Richmond\$ 59,665 (ISON Missouri State Montana State Northern Colorado# Sacramento State Eastern Washington 52,139 (1 ISON Mississippi Valley St. Idaho State# Montana Weber State Portland State 42,682 (
Sept. 16 Sept. 23 Oct. 7 Oct. 28 Nov. 11 Nov. 18 2007 Sea Aug. 23 Sept. 15 Sept. 29 Oct. 13 Nov. 3 Nov. 17 2008 Sea Aug. 28 Sept. 6 Sept. 13 Oct. 18	65,980 son Winona State Western Washington Minnesota State# Minnesota Duluth South Dakota Winona State\$ 52,963 son Humboldt State Central Washington Augustana# Nebraska-Omaha St. Cloud State Winona State\$ 59,322 son Texas A&M-Kingsville St. Cloud State Wisconsin-LaCrosse	10,333 1,9,007 11,463 8,009 9,078 5,073 (8,827) 10,178 10,743 12,148 11,563 9,320 5,370 (9,887) e11,434 9,143 10,256 #12,164 7,840	Oct. 1 Oct. 15 Oct. 29 Nov. 12 Dec. 3 2017 Sea Sept. 9 Sept. 23 Oct. 7 Oct. 21 Nov. 11 2018 Sea Aug. 30 Sept. 22 Oct. 13 Oct. 27 Nov. 10	Cal Poly Southern Utah Weber State Northern Arizona Richmond\$ 59,665 (Ison Missouri State Montana State Northern Colorado# Sacramento State Eastern Washington 52,139 (1 Ison Mississippi Valley St. Idaho State# Montana Weber State Portland State
Sept. 16 Sept. 23 Oct. 7 Oct. 28 Nov. 11 Nov. 18 2007 Sea Aug. 23 Sept. 15 Sept. 29 Oct. 13 Nov. 3 Nov. 17 2008 Sea Aug. 28 Sept. 6 Sept. 13 Oct. 18 Nov. 8	winona State Western Washington Minnesota State# Minnesota Duluth South Dakota Winona State\$ 52,963 son Humboldt State Central Washington Augustana# Nebraska-Omaha St. Cloud State Winona State\$ 59,322 son Texas A&M-Kingsville St. Cloud State Wisconsin-LaCrosse Western Washington Southern Utah 50,837 (** son	10,333 1,9,007 11,463 8,009 9,078 5,073 (8,827) 10,178 10,178 11,563 9,320 5,370 (9,887) 11,434 9,143 10,256 412,164 7,840 10,617)	Oct. 1 Oct. 15 Oct. 29 Nov. 12 Dec. 3 2017 Sea Sept. 9 Sept. 23 Oct. 7 Oct. 21 Nov. 11 2018 Sea Aug. 30 Sept. 22 Oct. 13 Oct. 27 Nov. 10	Cal Poly Southern Utah Weber State Northern Arizona Richmond\$ 59,665 (ISON Missouri State Montana State Northern Colorado# Sacramento State Eastern Washington 52,139 (1 ISON Mississippi Valley St. Idaho State# Montana Weber State Portland State Portland State State 42,682 (ISTATE AND STATE AND
Sept. 16 Sept. 23 Oct. 7 Oct. 28 Nov. 11 Nov. 18 2007 Sea Aug. 23 Sept. 15 Sept. 29 Oct. 13 Nov. 3 Nov. 17 2008 Sea Aug. 28 Sept. 6 Sept. 13 Oct. 18 Nov. 8	son Winona State Western Washington Minnesota State# Minnesota Duluth South Dakota Winona State\$ 52,963 son Humboldt State Central Washington Augustana# Nebraska-Omaha St. Cloud State Winona State\$ 59,322 son Texas A&M-Kingsville St. Cloud State Wisconsin-LaCrosse Western Washington Southern Utah 50,837 (** son South Dakota#	10,333 1 9,007 11,463 8,009 9,078 5,073 (8,827) 10,178 10,743 12,148 11,563 9,320 5,370 (9,887) 11,434 9,143 10,256 \$\frac{1}{2},164 7,840 10,617) 12,431	Oct. 1 Oct. 15 Oct. 29 Nov. 12 Dec. 3 2017 Sea Sept. 9 Sept. 23 Oct. 7 Oct. 21 Nov. 11 2018 Sea Aug. 30 Sept. 22 Oct. 13 Oct. 27 Nov. 10 # Denote \$ NCAA P	Cal Poly Southern Utah Weber State Northern Arizona Richmond\$ 59,665 (Ison Missouri State Montana State Northern Colorado# Sacramento State Eastern Washington 52,139 (1 Ison Mississippi Valley St. Idaho State# Montana Weber State Portland State Portland State (Is Homecoming game layoff Game
Sept. 16 Sept. 23 Oct. 7 Oct. 28 Nov. 11 Nov. 18 2007 Sea Aug. 23 Sept. 15 Sept. 29 Oct. 13 Nov. 3 Nov. 17 2008 Sea Aug. 28 Sept. 6 Sept. 6 Sept. 13 Oct. 18 Nov. 8	winona State Western Washington Minnesota State# Minnesota Duluth South Dakota Winona State\$ 52,963 son Humboldt State Central Washington Augustana# Nebraska-Omaha St. Cloud State Winona State\$ 59,322 son Texas A&M-Kingsville St. Cloud State Wisconsin-LaCrosse Western Washington# Southern Utah 50,837 (** son South Dakota# Stony Brook	10,333 1 9,007 11,463 8,009 9,078 5,073 (8,827) 10,178 10,743 12,148 11,563 9,320 5,370 (9,887) 11,434 9,143 10,256 #12,164 7,840 110,617) 12,431 8,494	Oct. 1 Oct. 15 Oct. 29 Nov. 12 Dec. 3 2017 Sea Sept. 9 Sept. 23 Oct. 7 Oct. 21 Nov. 11 2018 Sea Aug. 30 Sept. 22 Oct. 13 Oct. 27 Nov. 10 # Denote \$ NCAA P	Cal Poly Southern Utah Weber State Northern Arizona Richmond\$ 59,665 (Ison Missouri State Montana State Northern Colorado# Sacramento State Eastern Washington 52,139 (1) Ison Mississippi Valley St. Idaho State# Montana Weber State Portland State Portland State state 42,682 (Ison State# Ontana State Stat
Sept. 16 Sept. 23 Oct. 7 Oct. 28 Nov. 11 Nov. 18 2007 Sea Aug. 23 Sept. 15 Sept. 29 Oct. 13 Nov. 3 Nov. 17 2008 Sea Aug. 28 Sept. 6 Sept. 13 Oct. 18 Nov. 8 2009 Sea Oct. 3 Oct. 10 Oct. 17	winona State Western Washington Minnesota State# Minnesota Duluth South Dakota Winona State\$ 52,963 son Humboldt State Central Washington Augustana# Nebraska-Omaha St. Cloud State Winona State\$ 59,322 son Texas A&M-Kingsville St. Cloud State Wisconsin-LaCrosse Western Washington# Southern Utah 50,837 (* son South Dakota# Stony Brook Sioux Falls	10,333 1,9,007 11,463 8,009 9,078 5,073 (8,827) 10,748 10,748 11,563 9,320 5,370 (9,887) e11,434 9,143 10,256 \$\frac{1}{2},164 7,840 10,617)	Oct. 1 Oct. 15 Oct. 29 Nov. 12 Dec. 3 2017 Sea Sept. 9 Sept. 23 Oct. 7 Oct. 21 Nov. 11 2018 Sea Aug. 30 Sept. 22 Oct. 13 Oct. 27 Nov. 10 # Denote \$ NCAA P	Cal Poly Southern Utah Weber State Northern Arizona Richmond\$ 59,665 (Ison Missouri State Montana State Northern Colorado# Sacramento State Eastern Washington 52,139 (1 Ison Mississippi Valley St. Idaho State# Montana Weber State Portland State Portland State 42,682 (Isone) Ison Ison Idaho State# Montana Weber State Portland State Portland State TO KNOW: Ittendance
Sept. 16 Sept. 23 Oct. 7 Oct. 28 Nov. 11 Nov. 18 2007 Sea Aug. 23 Sept. 15 Sept. 29 Oct. 13 Nov. 3 Nov. 17 2008 Sea Aug. 28 Sept. 6 Sept. 6 Sept. 13 Oct. 18 Nov. 8	winona State Western Washington Minnesota State# Minnesota Duluth South Dakota Winona State\$ 52,963 son Humboldt State Central Washington Augustana# Nebraska-Omaha St. Cloud State Winona State\$ 59,322 son Texas A&M-Kingsville St. Cloud State Wisconsin-LaCrosse Western Washington# Southern Utah 50,837 (** son South Dakota# Stony Brook	10,333 1 9,007 11,463 8,009 9,078 5,073 (8,827) 10,178 10,743 12,148 11,563 9,320 5,370 (9,887) 11,434 9,143 10,256 #12,164 7,840 110,617) 12,431 8,494	Oct. 1 Oct. 15 Oct. 29 Nov. 12 Dec. 3 2017 Sea Sept. 9 Sept. 23 Oct. 7 Oct. 21 Nov. 11 2018 Sea Aug. 30 Sept. 22 Oct. 13 Oct. 27 Nov. 10 # Denote \$ NCAA P	Cal Poly Southern Utah Weber State Northern Arizona Richmond\$ 59,665 (Ison Missouri State Montana State Northern Colorado# Sacramento State Eastern Washington 52,139 (1) Ison Mississippi Valley St. Idaho State# Montana Weber State Portland State Portland State state 42,682 (Ison State# Ontana State Stat

42,696 (8,539)

9.719

7,966

10,215

6,238

6.633 40,771 (8,154)

8,484

8,545

6.407

9,930

6,279

7,400

8,847

9.210 9.531

9.742

9,296

7.144

9.269

9,726

8.899

7,951

6,634

5.984

9,118

7,030

9,025

7,894

5,932 5,916

9,865

8,450

9,188

7,090

6,996

11,477

10.097

10.506 8.699

9.049

9.837 59,665 (9,944)

12,057

12,342

10.234

9,259

8.247

8,884

8,650

7,494 42,682 (9,336)

11,157 10,497

52,139 (10,428)

10.038

47,045 (7,841)

53,770 (8,962)

58,501 (8,357)

44,915 (7,485)

41,589 (8,318)





FOOTBALL SUMMER CAMPS



Each summer, historic Memorial Stadium on the campus of the University of North Dakota is the site of several summer youth football camps, which are among the most highly regarded in the nation.

Each camp features hands-on instruction from the UND coaching staff and players, allowing aspiring young football players to hone a variety of skills.

»SPEND YOUR SUMMER WITH UND FOOTBALL

For more information contact UND assistant coach Carl Reinholz at carl.reinholz@und.edu | 701-777-2229. Information is also available online at www. fightinghawks.com/camps.

»ELITE CAMP

This semi-contact camp for players entering grades 9-12 features personalized instruction from UND coaches and focuses on each player's skill improvement. Each position conducts an individual position camp with an emphasis on all skills and fundamentals. The value of conditioning and proper weight lifting techniques are also stressed.

Campers have the option of being a commuter or a resident camper with full room and board and each will receive a camp t-shirt, certificate the chance to win other prizes.

»7-0N-7 PASSING CAMP

For 20-plus years the UND football program has conducted this popular team passing tournament, the first of its kind in the region. Teams are guaranteed three games during this one-day

event, which is available to players entering grades 9-12. Each camper receives a camp t-shirt and trophies and certificates are awarded to the winners.

»JUNIOR HIGH CAMP

This two-day camp allows players entering grades six and seven learn the game of football and have fun while doing it. Campers will develop skills including passing, catching, punting, tackling, kicking and blocking. Each participant will receive a free camp t-shirt.

»YOUTH CAMP

This non-contact camp focusing on fundamentals is available to players entering grades 3-5. The two-day evening camp will emphasize skill development including passing, catching, punting, kicking, tackling and blocking and campers will participate in a variety of football games. No equipment needed and each camper will receive a free camp t-shirt.









BUBBA SCHWEIGERT HEAD COACH

Year at UND: 20th year (6th as head coach)
Collegiate Experience: 33rd year
Hometown: Zeeland, N.D.

Alma Mater: University of Jamestown ('91)

The 2019 season will be the sixth for head coach Bubba Schweigert. It will also be the end of a transition period for his program as the Fighting Hawks move from the Big Sky into a two-year stint as an FCS Independent before joining the Missouri Valley Football Conference for the 2020 season.

2018 was a bit of a roller coaster ride for Schweigert and the Fighting Hawks, finishing with their third winning season in the last five years (6-5) but coming up just short in reaching the FCS playoffs. The highs saw UND defeat No. 5 Sam Houston State, 24-23, to snap the FCS' longest-running home winning streak, erupt for 34 first-half points in a 44-14 drubbing over No. 22 Montana, wracking up 480 yards on the ground in a 41-15 win at Sacramento State, and battling No. 9 Washington in Seattle. However, three losses over the final four games of the season left the Hawks at 6-5 and one of the first four teams left out of the playoff picture.

Linebacker Noah Larson was named a Jerry Rice Award finalist for his efforts, defensive end Mason Bennett was named to the HERO Sports All-America Third Team entering 2019, and wide receiver Noah Wanzek was named one of the top pass catchers in the country entering 2019 by HERO Sports.

Injuries took their toll on the roster and derailed a promising 2017 season that had UND pegged to repeat as Big Sky Champions, but ended in a 3-8 campaign. All was not lost, however, as the Fighting Hawks did post their first shutout during Schweigert's tenure with a 38-0 blanking of future MVFC foe Missouri State and recorded league wins against Northern Colorado and on the road at Portland State.

Junior running back John Santiago claimed All-America honors for the third consecutive season and was joined by four other Fighting Hawks in garnering All-Big Sky accolades. The Fighting Hawks also continued their success in the classroom, matching a program record by having 18 student-athletes named to the Big Sky All-Academic team.

Schweigert developed a nice pattern through his first three seasons as the head coach at North Dakota. Each year his squad produced more positive results than the previous one and 2016 was no exception as he was named the Big Sky and FCS Region 5 Coach of the Year.

The Fighting Hawks shared the Big Sky Conference regular season title with Eastern Washington, reeled off a 9-game winning streak and earned the No. 7 overall seed in the Football Championship Subdivision Playoffs in 2016.

After losing the first two games of the season by a combined four points, a double-overtime victory against South Dakota launched UND into Big Sky play where the Fighting Hawks ran the table. There were tight games and lobsided games, but his team always found a way to come out on top in league play and give UND its first undefeated conference record since Dale Lennon's 2003 squad went 7-0 in North Central Conference play.

The defense was once again the top-rated run defense in the league and sixth in the FCS. The unit was also tops in the Big Sky with 20 interceptions and tied for second nationally, trailing only national champion James Madison in that category.

Four Fighting Hawks earned All-America accolades, including safety Cole Reyes, who landed on six different All-America squads. The junior captain was also named the Big Sky Defensive Player of the Year. Reyes was one of 15 UND players to earn All-Big Sky honors on the field, while 18 set a program record by being named to the All-Big Sky Academic Team. Senior Brian Labat led those efforts in the classroom and also earned CoSIDA All-District 6 Team honors.

Schweigert wrapped up the 2015 season with what was the first three-game winning streak of his UND head-coaching tenure. Those three victories gave his second UND squad a 7-4 overall record and 5-3 mark in Big Sky play, which were both two-game improvements from his first season back in Grand Forks.

THE SCHWEIGERT FILE

Birthdate

· Sept. 15, 1962

Hometown

Zeeland, N.D.

Education

- Bachelor's Degree: Business Administration Jamestown '85
- Master's Degree: Physical Education North Dakota '95

Family

Wife, Laura; sons, Alex & Cooper

Coaching

- 2014-present Head Coach University of North Dakota
- 2008-13 Defensive Coordinator Southern Illinois University
- 2004-07 Head Coach University of MInnesota Duluth
- 1997-2003 Defensive Coordinator University of North Dakota
- 1990-96 Secondary Coach University of North Dakota
- 1989-90 Graduate Assistant University of North Dakota
- 1985-90 Assistant Coach University of Jamestown



On Dec 28, 2013, Schweigert was introduced as the head coach at the University of North Dakota during a press conference in front of a standing-room only crowd at the Alerus Center.

Schweigert's defense led the Big Sky in rushing defense for the second straight season under his watch and the offense improved immensely thanks in large part to the record-breaking production of true freshman running back John Santiago.

After a 4-3 start that included the program's first victory over an FBS opponent (24-13 win at Wyoming) and first DI victory over a ranked opponent on the road (19-17 win at No. 16 Portland State), the Fighting Hawks would go on to post the program's first seven-win season since 2011.



Santiago was named the Co-Big Sky Freshman of the Year and collected All-America honors from the Associated Press and STATS, Inc. He was also a unanimous All-Big Sky first team performer and was joined on that team by senior linebacker Will Ratelle and offensive lineman Sean Meehan, who was also named to the AFCA All-Mortes Team

Eight more Fighting Hawks would garner all-league honors in 2015 as the defense once again ranked among the tops in the Big Sky, ranking first in rush defense and second in total defense.

In the classroom, 17 UND football players were named to the All-Big Sky Academic Team, breaking the previous year's record by one.

In his first season back at UND, Schweigert's 2014 squad won five games overall, which was a two-game improvement from the previous season. The campaign was highlighted by a 30-28 upset of No. 22 Northern Arizona in the final home game of the season at the Alerus Center.

UND took the positive vibes from a victory that knocked NAU out of the FCS playoff hunt to Greely, Colo., the next Saturday where the team closed out the season with its first Big Sky road win of the season — a 33-14 defeat of Northern Colorado.

The defensive-minded head coach still works with the team's cornerbacks and they were part of a unit that led the Big Sky in total defense and rush defense in 2014. Two newcomers earned All-Big Sky Conference honors (KR Alex Tillman and PK Reid Taubenheim) and seven more players were named honorable mention in Schweigert's first season.

There were also 16 UND football players named to the All-Big Sky Academic team, which tied a program record for individuals honored in one season.

The Zeeland, N.D., native returned to Grand Forks after 10 years away from a program that he helped lead to the 2001 NCAA Division II national title as defensive coordinator.

Prior to his return to UND, Schweigert was the defensive coordinator at Southern Illinois for the previous six seasons (2008-13) and served as associate head coach for the last five of that stretch. His 2010 defense led the Missouri Valley in total defense and his unit finished in the top half of the league in four of his six campaigns at SIU.

In his six seasons at SIU, Schweigert coached three first team All-Americans and 20 all-conference selections (10 first team, six second team, four honorable mentions). His defensive standouts have included linebacker and 2012 graduate Jayson DiManche, currently playing for Cincinnati Bengals, and cornerback Korey Lindsey, a three-time All-American and a 2011 draft pick of the Bengals. In 2013, SIU linebacker Bryan Presume earned first team All-MVFC honors after ranking third in the league with 104 tackles. His 55 solo stops were tops in the conference.

Prior to arriving at SIU, Schweigert took on his first head coaching job at the collegiate level, leading the Division II program at Minnesota Duluth from 2004-07. He guided the Bulldogs to a 22-21 overall record during his tenure, including the program's first North Central Conference title in 2005. The NCAA playoff berth that season was the program's second in four seasons. That same season, Schweigert was also named the D2football.com Northwest Region Coach of the Year and the AFCA Division II Coach of the Year for Region 5.

This will be the second stint at UND for Schweigert. He spent 15 seasons as an assistant coach in Grand Forks (1989-2003) where he was part of eight NCAA playoff teams and six NCC title squads.

Schweigert was elevated to defensive coordinator at UND prior to the 1997 season and left for Duluth after the 2003 UND team finished as national runner-up. Schweigert was named the American Football Coaches Association Division II Assistant Coach of the Year in 2000.

In his seven seasons as UND's defensive coordinator, Schweigert's defensive players earned 14 All-America honors and 23 first-team All-NCC accolades. His 2001 defense yielded just 191.4 yards of offense and 50.3 rushing yards per game, while limiting opponents to 12.5 points per game on the way to the program's first national championship.

BUBBA SCHWEIGERT'S RECORD					
<u>Year</u>	NCC*/Big Sky#	Win%	Finish	Overall	Win%
2004*	1-5	.167	6th	4-7	.364
2005*	4-2	.667	t1st	8-4	.667
2006*	4-4	.500	4th	6-4	.600
2007*	3-5	.375	t5th	4-6	.400
2014#	3-5	.375	t8th	5-7	.417
2015#	5-3	.625	t4th	7-4	.636
2016#	8-0	1.000	t1st	9-3	.750
2017#	2-6	.250	t9th	3-8	.300
2018	N/A (FCS Ind.)			6-5	.545
Totals	30-30	.500		52-48	.520

Schweigert began his coaching career at his alma mater, now the University of Jamestown, from 1985-1988. He earned a bachelor's degree in business administration from Jamestown and a master's degree from UND. In 2002, he was honored with Jamestown's Rollie Greeno Award for outstanding commitment in the field of education and coaching.

Schweigert and his wife, Laura, have two sons, Alex and Cooper.



Head Coach Bubba Schweigert (left) looks onto the field during a game against Eastern Washington at the Alerus Center.

SCHWEIGERT VS. OPPONENTS

Augustana	2.2
Augustana Bemidji State	2-2 2-0
Bowling Green	2-0 0-1
Cal Poly	2-0
	1-1
Central Washington Chadron State	
	2-0
Concordia-St. Paul	1-1
Drake	1-0
Eastern Washington	0-2
ldaho	0-1
Idaho State	1-2
Mary	1-0
MSU-Moorhead	2-0
Missouri Western State	0-1
Minnesota State	2-2
Mississippi Valley State	1-0
Missouri State	1-1
Montana*	1-3
Montana State*	2-2
North Dakota State	0-1
Northern Colorado	5-0
Northern Arizona	2-1
Northern Iowa	0-1
North Dakota	0-5
Omaha	1-3
Portland State	4-0
Richmond	0-1
Robert Morris	1-0
Sacramento State	2-1
St. Cloud State	3-1
Sam Houston State	1-0
San Jose State	0-1
South Dakota	2-4
Southern Utah	1-2
Stony Brook	1-1
UC Davis	1-1
Upper Iowa	2-0
Utah	0-1
Washington	0-1
Weber State	1-3
Western Washington	2-0
Wisconsin-La Crosse	0-1
Wyomina	1-0





DANNY FREUND OFFENSIVE COORDINATOR/QUARTERBACKS

Year at UND: 9th year Collegiate Experience: 10th year Hometown: Kenosha, Wis. Alma Mater: North Dakota ('08)

Former North Dakota quarterback Danny Freund is back for his ninth season on his alma mater's coaching staff and has been elevated to the role of offensive coordinator entering 2019. Freund previously coached the UND running backs (2011-12), quarterbacks (2013), and wide receivers (2014-18).

Freund has been the wide receivers coach on UND's staff since Schweigert's arrival in 2014. Prior to that, Freund coached the quarterbacks in 2013 after a two-year stint as the running backs coach upon his return to Grand Forks. His coaching career started after his graduation as he coached the quarterbacks at Kenosha (Wis.) St. Joseph High School then spent a year in the same role at Carthage College before coming back to Grand Forks in 2011.

2018 was a strong year for the UND wide receiving corps, as the Hawks topped the previous season's best in catches (159), yards (1,846), and touchdowns (16). Junior Noah Wanzek continued to assert himself as one of the top wideouts in the FCS by leading the team in catches (52), yards (685), and TDs (6). Freshman Garett Maag also burst onto the scene with 18 grabs, 266 yards, and five scores.

In 2017, UND's passing attack put up its best numbers during the Schweigert era with Freund's top three wideouts combining for 118 catches, 1,564 receiving yards and seven touchdowns. Sophomore Noah Wanzek topped the team in catches (52), receiving yards (648) and touchdowns (5).

Freund's 2016 "Jets" were an integral part of a 9-3 team that earned the program's first FCS Playoff berth and earned a share of the Big Sky Championship. Toivonen provided an immediate impact and was the team's top pass catcher, haulilng in 39 receptions for 433 yards.

FBS transfer De'mun Mercer emerged as the team's top deep threat, averaging 19.8 ypc and leading the team with 553 receiving yards and four touchdowns. He registered a pair of 100-yard receiving games to close out the season.

In 2015, the wideouts helped balance out an offense that increased its production remarkably from the previous season. Redshirt freshman Luke Stanley emerged as the team's top pass-catching threat, sharing the team lead with 26 receptions, while leading the group in yardage (312) and touchdowns (5). Junior Josh Seibel was also productive for his second-straight season under Freund, equaling Stanley with 26 catches.

Junior Clive Georges provided the first 100-yard receiving game in two seasons when he capped the year with a six-catch, 150-yard performance in the win at Cal Poly.

In his first season working with the wide receivers, Freund turned Seibel, who is a former defensive back, into the team's leading receiver in 2014. Seibel went catchless through the first six games of the season, but finished the campaign with a team-high 25 receptions. Seibel filled in admirably for senior R.J. McGill, who was lost for the season after catching 23 passes through seven games.

As the quarterbacks coach in 2013, Freund's year was highlighted by the efforts of redshirt freshman Ryan Bartels, who broke UND freshman records for single-game completions (39), passing yards (367) and passing touchdowns (4) at Northern Arizona.

In 2012 as the running backs coach, senior Mitch Sutton was one of

the top touchdown producers at running back in the Big Sky. His 11 touchdowns ranked fourth among league running backs. Sutton (467) shared the work load with sophomore Jake Miller (543) and the two combined to rush for more than 1,000 yards.

In 2011, sophomore Jake Miller earned All-Great West Conference first team honors and became the first player in league history to earn three consecutive GWC Offensive Player of the Week accolades. Miller finished the campaign with 942 rushing yards and 13 rushing touchdowns, which both ranked second among GWC backs.

Freund's rushers averaged nearly 150 yards per game on the ground, accounting for more than 1,500 yards. Miller and junior Mitch Sutton combined for five 100-yard rushing efforts and the ground attack churned out a season-high six rushing scores vs. Black Hills State.

Miller burst onto the scene at FBS foe Fresno State when he rushed for 145 yards and three scores, including a 70-yard touchdown run. He added a season-high 32 carries for 161 yards and two touchdowns in a GWC road win at Southern Utah.

As a player, Freund went 16-6 as a two-year starter for the Fighting Sioux, finishing his career as the program's most accurate passer. His 68.9 career completion percentage still tops the charts and he also owns the top single-season completion mark of 71.9 that he set as a senior in 2008. He threw for 5,239 yards and 47 touchdowns, which both rank third on the all-time career lists at UND.

Freund returned to Grand Forks after spending the 2010 season as the quarterbacks coach at Carthage College in his hometown of Kenosha, Wis. At Carthage, Freund coached Red Men quarterback Evan Jones, who earned first team all-conference and CCIW Offensive Player of the Year honors in 2010.

In his first year out of college, Freund returned to his high school alma mater and served as the quarterbacks coach on his father's staff at Kenosha St. Joseph.

As a prep athlete playing for his father, Bob, Freund earned Associated Press and Wisconsin Football Coaches' Association first team all-state honors as a senior and holds the state's single season record for touchdown passes (40).

Freund worked as a camp instructor this past summer at the prestigious Manning Passing Academy.

Freund earned a banking and financial economics degree from UND in 2008 and completed his master's degree in educational leadership in the spring of 2013. He was a two-time All-Academic honoree (2007, NCC; and 2008, Great West) during his college days and was named to the National Football Foundation and College Hall of Fame Hampshire Honor Society as a senior.

Freund and his wife, Ann, have a daughter, Jossy, and son, Tucker.





ERIC SCHMIDT DEFENSIVE COORDINATOR/DEFENSIVE LINE

Year at UND: 6th year Collegiate Experience: 12th year Hometown: Mandan, N.D. Alma Mater: North Dakota ('02)

Former UND linebacker Eric Schmidt will embark on his sixth season as his alma mater's defensive coordinator in 2019. After instructing the inside linebackers for four seasons and outside linebackers in 2018, Schmidt will coach the defensive line in 2019.

His unit made quite the impression on the Big Sky Conference during his four seasons directing the defense in that league and those foes will still have to find a way to score on the Fighting Hawks over the final year of independent status. UND will play eight Big Sky opponents this season before joining the Missouri Valley Football Conference in 2020.

Bolstered by a return from a number of key players from injuries and some impact freshmen, UND's defense was back to its swarming ways in 2018. Freshman linebacker Noah Larson was one of those freshman who stepped up during the season, finishing second on the team in solo tackles (37) and total tackles (64) while also adding five tackles for loss, two sacks, and a fumble recovery to be named as a Jerry Rice Award finalist as the nation's top freshman. Junior defensive end Mason Bennett was a monster on the line for the Fighting Hawks, pacing the defense with 9.0 sacks. The Winnipeg, Man., native finished just two sacks shy of the single-season record for sacks at UND, set in 1999 (Wes Atkinson) and tied in 2001 by Schmidt (11.0). The Canadian also led UND with 15.0 tackles for loss and seven quarterback hurries, a statistic not kept by all universities. Bennett recorded multiple sacks in four games last season, including a pair of two-sack contests in wins over Mississippi Valley State and No. 5/6 Sam Houston State. He also tallied a fumble recovery at Idaho and had a pair of games with three TFLs (vs. MVSU and at Sacramento State). As a team, UND ranked inside the top-10 in total sacks (t-2nd) and tackles for loss (t-3rd).

A handful of injuries, including significant ones to returning All-Americans Deion Harris and Cole Reyes, prevented Schmidt's defense from being among the league leaders in total defense in 2017. That standard had become the norm for the program in each of the prior three seasons as it consistently ranked among the top two in rushing defense and total defense. The statistics regressed, but the unit still received stellar individual play from outside linebacker Tanner Palmborg, who earned All-Big Sky accolades along with defensive tackle Tank Harris. It was the second consecutive season Harris earned all-league distinction.

The consistency from the defense during Schmidt's first three seasons culminated in 2016 with nine wins, a Big Sky Championship and the program's first FCS Playoff berth. During the historical campaign, the Fighting Hawks yielded only 91.3 ypg on the ground, which ranked sixth in the FCS and the unit's 20 interceptions were the second most in the country.

Reyes captained the defense and earned All-America honors along with classmate Deion Harris. Those two combined for eight interceptions and four pick-sixes. Nine defenders earned All-Big Sky recognition and Reyes was named the league's Defensive Player of the Year.

In 2015, senior Will Ratelle, who earned first team All-Big Sky honors after reaching the century mark in tackles once again, spearheaded the defense that was sixth nationally against the run, yielding only 100.3 ypg. Ratelle signed a free-agent deal with the Atlanta Falcons in the off-season.

He was one of five UND defenders to garner all-conference honors. Junior Brian Labat (OLB) and sophomore Cole Reyes (S) were named to the second team, while classmate Brandon Dranka (DE) was named to

the third team and junior Noah Johnson (DE) earned honorable mention honors.

In 2014, Ratelle earned All-Big Sky honorable mention honors and became the first UND player to eclipse the century mark in tackles since Digger Anderson (2004), finishing with 106. Ratelle was one of three UND defenders to garner all-conference honors in Schmidt's first season back at UND.

Schmidt's unit was also among the best in the FCS in tackles for loss, racking up the sixth-highest total in the country with 111. That total topped the Big Sky and the defense's 34 sacks were second most in the league.

Schmidt is no stranger to head coach Bubba Schweigert as he spent the previous six seasons as a pupil of UND's second-year head coach during his time at Southern Illinois and excelling for him as a player at UND from 1997-2001.

"Eric Schmidt is one of the top, young defensive minds in the game, especially when it comes to a 3-4 defense. He had a lot of responsibility down at Southern Illinois for us and I have a lot of confidence in him," Schweigert said. "And that is not only as a defensive coordinator, but as a leader overall.

"We sat in his living room as a high school senior and he told us he was coming to UND so we can win a national championship. That was his focus and I just believe as a player, he never lost that focus and he was going to do everything within his power to lead our team and keep us on that path. He has the same type of passion as a coach and the last six years I have leaned on him a lot as we coached and implemented our defensive philosophy at SIU."

As Schweigert mentioned, the Mandan, N.D., native was key a performer as a team captain and senior linebacker on the defense that helped lead UND to a Division II national title in 2001 and has been equally important as a staff member for his SIU defense that has ranked near the top of the Missouri Valley Conference in a number of categories during their tenure in Carbondale.

"UND is a special place and I am really excited to get back there," Schmidt said. "I really appreciate the opportunity Coach Schweigert has given me. I am anxious to get started and make a difference. I think that is really what sold me on coming back. I am eager to get things started and move forward."

In six seasons on Dale Lennon's staff at SIU (2007-13), Schmidt coached the defensive line and both sets of linebackers before being elevated to special teams coordinator for the past two seasons. He was also in charge of the inside linebackers during his finals two seasons and helped a 2012 defensive unit record a pair of shutouts and rank 10th nationally in rushing yards allowed. He coached nine All-Missouri Valley Conference players during his time at SIU, including one first-teamer in 2013.

Schmidt's first collegiate coaching job came as an assistant coach at his alma mater from 2006-07 for Lennon before both moved onto SIU. Schmidt began his football coaching career at nearby Crookston High School where he was the head coach for the Pirates from 2002-2005.

Schmidt played for UND from 1998 to 2001 and was a two-time All-North Central Conference selection and earned All-America honors as a senior in 2001.

Schmidt received his bachelor's degree in secondary education from UND in 2002. He and his wife, Tiffany, have a daughter, Kennedy, and a son, Truman.





SHAWN KOSTICH SPECIAL TEAMS COORDINATOR/TIGHT ENDS

Year at UND: 6th year
Collegiate Experience: 11th year
Hometown: Moorhead, Minn.
Alma Mater: Minnesota ('09)

Shawn Kostich is set to begin his sixth season with the North Dakota football program as the special teams coordinator and tight ends and fullbacks coach in 2019.

Last season was one of the biggest challenges for Kostich, as he welcomed and entirely new battery to his special teams unit. Redshirt freshman kicker Brady Leach, true freshman punter Cade Peterson, and true freshman long snapper Ross Hinders anchored the squad in 2018. UND once again provided offense in the return game, accounting for a pair of scores in a near-upset over No. 4 Weber State. Evan Holm had a 90-yard kick return for a touchdown and the Hawks returned a blocked field goal the distance in the contest. The tight ends and fullbacks accounted for nearly 200 yards receiving and a pair of scores.

In 2017, senior Reid Taubenheim connected on 15 field goals and ended his UND career with 59 regular-season field goals, which are the second most in program history, and 60 for his career, which are the third most. Taubenheim earend the third All-Big Sky accolade of his career as well. Austin Dussold finished his two-year run as the team's starting punter with the third-best overall average of 41.1 ypp in program history.

John Santiago combined for 970 return yards in 2017 en route to collecting All-America accolades as an all-purpose player. He averaged 18.5 yards per punt return and had four returns of 30-plus yards, including a 64-yarder for a touchdown in the road win at Portland State. Three of Kostich's tight ends all scored a receiving touchdown on the season and accounted for 16 catches and 235 receiving yards.

Kostich's special teams units served a major role during UND's historic output in 2016 that saw the Fighting Hawks win a share of the Big Sky Championship and earn the program's first FCS Playoff berth. Santiago tied the school-record with a 100-yard kickoff return in the win over Weber State and went on to earn numerous All-America honors as a return specialist.

Taubenheim returned to his all-conference form in 2016, earning All-Big Sky second team accolades. He matched his make total from his freshman season with 16 and his 45 career makes are tied for the fifth most field goals in UND history. Dussold's punting average of 42.1 ypp was the sixth-best, single-season effort in program history.

His fullbacks and tight ends helped UND produce its second-straight season with more than 2,500 rushing yards.

The same was true in 2015 when his position groups contributed a great deal to that team's success. UND won seven games for the first time since the 2011 season. Senior fullback Zach Adler was named to the All-Big Sky second team after catching 18 passes for 179 yards and three touchdowns and helping pave the way for a record-breaking ground game that amassed 2,645 yards.

Sophomore punter Mitch Meindel also earned second team All-Big Sky accolades after breaking a UND single-season record by averaging 44.5 ypp in 2015.

In his first season at UND, Kostich coached three of his players to All-Big Sky honors, including Taubenheim, who earned third-team honors after leading all FCS rookies with those 16 made field goals.

Taubenheim connected on 11 of his final 12 attempts during the season and hit a game-winner from 35 yards out with four seconds remaining

to upset No. 22 Northern Arizona. Adler also had a productive season en route to honorable mention All-Big Sky honors as a tight end. He finished second on the team with 24 receptions and led the team with 265 receiving yards.

Adler and fullback Dwayne Pecosky, who also collected honorable mention honors, were key blockers for a run game that found its footing late in the season, averaging 170.0 ypg in the final five contests.

Kostich arrived in Grand Forks after a five-year stint that spanned two coaching staffs at Minnesota. In his first role as an offensive intern on head coach Tim Brewster's staff, Kostich worked with the tight ends and broke down opponent's defensive film from 2009-10.

When Jerry Kill took over as head coach, Kostich rejoined the staff as a defensive graduate assistant and worked primarily with the safeties for the past three seasons (2011-13). He was also the lead coach for the kickoff unit and coached individual positions on punt units, punt return units and kickoff return units.

His first coaching job after graduating with a bachelor's degree in kinesiology from Minnesota was at Breck High School where he worked with the wide receivers and defensive backs. Kostich also holds a master's degree from Minnesota in applied kinesiology.



JOE PAWLAK OFFENSIVE LINE

Year at UND: 1st year Collegiate Experience: 6th season Hometown: Grayslake, Ill. Alma Mater: Northern Illinois ('11)

University of North Dakota head football coach Bubba Schweigert announced that former Northern Illinois standout and lowa offensive assistant Joe Pawlak has been named offensive line coach for the Fighting Hawks beginning in 2019.

Prior to coming to North Dakota, Pawlak had spent the previous three seasons as a graduate assistant with the Iowa football program where he assisted with the Hawkeye offense. While in Iowa City, Pawlak helped the Hawkeyes win a combined 28 games over three seasons, matching the third-best total in school history over any three-year period. He helped coach the offensive line to a 1,000-yard rusher in each of his three seasons, including a pair of backs who crossed over the 1,000-yard plateau in 2016 for the first time in school history. The Iowa offensive line earned the 2016 Joe Moore Award, which is presented to the best offensive line in college football.

Pawlak served as a graduate assistant on the Northern Illinois coaching staff for two seasons before moving to lowa. There, he helped the Huskies earn back-to-back bowl appearances in 2014 and 2015, including six straight appearances in the Mid-American Conference championship game.

A three-year starter at NIU, Pawlak started the final 41 games of his career and appeared in 52 total games. As a member of the 2011 MAC championship team, he was part of an offensive line that allowed just 12 sacks to rank 10th in the nation for fewest sacks allowed as the NIU offense broke 12 single-season records led by future Heisman finalist Jordan Lynch at quarterback. Pawlak earned all-conference honors in 2010 and academic all-conference recognition in 2011.

Pawlak graduated from Northern Illinois with a bachelor's degree in sociology in 2011 and a master's degree in sport management in 2013. He just recently completed his master's degree in leisure and recreational sports management at lowa.





BRETT HOLINKA DEFENSIVE LINE

Year at UND: 1st year Collegiate Experience: 10th year Hometown: Dickinson, N.D. Alma Mater: North Dakota ('09)

Brett Holinka was hired in 2019 to serve as the team's linebackers coach after shining in the role as a player at UND from 2005-08.

Holinka spent 2018 in the state of North Dakota, serving as the assistant head coach and defensive coordinator at U-Mary. Holinka's Marauders totaled 12 interceptions and 26 sacks which ranked sixth and ninth in the Northern Sun Intercollegiate Conference, respectively.

Prior to joining the staff at U-Mary, Holinka spent three seasons at Winona State as the special teams coordinator and linebackers coach, guiding the Warriors to a 10-2 record in 2017 and a NCAA Division II playoff berth. During that season, Winona State led the NSIC in punt returns, kick returns, and overall kick coverage as well as scoring defense, total defense, takeaways, third down efficiency, red zone efficiency, and opponent pass efficiency. The previous season, the Warriors ranked second nationally in punt returns and sixth in total blocked kicks. Holinka coached a pair of players to all-conference selections as linebacker Mike Imperial and return specialist Jake Balliu both earned All-NSIC First Team honors in 2016 and 2017.

Holinka made stops at Rutgers (2012-2014) and St. Thomas (2010-11) to begin his coaching career, helping the Tommies reach the quarterfinals (2010) and semifinals (2011) of the NCAA Division III playoffs during each of his two seasons.

A 2009 graduate from the University of North Dakota with a degree in physical education and exercise science, Holinka was a four-year letter-winner and two-year starter for the Fighting Sioux football team from 2005-2008. He helped guide UND to a pair of North Central Conference (NCC) titles in 2005 and 2006 and was named to the All-NCC Honorable Mention team as a linebacker in 2007. Holinka concluded his career as a member of the inaugural Division I team in 2008, earning All-Great West honors.



MALCOLM AGNEW RUNNING BACKS

Year at UND: 3rd year Collegiate Experience: 4th year Hometown: St. Louis, Mo. Alma Mater: Southern Illinois ('15)

The 2019 season will be for the third for Malcolm Agnew as the running backs coach at the University of North Dakota.

Last season, UND boasted a three-headed monster at running back with seniors John Santiago and Brady Oliveira as well as junior James Johnannesson accounting for over 2,700 yards on the ground and 20 touchdowns. With Santiago suiting up in only eight games due to injury, Oliveira shined for the Hawks with 1,044 all-purpose yards, accumulating an average of 94.9 total yards per game, a team-high 940 yards, 161 carries, and eight touchdowns. He registered four 100-yard rushing games, including a pair of 150+ performances. Johannesson also boasted a trio of 100-yard contests, including a 213-yard day at Sacramento State.

Agnew inherited a position unit that had a pair of All-Big Sky performers in 2016 and helped UND's ground attack register back-to-back seasons with 2,500-plus rushing yards.

Under his watch in 2017, John Santiago and Brady Oliveira were repeat All-Big Sky performers. Santiago became just the fifth player in Big Sky history to secure first team accolades at the same position as a freshman, sophomore and junior after rushing for 717 yards and five touchdowns, while leading the FCS in the regular season with 1,780 all-purpose yards. Oliveira added 637 rushing yards en route to honorable mention accolades.

Agnew spent just over the past year working on Mike Riley's staff at Nebraska as a personal assistant where he focused on the Cornhuskers' recruiting efforts.

Agnew spent his first two seasons as a collegian playing for Riley at Oregon State in 2011 and 2012. After rushing for more than 600 yards in two seasons with the Beavers, Agnew transferred to Southern Illinois where he played his final two collegiate seasons. He amassed 1,708 rushing yards for the Salukis and was on the 2013 roster during Schweigert's final season as the program's defensive coordinator.

He arrived in Lincoln during the spring of 2016 after coaching running backs and special teams at his alma mater, De Smet Jesuit High School, in St. Louis, Mo., in the fall of 2015. He also spent time with the Los Angeles Rams as a volunteer scouting assistant for seven months before taking on his role at Nebraska.

His father, Ray Agnew, played 11 seasons in the National Football League and won a Super Bowl with the St. Louis Rams in 1999 and has been working for the organization since his retirement in 2000 (scouting since 2005). Agnew's brother, Ray III, also played at SIU during Schweigert's tenure (2010-13) and had a brief stint in the NFL with the Cleveland Browns (2014), Dallas Cowboys (2015) and Washington Redskins (2015).

Agnew signed an NFL free agent contract with the Green Bay Packers in 2015, but was forced to end his playing career due to injury. He earned his bachelor's degree from SIU in radio, television and digital media with a minor in marketing following the 2015 spring semester.

Agnew and his wife, Amanda, were married in May of 2017.





SAM KING WIDE RECEIVERS

Year at UND: 1st year Collegiate Experience: 3rd year Hometown: Grand Forks, N.D. Alma Mater: Bemidji State ('15)

University of North Dakota head football coach Bubba Schweigert announced that Grand Forks native Sam King has been named wide receivers coach for the Fighting Hawks entering 2019.

"We are very excited to have Sam join our staff as the WR coach," said Schweigert at the time of his hiring. "He has an understanding of the tradition and of UND Football. He grew up in Grand Forks and working previously for us for two years has helped him develop a deeper understanding of our mission and vision that we as a staff have for Fighting Hawks football. We feel like he will be a really good fit as we move forward in our transition to the Missouri Valley Football Conference."

King spent the previous two seasons as a graduate assistant coach at Minnesota Duluth where he primarily worked with the running backs. While at UMD, King helped the Bulldogs rush for over 5,000 combined yards over those two years, cumulating in a perfect 11-0 regular season and appearance in the NCAA Division II playoffs in 2018.

Prior to that, the Grand Forks native served as the quality control coach for Schweigert at North Dakota for two seasons, including the 2016 Big Sky Championship season and program's first appearance in the FCS playoffs.

King was a four-time letterwinner at Bemidji State where he played quarterback and served as the team's primary placekicking holder. He graduated from BSU in 2015 with a degree in physical education and completed his Master of Education at Minnesota Duluth this past year.



TRAVIS STEPPS DEFENSIVE BACKS

Year at UND: 4th year Collegiate Experience: 16th year Hometown: Pittsburg, Kan. Alma Mater: Pittsburg State ('01)

Travis Stepps will begin his fourth season at the University of North Dakota in 2018 and transition to coaching the cornerbacks after working with the safeties during his first two seasons.

With the return of Deion Harris to the lineup, the defensive backs were strong for UND in 2018, led by the emergence of junior Evan Holm. The Edina, Minn., native finished with 46 total tackles, including 35 solo stops, to rank third on the team in both categories. Holm also finished with 10 pass breakups, two forced fumbles, fumble recovery, and a kick return for a touchdown. Harris concluded his strong UND career with 27 total tackles, seven pass breakups, and an interception.

In 2017, Senior Chuck Flowers emerged as one of the team's top tacklers under Stepps' guidance, finishing with 72 total tackles in his first season as a starter. Flowers, who also shared the team lead with two interceptions, also helped fill a void in the secondary that saw returning All-Americans Cole Reyes (three games) and Deion Harris (zero games) combine to miss a majority of the campaign.

In his first season as the Fighting Hawks' defensive backs coach in 2016, Stepps helped Reyes and Harris collect those All-America honors after the duo helped UND record 20 interceptions in 2016 -- a total that tied for second in the FCS. Reyes was also named the FCS ADA Defensive Back of the Year and Big Sky Defensive Player of the Year, helping a unit rank among the tops in the Big Sky in scoring defense (1st; 22.0 ppg), rush defense (91.3 ypg) and total defense (2nd; 355.2 ypg).

The Fort Scott, Kan., native arrived in Grand Forks following a 12-year stint at Southern Illinois, which included eight seasons under former UND head coach Dale Lennon. Stepps is also familliar with UND head coach Bubba Schweigert, who was the defensive coordinator at SIU for six of those seasons.

During his dozen seasons at SIU, Stepps worked with different defensive groups, including the linemen, outside linebackers and defensive backs. Under his watch, 13 SIU players earned All-Missouri Valley Conference honors and Craig Turner and Korey Lindsey earned All-America honors.

In 2009, the Saluki defense was second nationally with 23 interceptions. Stepps' defensive backs also returned 12 interceptions for touchdowns throughout his coaching tenure in Carbondale.

Prior to joining the Southern Illinois coaching staff, Stepps spent two seasons on the staff at Washburn University. As a player, he was a two-time All-American defensive back at Pittsburg State. He earned a bachelor's degree in social studies and education from Pittsburg State and a master's degree in sports management from Southern Illinois.

He and his wife, Kristina were married following the 2012 football season.





JOEL SCHWENZFEIER RECRUITING COORDINATOR/SAFETIES

Year at UND: 7th year Collegiate Experience: 7th year Hometown: Hallock, Minn. Alma Mater: North Dakota ('11)

Joel Schwenzfeier will embark on his seventh season as an assistant coach at his alma mater in 2019.

After working with the running backs during the 2013 season, Schwenzfeier transitioned back to the side of the ball where he starred for UND. He worked with the outside linebackers for four seasons, but has coached the safeties in 2018 and 2019.

In his first year working with the safeties, Schwenzfeier led a young, but talented group led by sophomore Jordan Canady and junior Leonard Nelson IV. The duo combined for four of the team's eight interceptions, including Canady's team-leading three. Canady also finished fourth on the team with 33 solo tackles and second on the team with seven pass breakups.

Prior to that year, Schwenzfeier's outside linebackers were a key part of a defensive unit that led the Big Sky in rush defense in three of the past four seasons and ranked near the top in several other categories. In 2017, junior Tanner Palmborg collected All-Big Sky third team honors after totaling 43 tackles and sharing the team lead with 8.5 tackles for loss.

In 2016, senior Brian Labat continued his successes on and off the field, earning All-Big Sky accolades on the field and CoSIDA Academic All-District honors for his work in the classroom. He led the team once again with 8.0 tackles for loss and added two sacks and two interceptions.

In 2015, Schwenzfeier's position group helped UND once again rank among the tops in the Big Sky in defense, holding the top spot in rush defense (100.3 ypg) and second spot in total defense (2nd; 359.9 ypg). Labat was named second team All-Big Sky after racking up 9.0 tackles for a loss and 2.5 sacks. Sophomore Jake Disterhaupt shared the team lead with 4.0 sacks in his first season as a starter.

In his first year working with the outside linebackers, his unit accounted for 38 of the team's 111 tackles for loss, which ranked sixth nationally in the Football Championship Subdivision in 2015. The defense also ranked a top the Big Sky in total defense and rush defense.

Labat led that group with a team-high 12.0 TFL's, while junior Dayo Idowu had 9.0 and was named ROOT SPORTS Big Sky Player of the Week for his efforts in the win over Stony Brook.

Schwenzfeier made 37 career starts and played in all 44 games at strong safety during a four-year career that spanned from 2007-10. He finished his career with 11 interceptions and tied a UND single-game record with three in the 2009 season-opener at Texas Tech.

Schwenzfeier was named to the media's All-Great West first team following his senior season in 2010. He had three interceptions in that season, including taking one back for a 100-yard touchdown return. Schwenzfeier earned his bacehlor's degree in business economics from UND in 2011.



CARL REINHOLZ ASSISTANT COACH/VIDEO COORDINATOR/ILB

Year at UND: 5th year Collegiate Experience: 5th year Hometown: Molt, Mont. Alma Mater: Minot State ('14)

The 2019 season will be the fifth for Carl Reinholz as a defensive assistant and video coordinator at UND. He was elevated to his current role after spending the 2014 season as a volunteer intern for the program following a four-year playing career at Minot State University.

After coordinating the offensive scout team the previous three seasons, Reinholz will coach the Fighting Hawks' inside linebackers this season. Reinholz's other duties include providing footage from practice and games for the coaching staff to review.

Reinholz lettered four seasons at wide receiver for the Beavers under former UND offensive coordinator Paul Rudolph, Reinholz earned his bachelors of science degree in corporate fitness from Minot State in 2014 and prepped at Rapelje (Mont.) High School near his hometown of Molt, Mont.



NATE BAUKOL DIRECTOR OF STRENGTH AND CONDITIONING

Year at UND: 17th year Hometown: Moorhead, Minn.

Alma Mater: Minnesota State, Moorhead ('00)

Nate Baukol is in his 13th season as North Dakota's director of strength and conditioning and 17th overall at UND. In May of 2015, he was named a Master Strength and Conditioning Coach by the CSCCa, which is the highest honor in his profession.

He oversees a full-time staff of four assistant coaches and the year-round training of UND's 17 sports. He works directly with the football and women's basketball programs that have both made the full transition from Division I to Division I during his tenure.

During his career, Baukol has worked directly with numerous All-Americans in a variety of sports and a pair of national champion divers at the Division II level. Several of Baukol's student-athletes have also gone on to enjoy successful professional careers in basketball and football.

Baukol served as assistant strength and conditioning coach at UND from 2002 to 2005 before taking a similar position at the University of Wyoming in May 2006.

A native of Moorhead, Minn., Baukol graduated from Minnesota State Moorhead in 2000 with a bachelor's degree in exercise science. He received his master's degree in kinesiology from UND in 2004.

Baukol is a certified strength coach through the Collegiate Strength and Conditioning Coaches Association and the National Strength and Conditioning Association. He is also a certified Level I Olympic lifting club coach and is certified in Functional Movement Screen (FMS).

Baukol's family includes his wife (Jennifer), daughters (Emma and Molly) and son (Gunnar).





MATT SEAMON ASSISTANT ATHLETIC TRAINER

Year at UND: 3rd year Hometown: Kennedy, Minn. Alma Mater: Gustavus Adolphus ('04)

Matt Seamon begins his third season as an assistant athletic trainer in UND's Division of Sports Medicine. Seamon's primary responsibilities are as the head athletic trainer for the football team.

He arrived in Grand Forks after one year working as an assistant athletic trainer for football at Texas A&M-Kingsville.

Prior to his work in the Lone Star State, Seamon was an assistant athletic trainer at Macalster College from 2010-16 in St. Paul, Minn., and also worked as a gameday assistant for the Minnesota Vikings from 2011-16.

Seamon also made collegiate stops as an athletic trainer at Chowan University (2009-10), University of the Cumberlands (2006-07) and Jacksonville University (2004-05). He has also worked in the professional ranks for the St. Paul Saints (2010; baseball), Alaska Aces (2007-09; hockey) and Colorado Crush (2009; Arena Football).

The Kennedy, Minn., native holds bachelor of arts degrees in athletic training from Gustavus Adolphus (2004) and a master's in education, curriculum and instruction from the University of Phoenix (2008).

Seamon and his wife, Kimberly, have three children: Caden, Adelynn and a newborn son, Owen.



JAKE HOWARD ASSISTANT ATHLETIC TRAINER

Year at UND: 3rd year Hometown: Roseville, Minn. Alma Mater: North Dakota ('16)

Jake Howard begins his third season as an assistant athletic trainer in North Dakota's Division of Sports Medicine. Howard graduated from UND in 2016 with a bachelor's of science degree in athletic training. During his time as a student, Howard interned within the division that he now works on campus.

Howard returns to Grand Forks after a year at Austin Peay where he obtained his master's of science in heatlh and human performance in July of 2017. He worked as the sole athletic trainer at Montgomery Central High School in Clarksville, Tenn., while completing the accelerated program.



TRAVIS KAHLBAUGH DIRECTOR OF FOOTBALL OPERATIONS

Year at UND: 17th year Hometown: Grand Forks, N.D. Alma Mater: North Dakota ('00)

Travis Kahlbaugh, in his 17th season at UND, serves as the head equipment manager for UND Athletics and works primarily with the football team as the director of football operations.

Kahlbaugh is a 2000 graduate of the University of North Dakota with a bachelor's degree in physical education and teaching and learning. Before coming to UND, he spent the previous four years teaching in Grand Forks and Rugby, N.D.

Kahlbaugh's background includes a stint as a player in the AFHL, as well as coaching experience in Grand Forks and Rugby (N.D.).

A native of Grand Forks, Kahlbaugh is a 1996 high school graduate of Grand Forks Central High School. Kahlbaugh has a chocolate lab named Bomber after the Flin Flon Bombers hockey organization.

Kahlbaugh married his wife, Monica, in July of 2017.



ALEC STOCKER JOHNSON ASSISTANT DIRECTOR OF ATHLETIC COMMUNICATIONS

Year at UND: 2nd year Hometown: Fargo, N.D. Alma Mater: North Dakota ('17)

Alec Stocker Johnson serves as the Assistant Director for Athletic Communications and is the primary contact for football, men's basketball, softball, and tennis, secondary contact for men's hockey, and the media coordinator for all UND-hosted national tournaments since his return in August 2018.

Prior to joining UND, Johnson spent the 2017-18 season as a graduate assistant in athletic communications at St. John's University in Queens, N.Y. There, he served as the primary contact for the men's lacrosse, track and field, cross country, and tennis programs, secondary contact for men's and women's basketball, and oversaw the department's social media strategy while at the university.

While a student at UND, Johnson worked as an intern in the athletic communications office for three-and-a-half seasons and spent time with nearly every athletic program. He worked hand-in-hand with the men's hockey program throughout his time, attending three Frozen Fours and assisting at the 2015 and 2017 NCAA West Regionals as the assistant media coordinator. Johnson was honored with the department's prestigious Dave St. Peter Scholarship for his efforts as an intern.

The Fargo, N.D., native graduated from UND with a Bachelor of Arts degree in communication and French, and is currently in the process of finishing his master's degree.

Both of Johnson's parents, Steve and Teri (Stocker), were graduates of UND's undergrad and medical school programs, with his father playing football for the Fighting Sioux from 1983-85. He is also the greatnephew of Ralph and Betty (Stocker) Engelstad.





NO.	NAME	POS.	YR.	HT.	WT.	HOMETOWN/PREVIOUS SCHOOL
1	Cam McKinney	RB	SO	5'9	173	Beaumont, Texas/ Garfield H.S.
2	Jade Lawrence	LB	SR	6′1	214	Moorhead, Minn./ Moorhead H.S.
2	Tommy Schuster	QB	FR	5'11	192	Macomb, Mich./ Chippewa Valley H.S.
3	Jeremie Dominique	СВ	JR	6′1	192	Montreal, Quebec/ University of Hawaii
3	Noah Grover	QB	SO	6'0	204	Phoenix, Ariz./ Phoenix College
4	Brock Boltmann	WR	SO	6'4	212	Edina, Minn./ Edina H.S.
5	Leonard Nelson IV	DB	SR	5'10	200	Roseville, Calif./ American River College
6	Evan Holm	СВ	SR	5'11	182	Edina, Minn./ Edina H.S.
7	Luke Skokna	RB	FR	5'8	170	Hinsdale, III./ Hinsdale Central H.S.
8	Sammy Fort	DB	FR	6'0	185	Lynn, Mass./ Blue Ridge H.S.
8	Nate Ketteringham	QB	SR	6'4	203	San Diego, Calif./ Sacramento State
9	Marcus Vaughn-Jones	LB	R-FR	6'2	212	Omaha, Neb./ Creighton Prep H.S.
10	Caden White	LB	R-FR	6'3	214	Sun Prairie, Wis./ Sun Prairie H.S.
10	Andrew Zimmerman	QB	SR	6'2	216	Monroe, Wash./ Fresno City College
11	Jayson Coley	СВ	FR	5'10	172	Markham, III./ Hillcrest H.S.
11	Travis Toivonen	WR	SR	6'4	212	Red Wing, Minn./ Red Wing H.S.
12	Hayden Blubaugh	СВ	JR	6'0	178	Aurora, Colo./ Grandview H.S.
13	Mikey Griebel	WR	SO	5′7	177	Littleton, Colo./ Columbine H.S.
14	Israel Adeoti	WR	JR	5'10	185	Plano, III./ Plano H.S.
15	Jaxson Turner	LB	JR	6'2	225	Esko, Minn./ Esko H.S.
16	Hayden Galvin	DB	JR	6'0	183	Westlake Village, Calif./ Moorpark College
17	Kyle Hietpas	WR	SO	6'0	163	Little Chute, Wis./ Little Chute H.S.
18	Chrysten Cochran	WR	FR	5'11	177	River Rouge, Mich./ River Rouge H.S.
19	Ty Shannon	DB	JR	6′2	196	Arvada, Colo./ Ralston Valley H.S.
20	Teddy Sherva	RB	SR	5'9	171	Anoka, Minn./ Central Lakes College
21	Jacob Odom	DB	R-FR	6'0	174	Wheaton, III./ Wheaton-Warrenville South H.S.
23	CJ Siegel	СВ	R-FR	6'0	172	La Crosse, Wis./ Logan H.S.
24	Kadon Kauppinen	DB	R-FR	6'2	200	Sun Prairie, Wis./ Sun Prairie H.S.
25	Jordan Canady	DB	JR	6'0	205	New Berlin, Wis./ Eisenhower H.S.
26	Terrell Jennings	СВ	SO	6'0	190	Colorado Springs, Colo./ Santa Barbara C.C.
27	Brady Leach	K	SO	6′1	209	Moorhead, Minn./ Moorhead H.S.
28	Matt Koshiol	DB	FR	6'3	193	Cold Spring, Minn./ Rocori H.S.
28	Austin Gordon	RB	SR	5'9	203	Maple Grove, Minn./ Wayzata H.S.
29	Chavildo Van Ommeren	LB	JR	6′2	205	Amsterdam, Netherlands/ Garden City C.C.
30	Jake Rastas	LB	JR	6'0	191	New Berlin, Wis./ Eisenhower H.S.
31	Haley Bucholz	СВ	FR	6'1	170	West Fargo, N.D./ Shanley H.S.
31	Noah Wanzek	WR	SR	6'4	207	Jamestown, N.D./ Jamestown H.S.
32	Brett Finke	FB	JR	6'0	224	Muskego, Wis./ Muskego H.S.
33	James Johannesson	RB	SR	6'1	240	Fargo, N.D./ University of Minnesota
34	Josh Navratil	LB	FR	6'2	205	Pine Island, Minn./ Pine Island H.S.
35	Dalton Gee	RB	JR	6'0	191	Loomis, Calif./ Butte College
36	Hunter Pinke	TE	JR	6'5	243	Wishek, N.D./ South Border Co-Op
37	Otis Weah	RB	R-FR	5'8	195	Moorhead, Minn./ Moorhead H.S.
38	Luke Herzog	DB	FR	6'1	200	Mendota Heights, Minn./ St. Thomas Academy
39	Tykeise Johnson	DB	SR	5'11	190	Minneapolis, Minn./ Central Lakes College
39	Adam Zavalney	WR	FR	6'4	195	Park River, N.D./ Park River H.S.
40	Noah Larson	LB	SO	6′2	238	Baraboo, Wis./ Baraboo H.S.
42	Ryan Schoenfelder	DE	R-FR	6'4	235	Red Wing, Minn./ Goodhue H.S.
43	Derek Murph Jr.	СВ	SO	5'11	197	Grand Forks, N.D./ Bemidji State
43	Beau Foix	TE	R-FR	6′5	233	Virginia, Minn./ Virginia H.S.
44	Donnell Rodgers	LB	SR	6′1	238	Woodbury, Minn./ Woodbury H.S.
45	Cameron Hunt	LB	JR	6'0	212	Carmel, Ind./ Carmel H.S.
.0			011			carrier, mai, carrier no.

2019 FALL CAMP ROSTER							
	(Alphabetical)						
14	Adeoti Israel WR						
93	Beach Elijah DL						
55	Bennett MasonDL						
12	Blubaugh HaydenCB						
4	Boltmann Brock WR						
31	Bucholz Haley CB						
83	Burian Tyler WR						
25	Canady Jordan DB						
78	Christian Ben OL						
88	Cloyd AlexTE						
18	Cochran Chrysten WR						
11	Coley Jayson CB						
48							
	DeVore Graham TE						
3	Dominique Jeremie DB						
75	Downs KyleOL						
98	Engwall Carl DL						
32	Finke Brett FB						
43	Foix Beau TE						
8	Fort Sammy DB						
16	Galvin Hayden DB						
35	Gee Dalton RB						
56	Geier Jake LB						
28	Gordon Austin RB						
13	Griebel Mikey WR						
3	Grover Noah QB						
47	Haas RayLB						
73	Helgren Bennett OL						
61	Hergel Kyle OL						
38	Herzog Luke						
17	Hietpas Kyle WR						
96	Hinders Ross LS						
6	Holm EvanCB						
45	Hunt Cameron LB						
77	Jansen BenOL						
71	Jenkins Jeremy OL						
26	Jennings Terrell CB						
	Johannesson James RB						
33							
39	Johnson Tykeise DB						
99	Johnson Jaelen DL						
24	Kauppinen Kadon DB						
95	Keech Steven DL						
8	Ketteringham NateQB						
28	Koshiol MattDB						
69	Kruse Connor OL						
55	Langstaff EJOL						
40	Larson NoahLB						
72	Lavell Colin OL						
2	Lawrence JadeLB						
27	Leach Brady K						
88	Lennon Luke DL						
53	Lickfeldt GriffinDL						
68	Lindemann Jacob OL						
89	Maag Garett WR						
1	McKinney Cameron RB						
91	Moore Isaac DL						
71	mosic idado						

46	Ted Mullin	LB	R-FR	6'1	207	Littleton, Colo./ Columbine H.S.
47	Ray Haas	LB	JR	6'5	225	Centennial, Colo./ Arapahoe H.S.
48	Graham DeVore	TE/DL	. SO	6'4	234	Grant, Minn./ Mahtomedi H.S.
49	Hayden Reynolds	LB	SO	6'1	213	West Fargo, N.D./ Sheyenne H.S.
50	Andre Steiger	LB	SR	6'0	230	Glen Ellyn, III./ Glenbard South H.S.
<u>51</u>	Quintin Seguin	DL	SO	6'3	241	Windsor, Ont./ W.F. Herman Secondary
52	Chandon Pierre	DL	FR	6'1	256	Reno, Nev./ Folsom H.S.
53	Griffin Lickfeldt	DL	R-FR	6'0	263	Westfield, Ind./ Westfield H.S.
54	Bryden Swenson	LB	SO	6'3	212	Hallock, Minn./ Kittson County Central
55	Mason Bennett	DL	SR	6'4	258	Winnipeg, Man./ Vincent Massey H.S.
55	EJ Langstaff	OL	FR	6'5	260	West Fargo, N.D./ West Fargo H.S.
56	Jake Geier	LB	JR	6'2	220	Andover, Minn./ Andover H.S.
57	Cade Salentine	LB	R-FR	6'3	203	Crookston, Minn./ Crookston H.S.
58	Tyron Vrede	LB	SR	6'0	225	Amsterdam, Netherlands/ Garden City C.C.
59	Tanner Thorsness	DL	FR	6'3	242	Bismarck, N.D./ Century H.S.
61	Kyle Hergel	OL	R-FR	6'2	288	Toronto, Ont./ Clarkson Football North
62	Ryan Tobin	OL	JR	6'3	274	Muskego, Wis./ Muskego H.S.
63	Kaden Wolsky	LB	FR	6'0	202	Carrington, N.D./ Carrington H.S.
64	Adam Neustel	OL	FR	6'1	301	Gwinner, N.D./ Milnor-North Sargent H.S.
66	Nathan Nguon	OL	JR	6'3	298	Burnsville, Minn// Eagan H.S.
67	Patric Rooney	OL	SR	6'3	289	Edina, Minn./ Benilde-St. Margaret's H.S.
68	Jacob Lindemann	OL	FR	6'2	283	Roseau, Minn./ Roseau H.S.
69	Connor Kruse	OL	SO	6'5	294	Cologne, Minn./ Waconia H.S.
70	Sean Russo	OL	JR	6'6	282	Highlands Ranch, Colo./ ThunderRidge H.S.
71	Jeremy Jenkins	OL	SO	6'6	302	South Elgin, III./ South Elgin H.S.
72	Colin Lavell	OL	FR	6'3	270	Parker, Colo./ Legend H.S.
73	Bennett Helgren	OL	JR	6'6	290	Edina, Minn./ Edina H.S.
74	Donny Ventrelli	OL	R-FR	6'4	284	St. Paul, Minn./ Como Park H.S.
75	Kyle Downs	OL	FR	6'3	278	Monticello, Minn./ Monticello H.S.
76	Matt Waletzko	OL	SO	6'7	296	Cold Spring, Minn./ Rocori H.S.
77	Ben Jansen	OL	FR	6'8	288	Pleasant Prairie, Wis./ Indian Trail H.S.
78	Ben Christian	OL	R-FR	6'2	288	Grand Forks, N.D./ Red River H.S.
79	Noah Mortel	OL	JR	6'6	270	Luck, Wis./ Luck H.S.
80	Pedro Schmidt	WR	SO	5'9	184	North Huntingdon, Pa./ Norwin H.S.
81	Billy Riviere	TE	FR	6'3	239	Medina, Minn./ Wayzata H.S.
82	Hayden Overby	WR	FR	6'4	189	Grand Forks, N.D./Thompson H.S.
83	Tyler Burian	WR	R-FR	6'3	200	Grand Forks, N.D./ Red River H.S.
84	Derek Paulson	TE	JR	6'4	253	Lodi, Wis./ Lodi H.S.
85	Trae Steckler	TE	R-FR	6'3	223	Mandan, N.D./ Mandan H.S.
86	Alex Wilde	WR	SR	6'3	210	Sioux Falls, S.D./ South Dakota State
87	Cade Peterson	Р	SO	6'0	184	Kewaskum, Wis./ Kewaskum H.S.
88	Luke Lennon	DL	FR	6'5	214	West Fargo, N.D./ West Fargo H.S.
88	Alex Cloyd	TE	SR	6'4	251	Omaha, Neb./ Millard South H.S.
89	Garett Maag	WR	SO	6'4	206	Inver Grove Heights, Minn./ St. Croix Lutheran H.S.
91	Isaac Moore	DL	FR	6'2	215	Hanover Park, III./ Lake Park H.S.
92	Brady Stevens	K	FR	6'1	170	Highlands Ranch, Colo./ Colorado
93	Elijah Beach	DL	FR	6'2	267	Streamwood, III./ Streamwood H.S.
94	Reid Sanders	Р	FR	6'3	185	Wayzata, Minn./ Wayzata H.S.
95	Steven Keech	DL	FR	6'5	250	Two Harbors, Minn./ Two Harbors H.S.
96	Ross Hinders	LS	SO	5'11	190	Johnston, Iowa/ Johnston H.S.
97	Jalen Morrison	DL	SO	6'2	278	Woodbury, Minn./ Woodbury H.S.
98	Carl Engwall	DL	SR	6'3	262	Lakeville, Minn./ Lakeville North H.S.
99	Jaelen Johnson	DL	R-FR	6'2	228	Greendale, Wis./ Greendale H.S
						,

07	Marriagn Jalois
97	Morrison Jalen DL
79	Mortel Noah OL
46	Mullin Ted LB
43	Murph Jr. Derek CB
34	Navratil Josh LB
5	Nelson IV Leonard DB
64	Neustel Adam OL
66	Nguon Nathan OL
21	Odom JacobDB
82	Overby Hayden WR
84	
87	Peterson Cade P
52	Pierre Chandon DL
36	Pinke HunterTE
30	Rastas Jake LB
49	Reynolds Hayden LB
81	Riviere Billy TE
44	
67	Rooney PatricOL
70	Russo SeanOL
57	Salentine Cade LB
94	Sanders Reid P
80	Schmidt Pedro WR
42	Schoenfelder RyanDE
2	Schuster Tommy QB
51	Seguin Quintin DL
19	Shannon TyDB
20	Sherva Teddy RB
23	Siegel CJCB
7	Skokna Luke RB
85	Steckler Trae TE
50	Steiger Andre LB
92	Stevens BradyK
54	Swenson Bryden LB
59	Thorsness Tanner DL
62	Tobin Ryan OL
11	Toivonen Travis WR
15	Turner Jaxson LB
29	
9	Vaughn-Jones Marcus LB
74	
58	
76	
31	Wanzek Noah WR
37	
10	
86	
63	
39	
10	Zimmerman Andrew QB



NORTH DAKOTA

PRE-FALL DEPTH CHART

OFFENSE

»LEFT TACKLE

76 Matt Waletzko (So., 6'7, 296)71 Jeremy Jenkins (So., 6'6, 202)

»LEFT GUARD

62 Ryan Tobin (Jr., 6'3, 274)

74 Donny Ventrelli (R-Fr., 6'4, 284)

»CENTER

67 Patric Rooney (Sr., 6'3, 289)

78 Ben Christian (R-Fr., 6'2, 288)

»RIGHT GUARD

61 Kyle Hergel (R-Fr., 6'2, 288)

66 Nathan Nguon (Jr., 6'3, 298)

»RIGHT TACKLE

70 Sean Russo (Jr., 6'6, 282)

73 Bennett Helgren (Jr., 6'6, 290)

»Z RECEIVER

31 Noah Wanzek (Sr., 6'4, 207)

4 Brock Boltmann (So., 6'4, 212)

»Y TIGHT END

88 Alex Cloyd (Sr., 6'4, 251)

84 Derek Paulson (Jr., 6'4, 253)

»QUARTERBACK

8 Nate Ketteringham (Sr., 6'4, 203)

10 Andrew Zimmerman (Sr., 6'2, 216)

3 Noah Grover (So., 6'0, 204)

2 Tommy Schuster (Fr., 5'11, 192)

»H TIGHT END

48 Graham DeVore (So., 6'4, 234)

36 Hunter Pinke (Jr., 6'5, 243)

»H RECEIVER

89 Garett Maag (So., 6'4, 206)

13 Mikey Griebel (So., 5'7, 177)

»X RECEIVER

11 Travis Toivonen (Sr., 6'4, 212)

14 Israel Adeoti (Jr., 5'10, 185)

»TAILBACK

33 James Johannesson (Sr., 6'1, 240)

1 Cam McKinney (So., 5'9, 173)

28 Austin Gordon (Sr., 5'9, 203)

DEFENSE

»OUTSIDE LINEBACKER (STUD)

15 Jaxson Turner (Jr., 6'2, 225)

50 Andre Steiger (Sr., 6'0, 230)

»LEFT END

55 Mason Bennett (Sr., 6'4, 258)

99 Jaelen Johnson (R-Fr., 6'2, 228)

»NOSE

97 Jalen Morrison (So., 6'2, 278)

53 Griffin Lickfeldt (R-Fr., 6'0, 263)

»RIGHT END

98 Carl Engwall (Sr., 6'3, 262)

51 Quintin Seguin (So., 6'3, 241)

»OUTSIDE LINEBACKER (ZEKE)

2 Jade Lawrence (Sr., 6'1, 214)

47 Ray Haas (Jr., 6'5, 225)

»INSIDE LINEBACKER (SAM)

44 Donnell Rodgers (Sr., 6'1, 238)

58 Tyron Vrede (Sr., 6'0, 225)

»INSIDE LINEBACKER (WILL)

40 Noah Larson (So., 6'2, 238)

45 Cam Hunt (Jr., 6'0, 212)

»LEFT CORNERBACK

6 Evan Holm (Sr., 5'11, 182)

23 CJ Siegel (R-Fr., 6'0, 172)

»ROVER SAFETY

25 Jordan Canady (Jr., 6'0, 205)

19 Ty Shannon (Jr., 6-2, 196)

»FLYER SAFETY

5 Leonard Nelson IV (Sr., 5'10, 200)

39 Tykeise Johnson (Sr., 5'11, 190)

»RIGHT CORNERBACK

12 Hayden Blubaugh (Jr., 6'0, 178)

26 Terrell Jennings (So., 6'0, 190)

SPECIAL TEAMS

»PUNTER

87 Cade Peterson (So., 6'0, 184)

94 Reid Sanders (Fr., 6'3, 185)

»KICKER

27 Brady Leach (So., 6'1, 209)

92 Brady Stevens (Fr., 6'1, 170)

»LONG SNAPPER

96 Ross Hinders (So., 5'11, 190)

INJURED

63 Kaden Wolsky (Fr., LB)

79 Noah Mortel (Jr., OL)

95 Steven Keech (Fr., DL)



Senior QB Nate Ketteringham



ROSTER BREAKDOWN ...

OFFENSIVE LETTERMEN

RETURNING (14)

Wide Receivers (5) Mikey Griebel Garett Maag Pedro Schmidt

Travis Toivonen Noah Wanzek

Tight Ends (3) Alex Cloyd Graham DeVore Derek Paulson

Fullbacks (1) **Brett Finke**

Quarterbacks (1) Nate Ketteringham

Running Backs (1) Cam McKinney

Offensive Linemen (6) Grant Aplin Bennett Helgren

Noah Mortel Patric Rooney Sean Russo

Matt Waletzko

LOST (5) Wide Receivers (1) Luke Stanley

Tight Ends (1) Luke Fiedler

Running Backs (2) Brady Oliveira John Santiago

Offensive Linemen (1) Grant Aplin

Evan Holm

Tykeise Johnson Leonard Nelson IV

DEFENSIVE LETTERMEN

RETURNING (12) Defensive Ends (2)

Mason Bennett **Ouintin Sequin**

Nose Guards (2) Steve Greer

Jalen Morrison

Tvron Vrede

Inside Linebackers (3) Cam Hunt Noah Larson

Outside Linebackers (2) Jake Geier

Jade Lawrence Cornerbacks (1)

Safeties (2)

LOST (7)

Defensive Ends (1) Austin Cieslak

Nose Guards (1) Nick Honerlaw

Inside Linebackers (2) Dijon Murray **Everett Williams**

Outside Linebackers (1) Tanner Palmborg

Cornerbacks (2) **Deion Harris** Torrey Hunt

SPECIAL TEAMS **LETTERMEN**

RETURNING (3) Long Snapper (1)

Ross Hinders

Placekicker (1)

Brady Leach

Punter (1) Cade Peterson

RETURNING STARTERS

OFFENSIVE (8)

Bennett Helgren, OL Patric Rooney, OL Ryan Tobin, OL Matt Waletzko, OL Noah Wanzek, WR Travis Toivonen, WR Nate Ketteringham, QB Graham DeVore, FB/TE

SPECIALISTS (3) Ross Hinders, H

Brady Leach, K Cade Peterson, P **DEFENSIVE (8)**

Mason Bennett, DE Jaxson Turner, OLB Noah Larson, ILB Donnell Rodgers, ILB Evan Holm, DB Leonard Nelson IV, DB Tykeise Johnson, DB Jordan Canady, DB

Senior Donnell Rodgers



GEOGRAPHICAL

Arizona (1)

OB Noah Grover

California (4)

DB Hayden Galvin, RB Dalton Gee, QB Nate Ketteringham, DB Lenny Nelson IV

DB Hayden Blubaugh, WR Mikey Griebel, LB Ray Haas, CB Terrell Jennings, OL Colin Lavell, LB Ted Mullin, OL Sean Russo, S Ty Shannon, K Brady Stevens

WR Izzy Adeoti, DL Elijah Beach, DB Jayson Coley, OL Jeremy Jenkins, DL Isaac Moore, DB Jacob Odom, RB Luke Skokna, OLB Andre Steiger

ILB Cameron Hunt, DL Griffin Lickfeldt

lowa (1)

LS Ross Hinders

Manitoba (1) DE Mason Bennett

Massachusetts (1) DB Sammy Fort

Michigan (2)

WR Chrysten Cochran, QB Tommy Schuster

Minnesota (35)

WR Brock Boltmann, TE Graham DeVore, OL Kyle Downs, DE Carl Engwall, TE Beau Foix, ILB Jake Geier, RB Austin Gordon, OL Bennett Helgren, DB Luke Herzog, DB Evan Holm, DB Tykeise Johnson, DL Steve Keech, DB Matt Koshiol, OL Connor Kruse, OLB Jade Lawrence, PK Brady Leach, DL Griffin Lickfeldt, OL Jacob Lindemann WR Garrett Maag, NG Jalen Morrison, LB Josh Navratil, OL Nathan Nguon, TE Billy Riviere, ILB Donnell Rodgers, OL Patric Rooney, OLB Cade Salentine, P Reid Sanders, DL Ryan Schoenfelder, RB Teddy Sherva, WR Travis Toivonen, DB Jaxson Turner, OL Donny Ventrelli, OL Matt Waletzko, RB Otis Weah

Nebraska (2) TE Alex Cloyd, DB Marcus Vaughan-Jones

Netherlands (2)

ILB Tyron Vrede, Chavildo Van Ommeren

Nevada (1)

DL Chandon Pierre

North Dakota (18)

DB Haley Bucholz, WR Tyler Burian, OL Ben Christian, RB James Johannesson, ILB Victor Isaak, OL EJ Langstaff, DL Luke Lennon, DB Derek Murph, OL Adam Neustel, WR Hayden Overby WR Jack Pifer, TE Hunter Pinke, ILB Hayden Reynolds, TE Trae Steckler, DL Tanner Thorsness, WR Noah Wanzek, LB Kaden Wolsky, WR Adam Zavalney

OL Kyle Hergel, DE Quintin Seguin

Pennsylvania (1)

WR Pedro Schmidt

Quebec (1)

DB Jeremie Dominique

South Dakota (1) WR Alex Wilde

Texas (1)

WR Cameron McKinney

Washington (1)

QB Andrew Zimmerman

Wisconsin (14)

S Jordan Canady, FB Brett Finke, DB Kyle Hietpas, OL Ben Jansen, DL Jaelen Johnson, DB Kadon Kauppinen, ILB Noah Larson, OL Noah Mortel, TE Derek Paulson, P Cade Peterson, ILB Jake Rastas, DB C.J. Siegel, OL Ryan Tobin, OLB Caden White





MASON BENNETT SR | DE | 6-4 | 258

Hometown: Winnipeg, Man. **High School:** Vincent Massey HS ('15)

Major: Communications

55

2018 (Junior): Appeared in all 11 games, making a start in each contest ... Paced the Fighting Hawk defense with 9.0 sacks ... Finished just two sacks shy of the single-season record for sacks at UND, set in 1999 (Wes Atkinson) and tied in 2001 by current defensive coordinator Eric Schmidt (11.0) ... Led UND with 15.0 tackles for loss and seven quarterback hurries ... Recorded multiple sacks in four games this season, including a pair of two-sack contests in wins over Mississippi Valley State (Aug. 30) and No. 5/6 Sam Houston State (Sept. 15) ... He also tallied a fumble recovery at Idaho (Nov. 3) and had a pair of games with three TFLs (vs. MVSU, Aug. 30 and at Sacramento State, Oct. 20).

2017 (Sophomore): Appeared in 10 games as a reserve defensive end after missing the game at UC Davis (Sept. 29) with an injury ... Logged a career-high 30 tackles, including 8.5 tackles for loss, which equaled the team lead in that category ... Had at least one tackle for loss and in eight of 10 contests and also added 3.0 sacks ... For the second-straight season, logged a season-high in tackles against South Dakota (Sept. 16), registering five against the Coyotes Had three solo tackles and a 12-yard sack in road win at Portland State (Oct. 28) ... Closed season with a four-tackle effort against Eastern Washington (Nov. 11) ... Earned second letter.

2016 (Redshirt Freshman): Appeared in all 12 games as a reserve defensive end ... Finished season with 2.5 sacks and 17 total tackles ... Registered first career sack in collegiate debut at Stony Brook (Sept. 1) ... Made a season-high six tackles (all assisted) in double-overtime win against South Dakota (Sept. 17) ... Recorded season-high three solo tackles in Big Sky opener at Montana State (Sept. 24) ... Posted a tackle and recovered a fumble in road win at Sacramento State (Oct. 8) ... Finished with three tackles and 1.5 sacks in home win over Weber State (Oct. 29) ... Earned first letter.

2015 (Freshman): Redshirt season.

Before UND: Three-year starter at offensive tackle and defensive end for Vincent Massey Collegiate ... Led the Winnipeg High School Football League with 16.5 sacks as a senior and added 50.5 tackles ... Earned the WHSFL's Kas Vidruk Memorial Award given annual to the league's top down lineman ... Named AAA Lineman of the Year ... Named Third Team All-Canadian as a senior ... Starting defensive end for Team Canada in the 2015 International Bowl at AT&T Stadium in Dallas ... Ranked as one of top five prospects in Canada by Top Prospects.

Personal: Son of Tim King and Tammie Bennett ... Marjoring in communications.





ALEX CLOYD SR | TE | 6-4 | 251

Hometown: Omaha, Neb.

High School: Millard South HS ('16)

Major: Graphic design

88

2018 (Junior): Appeared in all 11 games for the second straight season ... Finished second among Fighting Hawk tight ends with six catches and 69 yards ... Caught a touchdown in the win at Sacramento State (Oct. 20) ... Had a seasonlong 28-yard catch vs. Idaho State (Sept. 22).

2017 (Sophomore): Appeared in all 11 games and earned six starts at tight end ... Led the Fighting Hawks' tight ends with eight catches for 147 yards and first career touchdown ... Had a pair of two-catch contests in home wins vs. Missouri State (Sept. 9) and vs. Northern Colorado (Oct. 7) ... In the victory over the Bears, had first career touchdown on a 21-yard reception and added a career-long 37-yard reception later in the contest ... Earned second letter.

2016 (Freshman): Appeared in eight games during true freshman season as a reserve tight end and special teams contributor ... Caught one pass for six yards in collegiate debut vs. South Dakota (Sept. 17) ... Added second catch of season for seven yards in FCS Playoff game vs. Richmond (Dec. 3) ... Earned first letter.

Before UND: Earned Nebraska Associated Press Class A All-State honorable mention honors as a junior and senior on the gridiron ... Named to the Omaha World-Herald All-Metro first team and Coaches' All-Metro second team as a defensive end ... Led team with 12 receptions for 168 yards and two touchdowns from tight end spot ... Named to the Omaha World-Herald Coaches' Honor Roll after junior season that ended with 33 receptions for 344 yards and three touchdowns ... Also lettered in wrestling and soccer ... Placed third at the Nebraska State Wrestling Tournament in the 195-pound division as a junior, helping Millard South secure the team title ... Won the 220-pound state title as a senior and tied the Class A state record for the most wins in a season with 55 (45 by pin) ... Named the Greater Omaha Sports Committee Scholar Athlete of the Year and Nebraska Scholastic Wrestling Coaches Association Guy Mytty Outstanding Senior Wrestler.

Personal: Majoring in graphic design ... Son of James and Christi Cloyd.



CARL ENGWALL SR | DE | 6-3 | 262

Hometown: Lakeville, Minn. **High School:** Lakeville North HS ('15)

Major: Political science

98

2018 (Junior): Appeared in all 11 games as a reserve defensive lineman ... Finished with 11 total tackles and three tackles for loss ... Had a monster game vs. Portland State (Nov. 10) with a sack, TFL, and forced fumble.

2017 (Sophomore): Appeared in nine games as a reserve defensive lineman ... Finished campaign with five tackles and 1.5 tackles for loss ... Had four of those tackles in final three games, including first solo tackle for loss vs. Eastern Washington (Nov. 11) ... Earned first letter.

2016 (Redshirt Freshman): Appeared in one game as a reserve defensive lineman ... Assisted on a tackle in collegie debut in win over Southern Utah (Oct. 15).

2015 (Freshman): Redshirt season.

Before UND: Named Minnesota First Team All-State and to the Minnesota Vikings All-State Team ... Earned Minneapolis Star Tribune, St. Paul Pioneer Press and KARE 11 First Team All-Metro teams ... Named South Suburban Conference Lineman of the Year and first team all-conference honors ... Registered 51 tackles, 13.0 tackles for loss, 5.0 sacks and seven pass break-ups during senior season.

Personal: Son of Eric and Laura Engwall ... Majoring in political science.





AUSTIN GORDON SR | RB | 5-9 | 203

Hometown: Maple Grove, Minn. **High School:** Wayzata HS ('16)

Major: Business and Financial Economics

28

2018 (Junior): Saw action in seven games at linebacker ... Finished with a solo tackle at Sacramento State (Oct. 20) ... Moved back to running back at the end of the season.

2017 (Sophomore): Did not see any game action ... Shifted to outside linebacker following the season.

2016 (Redshirt Freshman): Appeared in eight games as a reserve running back and special teams contributor ... Finished campaign with 33 carries for 243 yards ... His 7.4 ypc led the team ... Made a pair of tackles on special teams in double-overtime win against South Dakota (Sept. 17) ... Rushed nine times for 62 yards in home win over Cal Poly (Oct. 1) ... Was part of a trio UND rushers to eclipse the 100-yard mark in win at Sacramento State (Oct. 8), finishing contest with 11 carries for 102 yards, including a career-long, 76-yard scamper ... Earned first letter.

2015 (Freshman): Redshirt season ... Named UND's Offensive Scout of the Year.

Before UND: Earned three varsity letters at Wayzata High School ... Rushed 79 times for 565 yards and eight touchdowns as a senior en route to earning All-Lake Conference honors ... Team captain for both football and track and field teams as a senior ... Averaged 6.5 yards per carry as a junior starter at Wayzata ... Increased that averaged to 11.5 ypc during the 6A Section Tournament that season ... Member of Wayzata's 4x100-meter relay team at the state meet during junior season.

Personal: Son of Phillip and Christina Gordon ... Majoring in business and financial economics.





EVAN HOLM SR | DB | 5-11 | 182

Hometown: Edina, Minn. High School: Edina HS ('16)

Major: Kinesiology

6

2018 (Junior): Appeared and started all 11 games at cornerback .. Anchored the UND secondary with a team-best 10 pass breakups ... Collected 46 total tackles and two forced fumbles ... Had eight solo tackles in the win vs. Montana (Oct. 13) ... Posted four pass breakups in the win at No. 5 Sam Houston State (Sept. 15) ... Had five tackles each vs. Weber State (Oct. 27) and at Idaho (Nov. 3) ... Had a 99-yard kick return for a touchdown against Weber State (Oct. 27) ... Named the team's most valuable defensive back following the season.

2017 (Sophomore): Limited to four starts at cornerback due to injury ... Made a career-high eight tackles in first career start vs. Utah (Aug. 31) in the season opener ... Logged three tackles in shutout victory over Missouri State (Sept. 9) ... Suffered injury vs. South Dakota (Sept. 16) and missed the next three games before returning to his starting role at Montana (Oct. 14) ... Made two tackles against the Griz before reaggravating injury that cost him the remainder of the season ... Earned second letter.

2016 (Freshman): Named to the Big Sky All-Academic Team ... Appeared in all 12 games as a reserve cornerback and special teams contributor ... Finished campaign with 16 total tackles, two pass break-ups and one interception ... Also returned 14 kickoffs for 328 yards (23.4 ypr) ... Had a season-long, 46-yard kickoff return at Bowling Green (Sept. 10) ... Returned four kickoffs for 93 yards in double-overtime win against South Dakota (Sept. 17) ... Made first two collegiate tackles in home win over No. 15 Cal Poly (Oct. 1) ... Made three tackles and came down with first career interception in road win at Sacramento State (Oct. 8) ... Registered a season-high four tackles in home win over Weber State (Oct. 29) ... Earned first letter.

Before UND: Named to the 2015 American Family Insurance All-USA Minnesota Football Team as a first team defensive back ... Named to the Minnesota Associated Press All-State first team as a senior ... Earned All-Lake Conference honors and was named Edina's Team Defensive MVP as a junior and senior ... Registered 50 tackles and eight interceptions during prep career ... Return two interceptions and two kickoffs for touchdowns ... Played for the USA High School All-American Rugby Team in France and Belgium in March of 2016 ... Played at Edina H.S. with current classmate Bennett Helgren.

Personal: Majoring in kinesiology ... Son of Jon and Bobbi Holm.





JAMES JOHANNESSON SR | RB | 6-1 | 240

Hometown: Fargo, N.D.

High School: Fargo South/Univ. of Minnesota

Major: General studies

33

2018 (Junior): Appeared in all 11 games for the second time in his career, making his first start at Sacramento State (Oct. 20) ... Finished second on the team in yards (657) and second among running backs in touchdowns (4) ... Had a stretch of three straight 100-yard games ... Accumulated 141 yards on 22 carries in a win at Northern Colorado (Sept. 29) ... Followed it up with 108 yards and a TD on 16 carries vs. Montana (Oct. 13) ... Broke Dave Osborn's school record for yards per carry at Sacramento State (Oct. 20) with an 11-carry, 213-yard, and two score performance ... His 90-yard run against the Hornets was the longest run in the program's Division I history ... Scored a touchdown in the opening game of the season vs. Mississippi Valley State (Aug. 30).

2017 (Sophomore): Appeared in all 11 games a reserve running back and special teams contributor ... Finished campaign with 41 carries for 248 yards and was second on team with four rushing touchdowns ... Averaged 6.0 ypc to share team lead in that category ... Rushed 10 times for 40 yards and scored first collegiate touchdown in shutout victory over Missouri State (Sept. 9) ... Added rushing scorers against Northern Colorado (Oct. 7), at Montana on a career-best, 56-yard scamper (Oct. 14) and in road win at Portland State (Oct. 28) ... Earned first letter.

Before UND: Spent two seasons at the University of Minnesota ... Redshirted during the 2015 season and did not see any game action in 2016 ... Transferred to UND in January of 2017 and went through spring drills with the Fighting Hawks ... Finished prep career at Fargo South as the program's all-time record holder in rushing yards (6,158) and total touchdown (81) ... Led Fargo South to Class AAA state title in 2013 and runner-up finish in 2014 ... Became the first player in state history to be named the two-time Gatorade North Dakota Player of the Year ... As a senior, piled up 2,072 rushing yards on 216 carries and scored a school-record 34 touchdowns (32 rushing) ... Rushed for a school-record 2,671 yards on 266 carries and scored 30 touchdowns (29 rushing) as a junior ... Registered five career 300-yard rushing games, including a career-best 413 yards in a game against Century during senior season ... Turned in five five-touchdown games during his career ... Was a two-time, first-team all-state selection ... Also lettered in hockey and track and field.

Personal: Son of James and Margrit Johannesson ... Father, James, played football at Jamestown College, while uncle, Jon Norstog, played football at North Dakota State ... Majoring in general studies.



TYKEISE JOHNSON Sr | DB | 5-11 | 190

Hometown: Coon Rapids, Minn.

High School/Previous: Coon Rapids/Central Lakes

Major: Kinesiology

2018 (Junior): Appeared in 10 games and made eight starts in his first season as a Fighting Hawk ... Finished seventh on the team with 37 total tackles ... Had three TFLs, a sack, fumble recovery, and pass breakup ... Had at least one tackle in all 10 games this season ... Finished with a season-high four at Washington (Sept. 8) ... Recorded his first sack at Northern Colorado (Sept. 29).

Before UND: Played defensive back for two seasons at Central Lakes College ... Racked up 77 total tackles and six interceptions during two-year career for the Raiders ... Tallied 31 tackles and three interceptions ... Totaled 36 tackles and three more interceptions during freshman season ... Recorded a pick-six in each of his two seasons at the JUCO ranks ... Earned three varsity letters in football at Coon Rapids High School ... Finished senior season with 70 tackles and five interceptions ... Earned All-Northwest Suburban Conference honors as a junior and senior.

Personal: Major is kinesiology ... Son of Tyree Johnson and Leatha Falls.



NATE KETTERINGHAM SR | QB | 6-4 | 203

Hometown: San Diego, Calif.

High School/Previous: Centennial HS/Sac State

Major: Communication

8

2018 (Junior): Started all 11 games at quarterback for UND ... Finished with 158 completions, 1,835 yards, and 16 touchdowns ... Had four games with 200+passing yards ... Began his UND career with 225 passing yards, three passing touchdowns, and a rushing touchdown vs. Mississippi Valley State (Aug. 30) ... Threw his lone touchdown of the game in the final four minutes of the contest to defeat No. 5 Sam Houston State (Sept. 15) ... Ran for a pair of scores at Northern Colorado (Sept. 29) ... Threw for a career-high four TDs in a win vs. No. 22 Montana (Oct. 13) ... Passed for 216 yards and two scores vs. No. 4 Weber State (Oct. 27) ... Tossed for another pair of touchdowns at Idaho (Nov. 3).

2017 (**Redshirt Sophomore**): Sat out season due to NCAA transfer rules ... Spent fall as scout team quarterback.

Before UND: Spent first two collegiate seasons at Sacramento State where he started 16 games at quarterback ... Threw for 3,391 yards and 24 touchdowns during tenure with the Hornets, completing 54.7 percent of his passes (293-for-536) ... Also rushed for 237 yards and four touchdowns ... Prepped at Centennial High School in San Diego ... Led team to the State Open Championship game and Pac-5 title as a senior in 2014, completing 63.7 percent of his passes for 1,890 yards and 16 touchdowns ... Was a two-time, all-conference performer at Westview High School as a sophomore and junior.

Personal: Major is communication ... Son of Kevin and Therese Ketteringham.







JADE LAWRENCE SR | LB | 6-1 | 214

Hometown: Moorhead, Minn. High School: Moorhead HS ('15) Major: Middle level education

2

2018 (Junior): Limited to just seven appearances and a trio of starts due to an injury ... Finished with 20 total tackles and 4.5 tackles for loss ... Had a trio of solo stops and tackle for loss in a win at Sacramento State (Oct. 20) ... Ended the year with back-to-back games with three solo tackles vs. Portland State (Nov. 10) and at Northern Arizona (Nov. 17) ... Also had two TFLs against the Lumberjacks ... Recovered a fumble vs. the Vikings.

2017 (Sophomore): Started all nine games he appeared at outside linebacker ... Registered 34 tackles, 6.5 TFL's and 2.5 sacks ... Totalled a career-high seven tackles in a season opener at Utah (Aug. 31), which included six solo stops ... Posted four or more tackles on six occassions ... Added three tackles and a sack in shutout victory over Missouri State (Sept. 9) ... Had four tackles, 2.5 TFL's and 1.5 sacks in home win over Northern Colorado (Oct. 7) ... Earned second letter.

2016 (Redshirt Freshman): Appeared in 11 games as a reserve outside linebacker and special teams contributor ... Finished campaign with 27 total tackles, 4.0 TFL's and 2.0 sacks ... Made three solo tackles in collegiate debut at Bowling Green (Sept. 10) ... Notched first collegiate sack in double-overtime win against South Dakota (Sept.17) ... Posted a season-high five tackles in home win over No. 15 Cal Poly (Oct. 1) ... Finished with four tackles and a forced fumble in road win at Sacramento State (Oct. 8) ... Had two tackles and a sack in road win at Northern Colorado (Nov. 5) ... Earned first letter.

2015 (Freshman): Redshirt season.

Before UND: Earned three letters as a defensive back and running back at Moorhead High School ... Rushed for 1,384 yards and 25 touchdowns, while averaging 10.2 yards per carry during his senior season ... Earned Central Lakes Conference MVP honors and was named to the Minnesota Vikings All-State Team ... Added 232 receiving yards and two more scores ... Registered 29 tackles, four sacks and eight tackles for loss on defense ... Was an All-Central Lakes Conference honoree as a junior ... Also lettered four times in track and field and once in hockey.

Personal: Son of Dave and Shannon Lawrence ... Majoring in middle level education.



LEONARD NELSON IV SR | DB | 5-10 | 200

Hometown: Roseville, Calif. High School: Major: Sociology

5

2018 (Junior): Appeared in 10 games this season and took over the starting safety spot in the final three games ... Had 12 total tackles, inlcuding a pair for loss .. Finished with a pair of tackles vs. Weber State (Oct. 27) ... Had two tackles, a TFL, and forced a fumble at Idaho (Nov. 3) ... Posted two solo stops and broke a 10-10 deadlock with an interception return for a touchdown to help UND defeat Portland State (Nov. 10).

Personal: Major is sociology.



DONNELL RODGERS SR | LB | 6-1 | 238

Hometown: Woodbury, Minn. **High School:** Woodbury HS ('15)

Major: Kinesiology

44

2018 (Junior): Appeared and started all 11 games at the inside linebacker position for UND ... Led the Fighting Hawks in solo tackles (49) and total tackles (72), both career highs ... Ranked third on the team with eight tackles for loss ... Had a trio of pass breakups, an interception, and a fumble recovery ... Had a careerhigh eight solo tackles in a pair of contests vs. Idaho State (Sept. 22) and vs. Portland State (Nov. 10) ... Also had three tackles for loss and a sack vs. the Bengals ... Came up with his first-career interception at Sacramento State (Oct. 20).

2017 (Sophomore): Started the first two games of the season at inside line-backer before suffering a season-ending injury in the shutout victory over Missouri State (Sept. 9) ... Finished with four tackles and a sack in first career start at Utah in the season opener (Aug. 31).

2016 (Redshirt Freshman): Named to the Big Sky All-Academic Team ... Appeared in all 12 games as a reserve inside linebacker and special teams contributor ... Totalled 38 tackles, including 15 solo stops ... Added 6.0 TFL's and 3.0 sacks, while also forcing and recovering a fumble ... Had two tackles in collegiate debut at Stony Brook (Sept. 1) ... Registered a season-high seven tackles, including five solo stops and first career sack in double-overtime win against South Dakota (Sept. 17) ... Opened Big Sky play with six tackles, including a season-high five solo ones to go with a sack ... Forced and recovered a fumble after a third-quarter sack that set up go-ahead field goal vs. the Bobcats ... Picked up third sack of the season in road win at Sacramento State (Oct. 8) ... Earned first letter.

2015: Redshirt season: Named Defensive Scout of the Year.

Before UND: Earned three letters as a running back and linebacker at Woodbury High School ... Rushed for 787 yards and nine touchdowns as a senior and added 15 receptions for 202 yards and a touchdown en route to earning Suburban East All-Conference honors ... Earned honorable mention All-Conference honors as a junior running back.

Personal: Son of Donnell Rodgers, Sr. and Krissy Swearingen ... Majoring in Kinesiology.



PATRIC ROONEY SR | OL | 6-3 | 289

Hometown: St. Louis Park, Minn. **High School:** Benilde-St. Margaret's HS ('15)

Major: Marketing

67

2018 (Junior): Started all 11 games at center for the second straight season ... One of two UND offensive linemen to start all 11 games.

2017 (Sophomore): Only Fighting Hawks' offensive lineman to start all 11 games at the same position (center) ... Earned second letter.

2016 (Redshirt Freshman): Appeared in 11 games and made first career start at center in home win over No. 15 Cal Poly ... Also a special teams contributor ... Made a collegiate debut at Stony Brook (Sept. 1) and missed the Southern Utah (Oct. 15) with an injury ... Earned first letter.

2015 (Freshman): Redshirt season.

Before UND: Named the Metro West Conference Lineman of the Year as a senior ... Also earned Minneapolis Star Tribune All-Metro First Team honors and Associated Press Second Team All-State honors as a senior ... Two-year starter along the offensive line, including junior season with former UND quarterback Keaton Studsrud.

Personal: Son of Dan and Susan Rooney ... Majoring in marketing.





TEDDY SHERVA Sr | RB | 5-9 | 171

Hometown: Anoka, Minn.

High School/Previous: Anoka HS/Central Lakes

Major: Sociology

20

2018 (Junior): Appeared in there games, had a career-high three carries vs. Mississippi Valley State (Aug. 30).

2017 (Redshirt sophomore): Redshirt season.

Before UND: Spent two seasons at Central Lakes College ... Carried the ball 172 times for 1,055 yards and 11 touchdowns as a sophomore ... Posted five 100-yard rushing games for the Raiders in 2016 ... Played in nine games as a freshman, carrying 27 times for 106 yards and a touchdown ... Prepped at Anoka High School ... Rushed for 495 yards and two touchdowns in a pair of varsity seasons.

Personal: Majoring in sociology ... Son of Bryan Sherva and Danielle Arcellano.



ANDRE STEIGER SR | LB | 6-0 | 230

Hometown: Glen Ellyn, Ill.

High School: Glenbard South HS ('15)

Major: Airport management

50

2018 (Junior): Appeared in all 11 games as a reserve linebacker ... Recorded 19 solo tackles and 28 total stops ... Had a career-high four solo tackles vs. No. 22 Montana (Oct. 13) ... Also recorded a sack and TFL against the Griz ... Had a pair of contests with a trio of solo stops at Sam Houston State (Sept. 15) and at Idaho (Nov. 3) ... Came up with a fumble recovery vs. Mississippi Valley State (Aug. 30).

2017 (Sophomore): Named to the All-Big Sky Academic Team ... Appeared in 10 games as a reserve linebacker and special teams contributor ... Finished campaign with seven tackles, including a career-high three solo stops at Montana (Oct. 14) ... Earned first letter.

2016 (Redshirt Freshman): Did not see any game action.

2015 (Freshman): Redshirt season.

Before UND: Prepped at Glenbard South High School where he lettered four seasons in football and track and field ... Earned All-Metro Suburban West Conference honors following junior and senior seasons ... Also earned All-Metro Suburn West Conference Academic honors in 2012, 2013 and 2014.

Personal: Son of Sergio and Bernie Steiger ... Majoring in airport management.



TRAVIS TOIVONEN SR | WR | 6-4 | 212

Hometown: Red Wing, Minn. High School: Red Wing HS ('16) Major: Entrepreneurship

11

2018 (Junior): Appeared in eight games and was sidelined for the final three due to an injury ... Made eight starts ... Finished second on the team in catches with 22 ... Scored a pair of touchdowns ... Accumulated 194 yards on the season ... Hauled in five passes at No. 9 Washington (Sept. 8) ... Scored the season-opening touchdown vs. Mississippi Valley State (Aug. 30) ... Also had a season-high 57 yards vs. the Delta Devils ... Scored a touchdown vs. Idaho State (Sept. 22).

2017 (Sophomore): Named to the Big Sky All-Academic Team ... Appeared in 10 games and earned five starts at wide receiver ... Finished third on team in receptions (30) and receiving yards (408) ... Opened campaign with four receptions for 64 yards at Utah (Aug. 31) ... Had back-to-back five-catch outings vs. Missouri State (Sept. 9) and at South Dakota (Sept. 16) ... Scored rushing touchdowns on his only two carries of the season in home win over Northern Colorado (Oct. 7) ... Also had two receptions for 39 yards to go with two rushing scores vs. Bears ... Capped season with a season-best six receptions for 75 yards vs. Eastern Washington (Nov. 11) ... Earned second letter.

2016 (Freshman): Appeared in all 12 games and earned eight starts at wide receiver ... Led team with 39 receptions and was second with 433 receiving yards and three touchdowns ... Only Fighting Hawk with at least one reception in all 12 games ... Also added seven carries for 77 yards ... Had three catches for 33 yards in collegiate debut at Stony Brook (Sept. 1) ... Caught six passes for 58 yards in first collegiate start at Bowling Green (Sept. 10) ... Had two catches for 21 yards and caught first collegiate touchdown in double-overtime victory against South Dakota (Sept. 17) ... Made a season-high seven catches for 52 yards in road win at Montana State (Sept. 24) ... Posted touchdown receptions in back-to-back wins over Southern Utah (Oct. 15) and at Idaho State (Oct. 22) ... Finished win over Thunderbirds with five receptions for season-high 99 yards ... Earned first letter.

Before UND: Named to the 2015 American Family Insurance All-USA Minnesota Football Team as a second team wide receiver ... Earned Minnesota Associated Press Class 4A All-State third team honors after leading the state in receiving yards with 1,037 in eight regular season games ... Named the Republican Eagle All-Area Player of the Year after finishing season with 64 receptions for 1,287 yards and 11 touchdowns ... As a junior, finished with 28 receptions for 660 yards and eight touchdowns ... Named the Republican Eagle All-Area Player of the Year in basketball following junior and senior seasons ... Averaged 17.9 ppg as a senior en route to leading team to first state tournament berth since 2004.

Personal: Majoring in entrepreneurship ... Son of Doug and Lisa Toivonen ... Brother, Isaac, plays tennis at Concordia (Minn.) College and sister, Marisa, just finished collegiate golf career at Augustana College.







TYRON VREDE SR | LB | 6-0 | 225

Hometown: Amsterdam, Netherlands

Major: Management

58

2018 (Junior): Saw action in all 11 games as a reserve linebacker ... Had 15 solo stops and 23 total tackles ... Ranked fifth on the team with 6.0 tackles for loss ... Finished with a pair of sacks and a pass breakup ... Had a trio of games with three solo tackles ... Had a season-best 2.5 tackles for loss vs. Idaho State (Sept. 22) ... Collected his first-career sack at No. 5 Sam Houston State (Sept. 15).

Personal: Majoring in management



ANDREW ZIMMERMAN SR | QB | 6-2 | 216

Hometown: Monroe, Wash.

High School/Previous: Monroe/E.Wash./Fresno City

Major: Education

10

2018 (Junior): Named team captain prior to the season ... Appeared in six games ... Completed one pass for 11 yards at No. 9 Washington.

2017 (Sophomore): Appeared in four games as a reserve quarterback ... Finished campaign 21-for-41 for 339 yards and three touchdowns ... Threw for 132 yards and first collegiate touchdown at Montana (Oct. 14) ... His scoring strike against the Griz went for a season-best 62 yards ... Went 11-for-20 for 179 yards and two touchdowns in relief against Sacramento State (Oct. 21).

Before UND: Played one season at Fresno City College where he started final six games ... Threw for 1,351 yards and 17 touchdown passes, while also rushing 36 times for 144 yards and a touchdown ... Spent first collegiate season as a redshirt on the 2015 Eastern Washington roster ... Appeared in only four games as a high school senior after suffering a season-ending injury ... Led Monroe to wins in each of those games, completing 62-of-103 passes for 1,032 yards and 13 touchdowns ... Returned from injury to play for the West in the 4A/3A All-Star Game.

Personal: Majoring in education... Son of Robert and Rita Zimmerman.



NOAH WANZEK Jr | Wr | 6-4 | 210

Hometown: Jamestown, N.D. **High School:** Jamestown HS ('16)

Major: Management

31

2018 (Junior): Started all 11 games at wide receiver ... Led the Fighitng Hawks in receptions (52), receiving yards (685), and receiving touchdowns (6) ... Set a new career high in receptions with 10 vs. Weber State (Oct. 27) ... Finished with 111 yards and a score in the game against the Wildcats ... Has led UND in catches, yards, and receiving TDs in back-to-back years ... Scored the game-winning touchdown in the final four minutes at No. 5 Sam Houston State (Sept. 15) ... Hauled in five catches for 109 yards and a score vs. Idaho State (Sept. 22) ... Posted his third multi-score game of his career vs. No. 22 Montana (Oct. 13) ... Caught his final touchdown of the year at Northern Arizona (Nov. 17).

2017 (Sophomore): Named to the Big Sky All-Academic Team ... Started all 10 games he appeared in at wide receiver ... Led the team with career-highs in receptions (52), receiving yards (648) and receiving touchdowns (5) ... Also led team with three 100-yard receiving games, which were the firsts of his career ... Completed two passes for 28 yards and a touchdown during the season as well ... Recorded first multiple-touchdown game of his career in shutout win over Missouri State (Sept. 9), hauling in seven receptions for a career-high 117 yards against the Bears ... Equaled career-high with eight receptions against Sacramento State (Oct. 21) and at Southern Utah (Nov. 4) ... Finished with 100 yards receiving and a touchdown against the Hornets, while adding 107 yards and two scores against the Thunderbirds ... Caught six passes for 59 yards and also threw a two-yard touchdown pass to quarterback Keaton Studsrud vs. Eastern Washington (Nov. 11) ... Earned first letter.

2016 (Freshman): Named to the Big Sky All-Academic Team ... Appeared in all 12 games and made six starts at wide receiver ... Ranked fourth on the team in receptions (25) and receiving yards (367), while adding a trio of touchdown receptions ... Had multiple catches in nine of 12 games ... Made first collegiate catch at Bowling Green (Sept. 10), finishing game with three receptions for 36 yards ... Caught two passes for 73 yards, including a season-long, 37-yard reception in double-overtime win over South Dakota (Sept. 17) ... Made a season-high five catches for 52 yards and first collegiate touchdown in home win over No. 15 Cal Poly (Oct. 1) ... Caught three passes for 32 yards and a score in home win over Southen Utah (Oct. 15) ... Two-yard touchdown reception was only catch in home win over Weber State (Oct. 29) ... Had two catches for 25 yards in FCS Playoff game vs. Richmond (Dec. 3) ... Earned first letter.

Before UND: Named to the North Dakota Class AA All-State second team after senior season ... Finished final prep season with more than 600 receiving yards ... Collected All-WDA first team honors and All-West Region Team accolades as a wide receiver and punter ... Played for Team North Dakota in the 2016 Badlands Bowl ... Named a finalist for North Dakota Mr. Basketball as a senior ... Earned Class A All-State second team honors as a junior and senior.

Personal: Majoring in management ... Son of Tracy Wanzek and the late Naomi Wanzek.





JR | WR | 5-10 | 185

Hometown: Plano, III. High School: Plano HS ('17)

Major: Management

14

2018 (Sophomore): Appeared in eight games before being sidelined with an injury ... Finished with 13 catches ... Ranked third on the team with 217 yards ... Had three catches for 40 yards vs. Mississippi Valley State (Aug. 30) ... Had a career-high 82 yards at No. 5 Sam Houston State (Sept. 15) ... Scored his first touchdown vs. No. 22 Montana, hauling in two passes for 59 yards (Oct. 13).

2017 (Freshman): Appeared in 10 games as a reserve wide receiver and special teams contributor ... Finished campaign with eight receptions for 93 yards and five carries for 40 yards ... Had one reception for five yards and a carry for seven yards in collegiate debut vs. Missouri State (Sept. 9) ... Had a stretch of three-straight games with two catches starting vs. Montana State (Sept. 23) ... Hauled in a season-best 47-yard reception in home win vs. Northern Colorado (Oct. 7) ... Posted a season-long carry of 31 yards vs. Sacramento State (Oct. 21) ... Earned first letter.

Before UND: Finished senior season with 35 receptions for 745 yards and 12 touchdowns and led team with 1,119 all-purpose yards ... Also averaged 30.3 yards per kickoff return and had one return for a touchdown as a senior ... Earned All-Interstate 8 Conference honors as a junior and senior and named IHSFCA Academic All-State ... Earned Champaign N-G All-State honorable mention honors as a junior ... Also lettered in track and field and basketball during prep career ... Illinois Class 2A finalist in the 100-meter dash as a junior and senior ... Broke the Plano school record with a 10.80 effort in the Class 2A prelims as a senior.

Personal: Majoring in management.



HAYDEN BLUBAUGH Jr | DB | 6-0 | 178

Hometown: Aurora, Colo. High School: Grandview HS ('17)

Major: Communication

12

2018 (Sophomore): Appeared in nine games as a reserve defensive back ... Had 16 solo tackles and 18 total stops ... Finished fourth on the team in pass breakups with six ... Came up with his first-career interception and four solo tackles at No. 9 Washington (Sept. 8) ... Had a tetrad of solo stops and a pass breakup vs. No. 22 Montana (Oct. 13).

2017 (Freshman): Appeared in all 11 games as a reserve cornerback and special teams contributor during true freshman season ... Totaled 41 tackles, including 27 solo stops during rookie campaign ... Also led team with six pass breakups ... Logged a career-high 10 tackles, including six solo stops to go with two pass break-ups at UC Davis (Sept. 30) ... Had six tackles in back-to-back games in home win vs. Northern Colorado (Oct. 7) and at Montana (Oct. 14) ... Added five solo stops against the Griz ... Posted five tackles and a pass break-up at Southern Utah (Nov. 4) ... Earned first letter.

Before UND: Earned first team Class 5A All-State honors by the Colorado High School Athletic Association as a junior and senior ... Named the Mount Massive Conference Offensive Player of the Year after rushing for 1,911 yards and 23 touchdowns as a senior ... Totaled 30 touchdowns during final prep season ... Named for the second-straight year to the Denver Post All-Colorado football team, which recognizes the top 32 players in the state ... Rushed for 2,386 yards and 28 touchdowns as a junior and eclipsed the 100-yard mark in all 12 contests ... As a sophomore at Smoky Hill High School, rushed for 530 yards and two touchdowns, while adding a team-high 24 receptions for 196 yards and a score.

Personal: Majoring in communication.



JORDAN CANADY JR | DB | 6-0 | 205

Hometown: New Berlin, Wis. **High School:** Eisenhower HS ('16)

Major: Management

25

2018 (Sophomore): Started all 11 games for the Fighting Hawks at safety ... Finished fourth on the team with 33 solo tackles and fourth on the squad with 47 total stops ... Led the team with a trio of interceptions ... Had his first-career interception vs. Idaho State (Sept. 22) ... Came up with another pick the following week at Northern Colorado (Sept. 29) ... Finished the season with his third takeaway at Northern Arizona (Nov. 17) ... Recorded five solo tackles at No. 5 Sam Houston State (Sept. 15) ... Had seven total tackles at Sacramento State (Oct. 20) ... Had a pair of pass breakups vs. Idaho State and at Northern Colorado.

2017 (**Redshirt freshman**): Named to the Big Sky All-Academic Team ... Appeared in nine games and earned the start at strong safety in final five games ... Totaled 38 tackles, including 21 solo stops and added three pass break-ups ... Made first collegiate tackles at UC Davis (Sept. 30), finishing with six stops against the Aggies ... In five games as a starter, finished with 28 tackles, including a season-high seven stops vs. Sacramento State (Oct. 21) ... Added a TFL and pass break-up against the Hornets ... Earned first letter.

2016 (Freshman): Redshirt season.

Before UND: Named the Woodland Conference Offensive Player of the Year and All-Woodland Conference West Division first team as a wide receiver and defensive back after senior season ... Caught 21 passes for 447 yards and seven touchdowns and added 593 rushing yards and six more scores ... Registered 30 tackles, 10 pass break-ups and two interceptions on defense ... Named honorable mention All-State as an all-purpose player by the Wisconsin Football Coaches Association ... Earned WFCA All-Region Team honors as a utility player ... Named to the Milwaukee Journal-Sentinel All-Area team as a wide receiver ... As a junior, had 18 receptions for 295 yards and a touchdown, while adding 365 rushing yards and five touchdowns en route to earning All-Woodland Conference First Team honors as a wide receiver ... Three-year starter at free safety, finished career with 111 tackles and five interceptions ... Also lettered in track and field and basketball ... Played prep football with current classmate Jake Rastas.

Personal: Majoring in management ... Son of Doug and Gwen Canady.



BRETT FINKE JR | FB | 6-0 | 224

Hometown: Muskego, Wis. High School: Muskego HS ('16)

Major: Management

32

2018 (Sophomore): Appeared in seven games as a reserve fullback and on special teams ... Had one catch for two yards vs. No. 22 Montana (Oct. 13).

2017 (**Redshirt Freshman**): Appeared in six games as a reserve fullback and earned first career start in road win at Portland State (Oct. 28) ... Made collegiate debut in shutout win over Missouri State (Sept. 9) ... Hauled in first career reception for three yards at Montana (Oct. 14) ... Added a season-best two catches for six yards at Southern Utah (Nov. 4).

2016 (Freshman): Redshirt season.

Before UND: Earned Wisconsin Football Coaches Association First Team All-State honors as a tight end/fullback ... Named to the Milwaukee Journal Sentinel All-Area First Team as an H-Back ... Also collected All-Classic Eight Conference first team honors and Now Newspapers All-Suburban honors as an all-purpose player ... Led team in receiving with 27 catches for 335 yards and four touchdowns ... Also rushed 102 times for 882 yards and 13 scores ... Led team with an 8.6 ypc average ... Three-year letterwinner and all-conference performer in baseball ... High school teammates with current classmate Ryan Tobin at Muskego H.S.

Personal: Majoring in management ... Son of Rich and Amy Finke.





HAYDEN GALVIN JR | DB | 6-0 | 183

Hometown: Westlake Village, Calif.

High School: Major: Marketing

2018 (Junior): Redshirted ... Appeared in four games ... Finished with seven tackles ... Had a pair of solo stops, three total tackles, 0.5 TFLs, and his first-career interception at No. 9 Washington (Sept. 8) ... Had a solo stop at Northern Colorado (Sept.

Personal: Majoring in marketing



BENNETT HELGREN JR | OL | 6-6 | 290

Hometown: Edina, Minn. High School: Edina HS ('16)

Major: Business operations & supply chain mgt.

2018 (Sophomore): Started 10 games at right tackle ... Missed one game due to

2017 (Redshirt Freshman): Appeared in one game, making collegiate debut as a reserve offensive lineman at Southern Utah (Nov. 4).

2016 (Freshman): Redshirt season.

Before UND: Named to the 2015 American Family Insurance All-USA Minnesota Football Team as a second team offensive lineman ... Named to the Minnesota Associated Press All-State second team as a senior ... Also earned All-District and All-Lake Conference Honors as a senior ... Named honorable mention All-Lake Conference as a junior ... Earned starting spot at left tackle midway through sophomore season ... Also a two-year letterwinner in basketball ... Played prep football with current classmates Evan Holm and Bennett Helgren.

Personal: Majoring in business operations and supply chain management ... Son of Mark and Kelly Helgren.



JAKE GFIFR JR | LB | 6-2 | 220

Hometown: Andover, Minn. High School: Andover HS ('16)

Major: Management

2018 (Sophomore): Appeared in 10 games as a reserve linebacker ... Finished with four total tackles ... Had a pair of stops vs. No. 4 Weber State (Oct. 27) ... Posted a solo tackle at Sacramento State (Oct. 20) and an assisted tackle at No. 5 Sam Houston State (Sept. 15).

2017 (Redshirt Freshman): Appeared in three games, making collegiate debut at UC Davis (Sept. 30).

2016 (Freshman): Redshirt season.

Before UND: Named to the 2015 Minnesota Vikings All-State Team ... Earned Minnesota Associated Press All-State second team honors as a wide receiver after finishing senior season with a school-record 78 receptions for 929 yards and seven touchdowns, while adding 336 rushing yards and 13 more touchdowns ... Named the West Metro Conference Offensive Player of the Year ... Earned Minneapolis Star-Tribune All-Metro Second Team honors ... Accounted for 33 career touchdowns and is second in Andover history with 123 career receptions ... Named to the West Metro All-Conference Team as a junior and senior ... Had 35 receptions for 559 yards and five touchdowns as a junior.

Personal: Majoring in management ... Son of Phil and Judy Geier.



CAM HUNT JR | LB | 6-0 | 212

Hometown: Carmel, Ind. High School: Carmel HS ('16)

Major: Kinesiology

2018 (Sophomore): Appeared in nine games as a reserve linebacker ... Finished with 12 total tackles ... Had a trio of solo stops vs. No. 22 Montana (Oct. 13) ... Collected two solo tackles at No. 9 Washington (Sept. 8) ... Posted multi-tackle games vs. Idaho State (Sept. 22), at Northern Colorado (Sept. 29), and at Sacramento State (Oct. 20).

2017 (Redshirt Freshman): Returned from injury midway through the season to appear in six games, including four starts at inside linebacker ... Finished the season with 13 tackles, including seven solo stops, and shared the team lead with two interceptions ... Compiled a pair of tackles and had an interception in his collegiate debut in the home win over Northern Colorado (Oct. 7) ... In first career start at Montana (Oct. 14), totalled a season-high four tackles and added second interception of the season.

2016 (Freshman): Redshirt season ... Named UND's Defensive Scout of the Year.

Before UND: Earned four letters in football as a safety and linebacker ... Played on Indiana Class 6A State Runner-up in 2013 and 2014 ... Finished senior season with 70 tackles, including 40 solo stops, and added three pass break-ups ... Also earned varsity letters in track and field and baseball.

Personal: Major is kinesiology ... Son of Cameron and Kimeka Hunt.





NOAH MORTEL JR | OL | 6-6 | 270

Hometown: Luck, Wis. **High School:** Luck HS ('16) Major: Communications

2018 (Sophomore): Appeared in five games and started two at left tackle.

2017 (Redshirt Freshman): Appeared in eight games and started seven at left tackle during first collegiate season ... Made collegiate debut in reserve capacity during shutou victory over Missouri State (Sept. 9) ... Earned first career start vs. Montana State (Sept. 23) ... Started six-straight games at left tackle before missing Southern Utah contest with an injury (Nov. 4) ... Started regular-season finale vs. Eastern Washington (Nov. 11) ... Earned first letter.

2016 (Freshman): Redshirt season.

Before UND: Named to the Wisconsin Football Coaches Association 8-Man All-State Team ... Earned All-Western Division Lakeland Conference first team honors as an offensive tackle following sophomore, junior and senior seasons ... Team captain on both football and basketball teams ... Earned four letters in both sports and was an all-conference performer on the hardwood as well.

Personal: Majoring in communications ... Son of Gary and Jessica Mortel.



DEREK PAULSON JR | TE | 6-4 | 253

Hometown: Lodi, Wis. **High School:** Lodi HS ('16) Major: Criminal justice

2018 (Sophomore): Appeared in four games ... Made one catch for 11 yards at No. 9 Washington (Sept. 8).

2017 (Redshirt Freshman): Appeared in seven games as a reserve tight end and special teams contributor ... Made collegiate debut during shutout victory over Missouri State (Sept. 9).

2016 (Freshman): Redshirt season.

Before UND: Named first team All-Capital North Conference as a senior after recording 22 receptions for 342 yards and seven touchdowns ... Helped lead Lodi to a runner-up finish in Division 4 ... Named the Portage Daily Register Area Player of the Year in basketball as a senior after averaging 18.6 ppg ... Lettered four years in basketball and played for the Division 3 South Team in the WBCA All-Star Game in the summer of 2016.

Personal: Majoring in criminal justice studies ... Son of Chris Paulson and Debbie Larrabee.



NATE NGUON JR | OL | 6-3 | 298

Hometown: Burnsville, Minn. High School: Eagan HS ('16)

Major: Operations & Supply Chain Management ()

2018 (Sophomore): Appeared in 10 games ... Made his first collegeiate start at left tackle vs. Idaho State (Sept. 22) ... Made two more starts at the position before moving to left guard at Sacramento State (Oct. 20) ... Had his fifth start come at right tackle vs. No. 4 Weber State (Oct. 27).

2017 (Redshirt Freshman): Appeared in all 11 games as a reserve offensive lineman and special teams contributor ... Earned first letter.

2016 (Freshman): Redshirt season.

Before UND: Earned three letters in football, splitting time at offensive tackle and offensive guard ... Named Eagan's Offensive Lineman of the Year in 2015 ... Earned East Metro District honorable mention honors ... Also earned three letters in track and field and was named Eagan's Thrower of the Year in 2015 ... Placed second at sectionals and 11th at the 2015 state meet in the shot put.

Personal: Majoring in operations & supply chain management ... Son of Lee Sreng and Sophean Soeun.



HUNTER PINKE JR | TE | 6-5 | 243

Hometown: Wishek, N.D. High School: South Border HS ('16) Major: Mechanical engineering

2018 (Sophomore): Appeared in all 11 games as a reserve tight end and on special teams.

2017 (Redshirt Freshman): Named to the Big Sky All-Academic Team ... Appeared in all 11 games as a special teams contributor and reserve tight end ... Caught three passes for 54 yards, including a 36-yard touchdown reception on his first collegiate reception at UC Davis (Sept. 30) ... Also added a 14-yard reception in home win over Northern Colorado (Oct. 7) and a four-yard catch at Montana (Oct. 14) ... Earned first letter.

2016 (Freshman): Redshirt season.

Before UND: Played in the 2016 Badlands Bowl for Team North Dakota ... Earned Class B All-State first team honors as a tight end after finishing senior season with 24 receptions for 404 yards and four touchdowns ... Also added 72 tackles and two sacks on defense ... Earned All-Region 3 honors as a junior and senior in 9-man football... Named to the Class B All-State second team in basketball as a junior after averaging 21.0 ppg and 12.0 rpg ... Played in the 2016 Lions All-Star Games for Class B ... Earned five varsity letters on the hardwood and four in track and field ... Collected Region 3 All-District 6 honors as a sophomore, junior and senior in basketball ... Nominated for North Dakota Distinguished Student Award.

Personal: Majoring in mechanical engineering ... Son of Nathan and Katie Pinke ... Third generation UND athlete - mother (Katie Lukens Pinke) threw discus for the track and field and team and grandfather (Fred Lukens) played basketball at the university.





JAKE RASTAS JR | LB | 6-0 | 191

Hometown: New Berlin, Wis. **High School:** Eisenhower HS ('16)

Major: Biology

30

2018 (Sophomore): Saw action in five games on special teams.

2017 (Redshirt Freshman): Earned honorable mention Hero Sports Freshman All-America Team accolades ... Named to the Big Sky All-Academic Team ... Appeared in 10 games and started the final nine at inside linebacker ... Led the team with 73 tackles, including a team-high 36 solo stops ... Made three tackles in collegiate debut during shutout of Missouri State (Sept. 9) ... First of three double-digit tackle performances came at South Dakota (Sept. 16), finishing with 11 stops against the Coyotes ... Racked up a season-high 13 tackles at UC Davis Sept. 30) ... Added 10 tackles and a season-best nine solo stops vs. Sacramento State (Oct. 21) ... Earned first letter.

2016 (Freshman): Redshirt season.

Before UND: Named the Woodland Conference Defensive Player of the Year ... Earned All-Woodland Conference West Division first team honors as a tight end and linebacker ... Also earned honorable mention All-Suburban honors and second team All-County accolades ... Finished senior season with 80 tackles, four interceptions and two interception returns for touchdowns.

Personal: Major is biology ... Son of John and Mary Rastas.



TY SHANNON JR | DB | 6-2 | 196

Hometown: Arvada, Colo.

High School: Ralston Valley HS ('147

Major: Marketing

19

2018 (Sophomore): Appeared in 10 games as a reserve defensive back ... Recorded 19 solo tackles and 25 total stops ... Had four solo stops at No. 9 Washington (Sept. 8) ... Had four total tackles and a forced fumble vs. No. 22 Montana (Oct. 13) ... Recorded three solo tackles and a forced fumble at Idaho (Nov. 3).

2017 (Freshman): Appeared in all 11 games and earned one start at safety during true freshman season ... Totaled 28 tackles, including 16 solo stops and added two pass break-ups ... Made first collegiate tackles at UC Davis (Sept. 30), finishing with four stops against the Aggies ... Twice registered a season-high seven tackles with the first of those performances coming at Montana (Oct. 14) ... The latter came in his first career start at Southern Utah (Nov. 4) ... Added four solo stops and both of his pass break-ups against the Thunderbirds ... Finished campaigh with six tackles vs. Eastern Washington (Nov. 11) ... Earned first letter.

Before UND: Rushed for 441 yards and six touchdowns and added 36 receptions for 505 yards and four touchdowns during final prep season ... Played both sides as a senior, finishing the campaign with 34 tackles and two interceptions ... Named to the All-Jeffco Conference second team as a senior and junior ... Rushed for 764 yards and nine touchdowns to go with a trio of 100-yard rushing games as a junior ... Also added 28 receptions for 320 yards and six touchdowns ... Earned three varsity letters in football and was also a standout in track and field ... Earned first team all-state honors in track and field and was the Jeffco Conference MVP in the 110-meter hurdles as a junior.

Personal: Majoring in marketing



SEAN RUSSO **Jr | OL | 6-6 | 282**

Hometown: Highlands Ranch, Colo. **High School:** ThunderRidge HS ('16) **Major:** Business Administration

/ (

2018 (Sophomore): Appeared in seven games as a reserve offensive lineman.

2017 (Redshirt freshman): Appeared in six games as a reserve offensive lineman and special teams contributor ... Made collegiate debut in shutout victory over Missouri State (Sept. 9).

2016 (Freshman): Redshirt season.

Before UND: Earned three varsity letters as an offensive tackle ... Garnered second team All-Continental League North honors as a senior ... Collected All-Continental League North honorable mention honors following junior season.

Personal: Majoring in business administration ... Son of Paul Russo and Stacey Russo.



RYAN TOBIN JR | OL | 6-3 | 274

Hometown: Muskego, Wis. High School: Muskego HS ('16)

Major: Marketing

62

2018 (Sophomore): Appeared in all 11 games and made 10 starts at left guard.

2017 (Redshirt Freshman): One of two Fighting Hawks to start every game along the offensive front ... Opened season starting at left guard for four games before shifting to starting right guard for the final seven contests ... Earned first letter.

2016 (Freshman): Redshirt season.

Before UND: Named to the All-Classic Eight second team as a senior and earned Waukesha Freeman All-County honorable mention honors ... Also named to the Milwaukee Journal-Sentinel All-Area second team as an offensive lineman ... Earned All-Classic Eight first team honors as a junior after helping Muskego rush for 362.0 ypg and lead the Warriors to a Classic Eight Conference title and a state playoff berth.

Personal: Majoring in marketing ... Son of Ricky and Corinne Tobin.





JAXSON TURNER JR | LB | 6-2 | 225

Hometown: Esko, Minn. High School: Esko HS ('16) Major: Management

15

2018 (Sophomore): Appeared in all 11 games and started each game at the outside linebacker position ... Ranked fifth on the team with 30 solo tackles and third with 59 total stops ... His 7.0 tackles for loss placed fourth on the squad and his 4.5 sacks were third ... Opened the season with five tackles, sack, and a pass breakup vs. Mississippi Valley State (Aug. 30) ... Had five tackles and a quarterback hurry at No. 5 Sam Houston State (Sept. 15) ... Finished with six tackles and a sack vs. Idaho State (Sept. 22) ... Recovered a fumble and had three stops at Northern Colorado (Sept. 29) ... Had 10 tackles and a pair of sacks at Sacramento State (Oct. 20) ... Followed up the performance with nine tackles vs. No. 4 Weber State (Oct. 27) ... Finished the year with eight tackles, including six solo stops, at Northern Arizona (Nov. 17).

2017 (Redshirt Freshman): Made at least one tackle in all 10 games appeared in as a reserve linebacker and special teams contributor ... Earned two starts and totalled 38 tackles, 8.0 TFLs and 2.0 sacks during the campaign ... Also added six kickoff returns for 135 yards, including a season-best 33-yarder at Southern Utah (Nov. 4) ... Had back-to-back six-tackle performances in road games at UC Davis (Sept. 30) and at Montana (Oct. 14) ... Missed the Oct. 7 home game vs. Northern Colorado ... Made four solo stops, including a tackle for loss vs. Sacramento State (Oct. 21) ... Made a career-high eight tackles, including 4.0 TFLs in first career start at Portland State (Oct. 28) ... Also added a forced fumble and pass break-up against the Vikings ... Earned first letter.

2016 (Freshman): Redshirt season.

Before UND: Named to the 2015 Minnesota Vikings All-State Team and Iron Range Conference MVP as a senior ... Also named to the Northstar Football News All-State First Team ... Earned All-Area and All-Iron Range Conference honors as a junior after racking up nearly 2,000 rushing and receiving yards and scoring 27 touchdowns ... Added 28 tackles, 12 pass break-ups and four interceptions.

Personal: Major is management ... Son of Keith and Genie Turner.



CHAVILDO VAN OMMEREN JR | LB | 6-2 | 205

Hometown: Amsterdam, Netherlands

High School:

Major: Communications

29

2018 (Sophomore): Did not see any game action

Personal: Majoring in communications



BROCK BOLTMANN SO | WR | 6-4 | 212

Hometown: Edina, Minn. High School: Edina HS ('17) Major: Communication

4

2018 (Redshirt Freshman): Appeared in two games ... Rushed three times for five yards at Sacramento State (Oct. 20) ... Moved to wide receiver at the end of the season.

2017 (Freshman): Redshirt season.

Before UND: Named to the 2016 Minnesota Vikings All-State Team ... Finished prep career with more than 3,000 yards passing and accounted for 32 total touchdowns playing for his father, Reed ... Also rushed for 1,002 yards and collected 81 tackles and 10 passes defended in three varsity seasons ... Selected to play in the Minnesota Football Showcase All-Star Game at U.S. Bank Stadium and was named the game's Defensive MVP after sealing a 15-7 victory for the South team with a 40-yard interception return for a touchdown ... Named to the KARE11 All-Metro Team as an athlete ... Earned Associated Press All-State second team honors as an all-purpose player and was a Class 6A Minnesota Mr. Football nominee ... As a junior, passed for 1,460 yards and nine touchdowns and earned all-district and Edina's Offensive MVP honors ... Earned All-Lake Conference honors and was named Edina's Rookie of the Year as a sophomore defensive back, racking up 60 tackles and five passes defended ... Also an accomplished baseball player ... Named Edina's Rookie of the Year and Offensive MVP as a sophomore after batting .385 and collected second team MVP honor as a junior after raising average to .461 ... Also played varsity hockey for two



GRAHAM DeVORE SO | TE | 6-4 | 234

Hometown: Grant, Minn. High School: Mahtomedi HS ('17)

Major: Marketing

48

2018 (Redshirt Freshman): Appeared in nine games and made seven starts at the fullback position ... Had three carries for 13 yards.

2017 (Freshman): Redshirt season.

Before UND: Played for the North Team in the Minnesota Football Showcase All-Star Game at U.S. Bank Stadium ... Ranked second in the Minnesota State High School League with eight sacks and shared the league-lead with four fumble recoveries ... Finished season with 55 total tackles, including 14 for loss ... Named to the MFCA Class 5A All-State second team and also collected all-metro, all-district honors and was named Mahtomedi's Defensive MVP as a senior.

Personal: Majoring in marketing ... Son of Kevin and Christy DeVore.



NOAH GROVER 50 | QB | 6-0 | 204

Hometown: Phoenix, Ariz. High School: Mountain Pointe HS Major: Mechanical engineering

3

2018 (Sophomore): Redshirted.

Personal: Majoring in mechanical engineering





MIKEY GRIEBEL SO | WR | 5-7 | 177

Hometown: Littelton, Colo. **High School:** Columbine HS ('17)

Major: Communication

2018 (Redshirt Freshman): Did not see any game action

2017 (Freshman): Redshirt season.

Before UND: Named first team Class 5A All-State honors by the Colorado High School Athletic Association as a junior and senior ... Finished high school career with 3,702 rushing yards and 56 touchdowns and 38 receptions for 789 yards and 11 touchdowns ... Also added 226 career tackles as a defensive back to go with four interceptions ... Selected to play in the Blue-Grey All-American Bowl following senior season ... Named for the second-straight year to the Denver Post All-Colorado football team, which recognizes the top 32 players in the state and was one of four Denver Post Gold Helmet Award finalists... Switched to quarterback for final prep season ... Threw for 635 yards and eight touchdowns and rushed for 774 yards and 16 touchdowns ... As a junior, earned all-state accolades as a running back, accumulating 1,480 rush yards and 22 touchdowns, while adding 24 receptions for 444 yards and eight touchdowns ... Led Columbine to the Class 5A semifinals ... As a sophomore, rushed for 703 yards and 11 touchdowns and added 14 receptions for 345 yards and a score ... Earned All-Jeffco League first team honors as a defensive back ... As a freshman at Heritage High School playing for his father Mike, started at quarterback and threw for 654 yards and six touchdowns ... Also rushed for 745 yards and seven touchdowns en route to earning first-team all-conference honors.



KYLE HIETPAS **SO | WR | 6-0 | 163**

Hometown: Little Chute, WIs. High School: Little Chute HS ('17) Major: Physical Therapy

-1/

13

2018 (Redshirt Freshman): Saw action in one game.

2017 (Freshman): Redshirt season.

Before UND: Named to the Wisconsin Football Coaches Association All-Northeast Region Team ... Repeated as an All-North Eastern Conference first team honoree at wide receiver after finishing senior season with 79 receptions for 1,096 yards and 17 touchdowns ... Also collected second team All-North Eastern Conference honors as a defensive back ... Named to the Post-Crescent Media's Elite 11 Team ... Finished prep career with 152 receptions for 2,457 yards and 30 touchdowns ... Named to the Wisconsin All-Academic State Team as a senior.



ROSS HINDERS SO | LS | 5-11 | 190

Hometown: Johnston, Iowa High School: Johnston HS ('18) Major: Criminal justice

96

2018 (Freshman): Appeared in all 11 games ... Started each game as a freshman long snapper.

Personal: Majoring in criminal justice



JEREMY JENKINS SO | OL | 6-6 | 302

Hometown: South Elgin, III. High School: South Elgin HS ('17)

Major: Marketing

71

2018 (Redshirt Freshman): Saw action in one game.

2017 (Freshman): Redshirt season.

Before UND: Paved way for two of the top three rushers in the Upstate Eight-Valley Conference as a senior team captain ... Starter at left tackle and earned all-conference honors and was named to The Courier News All-Area First Team after leading team to 3,700 yards of total offense, while only allowing five sacks ... Earned Fox Valley All-Area honorable mention honors ... Starter on conference championship team as a junior ... Also lettered in basketball.

Personal: Majoring in marketing ... Son of Reese and Rene Jenkins.



TERRELL JENNINGS SO | DB | 6-0 | 195

Hometown: Colorado Springs, Colo. **High School:** Pine Creek HS

26

2018 (Freshman): Saw action in three games ... Made a tackle against Mississippi Valley State (Aug. 30) ... Had a tackle at No. 5 Sam Houston State (Sept. 15).

Major: Entrepreneurship

Personal: Majoring in entrepreneurship



CONNOR KRUSE **SO | OL | 6-5 | 294**

Hometown: Cologne, Minn. High School: Waconia HS ('17) Major: Entrepreneurship

69

2018 (Redshirt Freshman): Saw action in three games as a reserve offensive lineman.

2017 (Freshman): Redshirt season.

Before UND: Played for the South Team in the Minnesota Football Showcase All-Star Game at U.S. Bank Stadium ... Named the Suburban White Conference Lineman of the Year and to the all-conference first team after senior season ... Helped lead Wildcats to a five-game turnaround from junior season ... Also named to the KDUZ/KARP/KGLB All-Area Team ... Three-year starter along the offensive front.

Personal: Majoring in entrepreneurship ... Son of Grady and Jill Kruse.





NOAH LARSON **SO | LB | 6-2 | 238**

Hometown: Baraboo, Wis. High School: Baraboo HS ('17) Major: Entrepreneurship

40

2018 (Redshirt Freshman): Appeared and started all 11 games at inside line-backer ... Finished second on the team with 64 tackles ... Added five tackles for loss ... Collected a pair of sacks and a fumble recovery ... Etched at least seven tackles in six games ... Named a finalist for the Jerry Rice Award as the nation's top freshman ... Made his debut with seven tackles vs. Mississippi Valley State (Aug. 30) ... Had nine tackles at No. 5 Sam Houston State (Sept. 15) ... Posted nine tackles once again vs. No. 4 Weber State (Oct. 27) ... Recorded his first-career sack at Northern Colorado (Sept. 29) ... Had eight tackles, including two for loss and a sack, vs. Portland State (Nov. 10).

2017 (Freshman): Expected to contribute as a true freshman, but an injury suffered during fall camp resulted in a redshirt season.

Before UND: Finished senior season with 1,572 rushing yards and 15 touchdown en route to All-Badger Norther Conference first team and Wisconsin Football Coaches Association All-Southwest Region honors at running back ... Defensively, finished with 61 tackles to earn all-conference second-team honors ... Rushed for a career-high 423 yards and four touchdowns in opening game of senior season vs. Oregon High School ... Earned four varsity letters and was a three-time team MVP in football ... Also an accomplished swimmer, won WIAA Division 2 state titles in the 50-meter and 100-meter freestyle events as a junior ... Earned All-American status with his performance in the 50-meter freestyle event ... The 100-meter freestyle state title was his second in a row ... Qualified for the 100-meter dash, triple jump and shot put at the WIAA D1 Regional.

Personal: Father, Scott, played running back at UND from 1987-90 ... Majoring in entrepreneurship.



SO | K | 6-1 | 209

Hometown: Moorhead, Minn. **High School:** Moorhead HS ('16)

Major: Entrepreneurship

21

2018 (Redshirt Freshman): Took over the placekicking duties in 2018 ... Connected on eight field goals ... Made his first field goal at No. 9 Washington (Sept. 8) ... Went a perfect 3-for-3 in the season finale at Northern Arizona (Nov. 17) ... Hit his career long at 43 yards while also booting three touchbacks against the Lumberjacks.

2017 (Freshman): Redshirt season.

Before UND: Two-year starter at placekicker ... Finished as one of the top players in his section with 29 touchbacks as a senior and also connected on 16 extrapoints.

Personal: Majoring in entrepreneurship.



GARETT MAAG **SO | WR | 6-4 | 206**

Hometown: Inver Grove Heights, Minn. **High School:** St. Croix Lutheran HS ('19)

Major: Business economics

89

2018 (Freshman): Appeared in 10 games and made one start at wide receiver ... Finished second on the team with 266 yards and five touchdowns while also ranking third on the team with 18 catches ... Caught his very first pass for a touchdown vs. Mississisppi Valley State (Aug. 30) ... Had two catches for 58 yards and a score vs. No. 22 Montana (Oct. 13) ... Finished with 65 yards on two catches and a touchdown vs. No. 4 Weber State (Oct. 27) ... Had a career day at Idaho (Nov. 3) with seven catches, 74 yards, and two TDs.

Personal: Majoring in business economics



CAM McKINNEY **SO | WR | 5-9 | 173**

Hometown: Beaumont, Texas

High School: Garfield HS (Seattle, Wash.) ('15)

Major: Kinesiology

2018 (Redshirt Freshman): Appeared in all 11 games at wide receiver ... Made his first catch vs. No. 22 Montana (Oct. 13) ... Had a career-high four catches for 29 yards at Idaho (Nov. 3) ... Saw time as a running back as well ... Ran seven times for 38 yards vs. No. 22 Montana (Oct. 13) ... Had a career-best 59 yards rushing on six carries at Sacramento State (Oct. 20).

2017 (Freshman): Joined the roster in the spring of 2017 ... Used redshirt season during the fall.

Before UND: Spent final prep season in 2015 at Garfield High School in Seattle ... Earned all-metro first team honors as a running back and defensive back ... Rushed for more than 1,400 yards and 17 touchdowns, while adding six interceptions on defense ... Earned two varsity letters at West Brook High School in Beaumont, Texas before moving to the Pacfiic Northwest ... As a junior, earned honorable mention all-district honors after racking up 12 touchdowns and 600 rushing yards ... Also an accomplished track and field sprinter during prep career.

Personal: Major is kinesiology ... Son of John McKinney, Jr., and Vanessa Davis-Shield.



JALEN MORRISON SO | DE | 6-2 | 278

Hometown: Woodbury, Minn. **High School:** Woodbury HS ('17)

Major: Kinesiology

97

2018 (Redshirt Freshman): Appeared in seven games as a reserve on the defensive line ... Made a tackle at No. 9 Washington (Sept. 8) ... Collected another stop vs. Portland State (Nov. 10)

2017 (Freshman): Redshirt season.

Before UND: Led Woodbury to back-to-back Class 6A playoff appearances as a two-way player ... Rushed for 255 yards and a four touchdowns, while collecting 17 tackles as a senior ... Earned Played for the South Team in the Minnesota Football Showcase All-Star Game at U.S. Bank Stadium ... Three-year starter with most of his action coming on the offensive side of the ball.

Personal: Majoring in kinesiology ... Son of Jason and Tiffany Morrison.





CADE PETERSON **SO | P | 6-0 | 184**

Hometown: Kewaskum, Wis. **High School:** Kewaskum HS ('15)

Major: Computer science

87

2018 (Freshman): Took over the punting duties in 2018 ... Totaled 2,019 yards on 52 punts for an average of 38.83 per punt ... Had a season-long 66-yard punt vs. Portland State (Nov. 10) ... Also had a 58-yard punt at Northern Arizona (Nov. 17) ... Finished the season with three straight games of 40-yards per punt or better.

Personal: Majoring in computer science



HAYDEN REYNOLDS SO | LB | 6-1 | 213

Hometown: West Fargo, N.D.

High School/Previous: West Fargo, N.D.

Major: Computer Science

49

2018 (Redshirt Freshman): Appeared in seven games as a reserve linebacker ... Made four solo tackles and five total stops ... Collected a solo tackle in his debut vs. Mississippi Valley State (Aug. 30) ... Posted three tackles at No. 5 Sam Houston State (Sept. 15).

2017 (Freshman): Redshirt season.

Before UND: Earned NDHSCA Class AAA First Team All-State honors as a line-backer following junior and senior seasons ... Led the Eastern Dakota Conference in solo tackles and was second in total tackles with 93 ... Named to the All-EDC Team as a linebacker during final two prep seasons ... Also rushed for 723 yards and nine touchdowns as a senior ... Led the EDC in solo and total tackles as a junior and was second in both categories as a sophomore ... Three-year varsity starter at linebacker.

Personal: Majoring in computer science ... Son of Todd and Deb Reynolds.



PEDRO SCHMIDT SO | WR | 5-9 | 184

Hometown: North Huntingdon, Pa. **High School:** Norwin HS ('17)

Major: Computer science

80

2018 (Redshirt Freshman): Appeared in four games as a wide receiver as well as on special teams.

2017 (Freshman): Redshirt season.

Personal: Majoring in computer science.



QUINTIN SEGUIN SO | DL | 6-3 | 241

Hometown: Windsor, Ont.

High School: W.F. Herman Secondary ('17)

Major: Geography

51

2018 (Redshirt Freshman): Appeared in all 11 games as a reserve defensive lineman ... Finished with 10 tackles and three tackles for loss ... Had a career-high three solo stops at Northern Colorado (Sept. 29) ... Had 0.5 sacks in his debut vs. Mississippi Valley State (Aug. 30).

2017 (Freshman): Redshirt season.

Before UND: Helped lead team to fifth-consecutive OFSAA Western Bowl championship as a senior ... Part of a defense that yielded only 15 points in WEC-SSAA league play en route to a perfect 6-0 record in 2016 ... Three-time WECSSA all-star and named the WECSSAA Defensive Player of the Year.

Personal: Majoring in geography ... Son of Richard and Chantelle Seguin-Bryant



BRYDEN SWENSON SO | LB | 6-3 | 212

Hometown: Hallock, Minn.

High School: Kittson County HS ('15)

Major: Kinesiology

54

2018 (Redshirt Freshman): Appeared in three games ... Made a pair of tackles at No. 9 Washington (Sept. 8).

2017 (Freshman): Redshirt season.

Before UND: Team shared the 9-Man North 1 Conference title as a senior ... Played both tight end and linebacker during prep career ... Finished senior season with more than 40 tackles and an interception ... Also added 16 receptions for 227 yards and a touchdown ... Part of the MFCA 9-man Gold All-Academic Team for 2016.

Personal: Majoring in kinesiology ... Son of Owen and Janet Swenson.



MATT WALETZKO **SO | OL | 6-7 | 296**

Hometown: Cold Spring, Minn. High School: Rocori HS ('18) Major: General Studies

76

2018 (Freshman): Appeared in nine games and made five starts at left tackle ... Started the final five games of the season.

Personal: Majoring in general studies





TYLER BURIAN R-FR | WR | 6-3 | 200

Hometown: Ballwin, Mo.

High School: Parkway South HS ('15)

Major: Civil engineering

83

2018 (Freshman): Redshirt season ... Appeared in one game.

Personal: Majoring in civil engineering



BEN CHRISTIAN R-FR | OL | 6-2 | 288

Hometown: Grand Forks, N.D. High School: Red River HS ('18)

Major: Biology

78

2018 (Freshman): Redshirt season.

Personal: Majoring in biology



BEAU FOIX R-FR | TE | 6-5 | 233

Hometown: Virginia, Minn. High School: Virginia HS ('18) Major: Kinesiology

2018 (Freshman): Redshirt season ... Appeared in one game.

Personal: Majoring in kinesiology.



KYLE HERGEL R-FR | OL | 6-2 | 288

Hometown: Toronto, Ont.

High School: Clarkson Football North

Major: Social science

61

2018 (Freshman): Redshirt season ... Appeared in one game.

Personal: Majoring in social science.



JAELEN JOHNSON R-FR | DL | 6-2 | 228

Hometown: Greendale, Wis. High School: Greendale HS ('18)

Major: Civil Engineering

99

2018 (Freshman): Redshirt season ... Appeared in three games.

Personal: Majoring in civil engineering.



KADON KAUPPINEN R-FR | DB | 6-2 | 200

Hometown: Sun Prairie, Wis. High School: Sun Prairie HS ('18)

Major: Marketing

2018 (Freshman): Redshirt season ... Appeared in one game.

Personal: Majoring in marketing



GRIFFIN LICKFELDT R-FR | DL | 6-0 | 263

Hometown: Westfield, Ind. High School: Westfield HS ('18)

Major: Management

53

2018 (Freshman): Redshirt season ... Appeared in one game.

Personal: Majoring in management



TED MULLIN R-FR | LB | 6-1 | 207

Hometown: Littleton, Colo. High School: Columbine HS ('18)

Major: Marketing

2018 (Freshman): Redshirt season ... Appeared in four games.

Personal: Majoring in marketing



JACOB ODOM R-FR | DB | 6-0 | 174

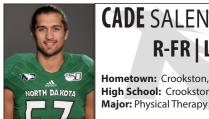
Hometown: Wheaton, Ill.

High School: Wheaton-Warrenville HS ('18)

Major: Kinesiology

2018 (Freshman): Redshirt season ... Appeared in four games ... Made one tackle vs. No. 9 Washington (Sept. 8)

Personal: Majoring in kinesiology



CADE SALENTINE R-FR | LB | 6-3 | 203

Hometown: Crookston, Minn. High School: Crookston HS ('15)

2018 (Freshman): Redshirt season ... Appeared in two games ... Made a tackle at Sacramento State (Oct. 20).

Personal: Major is physical therapy





C.J. SIEGEL R-FR | DB | 6-0 | 172

Hometown: La Crosse, Wis. High School: Logan HS ('18) Major: General Studies

2018 (Freshman): Redshirt season ... Appeared in two games ... Recorded his first sack at Sacramento State (Oct. 20) ... Had a tackle vs. No. 22 Montana (Oct.

Personal: Majoring in general studies



OTIS WEAH R-FR | RB | 5-8 | 195

Hometown: Moorhead, Minn. High School: Moorhead HS ('18) Major: Pre-business economics

2018 (Freshman): Redshirt season ... Appeared in four games ... Had five carries for 28 yards and a touchdown at Northern Colorado (Sept. 29).

Personal: Majoring in pre-business economics



RYAN SCHOENFELDER R-FR | DE | 6-4 | 235

Hometown: Red Wing, Minn. High School: Goodhue HS ('18) Major: Mechanical engineering

42

2018 (Freshman): Redshirt season.

Personal: Majoring in mechanical engineering



CADEN WHITE R-FR | LB | 6-3 | 214

Hometown: Sun Prairie, Wis. High School: Sun Prairie HS ('18) Major: Biology pre-health

(Freshman): Redshirt season ... Appeared in two games

Personal: Majoring in biology pre-health



TRAE STECKLER R-FR | TE | 6-3 | 223

Hometown: Mandan, N.D. High School: Mandan HS ('18) Major: Criminal justice

85

2018 (Freshman): Redshirt season.

Personal: Majoring in criminal justice



MARCUS VAUGHN-JONES R-FR | DB | 6-2 | 212

Hometown: Omaha, Neb. High School: Creighton Pre ('18)

2018 (Freshman): Redshirt season ... Appeared in one game.

Personal: Majoring in computer science



DONNY VENTRELLI R-FR | OL | 6-4 | 284

Hometown: St. Paul, Minn. High School: Como Park HS ('18) Major: General Studies

2018 (Freshman): Redshirt season.

Personal: Majoring in general studies





FR | DL | 6-2 | 267

Hometown: Streamwood, III. High School: Streamwood HS ('19)

Major: General Studies

93



DALTON GEE Jr | RB | 6-0 | 191

Hometown: Loomis, Calif.

Previous School: Butte Community College

Major: Business Economics

35



HALEY BUCHOLZ Fr | DB | 6-1 | 170

Hometown: West Fargo, N.D. **High School:** Shanley HS ('19)

Major: Undeclared

31



RAY HAAS **JR | LB | 6-5 | 225**

Hometown: Centennial, Colo. **Previous School:** North Dakota **Major:** Criminal Justice Studies

47



CHRYSTEN COCHRAN FR | WR | 5-11 | 177

Hometown: River Rouge, Mich. **High School:** River Rouge HS ('19)

Major: Pre-Engineering

18



LUKE HERZOG Fr | DB | 6-1 | 200

Hometown: Mendota Heights, Minn. High School: St. Thomas Academy ('19) Major: Air Traffic Management

38



JAYSON COLEY FR | DB | 5-10 | 172

Hometown: Markham, III. **High School:** Markham HS ('19)

Major: Graphic Design



BEN JANSEN

FR | OL | 6-8 | 288

Hometown: Pleasant Prairie, Wis. **High School:** Indian Trail HS ('19)

Major: Public Affairs

/ /



JEREMIE DOMINIQUE JR | DB | 6-1 | 192

Hometown: Montreal, Quebec Previous School: Hawai'i

Major: Communication

-5



STEVEN KEECH FR | DL | 6-5 | 250

Hometown: Two Harbors, Minn. **High School:** Two Harbors HS ('19) **Major:** Mechanical Engineering

95



KYLE DOWNS

FR | OL | 6-3 | 278

Hometown: Monticello, Minn. High School: Monticello HS ('19) Major: Pre-Entrepeneurship

75



MATT KOSHIOL

FR | DB | 6-3 | 193

Hometown: Cold Spring, Minn. **High School:** Rocori HS ('19) **Major:** Business Economics

28



SAMMY FORT **FR | DB | 6-0 | 185**

Hometown: Lynn, Mass.

High School: Blue Ridge School ('19)

Major: General Studies

8



FR | OL | 6-5 | 260

Hometown: West Fargo, N.D. High School: West Fargo HS ('19)

Major: Undeclared

55





COLIN LAVELL FR | OL | 6-3 | 270

Hometown: Parker, Colo. **High School:** Legend HS ('19) Major: Secondary Education

72



HAYDEN OVERBY FR | WR | 6-4 | 189

Hometown: Grand Forks, N.D. High School: Thompson HS ('19)

Major: General Studies

82



LUKE LENNON FR DL 6-5 214

Hometown: West Fargo, N.D. High School: West Fargo HS ('19)

Major: Biology

88



CHANDON PIERRE FR DL 6-1 256

Hometown: Reno, Nev. High School: Folsom HS ('19) Major: Criminal Justice Studies

52



JACOB LINDEMANN FR | OL | 6-2 | 283

Hometown: Roseau, Minn. High School: Roseau HS ('19) Major: Electrical Engineering

68



BILLY RIVIERE FR | TE | 6-3 | 239

Hometown: Medina, Minn. **High School:** Wayzata HS ('19) **Major:** Investments

81

94



ISAAC MOORE FR | DL | 6-2 | 215

Hometown: Hanover Park, III. High School: Lake Park HS ('19)

Major: Athletic Training

91



REID SANDERS FR | P | 6-3 | 185

Hometown: Wayzata, Minn. High School: Wayzata HS ('19) Major: Marketing



DEREK MURPH JR. SO | DB | 5-11 | 197

Hometown: Grand Forks, N.D. Previous School: Bemidji State

Major: Psychology

43



TOMMY SCHUSTER FR | QB | 5-11 | 192

Hometown: Macomb, Mich.

High School: Chippewa Valley HS ('19)

Major: Operations & Supply Chain Management

JOSH NAVRATIL FR | LB | 6-2 | 205

Hometown: Pine Island, Minn. High School: Pine Island HS ('19)

Major: General Studies

34



LUKE SKOKNA FR | RB | 5-8 | 170

Hometown: Hinsdale, Ill.

High School: Hinsdale Central HS ('19)

Major: Kinesiology



ADAM NEUSTEL FR | OL | 6-1 | 301

Hometown: Gwinner, N.D.

High School: Milnor-North Sargent HS ('19)

Major: Computer Science

64



BRADY STEVENS FR | K | 6-1 | 170

Hometown: Highlands Ranch, Colo. Previous School: Colorado

Major: Commerical Aviation

92





TANNER THORSNESS FR | DL | 6-3 | 242

Hometown: Bismarck, N.D. **High School:** Century HS ('19) **Major:** Civil Engineering

59



ALEX WILDE SR | WR | 6-3 | 210

Hometown: Sioux Falls, S.D. **Previous School:** South Dakota State

Major: Undeclared

86





LOOKING BACK: 2018

IT'S BENN-ETT A MINUTE

Defensive end **Mason Bennett** opened eyes nationally with his play in 2018 by pacing the Fighting Hawk defense with 9.0 sacks. The Winnipeg, Man., native finished just two sacks shy of the single-season record for sacks at UND, set in 1999 (Wes Atkinson) and tied in 2001 by current defensive coordinator Eric Schmidt (11.0).

The Canadian also led UND with 15.0 tackles for loss and seven quarterback hurries, a statistic not kept by all universities. Bennett recorded multiple sacks in four games this season, including a pair of two-sack contests in wins over Mississippi Valley State and No. 5/6 Sam Houston State. He also tallied a fumble recovery at Idaho and had a pair of games with three TFLs (vs. MVSU and at Sacramento State).

He was named to the HERO Sports 2019 Preseason All-American Third Team in June.

SANTIAGOOOOO!

All-American **John Santiago** departs UND as one of the premier players to ever wear the green and white, amassing over 3,700 rushing yards and 6,500 all-purpose yards to place third and second, respectively, all-time in program history. The all-purpose numbers sit behind only future CFL Hall of Famer Weston Dressler while his rushing totals rank just below Philip Moore and Shannon Burnell, who are both in the UND Hall of Fame. Both marks are also tops in the Division I era (2008-present).

He was named the STATS FCS Preseason All-America Second Team and Phil Steele's FCS Preseason All-America Fourth Team entering his senior season, but was plagued with an injury that kept him out of three games. Despite missing a trio of contests, Santiago posted a pair of 100-yard games, including scampering for 139 yards on 18 carries against No. 9 Washington.

MAGIC WAND-ZEK

Junior wide receiver **Noah Wanzek** led the Fighting Hawks in receptions (52), receiving yards (685) and receiving touchdowns (6). He set a new career high in receptions with 10 against Weber State (Oct. 27), accumulating 111 yards and a score in the contest. The Jamestown, N.D., native has led UND in catches, yards, and receiving TDs in back-to-back years.

THE GREAT NATE

Last season, quarterback **Nate Ketteringham** threw for 1,835 yards, 16 TDs, and completed 54.7% of his passes to help lead the Fighting Hawks to a 6-5 record. The hurler had a pair of games with four-or-more touchdowns, including throwing for a tetrad of scores and running for another in a 41-14 victory over No. 22 Montana.

THE BRADY BUNCH

Senior running back **Brady Oliveira** ended his UND career with a career-best 1,044 all-purpose yards, accumulating an average of 94.9 total yards per game. On the ground, Oliveira spear-

headed a three-headed rushing attack of himself, **John Santiago**, and **James Johannesson** with a team-high 940 yards, 161 carries, and eight touchdowns. He registered four 100-yard rushing games, including a pair of 150+ performances. Oliveira erupted for a career day at Idaho on Nov. 3, rushing for 190 yards and two touchdowns on 28 carries.

BOOK OF NOAH

Freshman linebacker **Noah Larson** finished the season with 64 total tackles, second-most on the team. He added five tackles for loss, including a pair of sacks and a fumble recovery, starting all 11 games for the Fighting Hawks. A steady contributor, the Baraboo, Wis., native etched at least seven tackles in six games during 2018. He was named as a finalist for the Jerry Rice Award as the FCS' top freshman.

CATCH 21

North Dakota's 24-23 win at No. 5 Sam Houston State (Sept. 15) snapped the nation's longest home winning streak at 21 games, handing the Bearkats their first loss at home in nearly three years (Sept. 19, 2015 to Lamar).



Senior WR Travis Toivonen scores the season-opening touchdown in UND's 35-7 rout of Mississippi Valley State.



2018 NORTH DAKOTA FOOTBALL TEAM AWARDS

Most	Valuable Offensi	ve Plaver											Noah W	Janzek WR
	Valuable Oriensi Valuable Defensi	•												
		•												J
	Valuable Special		•											
	Valuable Defensi													
Most	Valuable Offensi	ve Linem	an						• • • • •					Grant Aplin
Most	Valuable Linebad	cker											Donne	ell Rodgers
Most	Most Valuable Offensive Back													
Most	Valuable Defensi	ive Back .												Evan Holm
Most	Valuable Receive	er											No	ah Wanzek
Rook	ie of the Year												. Garrett	Maag, WR
Ira Fr	endberg Award (Most Insi	oiration	al)									Tylei	Coyne, TE
	Valuable Offensi												•	
	Valuable Defensi													
														,
2018	UND Captains			Idili	ier Pairi	iborg, Jon	III Salit	ago, An	arew	ZIIIIII	iermar	i, Auaiii Si	iner, Aus	otin Clesiak
UND'	S 2018 OFFENSIVE	STARTIN	GLINFUI	 PS										
Date	Opponent	RT	RG	c	LG	LT	WR	WI	R	TE		ОВ	RB	FB/WR/TE
8/30	MVSU	Helgren	Aplin	Rooney	Tobin	Mortel	Wanzek			Fiedler		-	Santiago	DeVore (FB)
9/8	at Washington	Helgren	Aplin	Rooney	Tobin	Mortel	Wanzek	Toivo	nen	Fiedler	Kette	ringham S	Santiago	DeVore (FB)
9/15	at SHSU	Helgren	Aplin	Rooney	Tobin	Waletzko	Wanzek	Toivo	nen	Fiedler	Kette	ringham S	Santiago	Adeoti (WR)
9/22	vs Idaho State	Helgren	Aplin	Rooney	Tobin	Nguon	Wanzek	Toivo	nen	Fiedler	Kette	ringham S	Santiago	DeVore (FB)
9/29	at No. Colorado	Helgren	Aplin	Rooney	Tobin	Nguon	Wanzek	Toivo	nen	Cloyd	Kette	ringham	Oliveira	DeVore (FB)
10/13	Montana	Helgren	Aplin	Rooney	Tobin	Nguon	Wanzek	Toivo	nen	Fiedler	Kette	ringham	Oliveira	Cloyd (TE)
10/20	at Sac State	Helgren	Aplin	Rooney	Nguon	Waletzko	Wanzek	Toivo	nen	Fiedler	Kette	ringham Jo	nannesson	Adeoti (WR)
10/27	Weber State	Nguon	Aplin	Rooney	Tobin	Waletzko	Wanzek	McKir	nney	Cloyd	Kette	ringham	Oliveira	DeVore (FB)
11/3	at Idaho	Helgren	Aplin	Rooney	Tobin	Waletzko	Wanzek	Maa	ag	Fiedler	Kette	ringham	Oliveira	DeVore (FB)
11/10	Portland State	Helgren	Aplin	Rooney	Tobin	Waletzko	Wanzek	Stan	ley	Fiedler	Kette	ringham !	Santiago	Cloyd (TE)
11/17	at Northern Ariz.	Helgren	Aplin	Rooney	Tobin	Waletzko	Wanzek	McKir	nney	Cloyd	Kette	ringham	Oliveira	DeVore (FB)
UND'	S 2018 DEFENSIVE	STARTIN	G LINEUI	PS										
Date	Opponent	RE	NG	LE	ZOL	.B WILI	В	SILB	SC	DLB	LC	FLYER	ROVE	R RC
8/30	MVSU	Bennett	T. Harris	Cieslak		er Larso		odgers		nborg	Holm	T. Johnson	•	•
9/8	at Washington	Bennett	Greer	Cieslak				lodgers		nborg	Holm	T. Johnson		
9/15	at SHSU	Bennett	Greer	Cieslak				lodgers		nborg	Holm	T. Johnson	•	•
9/22	at SHSU	Bennett	T. Harris	Cieslak				lodgers		nborg	Holm	T. Johnson	•	
9/29	at No. Colorado	Bennett	T. Harris	Cieslak				lodgers		nborg	Holm	T. Johnson	•	
10/13	Montana	Bennett	T. Harris	Cieslak				lodgers		nborg	Holm	T. Johnson	•	
10/20	at Sac State Weber State	Bennett Bennett	T. Harris T. Harris	Cieslak Cieslak				lodgers		rence rence	Holm Holm	T. Johnson T. Johnson	•	
11/3	at Idaho	Bennett	T. Harris	Cieslak				lodgers lodgers		nborg	Holm	Nelson	Canad	
11/10		Bennett	T. Harris	Cieslak				lodgers		nborg	Holm	Nelson	Canad	
														•
11/17	at Northern Ariz.	Bennett	T. Harris	Cieslak	Turn	er Larso	on F	odgers	Law	rence	Holm	Nelson	Canad	y D. Harris



2018 RESULTS

DATE	OPPONENT	RESULT	ATTEN	RECORD
08/30	MISSISSIPPI VALLEY STATE	W, 35-7	8,884	1-0
09/08	at No. 9 Washington	L, 45-3	68,093	1-1
09/15	at No. 5 Sam Houston State	W, 24-23	5,373	2-1
09/22	IDAHO STATE	L, 25-21	11,157	2-2
09/29	at Northern Colorado	W, 38-13	4,902	3-2
10/13	No. 22 MONTANA	W, 41-14	10,497	4-2
10/20	at Sacramento State	W, 41-15	10,709	5-2
10/27	No. 4 WEBER STATE	L, 35-30	8,650	5-3
11/3	at Idaho	L, 31-27	7,899	5-4
11/10	PORTLAND STATE	W, 17-10	7,494	6-4
11/17	at Northern Arizona	L, 31-16	4,306	6-5

2018 TEAM STATISTICS		
Team Statistics	LIND	OPP
SCORING		
Points Per Game		
FIRST DOWNS		
Rushing		
Passing		
Penalty		
RUSHING YARDAGE		
Yards gained rushing		
Yards lost rushing		
Rushing Attempts		
Average Per Rush		
Average Per Game		
TDs Rushing		
PASSING YARDAGE		
Comp-Att-Int		
•		
Average Per Pass		
Average Per Game		
3		
TDs Passing		
Total Plays		
Average Per Play		
Average Per Game		
KICK RETURNS: #-Yards		
PUNT RETURNS: #-Yards		
INT RETURNS: #-Yards		
KICK RETURN AVERAGE		
PUNT RETURN AVERAGE		
INT RETURN AVERAGE		
FUMBLES-LOST		
PENALTIES-Yards		
Average Per Game		
PUNTS-Yards		
Average Per Punt		
Net punt average		
TIME OF POSSESSION/Game		
3RD-DOWN Conversions		
3rd-Down Pct		
4TH-DOWN Conversions		
4th-Down Pct		
SACKS BY-Yards		
MISC YARDS		
TOUCHDOWNS SCORED		
FIELD GOALS-ATTEMPTS		
ON-SIDE KICKS		
RED-ZONE SCORES	, ,	, ,
RED-ZONE TOUCHDOWNS		
PAT-ATTEMPTS		
ATTENDANCE		
Games/Avg Per Game		
Neutral Site Games	· · · · · · · · · · · · · · · · · · ·	0/0

INDIVIDUAL RUSHING

PLAYER	GP	ATT	GAIN	LOSS	NET	AVG	TD	LONG	AVG/G
Brady Oliveira	11	161	948	8	940	5.8	8	68	85.5
James Johannesson	11	93	662	11	651	7.0	4	90	59.2
John Santiago	8	97	593	30	563	5.8	1	69	70.4
Nate Ketteringham	11	87	346	205	141	1.6	6	34	12.8
Cam McKinney	11	21	138	5	133	6.3	0	30	12.1
Andrew Zimmermar	n 6	2	31	0	31	15.5	0	24	5.2
Otis Weah	4	5	28	0	28	5.6	1	18	7.0
Noah Wanzek	11	1	15	0	15	15.0	0	15	1.4
Izzy Adeoti	8	3	14	0	14	4.7	0	7	1.8
TEAM	6	5	0	16	-16	-3.2	0	0	-2.7
Total	11	490	2812	300	2512	5.1	20	90	228.4
Opponents	11	377	1894	395	1499	4.0	14	59	136.3

INDIVIDUAL PASSING

PLAYER	G	EFFIC	CMP-ATT-INT	PCT	YDS	TD	LONG	AVG/G
Nate Ketteringham	11	118.14	158-291-11	54.3	1845	16	55	167.7
Andrew Zimmerman	6	96.20	1-2-0	50.0	11	0	11	1.8
Luke Stanley	7	0.00	0-1-0	0.0	0	0	0	0.0
TEAM	6	0.00	0-1-0	0.0	0	0	0	0.0
Total	11	117.19	159-295-11	53.9	1856	16	55	168.7
Opponents	11	124.12	218-380-8	57.4	2660	14	69	241.8

INDIVIDUAL RECEIVING

PLAYER	G	NO.	YDS	AVG	TD	LONG	AVG/G
Noah Wanzek	11	52	685	13.2	6	46	62.3
Travis Toivonen	8	22	194	8.8	2	40	24.2
Garett Maag	10	18	271	15.1	5	45	27.1
Izzy Adeoti	8	13	217	16.7	1	55	27.1
Cam McKinney	11	10	62	6.2	0	15	5.6
Brady Oliveira	11	9	104	11.6	0	34	9.5
Luke Fiedler	10	9	93	10.3	1	22	9.3
John Santiago	8	9	64	7.1	0	17	8.0
Alex Cloyd	11	6	69	11.5	1	28	6.3
Luke Stanley	7	6	62	10.3	0	20	8.9
James Johannesson	11	3	22	7.3	0	14	2.0
Derek Paulson	4	1	11	11.0	0	11	2.8
Brett Finke	7	11	2	2.0	0	2	0.3
Total	11	159	1856	11.7	16	55	168.7
Opponents	11	218	2660	12.2	14	69	241.8

INDIVIDUAL PUNT RETURNS

PLAYER	NO.	YDS	AVG	TD	LONG
John Santiago	8	62	7.8	0	17
Mikey Greibel	1	14	14.0	0	14
Noah Wanzek	1	6	6.0	0	0
Total	10	82	8.2	0	17
Opponents	13	57	4.4	1	7

INDIVIDUAL KICK RETURNS

PLAYER	NO.	YDS	AVG	TD	LONG
John Santiago	15	339	22.6	0	36
Evan Holm	11	292	26.5	1	99
Mikey Greibel	2	24	12.0	0	15
Hunter Pinke	1	10	10.0	0	10
Hayden Blubaugh	1	9	9.0	0	9
Brett Finke	11	10	10.0	0	10
Total	31	684	22.1	1	99
Opponents	40	945	23.6	0	79



INDIVIDUAL INTERCEPTION RETURNS

PLAYER	NO.	YDS	AVG	TD	LONG
Jordan Canady	3	60	20.0	0	30
Lenny Nelson IV	1	58	58.0	1	58
Deion Harris	1	35	35.0	0	35
Hayden Blubaugh	1	12	12.0	0	12
Hayden Galvin	1	4	4.0	0	4
Donnell Rodgers	1	17	17.0	0	17
Total	8	186	23.2	1	58
Opponents	11	127	11.5	1	51

INDIVIDUAL FUMBLE RETURNS

PLAYER	NO.	YDS	AVG	TD	LONG
Evan Holm	1	25	25.0	0	25
Donnell Rodgers	0	0	0.0	1	0
Total	1	25	25.0	1	25
Opponents	0	0	0.0	0	0

INDIVIDUAL SO	COR	ING		PA1					
PLAYER	TD	FGS	KICK	RUSH	RCV	PASS	DXP	SAF	POINTS
Brady Leach	0	8-12	35-39	0-0	0	0-0	0	0	59
Brady Oliveira	8	0-0	0-0	0-0	0	0-0	0	0	48
Noah Wanzek	6	0-0	0-0	0-0	0	0-0	0	0	36
Nate Ketteringham	6	0-0	0-0	0-0	0	0-0	0	0	36
Garett Maag	5	0-0	0-0	0-0	0	0-0	0	0	30
James Johannesson	4	0-0	0-0	0-0	0	0-0	0	0	24
Travis Toivonen	2	0-0	0-0	0-0	0	0-0	0	0	12
John Santiago	1	0-0	0-0	0-0	0	0-0	0	0	6
Otis Weah	1	0-0	0-0	0-0	0	0-0	0	0	6
Alex Cloyd	1	0-0	0-0	0-0	0	0-0	0	0	6
Luke Fiedler	1	0-0	0-0	0-0	0	0-0	0	0	6
Izzy Adeoti	1	0-0	0-0	0-0	0	0-0	0	0	6
Donnell Rodgers	1	0-0	0-0	0-0	0	0-0	0	0	6
Lenny Nelson IV	1	0-0	0-0	0-0	0	0-0	0	0	6
Evan Holm	1	0-0	0-0	0-0	0	0-0	0	0	6
Total	39	8-12	35-39	0-0	0	0-0	0	0	293
Opponents	30	13-21	28-28	0-1	0	0-1	1	0	249

INDIVIDUAL TOTAL OFFENSE

PLAYER	G	PLAYS	RUSH	PASS	TOTAL	AVG/G
Nate Ketteringham	11	378	141	1845	1986	180.5
Brady Oliveira	11	161	940	0	940	85.5
James Johannesson	11	93	651	0	651	59.2
John Santiago	8	97	563	0	563	70.4
Cam McKinney	11	21	133	0	133	12.1
Andrew Zimmerman	6	4	31	11	42	7.0
Otis Weah	4	5	28	0	28	7.0
Noah Wanzek	11	1	15	0	15	1.4
Izzy Adeoti	8	3	14	0	14	1.8
Graham DeVore	9	3	13	0	13	1.4
Brock Boltmann	2	3	5	0	5	2.5
Garett Maag	10	1	3	0	3	0.3
Teddy Sherva	3	4	3	0	3	1.0
Travis Toivonen	8	1	2	0	2	0.2
Cade Peterson	11	1	-1	0	-1	-0.1
Tanner Palmborg	9	2	-13	0	-13	-1.4
TEAM	6	6	-16	0	-16	-2.7
Total	11	785	2512	1856	4368	397.1
Opponents	11	757	1499	2660	4159	378.1

FG SEQUENCE

GAME	NORTH DAKOTA	OPPONENTS
Miss. Valley State	33,37	29
Washington	43,(20)	(29)
Sam Houston State	(26)	49,(41),(34),(28)
Idaho State	-	(44),(38),(22),(22),35,48
Northern Colorado	(37)	-
Montana	-	45
Sacramento State	26	(27),44,(33),24
Weber State	(29)	46
Idaho	-	(21)
Portland State	(19)	(25)
Northern Arizona	(35),(43),(28)	(37)
Numbers in (parenthese	es) indicate field goal wa	is made.

INDIVIDUAL PUNTING

PLAYER	NO.	YDS	AVG	LONG	ТВ	FC	120	50+	BLKD
Cade Peterson	50	1945	38.9	66	4	29	18	3	
Warren Taylor	6	211	35.2	42	0	4	2	0	
Total	57	2094	36.7	66	4	33	20	3	
Opponents	62	2273	36.7	63	2	27	24	0	

INDIVIDUAL KICKOFFS

KICKOFFS	NO.	YDS	AVG	TB	ОВ	RETN NET	YDLN
Brady Leach	58	3321	57.3	8	4		
Total	58	3321	57.3	8	4	945 38.2	26
Opponents	54	3274	60.6	15	2	684 42.4	22

INDIVIDUAL FIELD GOALS

PLAYER	FGM-FGA	PCT	01-19	20-29	30-39	40-49	50-99	LONG	BLK
Brady Leach	8-12	66.7	1-1	4-5	2-4	1-2	0-0	43	0

INDIVIDUAL ALL PURPOSE YARDS

PLAYER	G	RUSH	REC	PR	KOR	IR	тот	AVG/G
Brady Oliveira	11	940	104	0	0	0	1044	94.9
John Santiago	8	563	64	62	339	0	1028	128.5
Noah Wanzek	11	15	685	6	0	0	706	64.2
James Johannesson	11	651	22	0	0	0	673	61.2
Evan Holm	11	0	0	0	292	0	292	26.5
Garett Maag	10	3	271	0	0	0	274	27.4
Izzy Adeoti	8	14	217	0	0	0	231	28.9
Travis Toivonen	8	2	194	0	0	0	196	24.5
Cam McKinney	11	133	62	0	0	0	195	17.7
Nate Ketteringham	11	141	0	0	0	0	141	12.8
Luke Fiedler	10	0	93	0	0	0	93	9.3
Alex Cloyd	11	0	69	0	0	0	69	6.3
Luke Stanley	7	0	62	0	0	0	62	8.9
Jordan Canady	11	0	0	0	0	60	60	5.5
Lenny Nelson IV	10	0	0	0	0	58	58	5.8
Mikey Greibel	8	0	0	14	24	0	38	4.8
Deion Harris	11	0	0	0	0	35	35	3.2
Andrew Zimmerman	6	31	0	0	0	0	31	5.2
Otis Weah	4	28	0	0	0	0	28	7.0
Donnell Rodgers	11	0	0	0	0	17	17	1.5
Graham DeVore	9	13	0	0	0	0	13	1.4
Brett Finke	7	0	2	0	10	0	12	1.7
Hayden Blubaugh	3	0	0	0	0	12	12	4.0
Derek Paulson	4	0	11	0	0	0	11	2.8
Hunter Pinke	11	0	0	0	10	0	10	0.9
Hayden Blubaugh	6	0	0	0	9	0	9	1.5
Brock Boltmann	2	5	0	0	0	0	5	2.5
Hayden Galvin	4	0	0	0	0	4	4	1.0
Teddy Sherva	3	3	0	0	0	0	3	1.0
Cade Peterson	11	-1	0	0	0	0	-1	-0.1
Tanner Palmborg	9	-13	0	0	0	0	-13	-1.4
TEAM	6	-16	0	0	0	0	-16	-2.7
Total	11	2512	1856	82	684	186	5320	483.6
Opponents	11	1499	2660	57	945	127	5288	480.7



INDIVIDUAL DEFENSIVE LEADERS

							Sacks Pass De				Fumble			
##	PLAYER	GP-GS	SOLO	AST	TOTAL	TFL/YDS	NO-YARDS	INT-YDS	BRUP	QBH	RCV-YDS	FF	KICK	SAF
44	Donnell Rodgers	11-11	48	24	72	8.0-17	2.0-7	1-17	3	2	1-0			
40	Noah Larson	11-11	37	27	64	5.0-20	2.0-17			1	1-0			
15	Jaxson Turner	11-11	29	29	58	7.0-21	4.5-16		2	5	1-0	1	2	
25	Jordan Canady	11-11	33	14	47	1.0-4	0.5-3	3-60	7			1		
6	Evan Holm	11-11	34	11	45	0.5-2		10	1	1-25	1			
55	Mason Bennett	11-11	23	19	42	14.0-67	9.0-55		1	7	1-0			
39	Tykeise Johnson	10-8	24	13	37	3.0-16	1.0-10		1	1	1-0			
21	Tanner Palmborg	9-8	25	11	36	5.0-30	2.5-22		1	2				
50	Andre Steiger	11-0	19	9	28	3.5-11	1.0-3			3	1-0			
91	Austin Cieslak	11-11	15	12	27	10.0-56	6.0-46		1	4			1	
24	Deion Harris	11-11	24	3	27	3.0-8	.1-35	7	2			1		
19	Ty Shannon	10-0	18	6	24						1			
58	Tyron Vrede	11-0	15	8	23	6.0-23	2.0-16		1					
2	Jade Lawrence	7-3	11	8	19	4.5-16		1	1	1-0				
92	Tank Harris	11-9	11	7	18	3.5-9		1	1		1			
45	Cam Hunt	9-0	10	2	12									
20	Lenny Nelson IV	10-3	8	4	12	2.0-15	1.0-6	1-58	1			1		
98	Carl Engwall	11-0	7	4	11	3.0-13	1.0-9		1	1		1		
12	Hayden Blubaugh	6-0	9	1	10	2.0-3		4	1	1-0				
51	Quintin Seguin	11-0	5	5	10	3.0-5	0.5-2			3				
12	Hayden Blubaugh	3-0	7	1	8		.1-12	2						
77	Steve Greer	11-2	6	2	8	3.5-14	1.0-9			1				
16	Hayden Galvin	4-0	3	4	7	0.5-1	.1-4							
52	Everett Williams	11-0	7		7	1.0-2			1					
49	Hayden Reynolds	7-0	4	1	5									
56	Jake Geier	10-0	2	2	4									
59	Zeke Ott	4-0	2	1	3	2.0-11	1.0-9			1				
38	Dijon Murray	5-0	2		2									
8	Nate Ketteringham	11-11	2		2									
11	Travis Toivonen	8-7	2		2									
26	Terrell Jennings	3-0		2	2									
23	Cj Siegel	2-0	2		2	1.0-6	1.0-6							
54	Bryden Swenson	3-0	1	1	2									
95	Nick Honerlaw	5-0	1	1	2									
97	Jalen Morrison	7-0		2	2				2	2-0				
28	Austin Gordon	7-0	1		1									
29	Jacob Odom	5-0	1		1									
57	Cade Salentine	2-0		1	1									
	Derek Murph	1-0		1	1									
93	Logan Alm	10-0	1		1	1.0-1								
	Leif Bungum	2-0	1		1									
	Mike Bruner	1-0	1		1									
53	Grant Aplin	11-11	1		1									
47	Bryce Crouch	4-0	1		1									
37	Otis Weah	4-0	1		1									
81	Luke Stanley	7-1	1		1									
14	Izzy Adeoti	8-2	1	-	1						-			
89	Garett Maag	10-1	1	•	1	•	••	•	•		•		•	
31	Noah Wanzek	11-11	1	•	1		••	•			•			
5	Brady Oliveira	11-5	1	•	1	•		•			•		,	
-	Total	11-0	459	236	695	93-371	36-236	8-186	44	40	11-25	7	<u>.</u> 4	
	Opponents	11-0	464	322	786	63.0-290	23-171	11-127	40	24	6-0	4	3	•



UND OFFENSIVE GAME-BY-GAME STATISTICS

	RU	JSHIN	IG	R	RECEI	VING		PASSING		KO RET		PUNT RET				тот						
DATE	OPPONENT	NO.	YDS	TD	LG	NO.	YDS	TD	LG	CMP-ATT-INT	YDS	TD	LG	NO	YDS	TD	LG	NO	YDS	TD	LG	OFF
8/30	MISS. VALLEY STATE	50	293	2	24	19	225	3	44	19-30-0	225	3	44	2	44	0	29	2	28	0	17	518
9/8	at Washington	33	182	0	69	17	119	0	18	17-33-0	119	0	18	5	100	0	36	1	4	0	4	301
9/15	at Sam Houston State	45	187	2	22	16	189	1	48	16-29-0	189	1	48	4	85	0	28	1	3	0	3	376
9/22	IDAHO STATE	40	245	1	32	19	224	2	46	19-38-2	224	2	46	5	110	0	48	0	0	0	0	469
9/29	at Northern Colorado	61	351	5	34	9	123	0	23	9-16-1	123	0	23	2	32	0	17	0	0	0	0	474
10/13	MONTANA	53	282	2	36	17	254	4	55	17-25-2	254	4	55	1	9	0	9	0	0	0	0	536
10/20	at Sacramento State	53	490	5	90	9	124	1	36	9-16-1	124	1	36	2	51	0	33	3	18	0	9	614
10/27	WEBER STATE	28	105	0	18	16	216	2	45	16-29-1	216	2	45	4	136	1	99	0	0	0	0	321
11/3	at Idaho	47	172	2	68	16	173	2	40	16-34-1	173	2	40	3	40	0	21	1	14	0	14	345
11/10	PORTLAND STATE	39	122	1	34	8	100	0	22	8-16-1	100	0	22	1	17	0	17	0	0	0	0	222
11/17	at Northern Arizona	41	83	0	15	13	109	109 1 34		13-29-2	109	1	34	2	60	0	30	2	15	0	17	192
	Totals	490	2512	20	90	159	1856	16	55	159-295-11	1856	16	55	31	684	1	99	10	82	0	17	4368
	Opponent	377	1499	14	59	218	2660	2660 14 69 218		218-380-8	2660	14	69	40	945	0	79	13	57	1	7	4159

UND DEFENSIVE GAME-BY-GAME STATISTICS

	TACKLES				SACKS	FUMBLE PASS			BLKD KICKS			XPTS					
DATE	OPPONENT	SOLO	AST	TOTAL	TFL-YDS	NO-YDS	FF	FR-YDS	INT-YDS	QBH	BRK	KICK	ATT-MAD	RUN	RCV	SAF	PTS
8/30	MISS. VALLEY STATE	37	18	55	10.0-46	7.0-36	1	2-0	0-0	8	3	0	5-5	0	0	0	35
9/8	at Washington	46	24	70	6.0-13	0.0-0	0	0-0	2-16	0	5	0	0-0	0	0	0	3
9/15	at Sam Houston State	38	34	72	10.0-52	5.0-38	0	0-0	0-0	2	6	1	3-3	0	0	0	24
9/22	IDAHO STATE	42	28	70	10.0-27	3.0-17	0	0-0	1-21	2	7	1	3-3	0	0	0	21
9/29	at Northern Colorado	37	4	41	10.0-37	6.0-28	0	1-0	1-9	5	4	0	5-5	0	0	0	38
10/13	MONTANA	43	16	59	5.0-32	3.0-26	2	3-25	1-35	4	2	0	6-5	0	0	0	41
10/20	at Sacramento State	49	24	73	11.0-31	4.0-17	0	0-0	1-17	1	6	1	6-5	0	0	0	41
10/27	WEBER STATE	43	38	81	4.0-8	0.0-0	0	0-0	0-0	5	3	1	4-3	0	0	0	30
11/3	at Idaho	48	2	50	7.0-26	2.0-11	2	2-0	0-0	6	5	0	4-3	0	0	0	27
11/10	PORTLAND STATE	36	30	66	10.0-65	5.0-54	2	2-0	1-58	4	3	0	2-2	0	0	0	17
11/17	at Northern Arizona	40	18	58	10.0-34	1.0-9	0	1-0	1-30	3	0	0	1-1	0	0	0	16
	Totals	459	236	695	93.0-371	36.0-236	7	11-25	8-186	40	44	4	39-35	0	0	0	293
	Opponent	464	322	786	63.0-290	23.0-179	4	6-0	11-127	24	40	3	28-28	0	0	0	249

UND SPECIAL TEAMS GAME-BY-GAME STATISTICS

		-	PUNTIN	NG					FIELD	GOA	LS	KI	CKOFFS					
DATE	OPPONENT	NO	YDS	AVG	LONG	BLKD	ТВ	FC	50+	120	ATT-MADE	LONG	BLKD	NO	YDS	AVG	ТВ	ОВ
8/30	MISS. VALLEY STATE	2	51	25.5	26	0	0	0	0	1	2-0	0	06	337	56.2	0	0	
9/8	at Washington	11	390	35.5	49	0	1	7	0	3	2-1	20	02	94	47.0	0	0	
9/15	at Sam Houston State	3	116	38.7	42	1	0	2	0	1	1-1	26	05	302	60.4	0	0	
9/22	IDAHO STATE	7	252	36.0	40	0	1	5	0	1	0-0	0	04	243	60.8	0	0	
9/29	at Northern Colorado	5	199	39.8	50	0	0	3	1	4	1-1	37	07	432	61.7	0	0	
10/13	MONTANA	3	115	38.3	42	1	0	1	0	2	0-0	0	07	400	57.1	0	0	
10/20	at Sacramento State	1	39	39.0	39	0	0	1	0	1	1-0	0	07	420	60.0	2	0	
10/27	WEBER STATE	6	228	38.0	46	0	0	5	0	1	1-1	29	06	285	47.5	0	2	
11/3	at Idaho	6	144	24.0	46	1	0	4	0	3	0-0	0	05	305	61.0	3	1	
11/10	PORTLAND STATE	5	225	45.0	66	0	1	2	2	2	1-1	19	04	182	45.5	0	0	
11/17	at Northern Arizona	8	335	41.9	58	0	1	3	1	1	3-3	43	05	321	64.2	3	1	
	Totals	57	2094	36.7	66	3	4	33	4	20	12-8	43	0 58	3321	57.3	8	4	
	Opponent	62	2273	36.7	63	0	2	27	5	24	21-13	44	4 54	3274	60.6	15	2	

2019 MEDIA GUIDE



INDIVIDUAL GAME HIGHS

INDIVIDUAL GAMI		-
		Brady Oliveira at Idaho (Nov 03)
Yards Rushing	. 218	James Johannesson at Sacramento State (Oct 20)
		Brady Oliveira at Sacramento State (Oct 20)
Long Rush	90	James Johannesson at Sacramento State (Oct 20)
Pass attempts	38	Nate Ketteringham vs Idaho State (Sep 22)
Pass completions	19	Nate Ketteringham vs Miss. Valley State (Aug 30)
		Nate Ketteringham vs Idaho State (Sep 22)
Yards Passing	. 254	Nate Ketteringham vs Montana (Oct 13)
TD Passes	4	Nate Ketteringham vs Montana (Oct 13)
Long Pass	55	Nate Ketteringham vs Montana (Oct 13)
Receptions	10	Noah Wanzek vs Weber State (Oct 27)
		Noah Wanzek vs Weber State (Oct 27)
TD Receptions	2	Noah Wanzek vs Montana (Oct 13)
		Garett Maag at Idaho (Nov 03)
Long Reception	55	Izzy Adeoti vs Montana (Oct 13)
Field Goals	3	Brady Leach at Northern Arizona (Nov 17)
		Brady Leach at Northern Arizona (Nov 17)
Punts	8	Cade Peterson at Northern Arizona (Nov 17)
Punting Avg	.45.0	Cade Peterson vs Portland State (Nov 10)
•		Cade Peterson vs Portland State (Nov 10)
		Cade Peterson at Northern Colorado (Sep 29)
		John Santiago vs Miss. Valley State (Aug 30)
		John Santiago at Northern Arizona (Nov 17)
,		Evan Holm vs Weber State (Oct 27)
Tackles	11	Donnell Rodgers vs Portland State (Nov 10)
		Mason Bennett vs Miss. Valley State (Aug 30)
		Mason Bennett at Sam Houston State (Sep 15)
		Jaxson Turner at Sacramento State (Oct 20)
		Mason Bennett vs Miss. Valley State (Aug 30)
		Donnell Rodgers vs Idaho State (Sep 22)
Interceptions	1	8 times

TEAM GAME HIGHS

TEAM GAME HIGHS
Rushes
Yards Rushing 490 at Sacramento State (Oct 20)
Yards Per Rush 9.2 at Sacramento State (Oct 20)
TD Rushes 5 at Northern Colorado (Sep 29)
at Sacramento State (Oct 20)
Pass attempts38 vs Idaho State (Sep 22)
Pass completions19 vs Miss. Valley State (Aug 30)
vs Idaho State (Sep 22)
Yards Passing 254 vs Montana (Oct 13)
Yards Per Pass10.2 vs Montana (Oct 13)
TD Passes 4 vs Montana (Oct 13)
Total Plays81 at Idaho (Nov 03)
Total Offense 614 at Sacramento State (Oct 20)
Yards Per Play 8.9 at Sacramento State (Oct 20)
Points vs Montana (Oct 13)
at Sacramento State (Oct 20)
Sacks By 7 vs Miss. Valley State (Aug 30)
First Downs29 vs Miss. Valley State (Aug 30)
Penalties10 at Sam Houston State (Sep 15)
Penalty Yards95 at Northern Colorado (Sep 29)
Turnovers 3 vs Idaho State (Sep 22)
at Sacramento State (Oct 20)
Interceptions By 2 at Washington (Sep 8)
Punts at Washington (Sep 8)
Punting Avg45.0 vs Portland State (Nov 10)
Long Punt66 vs Portland State (Nov 10)
Punts inside 20 4 at Northern Colorado (Sep 29)
Long Punt Return 17 vs Miss. Valley State (Aug 30)
at Northern Arizona (Nov 17)

OPPONENT INDIVIDUAL HIGHS

OPPONENT INDIV	IDUAL	L HIGHS
Rushes	28	DAVIS, Josh, vs Weber State (Oct 27)
Yards Rushing	145	DOTSON, Elijah, at Sacramento State (Oct 20)
		Jackson, Kyran, at Sam Houston State (Sep 15)
Long Rush	59	SULSER, Gabe, vs Montana (Oct 13)
Pass attempts	48	PETRINO, Mason, at Idaho (Nov 03)
Pass completions	27	CONSTANTINE, J., vs Weber State (Oct 27)
		PETRINO, Mason, at Idaho (Nov 03)
Yards Passing	318	CONSTANTINE, J., vs Weber State (Oct 27)
TD Passes	3	CONSTANTINE, J., vs Weber State (Oct 27)
Long Pass	69	CONSTANTINE, J., vs Weber State (Oct 27)
		COTTON, Jeff, at Idaho (Nov 03)
Yards Receiving	151	DEAN, Michael, vs Idaho State (Sep 22)
		Jones, Ty, at Washington (Sep 8)
		AKEM, Samuel, vs Montana (Oct 13)
		DENBY, Darryl, vs Weber State (Oct 27)
Long Reception	69	DENBY, Darryl, vs Weber State (Oct 27)
Field Goals	4	SHEIDOW, C., vs Idaho State (Sep 22)
Long Field Goal	44	SHEIDOW, C., vs Idaho State (Sep 22)
Punts	8	Root,C., at Northern Colorado (Sep 29)
		ARNSON, DJ, at Northern Arizona (Nov 17)
Punting Avg	47.0	Porter, Race, at Washington (Sep 8)
		Porter, Race, at Washington (Sep 8)
Punts inside 20	5	LLOYD, Doug, vs Weber State (Oct 27)
,		LOUIE-McGEE, J., vs Montana (Oct 13)
•		Chambers, Booker, vs Miss. Valley State (Aug 30)
Tackles	16	BARNES,Houston, vs Portland State (Nov 10)
		Rapp, Taylor, at Washington (Sep 8)
		AKANNO, Charles, at Idaho (Nov 03)
		HENDERSON, DJ, at Idaho (Nov 03)
		ROSS,Larry, vs Portland State (Nov 10)
		TO'O, Hamilton, at Northern Arizona (Nov 17)
		ANDREWS, Aaron, at Northern Arizona (Nov 17)
		AKANNO, Charles, at Idaho (Nov 03)
		HENDERSON, DJ, at Idaho (Nov 03)
Interceptions	1	11 times

OPPONENT TEAM GAME HIGHS

Rushes48 at Sacramento State (Oct 20)	
Yards Rushing 283 vs Idaho State (Sep 22)	
Yards Per Rush 6.2 vs Idaho State (Sep 22)	
TD Rushes 3 at Washington (Sep 8)	
Pass attempts48 at Idaho (Nov 03)	
Pass completions31 at Washington (Sep 8)	
Yards Passing 437 at Washington (Sep 8)	
Yards Per Pass10.1 vs Idaho State (Sep 22)	
TD Passes 3 at Washington (Sep 8)	
vs Weber State (Oct 27)	
Total Plays79 at Washington (Sep 8)	
vs Weber State (Oct 27)	
Total Offense 632 at Washington (Sep 8)	
Yards Per Play 8.0 at Washington (Sep 8)	
Points45 at Washington (Sep 8)	
Sacks By 6 at Northern Arizona (Nov 17)	
First Downs vs Idaho State (Sep 22)	
Penalties 10 vs Miss. Valley State (Aug 30)	
Penalty Yards 100 vs Weber State (Oct 27)	
Turnovers 4 vs Montana (Oct 13)	
Interceptions By 2 vs Idaho State (Sep 22)	
vs Montana (Oct 13)	
at Northern Arizona (Nov 17)	
Punts 8 at Northern Colorado (Sep 29)	
at Idaho (Nov 03)	
at Northern Arizona (Nov 17)	
Punting Avg47.0 at Washington (Sep 8)	
Long Punt	
Punts inside 20 5 vs Weber State (Oct 27)	
Long Punt Return 7 vs Montana (Oct 13)	



MISSISSIPPI VALLEY ST

NORTH DAKOTA

7

Aug., 30, 2018 • Alerus Center (Grand Forks, N.D.)

35

Stout defense leads Fighting Hawks in season opener

GRAND FORKS, N.D. -- The University of North Dakota football team used a dominant second half on the defensive side of the ball to roll past Mississippi Valley State, 35-7, on Thursday night at the Alerus Center.

The Fighting Hawks (1-0), who were opening the season at home for the first time since 2013, collected seven sacks, forced two turnovers, and held the Delta Devils (0-1) to -27 yards on the ground in the resounding victory.

UND wasn't too shabby on offense either, posting 518 yards of total yards. The dynamic duo of Brady Oliveira and John Santiago each went over the 100-yard plateau with Oliveira posting a game-high 108 yards and Santiago close behind with 101. James Johannesson added 32 yards and a touchdown on six carries while quarterback Nate Ketteringham carried for 25 yards and plunged in from two yards out for a rushing TD.

The junior added 225 yards and three touchdowns through the air, completing 19 passes on just 30 attempts. Ketteringham's perfect 40-yard strike to Travis Toivonen capped off the opening drive of the game and gave the Fighting Hawks the lead for good.

Mason Bennett led the defense with a pair of sacks and three tackles for loss while Austin Cieslak registered 1.5 sacks. Tank Harris made arguably the biggest play on defense for UND, stripping the Delta Devil ballcarrier at the goal line to keep the Fighting Hawks up 14-0 in the first quarter.

The hosts were clicking on third down throughout the contest, converting 10 of 16 and were successful on their only fourth down attempt of the game.

On the game's opening drive UND set the tone with a good mix of run and pass, needing only six plays to march 65 yards. Ketteringham found Izzy Adeoti for 16 yards down the sideline and Santiago broke off a 11-yard scamper to quickly put the Fighting Hawks in opponent territory. On a 3rd and 11, Ketteringham found a cutting Toivonen over the middle of field where the junior broke free of the tackle and trotted in from 40-yards out to put UND on the board early.

After a missed field goal by the Delta Devils, UND turned to the ground-and-pound as Johannesson and Oliveira led the Hawks down the field with runs of eight, 11, 21, and nine before Ketteringham called his own number on a two-yard QB sneak to give the Hawks a 14-0 advantage.

MVSU looked to climb back into the game after Booker Chambers broke off a 79-yard kick return to quickly start with the ball inside the red zone before an 18-yard completion put the Delta Devils on the UND 4. After a two-yard rush, Harris stripped Robinson of the ball and Andre Steiger recovered just in front of the goal line to flip momentum and keep the visitors off the board.

Following back-to-back punts to open the second quarter, UND started driving again when Ketteringham found Noah Wanzek with a 44-yard strike followed by an 11-yard pass to Luke Fiedler on a 3rd and 9 to keep the drive moving. The Hawks polished off the drive with seven again with Ketteringham throwing a back-should fade to true freshman Garett Maag in the corner of the end zone for his first-career TD catch and Ketteringham's third TD of the opening half.

				MVSU	U	ND		
	Score			7		35		
	FIRS	DOWNS		16		29		
		IES-YARDS		2627	50-2			
		ING YDS (N		263		225		
		s Att-Comp-		39-22-0	30-1			
			PLAYS-YAR		80-5			
		le Returns-Y		0-0		0-0		
		Returns-Yard f Returns-Ya		0-0 5-144		-28 -44		
		eption Retur		0-0		0-0		
		(Number-A		7-36.0	2-2			
		les-Lost	9)	2-2		1-1		
		ies-Yards		10-84		-76		
		ssion Time		26:25	33	:35		
		Down Conve		7 of 17	10 of			
		n-Down Conv		1 of 2		of 1		
	Red-Z	one Scores-	Chances	0-2		4-6		
liss. Valley St	ate			North Dakota				
tushina	No. Gain Lo:	ss Net TD	Lg Avg	Rushing	No. Ga	in Los	s Net	TD Lg Av
hambers,Booker	1 11	0 11 0		Brady Oliveira	14 1	08 (0 21 7
ohnson,Caleb	3 11	0 11 0		John Santiago		01 10		0 13 5
lobinson,Isaiah	7 15	6 9 0	7 1.3	James Johannesson		32 (1 8 5
mith,JohnDerri	3 7	0 7 0	5 2.3	Nate Ketteringham	6	25 (25	1 9 4
assing	C-A-I	Yds TD Lo	ng Sack	Passing	C-A	-I Y	ds TD	Long Sac
owler,Chris	22-39-0	263 1	29 7	Nate Ketteringham	19-30)-0 2	225 3	44
Receiving	No. Yards	TD Lone		Receiving	No.	Yards	TD L	ong.
cIntosh,Steven	7 103	0 2		Noah Wanzek	4	64	0	44
razier,Demarcu	4 65	1 2	9	Travis Toivonen	4	57	1	40
lundley,Tyron	3 39	0 1		Luke Fiedler	4	37	1	16
1cElfresh,Quinn	3 32	0 1	В	Izzy Adeoti	3	40	0	18
unting	No. Yds	Avg Long	In20 TB	Punting	No.	Yds A	vg Loi	ng In20
lead,Justin	7 252	36.0 40	2 0	Cade Peterson	2	51 2	5.5	26 1
	No. Yards	TD Long	Ł	Punt Returns	No. '			.ong
Punt Returns	NO. Talus			John Santiago	2	28	0	17
Punt Returns	No. Talus					/ardc	TD L	.ong
	No. Yards	TD Long	3	Kick Returns	No. Y	alus	0	29
Cick Returns Chambers,Booker	No. Yards 3 121	0 79	9	John Santiago	1	29		
Cick Returns Chambers, Booker	No. Yards		9				0	15
Cick Returns Chambers,Booker Sims,Morgan	No. Yards 3 121 1 11 UA-A Tota	0 79 0 13 I Sacks	TFL	John Santiago Evan Holm Tackles	1 1 UA-A	29 15 Total	0 Sack	15 s TFL
Cick Returns Chambers,Booker Sims,Morgan Fackles Thompkins,Tracy	No. Yards 3 121 1 11 UA-A Tota 4-9 13	0 79 0 13 1 Sacks 3 0.0	TFL 1.5	John Santiago Evan Holm Tackles Noah Larson	1 1 UA-A 5-2	29 15 Total 7	Sacks	15 S TFL 0 0.0
Cick Returns Chambers, Booker Sims, Morgan Fackles Thompkins, Tracy Staten, Scipio	No. Yards 3 121 1 11 UA-A Tota 4-9 13 4-6 10	0 79 0 11 I Sacks 3 0.0 0 0.0	TFL 1.5 0.5	John Santiago Evan Holm Tackles Noah Larson Deion Harris	1 1 UA-A 5-2 4-1	29 15 Total 7 5	0 Sacks 0.0 0.0	15 S TFL 0 0.0 0 1.0
Cick Returns Chambers, Booker Sims, Morgan Fackles Staten, Scipio Balley, Jemaurri	No. Yards 1 121 1 11 UA-A Tota 4-9 13 4-6 10 4-6 10	0 79 0 11 Sacks 3 0.0 0 0.0 0 0.0	TFL 1.5 0.5 0.0	John Santiago Evan Holm Tackles Noah Larson Deion Harris Jaxson Turner	1 1 UA-A 5-2	29 15 Total 7	0.0 0.0 0.0	15 s TFL 0 0.0 0 1.0 0 1.0
Gick Returns hambers,Booker sims,Morgan rackles hompkins,Tracy staten,Scipio sailey,Jemaurri shaw,Jamenta	No. Yards 3 121 1 11 UA-A Tota 4-9 13 4-6 10 4-6 10 3-2 5	0 79 0 11 Sacks 3 0.0 0 0.0 0 0.0	TFL 1.5 0.5	John Santiago Evan Holm Tackles Noah Larson Deion Harris	1 1 UA-A 5-2 4-1 1-4	29 15 Total 7 5 5	0 Sacks 0.0 0.0	15 s TFL 0 0.0 0 1.0 0 1.0 0 0.0
Cick Returns Chambers, Booker Sims, Morgan Fackles Thompkins, Tracy Staten, Scipio Bailey, Jemaurri Shaw, Jamenta Qtr Time	No. Yards 3 121 1 11 UA-A Tota 4-9 13 4-6 10 3-2 5 Scoring Play	0 79 0 1: I Sacks 3 0.0 0 0.0 0 0.0 0 0.0	TFL 1.5 0.5 0.0 0.0	John Santiago Evan Holm Tackles Noah Larson Deion Harris Jaxson Turner Tanner Palmborg	1 1 5-2 4-1 1-4 4-0	29 15 Total 7 5 5	0.0 0.0 0.0	15 S TFL 0 0.0 0 1.0 0 1.0 0 0.0 V-H
Kick Returns Chambers, Booker Sims, Morgan Fackles Thompkins, Tracy Staten, Scipio Salley, Jemaurri Shaw, Jamenta Qtr Time 1st 12:01	No. Yards 3 121 1 11 UA-A Tota 4-9 13 4-6 10 4-6 10 3-2 5 Scoring Play UND - Travis Toivoi	0 79 0 1: I Sacks 3 0.0 0 0.0 0 0.0 0 0.0 0 0.0	TFL 1.5 0.5 0.0 0.0	John Santiago Evan Holm Tackles Noah Larson Deion Harris Jaxson Turner Tanner Palmborg	1 1 5-2 4-1 1-4 4-0	29 15 Total 7 5 5	0.0 0.0 0.0	15 s TFL 0 0.0 0 1.0 0 1.0 0 0.0 v-H 0 - 7
Kick Returns Chambers, Bookers Sims, Morgan Fackles Thompkins, Tracy Staten, Scipio Sailey, Jemaurri Shaw, Jamenta Qtr Time 12:01 20:24	No. Yards 3 121 1 11 UA-A Tota 4-9 13 4-6 10 4-6 10 3-2 5 Scoring Play UND - Travis Toivo UND - Nate Ke	0 79 0 11 1 Sacks 3 0.0 0 0.0 0 0.0 0 0.0 6 0.0	TFL 1.5 0.5 0.0 0.0	John Santiago Evan Holm Tackles Noah Larson Deion Harris Jaxson Turner Tanner Palmborg ham (Brady Leach kick), 6-65 ddy Leach kick), 8-80	1 1 5-2 4-1 1-4 4-0	29 15 Total 7 5 5	0.0 0.0 0.0	15 s TFL 0 0.0 0 1.0 0 1.0 0 0.0 V-H 0 - 7 0 - 14
1st 12:01	No. Yards 3 121 1 11 1 1 1 1 1 1	0 79 0 1: I Sacks B 0.0 0.0 0.0 0.0 0.0 0.0 0.0 0.0 0.0 0.	TFL 1.5 0.5 0.0 0.0 om Nate Kettering 2 yd run (Bra tate Ketteringham	John Santiago Evan Holm Tackles Noah Larson Deion Harris Jaxson Turner Tanner Palmborg	1 1 5-2 4-1 1-4 4-0	29 15 Total 7 5 5	0.0 0.0 0.0	15 S TFL 0 0.0 0 1.0 0 0.0 V-H 0 - 7 0 - 14 0 - 21
Cick Returns Chambers, Booker Sims, Morgan Fackles Thompkins, Tracy Staten, Scipio Ballev, Jermaurri Shaw, Jermaurri Shaw, Jermaurri Color Time 1st 12:01 02:24 2nd 03:55 01:37 3rd 08:45	No. Yards 3 121 1 11 UA-A Tota 4-9 13 4-6 10 4-6 10 3-2 5 Scoring Play UND - Travis Towo UND - Nate Ke UND - Grett Maag MYSU - Frazier, De MYSU - Like Fiedler	0 79 0 1: 1 Sacks 3 0.0 0 0.0 0 0.0 5 0.0 6 0.0 9 yd pass from h marcu 29 yd pass 16 yd pass from h	TFL 1.5 0.5 0.0 0.0 0.0 0m Nate Kettering	John Santiago Evan Holm Tackles Noah Larson Delon Harris Jaxson Turner Tanner Palmborg Jamm (Brady Leach kick), 6-65 ddy Leach kick), 8-80 (Brady Leach kick), 8-80 (Brady Leach kick), 8-80 (Brady Leach kick), 8-80	1 1 1 5-2 4-1 1-4 4-0 2:59 3:35 5 0:2:18	29 15 Total 7 5 5	0.0 0.0 0.0	15 s TFL 0 0.0 0 1.0 0 0.0 V-H 0 - 7 0 - 14 0 - 21 7 - 21 7 - 28
Gick Returns Chambers, Booker Sims, Morgan Fackles Thompkins, Tracy Staten, Scipio Salley, Jemaurri Shaw, Jamenta Qtr Time 1st 12:01 02:24 2nd 03:55 01:37	No. Yards 3 121 1 11 UA-A Tota 4-9 13 4-6 10 4-6 10 3-2 5 Scoring Play UND - Travis Towo UND - Nate Ke UND - Grett Maag MYSU - Frazier, De MYSU - Like Fiedler	0 79 0 1: 1 Sacks 3 0.0 0 0.0 0 0.0 5 0.0 6 0.0 9 yd pass from h marcu 29 yd pass 16 yd pass from h	TFL 1.5 0.5 0.0 0.0 0.0 0m Nate Kettering	John Santiago Evan Holm Tackles Noah Larson Delon Harris Jaxson Turner Tanner Palmborg tham (Brady Leach kick), 6-65 dy Leach kick), 8-80 (Brady Leach kick), 12-916; (Bragule Ruben kick), 8-70	1 1 1 5-2 4-1 1-4 4-0 2:59 3:35 5 0:2:18	29 15 Total 7 5 5	0.0 0.0 0.0	15 s TFL 0 0.0 0 1.0 0 0.0 V-H 0 - 7 0 - 14 0 - 21 7 - 21 7 - 28
Cick Returns Chambers, Booker Sims, Morgan Fackles Thompkins, Tracy Staten, Scipio Ballev, Jermaurri Shaw, Jermaurri Shaw, Jermaurri Color Time 1st 12:01 02:24 2nd 03:55 01:37 3rd 08:45	No. Yards 3 121 1 11 UA-A Tota 4-9 13 4-6 10 4-6 10 3-2 5 Scoring Play UND - Travis Towo UND - Nate Ke UND - Grett Maag MYSU - Frazier, De MYSU - Like Fiedler	0 79 0 1: 1 Sacks 3 0.0 0 0.0 0 0.0 5 0.0 6 0.0 9 yd pass from h marcu 29 yd pass 16 yd pass from h	TFL 1.5 0.5 0.0 0.0 0.0 0m Nate Kettering	John Santiago Evan Holm Tackles Noah Larson Delon Harris Jaxson Turner Tanner Palmborg Jamm (Brady Leach kick), 6-65 ddy Leach kick), 8-80 (Brady Leach kick), 8-80 (Brady Leach kick), 8-80 (Brady Leach kick), 8-80	1 1 1 5-2 4-1 1-4 4-0 2:59 3:35 5 0:2:18	29 15 Total 7 5 5	0.0 0.0 0.0	15 s TFL 0 0.0 0 1.0 0 1.0 0 0.0 V-H 0 - 7 0 - 14 0 - 21 7 - 21

Mississippi Valley State answered with touchdown drive of its own to send UND into the locker room with a 21-7 advantage.

UND's defense cranked up the pressure as the second half began, forcing a three-and-out with back-to-back sacks from Darnell Rodgers and Bennett before Jacob Odom laid a huge hit on an attempted screen pass to force another Delta Devil punt.

Santiago showed off his explosiveness in the return game when the FCS All-American busted out a 17-yard return to put UND on the MVSU 35 yard line. After the senior took a carry for 13 yards, Ketteringham again found Fiedler on a 16-yard slant in the back of the endzone for a 28-7 lead after three quarters.

The Fighting Hawks added a final score in the fourth when Johannesson found paydirt from seven yards out to polish off a 35-7 victory.

North Dakota returns to action next Saturday with a trip to FBS Washington in Seattle. The Huskies are currently ranked No. 6 in the AP Poll and battle Auburn this Saturday in a neutral-site showdown.



NORTH DAKOTA

3

Sept. 8, 2018 • Husky Stadium (Seattle, Wash.)

WASHINGTON **45**

Fighting Hawks hang tough against No. 9 Washington

SEATTLE -- Visiting North Dakota stood tall among the ninth-ranked Washington Huskies and their 68,093 fans at Husky Stadium, dropping a 45-3 decision Saturday afternoon.

The Fighting Hawks were electric through three quarters on the defensive side of the ball, collecting a pair of interceptions and forcing five punts. UND did not allow Washington to convert a first down to begin the second half until its final drive of the quarter.

"We knew it was going to be a really tough challenge," said UND head coach Bubba Schweigert. "We were going to have to earn everything we got today and I thought going into halftime we played decent football with the exception of the one turnover and a couple of big plays on defense."

John Santiago showed off his entire skill set for the visitors, rushing for a game-high 139 yards on just 18 carries. The senior back had a 69-yard scamper in the third quarter that lead to a scoring drive for the Hawks.

"When we got down in there [red zone] after John's big run, we were looking for seven," said Schweigert. "As the game moved on, we just needed to stay on the field offensively. We had a lot of plays defensively against a real physical front that eventually wore us down."

In the second quarter, after the defense snuffed out back-to-back plays on 3rd and 4th-and-1, Santiago got into a groove. The senior scampered for a 10-yard gain on 3rd and long, then collected 14 more yards combined on his next three rushes as North Dakota worked its way across midfield and into Washington territory.

UND was forced to punt, however, and the drive stalled, allowing Washington to regain possession. The Huskies then drove 87 yards on nine plays for a 17-0 advantage.

Santiago then showed off his skills in other areas with a 25-yard kickoff return setting up a nifty 17-yard reception that saw him juke a few Huskies and leap another. Again, though, the drive stalled just past midfield as UND's fourth-down attempt came up inches shy.

After the teams traded punts, Hayden Galvin intercepted Jake Browning with under two minutes to go, giving the Fighting Hawks an opportunity at a final push before halftime.

Nate Ketteringham then completed five straight passes and then Santiago moved a pile 11 yards on the ground for a first down at the 26. In that stretch, Ketteringham found Noah Wanzek for six and then 11 yards, followed by a three and four-yard completions to Travis Toivonen to setup a big 3rd-and-3 at the Washington 39 with 42 seconds to go in the stanza. Toivonen moved the chains on a three-yard catch with Santiago's run getting it down to the 26. Brady Leach's 43-yard field goal attempt was short and the teams went into the halftime locker room with the home team up, 17-0.

In the second half, North Dakota forced a pair of punts before putting together its first scoring drive. On 3rd-and-6 from the UND 14, Santiago found a seam up the middle and raced 69 yards to the Washington 14. Santiago then followed that with another 10-yard scamper as North Dakota knocked on the doorstep. Brady Leach converted from 20 yards out for his first collegiate field goal and the Fighting Hawks were on the board, 17-3.

North Dakota vs Washington	ntistics (Final) n (09/08/18 a	
	UND	WASH
Score	3	45
FIRST DOWNS	13	25
RUSHES-YARDS (NET)	33-182	34-195
PASSING YDS (NET)	119	437
Passes Att-Comp-Int	33-17-0	45-31-2
TOTAL OFFENSE PLAYS-YAR		79-632
Fumble Returns-Yards	0-0	0-0
Punt Returns-Yards Kickoff Returns-Yards	1-4	2-0 2-48
Interception Returns-Yards	5-100 2-16	0-0
Punts (Number-Avg)	11-35.5	4-47.0
Fumbles-Lost	1-1	0-0
Penalties-Yards	0-0	5-45
Possession Time	28:57	31:03
Third-Down Conversions	3 of 15	8 of 15
Fourth-Down Conversions	0 of 1	0 of 1
Red-Zone Scores-Chances	1-1	5-6
North Dakota	Washington	
Rushing No. Gain Loss Net TD Lg Avg	Rushing	No. Gain Loss Net TD Lg Avg
John Santiago 18 141 2 139 0 69 7.7	Gaskin, Myles	15 56 3 53 1 24 3.5
Nate Ketteringham 7 36 12 24 0 28 3.4	Pleasant, K.	5 48 1 47 1 23 9.4
Brady Oliveira 3 10 0 10 0 4 3.3	Ahmed, Salvon	4 47 3 44 0 34 11.0
James Johannesson 4 9 0 9 0 6 2.2	McGrew, Sean	3 24 1 23 1 23 7.7
Passing C-A-I Yds TD Long Sack Nate Ketteringham 16-30-0 108 0 18 2	Passing	23-37-2 313 2 57 0
Nate Ketteringham 16-30-0 108 0 18 2 Andrew 7immerman 1-2-0 11 0 11 0	Browning, Jake Haener, Jake	23-37-2 313 2 57 0 7-7-0 110 1 43 0
Aldrew Zillinerman 1-2-0 11 0 11 0	Haerier, Jake	7-7-0 110 1 43 0
Receiving No. Yards TD Long	Receiving	No. Yards TD Long
Travis Toivonen 5 14 0 4	Fuller, Aaron	6 74 0 25
Noah Wanzek 3 23 0 11	Ahmed, Salvon	5 39 0 16
Izzy Adeoti 2 19 0 18	Ahmed, Salvon Jones, Ty	5 39 0 16 4 76 2 43
	Ahmed, Salvon	5 39 0 16
Izzy Adeoti 2 19 0 18 James Johannesson 2 8 0 4	Ahmed, Salvon Jones, Ty McClatcher, C.	5 39 0 16 4 76 2 43 4 72 0 36
Izzy Adeoti 2 19 0 18	Ahmed, Salvon Jones, Ty	5 39 0 16 4 76 2 43
Izzy Adeoti	Ahmed, Salvon Jones, Ty McClatcher, C. Punting	5 39 0 16 4 76 2 43 4 72 0 36 No. Yds Avg Long In20 TB
Izzy Adeoti 2 19 0 18	Ahmed, Salvon Jones, Ty McClatcher, C. Punting	5 39 0 16 4 76 2 43 4 72 0 36 No. Yds Avg Long In20 TB
Izzy Adecti 2 19 0 18 James Johannesson 2 8 0 4 Punting No. Yds Avg Long In20 TB Warren Taylor 6 211 35.2 42 2 0 Cade Peterson 5 179 35.8 49 1 1	Ahmed, Salvon Jones, Ty McClatcher, C. Punting Porter, Race	5 39 0 16 4 76 2 43 4 72 0 36 No. Yds Avg Long In20 TB 4 188 47.0 63 3 1
Izzy Adeoti James Johannesson 2 19 0 18 Jerus James Johannesson 2 8 0 4 7 10 7 10<	Ahmed, Salvon Jones, Ty McClatcher, C. Punting Porter, Race Punt Returns Fuller, Aaron	5 39 0 16 4 76 2 43 4 72 0 36 No. Yds Avg Long In20 TB 4 188 47.0 63 3 1 No. Yards TD Long 2 0 0 0
Izzy Adeoti 2 19 0 18 Jeans Jeans Jeans Jeans Jeans Jeans Jeans Jeans Long Inc TB Punting No. Yas Avg Long Inc 0 TB VB	Ahmed, Salvon Jones, Ty McClatcher, C. Punting Porter, Race	5 39 0 16 4 76 2 43 4 72 0 36 No. Yds Avg Long In20 TB 4 188 47.0 63 3 1 No. Yards TD Long 2 0 0 0 No. Yards TD Long 1 31 0 31
Izzy Adeoti 2 19 0 18 James Johannesson 2 8 0 4 Punting No. Yds Avg Long In20 TB Warren Taylor 6 211 35.2 42 2 0 Cade Peterson 5 179 35.8 49 1 1 Punt Returns No. Yards TD Long Kick Returns No. Yards TD Long	Ahmed, Salvon Jones, Ty McClatcher, C. Punting Porter, Race Punt Returns Fuller, Aaron Kick Returns	5 39 0 16 4 76 2 43 4 72 0 36 No. Yds Avy Long In20 TB 4 188 47.0 63 3 1 No. Yards TD Long 2 0 0 0
1zzy Adeoti 2 19 0 18	Ahmed, Salvon Jones, Ty McClatcher, C. Punting Porter, Race Punt Returns Fuller, Aaron Kick Returns Ahmed, Salvon Gaskin, Myles Tackles	S
Izzy Adeoti James Johannesson 2 19 0 18 James Johannesson 2 8 0 4 Punting No. Yds Avg Long In20 TB Warren Taylor 6 211 35.2 42 2 0 Cade Peterson 5 179 35.8 49 1 1 Punt Returns No. Yards TD Long Long John Santiago 7 100 7 4 0 4 Kick Returns No. Yards TD Long 1 1 John Santiago 5 100 0 36 5 1 Tackles UAA Total Sacks TFL TR Tykeise Johnson 4-2 6 0.0 1.0	Ahmed, Salvon Jones, Ty McClatcher, C. Punting Porter, Race Punt Returns Fuller, Aaron Kick Returns Ahmed, Salvon Gaskin, Myles Tackles Burr-Kirven,Ben	5 39 0 16 4 76 2 43 4 72 0 36 No. Yds Avy Long In20 TB 4 188 47.0 63 3 1 No. Yards TD Long 2 0 0 0 No. Yards TD Long 1 31 0 31 1 17 0 17 UA-A Total Sack TFL 4-5 9 0.0 0.0
1zzy Adeoti 2 19 0 18	Ahmed, Salvon Jones, Ty McClatcher, C. Punting Porter, Race Punt Returns Fuller, Aaron Kick Returns Ahmed, Salvon Gaskin, Myles Tackles Burr-Kirven,Ben Murphy, Byron	S
1zzy Adeoti 2 19 0 18	Ahmed, Salvon Jones, Ty McClatcher, C. Punting Porter, Race Punt Returns Fuller, Aaron Kick Returns Ahmed, Salvon Gaskin, Myles Tackles Burr-Kirven, Ben Murphy, Byron Bartlett, Tevis	S S S S S
1zzy Adeoti 2 19 0 18	Ahmed, Salvon Jones, Ty McClatcher, C. Punting Porter, Race Punt Returns Fuller, Aaron Kick Returns Ahmed, Salvon Gaskin, Myles Tackles Burr-Kirven,Ben Murphy, Byron	S
Izzy Adeoti James Johannesson 2 19 0 18 Jumes Johannesson 7 8 Vol. 10 4 2 0 4 2 0 4 2 0 0 10	Ahmed, Salvon Jones, Ty McClatcher, C. Punting Porter, Race Punt Returns Fuller, Aaron Kick Returns Ahmed, Salvon Gaskin, Myles Tackles Burr-Kirven, Ben Murphy, Byron Bartlett, Tevis	S
1zzy Adeoti	Ahmed, Salvon Jones, Ty McClatcher, C. Punting Porter, Race Punt Returns Fuller, Aaron Kick Returns Ahmed, Salvon Gaskin, Myles Tackles Burr-Kirven,Ben Murphy, Byron Bartlett, Tevis Bryant, Myles	S S S S S
1zzy Adeoti	Ahmed, Salvon Jones, Ty McClatcher, C. Punting Porter, Race Punt Returns Fuller, Aaron Kick Returns Ahmed, Salvon Gaskin, Myles Tackles Burr-Kirven,Ben Murphy, Byron Bartlett, Tewis Bryant, Myles may, Peyfon kick), 6-23 3:01	S
No. Yards No. Yards	Ahmed, Salvon Jones, Ty McClatcher, C. Punting Porter, Race Punt Returns Fuller, Aaron Kick Returns Ahmed, Salvon Gaskin, Myles Tackles Burr-Kirven, Ben Murphy, Byron Bartlett, Tewis Bryant, Myles any, Peyton kick), 6-23 301 7-68 2:33 Peyton kick), 9-87	5 39 0 16 4 76 2 43 4 72 0 36 No. Yds Avy Long In20 TB 4 188 47.0 63 3 1 No. Yards TD Long 2 0 0 0 No. Yards TD Long 1 31 0 31 1 17 0 17 UA-A Total Sacks TFL 4.5 9 0.0 0.0 4.1 5 0.0 0.0 4.1 5 0.0 0.0 3.2 5 0.0 0.0
No. Yes Yes	Ahmed, Salvon Jones, Ty McClatcher, C. Punting Porter, Race Punt Returns Fuller, Aaron Kick Returns Ahmed, Salvon Gaskin, Myles Tackles Burr-Kirven,Ben Murphy, Byron Bartlett, Tevis Bryant, Myles 7-68 2:33 Peyton kick), 6-23 3:01 7-68 2:33 Peyton kick), 9-87 37 3:27	S
1zzy Adeoti 2 19 0 18	Ahmed, Salvon Jones, Ty McClatcher, C. Punting Porter, Race Punt Returns Fuller, Aaron Kick Returns Ahmed, Salvon Gaskin, Myles Tackles Burr-Kirven, Ben Murphy, Byron Bartleitt, Tevis Bryant, Myles nry, Peylon kick), 6-23-301 7-68-2:33 7-68-2:33 7-82-7 87-3:27 87-3:27 87-3:27 88-88-88-88-88-88-88-88-88-88-88-88-88-	5 39 0 16 4 76 2 43 4 72 0 36 No. Yds Avy Long In20 TB 4 188 47.0 63 3 1 No. Yards TD Long 2 0 0 0 No. Yards TD Long 1 31 0 31 1 17 0 31 UA-A Total Sacks TFL 4.5 9 0.0 0.0 4.1 5 0.0 0.0 4.1 5 0.0 0.0 3.2 5 0.0 0.0
No. Yes Yes	Ahmed, Salvon Jones, Ty McClatcher, C. Punting Porter, Race Punt Returns Fuller, Aaron Kick Returns Ahmed, Salvon Gaskin, Myles Tackles Burr-Kirven, Ben Murphy, Byron Bartlett, Tevis Bryant, Myles 7-68 2:33 Peyton kick), 6-23 3:01 7-68 2:37 3-27 -lenry, Peyfon kick), 9-48 2-29 -lenry, Peyfon kick), 9-48 2-29 -lenry, Peyfon kick), 6-88	5 39 0 16 4 76 2 43 4 72 0 36 No. Yds Avy Long In20 TB 4 188 47.0 63 3 1 No. Yards TD Long 2 0 0 0 No. Yards TD Long 1 31 0 31 1 17 0 17 UA-A Total Sacks TFL 4-5 9 0.0 0.0 4-1 5 0.0 0.0 4-1 5 0.0 0.0 3-2 5 0.0 0.0 2:54
1zzy Adecti	Ahmed, Salvon Jones, Ty McClatcher, C. Punting Porter, Race Punt Returns Fuller, Aaron Kick Returns Ahmed, Salvon Gaskin, Myles Tackles Burr-Kirven, Ben Murphy, Byron Bartlett, Tevis Byrant, Myles Total Salvon Total Salvo	5 39 0 16 4 76 2 43 4 72 0 36 No. Yds Avy Long In20 TB 4 188 47.0 63 3 1 No. Yards TD Long 2 0 0 0 No. Yards TD Long 1 31 0 31 1 17 0 11 UAA TOTAL SACKS TFL 4.5 9 0.0 0.0 4.1 5 0.0 0.0 4.1 5 0.0 0.0 3.2 5 0.0 0.0
1277 Adeoti	Ahmed, Salvon Jones, Ty McClatcher, C. Punting Porter, Race Punt Returns Fuller, Aaron Kick Returns Ahmed, Salvon Gaskin, Myles Tackles Burr-Kirven, Ben Murphy, Byron Bartlett, Tevis Byrant, Myles Total Salvon Total Salvo	5 39 0 16 4 76 2 43 4 72 0 36 No. Yds Avy Long In20 TB 4 188 47.0 63 3 1 No. Yards TD Long 2 0 0 0 No. Yards TD Long 1 31 0 31 1 17 0 11 UAA TOTAL SECKS TFL 4-5 9 0.0 0.0 4-1 5 0.0 0.0 3-2 5 0.0 0.0 VH 1 5 0.0 0.0 2:54
1zzy Adeoti	Ahmed, Salvon Jones, Ty McClatcher, C. Punting Porter, Race Punt Returns Fuller, Aaron Kick Returns Ahmed, Salvon Gaskin, Myles Tackles Burr-Kirven, Ben Murphy, Byron Bartlett, Tevis Byrant, Myles Total Salvon Total Salvo	5 39 0 16 4 76 2 43 4 72 0 36 No. Yds Avy Long In20 TB 4 188 47.0 63 3 1 No. Yards TD Long 2 0 0 0 No. Yards TD Long 1 31 0 31 1 17 0 11 UAA TOTAL SACKS TFL 4.5 9 0.0 0.0 4.1 5 0.0 0.0 4.1 5 0.0 0.0 3.2 5 0.0 0.0

Washington (1-1) stormed back with a scoring drive of its own, using a 31-

yard kickoff return to fuel a nine-play, 48-yard drive that culminated in a 1-yard touchdown pass from Browning to Cade Otton for a 24-3 advantage.

Hayden Blubaugh picked off Browning later in the frame, giving UND the ball near midfield. North Dakota went three-and-out and the third quarter closed with the heavily-favored Huskies with just a three-score lead.

Washington used a three-score final quarter to pull away and hold off the upset-minded Fighting Hawks, 45-3, on Saturday afternoon.

North Dakota will play another ranked opponent next week, heading to Sam Houston State to battle the FCS' fourth-ranked team. Kickoff is set for 6:00 p.m. Central on WDAY/Z Xtra and the KX Network across the state.



NORTH DAKOTA

24

Sept. 15, 2018 • Bowers Stadium (Huntsville, Texas)

23

#4/5 SAM HOUSTON ST.

Wanzek's TD grab, stout defense lead Fighting Hawks to upset victory over No. 5 Sam Houston

HUNTSVILLE, Texas -- North Dakota rallied in the final quarter to snap host Sam Houston State's 21-game home winning streak Saturday evening, 24-23, at Bowers Stadium. Noah Wanzek's 8-yard, fourth-down touchdown catch proved to be the difference with 4:44 remaining and the Fighting Hawks defense made it stand up.

Sam Houston State (1-1) doesn't lose at home often, in fact, the Bearkats held the FCS' longest home winning streak heading into Saturday's game. The fourth-ranked 'Kats are the highest-ranked team that North Dakota has beaten in its NCAA Division I history.

UND's recipe was old school North Dakota football—run the ball, win the time of possession battle, force field goals instead of touchdowns and no huge plays. North Dakota's balanced attack offensively produced 189 yards in the air and 187 on the ground while the Hawks' defense allowed just four third-down conversions in 13 attempts.

North Dakota (2-1) took the opening kickoff 70 yards on 10 plays and chewed up 4:45 to take the early lead. The finishing touch was a 3-yard plunge into the endzone by senior Brady Oliveira, part of a combined 156 first-half rushing yards for the Fighting Hawks.

SHSU had an answer on the next drive, going 83 yards over 13 plays before a Kyran Jackson 1-yard run on fourth-and-goal. The UND defense looked poised to turn the Bearkats aside at the goalline during that drive as Jordan Canady made a stop right outside the plain then UND turned aside a handful of attempts deep before the Bearkats were finally able to get in for the score.

Austin Cieslak blocked a 49-yard field goal attempt to setup a 60-yard dirve for the Hawks in the second quarter. Brady Leach's boot from 26 was good and North Dakota reclaimed the advantage. After a quick three-and-out, UND again marched methodically down the field, rushing nine times and sprinkling in a pair of pass completions to take a 10-point lead. James Johannesson barreled his way down to the nine then bullied down to the one where Nate Ketteringham finished the job from a yard out for North Dakota's largest lead of the night.

SHSU was able to tack on a field goal before the half to make it 17-10 at the break. UND out-gained the Bearkats, 240-158 and controlled the time of possession battle, owning the ball for more than 18-and-a-half minutes.

In the third, the home team posted 13 points to jump out to a 23-17 advantage. Two of those scoring drives, though, could have easily been worse if not for big stops to force field goal attempts. With the score tied, 17-apiece, SHSU got a blocked field goal deep in UND territory, taking over at the 4-yardline but couldn't punch it in. The Bearkats settled for a 34-yard field goal then got another field goal after getting down to the UND 6 but failing to get in the endzone.

Those would prove costly for SHSU, who has qualified for the NCAA playoffs in each of the past seven seasons, including five appearances in the semifinals or later. With little over nine minutes remaining, UND set out on a 12-play, 84-yard game-winning drive.

Sophomore Izzy Adeoti had a huge 48-yard catch to flip the field position early in that possession. Ketteringham then found Wanzek on 4th-and-3 for a 4-yard gain. After Ketteringham rushed for eight yards to setup 1st-and-goal, SHSU was forced to burn a pair of timeouts on the third and fourth down plays. Wanzek sprung free in the corner of the endzone

		UND	SHSU	
	Score	24	23	
	FIRST DOWNS RUSHES-YARDS (NET)	21 45-187	21 34-99	
	PASSING YDS (NET)	189	201	
	Passes Att-Comp-Int	29-16-0	31-20-0	
	TOTAL OFFENSE PLAYS-YAR Fumble Returns-Yards	DS 74-376 0-0	65-300 0-0	
	Punt Returns-Yards	1-3	2-8	
	Kickoff Returns-Yards	4-85	5-117	
	Interception Returns-Yards	0-0	0-0	
	Punts (Number-Avg) Fumbles-Lost	3-38.7 0-0	3-37.3 0-0	
	Penalties-Yards	10-90	5-45	
	Possession Time	33:47	26:13	
	Third-Down Conversions	6 of 15	4 of 13	
	Fourth-Down Conversions Red-Zone Scores-Chances	2 of 4 4-5	1 of 2 4-4	
	rica zone scores chances			
orth Dakota	No Colo Loro Not 70 Lo Arro	Sam Houston S		
u shing hn Santiago	No. Gain Loss Net TD Lg Avg 13 60 2 58 0 22 4.5	Rushing Jackson, Kyran	No. Gain Loss Net	
ady Oliveira	13 53 0 53 1 11 4.1	Bulmer, Remus	5 29 9 20	
ite Ketteringhar nes Johannesson	n 9 54 9 45 1 16 5.0 7 43 0 43 0 13 6.1	Davis, Davion Dare, Mike	2 18 0 18 11 39 39 0	
assing ate Ketteringhar	C-A-I Yds TD Long Sack n 16-29-0 189 1 48 2	Passing Dare, Mike		D Long Sa 0 35
eceiving	No. Yards TD Long	Receiving		Long
oah Wanzek zy Adeoti	5 59 1 19 4 82 0 48	Davis, Davion Stewart, Nathan	7 71 0 5 74 0	15 35
hn Santiago	2 12 0 9	Scott, Tyler	3 31 0	12
ke Fiedler	2 11 0 6	Jackson, Kyran	3 8 0	6
unting ade Peterson	No. Yds Avg Long In20 TB 3 116 38.7 42 1 0	Punting McRobert, Matt	No. Yds Avg Lo	ong In20 48 1
unt Returns	No. Yards TD Long	Punt Returns	No. Yards TD	Long
hn Santiago	1 3 0 3	Fernandez, Mark Davis, Davion	1 11 0 1 -3 0	0
ck Returns	No. Yards TD Long	Kick Returns		Long
hn Santiago	4 85 0 28	Harris, Jaylen	5 117 0	43
oah Larson	3-6 9 0.0 0.5	Tackles	5-5 10 0	
oan Larson onnell Rodgers	3-6 9 0.0 0.5 4-3 7 0.0 0.0	Adams, Daniel Brown, Hunter		0.0 0.0 0.5
rdan Canady	5-1 6 0.0 0.0	McCollum, Trist	3-4 7 0	0.0 1.0
inner Palmborg	4-2 6 1.0 1.5	Contreras, Adri	2-5 7 0	0.0
	Scoring Play	anah kiak) 10 70 4:	4E	V-H
Qtr Time	UND - Brady Oliveira 3 yd run (Brady Le SHSU - Jackson, Kyran 1 yd run (Honsh			7 - 0 7 - 7
Otr Time 1st 10:15 05:11				10 - 7
1st 10:15 05:11 2nd 09:46	UND - Brady Leach 26 yd field goal, 12-			17 - 7
1st 10:15 05:11 2nd 09:46 03:13	UND - Nate Ketteringham 1 yd run (Bra	dy Leach kick), 9-88	3 4:32	
1st 10:15 05:11 2nd 09:46	UND - Nate Ketteringham 1 yd run (Bra SHSU - Honshtein, Tre 41 yd field goal,	dy Leach kick), 9-88 8-51 2:33		17 - 10
1st 10:15 05:11 2nd 09:46 03:13 00:40	UND - Nate Ketteringham 1 yd run (Bra	ady Leach kick), 9-88 8-51 2:33 ntein, Tre kick), 8-57		17 - 10 17 - 17 17 - 20 17 - 23

where Ketteringham fired a strike that Wanzek dove to snare while keeping his body inbounds. Brady Leach tacked on the extra-point and the upset was brewing at full boil.

The UND defense got a quick turnover on downs stopping a 4th-and-2 to just a one-yard gain and UND needed only to run out the clock. James Johannesson did the honors, rushing three times to get the first down and then Brady Oliveira had the final two carries before the victory formation signaled UND's biggest win since joining the FCS.

North Dakota had four players rush for over 40 yards with Santiago carrying 13 times for 58 yards. Oliveira added 53 yards and a score while Johanneson toted it nine times for 45 yards and a touchdown with Ketteringham pitching in 43 yards on seven carries.

Ketteringham completed 16-of-29 for 189 yards and the winning score, stretching his streak of attempts without an interception to 89 consecutive (three games).

Noah Larson led all UND tacklers with nine total tackles. Evan Holm registered four pass breakups, including several key ones in the final stages of the game.



IDAHO STATE **25**

#22 NORTH DAKOTA

Sept. 22, 2018 • Alerus Center (Grand Forks, N.D.)

21

Second half woes doom UND in 25-21 homecoming loss

GRAND FORKS, N.D.-- North Dakota, after converting on all five of its third-down attempts in the first half, was just 1-for-10 on second-half third-down tries and visiting Idaho State sneaked away with a 25-21 victory in front of 11,157 fans at the Alerus Center Saturday evening in the annual Potato Bowl and homecoming game.

The 22nd-ranked Fighting Hawks were fresh off a big road win at then-No. 5 Sam Houston State last week. The momentum from that game seemed to overflow into a first half full of fireworks in a contest that saw two different games during each 30-minute segment.

"It was kind of a tale of two halves," UND head coach Bubba Schweigert said following the loss: "I liked our team this week in practice, I thought we were focused and practiced hard. But, this will be a tough one to overcome."

The teams piled up over 1,000 yards of total offense, including 664 of those coming in the first half. ISU's Tanner Gueller hooked up with brother, Mitch, for a 64-yard scoring strike with 7:42 to play to put the Bengals up for good, 25-21.

John Santiago finished with 111 yards rushing and a score for North Dakota while Nate Ketteringham was 19-for-38 with two scores and two interceptions. Noah Wanzek caught five balls for 109 yards and a touchdown.

In the first quarter, North Dakota piled up 184 yards of total offense and converted on all five of its third-down attempts on the way to a 14-6 lead. John Santiago slipped loose of several would-be tacklers and scampered up the near sideline for 32 yards on the game's first possession. That run capped an 11-play, 81-yard drive that consumed the game's opening 5:20 as UND held the ball for nearly 11 minutes in the first stanza.

Mason Bennett sacked ISU quarterback Tanner Gueller on third-and-goal to force ISU to kick a field goal. UND then answered with another long drive, eating up 5:23 and going 83 yards on a dozen plays for a 14-3 lead. The scoring play saw Travis Toivonen carry a handful of Bengals into the endzone with him for his second touchdown of the season.

ISU responded with a field goal on the next possession and the game's first punt didn't come until the opening minutes of the second quarter.

Jordan Canady intercepted Tanner Gueller but UND's drive stalled near the ISU end zone on a fumble. Idaho State made it hurt, going 80 yards in three plays to inch within one. The Bengals would claim their first lead four minutes later as Campbell Sheidow connected on his third field goal of the half for a 16-14 score.

Evan Holm returned a kick 48 yards to setup a quick UND drive to regain control. Nate Ketteringham found Noah Wanzek behind the defense and 46 yards later he found paydirt for a 21-16 lead.

Idaho State added another field goal before the half and it was a 21-19 game at the break. The teams combined for 664 yards of total offense, but the second half would have a much different feel.

ISU broke the tie in the fourth quarter with a long touchdown score before holding UND off the board to complete the upset victory.

Quickie Statistics (Final) Idaho State vs #22 North Dakota (Sep 22, 2018 at Grand Forks, N.D.) ISU UND FIRST DOWNS RUSHES-YARDS (NET) PASSING YDS (NET) 46-283 40-245 31-16-1 77-597 Passes Att-Comp-Int TOTAL OFFENSE PLAYS-YARDS IOIAL OFENSE PLAYS-Fumble Returns-Yards Punt Returns-Yards Kickoff Returns-Yards Interception Returns-Yards Punts (Number-Avg) Fumbles-Lost Penalties-Yards Possession Time Third-Down Conversions Fourth-Down Conversions Red-Zone Scores-Chances 0-0 0-0 2-52 2-20 3-40.3 0-0 6-44 26:37 3 of 13 0 of 2 4-5 0-0 0-0 5-110 1-21 7-36.0 1-1 8-81 33:23 6 of 15 0 of 1 1-3 Idaho State North Dakota Gain Loss Net TD Lg Avg 1 30 9 121 1 23 4.8 1 15 1 114 0 50 12.7 0 70 17 53 0 23 5.3 0 0 5 -5 0 0 -2.5 114 87 37 1 15 Rushing John Santiago Net 111 87 21 15 Brady Oliveira 26 18 6 GUELLER, Tanner TEAM 10 Nate Ketteringham Passing GUELLER, Tann TD Long Sack Passing Nate Ketteri 108 27 18 GUELLER, Mitch PETERSON, Matt Travis Toivoner Garett Maag Brady Oliveira Punting Cade Peterson Yds Avg Long In20 252 36.0 40 1 Punting RYAN, Kevin Yds Avg Long In20 121 40.3 41 1 No. Yards TD **Punt Return** Kick Returns Evan Holm John Santiago No. Yards 4 95 1 15 Kick Returns YANCY, Kieran No. Yards TD Long 0 0 48 15 Tackles GRAVES, Kody Tackles Donnell Rodger Tanner Palmbo 3.0 0.0 1.0 0.5 0.0 0.0 0.0 HOLLAND TRUJILLO, Oshea MCFARLAND, C. Noah Larson Jaxson Turne 71me 09:40 07:38 02:10 00:02 08:14 04:12 Pring Play - John Santiago 32 yd run (Brady Leach kick), 11-81 5:20 - SHEIDOW, C. 44 yd field goal, 6-45 1:55 - Travs Townen 5 yd pass from Nate Ketteringham (Bady Leach kick), 12-83 523 - SHEIDOW, C. 38 yd field goal, 8-47 2:02 - MADISON, James 2 yd run (SHEIDOW, C. kick), 3-75 0:36 - SHEIDOW, C. 22 yd field goal, 7-69 2:13 - Noah Warcek 46 yd pass from Nate Ketteringham (Brady Leach kick), 2-50 0:43 - SHEIDOW, C. 22 yd field 4-31 15-31-31-31 0 - 7 3 - 7 3 - 14 6 - 14 13 - 14 16 - 14 16 - 21 19 - 21 25 - 21 ISO - STEELDOW, C. 22 yd ffeld godd, 7-69 2.13 ISU - SHETDOW, C. 22 yd ffeld godd, 11-91 2:40 ISU - GUELLER, Mitch 67 yd pass from GUELLER, Tanner (GUELLER, Tanner pass failed), 3-80 0:45



NORTH DAKOTA

38

Sept. 29, 2018 • Nottingham Field (Greeley, Colo.)

NO. COLORADO

GREELEY, Colo.- Visiting North Dakota used a methodical offense and a stifling defense to dominate Northern Colorado, 38-13, Saturday afternoon at Nottingham Field. UND, playing without star John Santiago, got big contributions from Brady Oliveira (123 yards rushing, 2TD) and James Johannesson (career-high 141 yards rushing) to record its second straight road win.

Santiago sustained an injury in last week's game against Idaho State and was a gametime decision Saturday. He ultimately did not play and gave way to Oliveira and Johannesson to do the damage. The duo combined for 264 yards rushing and a pair of touchdowns as the Fighting Hawks out-gained the Bears, 474-201.

It was textbook clock control as North Dakota held the ball for 38:51 and rushed the 61 times in the win. That attempt total was tied for the most-ever by a team at Nottingham Field and UND's 351 net rushing yards ranked second all-time.

North Dakota (3-2) set the tone early, taking the opening kickoff and driving the field methodically, piling up five first downs and covering 15 plays to go 71 yards. Brady Leach capped it off with a career-long field goal of 37 yards and UND had a 3-0 lead after that 8:18 drive.

Near the end of the quarter, UND was forced to punt but Jaxson Turner jumped on a fumbled punt return deep in UNC territory to set up a great scoring chance. Nate Ketteringham took the third down play himself up the middle, barreling through to make it 10-0.

UNC got its first good fortune on the ensuing possession as a defensive pass interference call wiped out a Hayden Blubaugh interception and long return to give the Bears a first down at midfield. The home team would turn it into points as a Trey Riek 1-yard plunge put the Bears on the board, 10-7, with 10:13 to go in the half.

North Dakota continued to chew up game clock and the Bears searched for an answer to UND's ground game, going 85 yards in three-and-a-half minutes. Brady Oliveira scampered 15 yards to finish the drive and UND gained a 17-7 advantage. After the UND defense forced another punt, the Fighting Hawks pieced together a 12-play drive that spanned 68 yards and ended with another Ketteringham rushing touchdown for a commanding 24-7 lead at the break.

The halftime numbers were gaudy as the North Dakota defense didn't allow a pass completion until the final minute of the half as Keaton Mott went 2-for-11 for just 17 yards passing the entire half. Meanwhile, Ketteringham was 8-for-12 with 111 yards passing and two rushing touchdowns in a half that saw UND own the ball for 21:15.

UND kept it conservative in the second half, throwing just four times in the final 30 minutes and allowing the chains to be moved along the ground. True freshman Otis Weah even got in on the act taking his second career touch into the endzone as UND rushed for five scores and nearly six yards per attempt in the victory.

Ketteringham finished 9-for-16 passing for 123 yards and two rushing touchdowns.

The Fighting Hawks defense totaled nine tackles for loss with Austin Cieslak and Tanner Palmborg each garnering 2.0 TFLs.

			018 at Greeley, Colo.)
		UND	NC
	Score FIRST DOWNS	38 26	13 14
	RUSHES-YARDS (NET)	61-351	25-84
	PASSING YDS (NET)	123	116
	Passes Att-Comp-Int	16-9-1	26-10-1
	TOTAL OFFENSE PLAYS-YA	ARDS 77-474	51-200
	Fumble Returns-Yards	0-0	0-0
	Punt Returns-Yards	0-0	1-0
	Kickoff Returns-Yards	2-32	7-157
	Interception Returns-Yards	1-9 5-39.8	1-0 8-42.1
	Punts (Number-Avg) Fumbles-Lost	5-39.8	8-42.1 1-1
	Penalties-Yards	8-95	3-45
	Possession Time	38:51	21:09
	Third-Down Conversions	7 of 14	1 of 10
	Fourth-Down Conversions	0 of 0	0 of 0
	Red-Zone Scores-Chances	6-6	2-2
orth Dakota		Northern Color	ado
Rushina	No. Gain Loss Net TD Lg Avg	Rushing	No. Gain Loss Net TD Lg A
ames Johannesson	22 143 2 141 0 34 6.4	Hall,M.	7 58 3 55 0 22
rady Oliveira	21 124 1 123 2 15 5.9	Riek,T.	9 57 3 54 1 22
itis Weah	5 28 0 28 1 18 5.6	Mott,K.	4 5 2 3 0 5 0 5 0 28 -28 0 0 -
late Ketteringham	8 33 12 21 2 15 2.6	Regan,C.	5 0 28 -28 0 0 -
assing late Ketteringham	C-A-I Yds TD Long Sack	Passing Regan, C.	C-A-I Yds TD Long Sa 8-15-1 99 1 32
vate Retteringhan	1 3 10 1 123 0 23 0	Mott,K.	2-11-0 17 0 13
Receiving	No. Yards TD Long	Receiving	No. Yards TD Long
loah Wanzek Travis Toivonen	4 64 0 21 4 54 0 23	Wesley,A. Sol,N.	2 50 0 32 2 32 1 18
rady Oliveira	1 5 0 5	Verna.T.	2 14 0 9
naay onvena	1 3 0 3	Littrell,J.	1 13 0 13
Punting	No. Yds Avg Long In20 TE	3 Punting	No. Yds Avg Long In20
Cade Peterson	5 199 39.8 50 4 0		8 337 42.1 51 0
Punt Returns	No. Yards TD Long	Punt Returns Jackson, D.	No. Yards TD Long
Cick Returns	No. Yards TD Long	Kick Returns	No. Yards TD Long
Mikey Greibel	1 15 0 15	George,B.	4 83 0 38
van Holm	1 17 0 17	Ison,J.	3 74 0 26
ackles	UA-A Total Sacks TFL	Tackles	UA-A Total Sacks TFL
ustin Cieslak	3-1 4 0.5 2.5 3-0 3 0.0 1.0	Nelson, L.	6-3 9 0.0 1.0 6-0 6 0.0 0.0
Quintin Seguin Tanner Palmborg	3-0 3 0.0 1.0	Glau,K. Jackson,J.	6-0 6 0.0 0.0 5-1 6 0.0 0.0
ykeise Johnson	3-0 3 1.0 2.0	Mitchell,P.	5-0 5 0.0 0.0
•			
Qtr Time	Scoring Play	15 71 0:10	V-H
1st 06:42 2nd 14:18	UND - Brady Leach 37 yd field goal, 1 UND - Nate Ketteringham 5 yd run (B		3 - 0 1:08 10 - (
2nd 14:18 10:13	NC - Riek,T. 1 yd run (Combs,M. kick		1:08
06:39	UND - Brady Oliveira 15 yd run (Brad	ly Leach kick), 8-85 3:	
00:32	UND - Nate Ketteringham 2 yd run (E	Brady Leach kick), 12-	68 4:36 24 - 7
4th 13:22	UND - Brady Oliveira 13 yd run (Brad	ly Leach kick), 7-80 3:	01 31 - 7
03:27	UND - Otis Weah 3 yd run (Brady Lea		38 - 7
02:03	NC - Sol, N. 14 yd pass from Regan, C		5-60 1:15 38 - 1

Notes

- *North Dakota has won six straight in the series with Northern Colorado.
- *Mason Bennett went into the game tied atop the FCS leaders in sacks and added 1.5 more to his total today.
- *UND's marching band, the Pride of the North, made the trip to Greeley.
- *Johannesson's previous career high was 93 yards rushing at Montana last season.
- *It marked Oliveria's 10th career 100-yard game and the fifth by a UND player this season (Santiago- 2, Johannesson- 1).
- *Cade Peterson had five punts for 199 yards, including a career-long 50-yarder and four inside the 20.

#22 MONTANA **14**

NORTH DAKOTA 4

Oct. 13, 2018 • Alerus Center (Grand Forks, N.D.)

Huge first half sparks 41-14 blowout of No. 22 Montana Three quick takeaways all lead to touchdowns for UND in rout

GRAND FORKS, N.D.-- Four first-half takeaways aided host North Dakota in a 41-14 rout of 22nd-ranked Montana Saturday afternoon at the Alerus Center. UND took the ball away on Montana's first three possessions and cashed them all in for touchdowns and a quick 21-0 lead that it never relinquished.

The defense set the tone early. Deion Harris picked off Montana's third play from scrimmage and returned it 35 yards to set UND up inside the 10. Nate Ketteringham found Noah Wanzek for a 10-yard strike and North Dakota had a quick 7-0 advantage with the game just 70 seconds old.

On the ensuing kickoff, Ty Shannon forced a fumble and Hawks were in business once again. This time, Ketteringham punched it in from a yard out for a 14-0 lead with less than three-and-a-half minutes gone as the stage was set for one of UND's quickest starts in its FCS era. A goalline fumble for Montana on the next drive gave the ball back to UND and the Fighting Hawks would take their traditional route to the endzone this time, a nine-play, 98-yard drive that consumed 5:25, punctuated by a 3rd-and-17 strike to Garret Maag for the final 45 yards and a dominating 21-0 score.

UND (4-2) would continue to pile on, getting two more touchdown passes from Ketteringham late in the first half, a 55-yard bomb to Izzy Adeoti and a 10-yard strike to Wanzek for a 34-0 halftime advantage. At the break, the numbers were similar with UND only out-gaining Montana, 314-230, but North Dakota's four takeaways all led to touchdowns for the lopsided score.

Montana (4-3, 2-2 Big Sky) would score a pair of fourth-quarter touchdowns to ruin the shutout but UND would still register its largest win over a ranked opponent since joining the FCS (2008 season). North Dakota improved to 8-23 all-time against ranked opponents in Division I, including 2-0 this season (beat No. 5 Sam Houston State, 24-23).

Ketteringham finished with 17 completions on 25 attempts for four touchdowns and a pair of interceptions for a season-high 254 yards. It marked the fifth four-touchdown game of Ketteringham's career (all previous at Sacramento State) and first as a Fighting Hawk. Junior James Johannesson registered his second 100-yard rushing game with 108 yards on 16 carries and a score

Evan Holm led the UND defense with eight tackles and a fumble recovery.

North Dakota heads to Sacramento State next week with an 8:00 p.m. Central kickoff

	_				UM		IND		
		core			14		41		
		IRST DO		(NET)	17 17-70	E2	25 282		
		RUSHES- PASSING			343		282 254		
		asses At			46-30-1	25-1			
				PLAYS-YA			536		
		umble Re			0-0	1	-25		
		unt Retu			2-16		0-0		
		Cickoff Re			7-160 2-12		1-9		
		ntercepti unts (Nu			2-12 5-34.4		35 38.3		
		umbles-l		9)	3-34.4	3	0-0		
		enalties-			6-39		5-30		
		ossessio			21:28	38	3:32		
		hird-Dov			4 of 12		f 15		
		ourth-Do			1 of 2	0	of 2		
	F	Red-Zone	Scores-	Lnances	0-2		4-6		
Montana					North Dakota				
Rushing	No. Gai	n Loss	Net TD	Lg Avg	Rushing	No. G	ain Los	s Net T	D Lg Av
SULSER, Gabe	2 5	9 4	55 0	59 27.5	James Johannesson	16	110	2 108	1 31 6
CALHOUN, Jerem		4 0	14 0	8 3.5	John Santiago	11			0 36 6
EASTWOOD, Adam		3 0 0 1	13 0 -1 0	5 2.6	Brady Oliveira	14 7			0 7 4 0 15 5
BINGHAM, Colin	1	0 1	-1 0	0 -1.0	Cam Mckinney	/	38	υ 38	0 15 5
Passing	C-A-1			ng Sack	Passing	C- <i>I</i>		Yds TD I	
SNEED, Dalton HUMPHREY, Cam	25-38- 5-8-0			15 3 68 0	Nate Ketteringhan	n 17-2	5-2	254 4	55
Receiving	No. Y	ards T	D Lone		Receiving	No.	Yards	TD Lo	na
AKEM, Samuel	8	124	2 6	8	Noah Wanzek	7	95	2	25
TOURE, Samori	5		0 3		Izzy Adeoti	2	59		55
EASTWOOD, Adam LOUIE-McGEE, J.	5 3		0 1	5	Garett Maag Travis Toivonen	2	58 14	1	45 8
	-					_		-	-
Punting		ds Avg 49 37.2	Long 49			No.		Avg Long 8.3 42	
VILLIAMS, Eric VILSON, Adam		49 37.2 23 23.0		2 0 0 0		3	115 3	18.3 42	. 2
Punt Returns		ards Ti			Punt Returns	No.	Yards	TD Lo	ng
WELNEL, Marcus LOUIE-McGEE, J.	1	9 7	0 7						
Kick Returns	No. Y				Kick Returns		Yards	TD Loi	ng
	5 2		0 26 0 26		Mikey Greibel	1	9	0	9
	-		-		Taskisa		T-4-1	Ca als	TE1
CROW, Gavin			Sacks	1.0	Tackles Evan Holm	8-0	Total 8	Sacks 0.0	0.0
CROW, Gavin			0.0		Donnell Rodgers	2-4	6	0.0	0.5
Tackles BUSS, Josh DLSON, Dante	3-6 5-3	9 8	0.0	0.5			5	0.0	0.0
CROW, Gavin Tackles BUSS, Josh OLSON, Dante LEWIS, Jace	3-6 5-3 5-2	9 8 7	0.0	0.5 0.5	Hayden Blubaugh	4-1			
CROW, Gavin Fackles BUSS, Josh DLSON, Dante LEWIS, Jace	3-6 5-3	9 8	0.0	0.5		4-1 4-0	4	1.0	1.0
Tackles BUSS, Josh OLSON, Dante LEWIS, Jace MILLER, Reid Qtr Time	3-6 5-3 5-2 3-4 Scoring P	9 8 7 7	0.0 0.0 0.0	0.5 0.5 0.0	Hayden Blubaugh Andre Steiger	4-0		1.0	V-H
Tackles BUSS, Josh OLSON, Dante LEWIS, Jace MILLER, Reid Qtr Time 1st 13:50	3-6 5-3 5-2 3-4 Scoring P UND - Noah	9 8 7 7 Play Wanzek 10	0.0 0.0 0.0	0.5 0.5 0.0	Hayden Blubaugh Andre Steiger gham (Brady Leach kick), 1-10	0:14		1.0	V-H 0 - 7
Tackles BUSS, Josh OLSON, Dante LEWIS, Jace MILLER, Reid Qtr Time 1st 13:50 11:35	3-6 5-3 5-2 3-4 Scoring P UND - Noah UND - Na	9 8 7 7 Ylay Wanzek 10 Ite Ketter	0.0 0.0 0.0 vd pass from	0.5 0.5 0.0 n Nate Kettering 1 yd run (E	Hayden Blubaugh Andre Steiger gham (Brady Leach kick), 1-10 Brady Leach kick), 5-4:	0:14 2 2:05		1.0	V-H 0 - 7 0 - 14
Tackles BUSS, Josh DLSON, Dante LEWIS, Jace MILLER, Reid Qtr Time 1st 13:50 11:35 04:58	3-6 5-3 5-2 3-4 Scoring P UND - Noah UND - Na UND - Garet	9 8 7 7 Ylay Wanzek 10 Ite Ketter t Maag 45 yo	0.0 0.0 0.0 yd pass from ingham	0.5 0.5 0.0 n Nate Kettering 1 yd run (E Nate Kettering	Hayden Blubaugh Andre Steiger gham (Brady Leach kick), 1-10 Irady Leach kick), 5-4: nam (Brady Leach kick), 9-98 5	0:14 2 2:05		1.0	V-H 0 - 7 0 - 14 0 - 21
Tackles BUSS, Josh DLSON, Dante LEWIS, Jace MILLER, Reid Qtr Time 1st 13:50 04:58 2nd 02:20 01:34	3-6 5-3 5-2 3-4 Scoring P UND - Noah UND - Na UND - Garet UND - Izzy A UND - Noah	9 8 7 7 7 Wanzek 10 Vet Ketter t Maag 45 yd deoti 55 yd Wanzek 10	0.0 0.0 0.0 vd pass from ingham I pass from N vd pass from N vd pass from N	0.5 0.5 0.0 n Nate Kettering 1 yd run (E Nate Ketteringha ate Ketteringha n Nate Kettering	Hayden Blubaugh Andre Steiger gham (Brady Leach kick), 1-10 Irady Leach kick), 5-4: nam (Brady Leach kick), 9-98 5 m (Brady Leach kick, failed), 2 gham (Brady Leach kick), 1-35	0:14 2 2:05 :25 58 0:44 0:05	4	1.0	V-H 0 - 7 0 - 14 0 - 21 0 - 27 0 - 34
1st 13:50 11:35 04:58 2nd 02:20	3-6 5-3 5-2 3-4 Scoring P UND - Noah UND - Na UND - Garet UND - Izzy <i>A</i> UND - Noah UND - Jal	9 8 7 7 Wanzek 10 Wanzek 10 the Ketter t Maag 45 yd deoti 55 yd Wanzek 10 mes Joha	0.0 0.0 0.0 0.0 yd pass from ingham I pass from N yd pass from nnesson	0.5 0.5 0.0 n Nate Kettering 1 yd run (E Nate Ketteringha n Nate Kettering 10 yd run	Hayden Blubaugh Andre Steiger gham (Brady Leach kick), 1-10 brady Leach kick), 5-44 am (Brady Leach kick), 9-98 m (Brady Leach kick failed), 2-	0:14 2 2:05 :25 :58 0:44 0:05 2-61 6:1	4	1.0	V-H 0 - 7 0 - 14 0 - 21 0 - 27

NOTES:

- *Ketteringham was responsible for five touchdowns (four passing, one rushing)
- *His passing total was his highest as a Fighting Hawk (254 yards).
- *UND's four takeaways were the most since a 48-21 win at Portland State last season.
- *Since joining FCS, North Dakota's previous largest win over a ranked opponent was a 31-17 win over No. 18 Cal Poly on Oct. 31, 2009.
- *Senior Luke Stanley returned from injury to make his first catch since 2016.
- *UND owned the ball for 38:32 in the win, its fifth game this season winning that statistical category.
- *North Dakota has owned at least a 6-minute margin in TOP, including the last two over 17 minutes, in all five of those games.
- *Wanzek recorded his third career two-touchdown game.
- *The Fighting Hawks converted on 9-of-15 third-down attempts.
- *Travis Toivonen went over 1,000 receiving yards in his career.
- *Adeoti's 55-yard TD was a career long.
- *It was UND head coach Bubba Schweigert's 50th career win (50-45 in 9 seasons).



NORTH DAKOTA 41

SACRAMENTO ST.

Oct. 20, 2018 • Hornet Stadium (Sacramento, Calif.)

15

SACRAMENTO, Calif.— It's no secret that Bubba Schweigert's teams like to run the football. That was on display Saturday evening at Sacramento State as his Fighting Hawks continued their recent dominance to the tune of 480 yards rushing on the way to a convincing 41-15 win. Junior James Johannesson tallied his third straight 100-yard rushing game with a whopping 213-yard performance on just 11 carries, highlighted by a 90-yard scoring scamper late to punctuate UND's third straight blowout win. His 19.4 yards per carry average set a new single-game record that had been held since Dave Osborn's performance 55 years ago (12-for-202).

North Dakota flipped the script on one trend from this season en route to the win as UND had scored just 10 third-quarter points all season and tallied 20 in that frame alone Saturday.

It also marked the third straight road win for the Fighting Hawks and followed a familiar recipe of sustained drives, a dominating run game and a defense that limits opportunities. UND ran for five touchdowns in the victory, combining for 120 points over the last three contests with 12 rushing scores in those games.

North Dakota took control of the game from the onset, taking the opening kickoff 75 yards on 14 plays for the game's first score. UND converted on a 3rd-and-8 and a 4th-and-1 in the drive, finishing with a 2-yard touchdown strike from Nate Ketteringham to Alex Cloyd. The Fighting Hawks, who have owned the ball for over 38 minutes in each of their last two contests, ate 6:33 off the first-quarter clock in that possession and held a nearly two-to-one advantage in time of possession in the opening stanza (9:50 - 5:10).

After the UND defense forced a quick three-and-out, Sacramento State had its first real opportunity when it picked off North Dakota deep in Fighting Hawks territory. UND held for a 27-yard field goal and a 7-3 lead.

The fearsome UND backfield continued its recent dominance as the Hawks ran it five of the six plays on the next drive with Brady Oliveira scampering 52 yards to paydirt and a 14-3 advantage.

The Hornets would answer, however, with Elijah Dotson ripping off a 56-yard rush to setup B.J. Perkinson's five-yard run for a 14-10 score. That's where the score would sit at the half with the homestanding Hornets still within striking distance.

But, North Dakota (5-2) was finally able to score in the third quarter, its first points in that quarter since a field goal at Washington back on Sept. 8. A 36-yard completion to Noah Wanzek prefaced Oliveira's second of a career-high three rushing scores as UND went ahead, 20-12. Sac State inched within five at 20-15 moments later but it was all North Dakota from there. Johannesson ran for 51 yards on three carries to start the ensuing drive then Oliveira found the endzone from 26 yards out.

The rout would be on when Donnell Rodgers picked off Wyatt Clapper to give the ball back to UND and its stable of rushers. Johannesson did the dirty work with five consecutive carries, the final a four-yard scoring run for a 34-15 advantage.

In the fourth, Johannesson darted right through the Hornets' defense deep in his own territory and ran away from the secondary all the way to the longest rush by a UND player since the team joined the Division I ranks. His scamper gave him North Dakota's first 200-yard rusher since John Santiago piled up 204 in a road win at Northern Colorado in 2016.

Jaxson Turner's 10 total tackles were a career high and the most by a UND player this season. He also tallied a pair of sacks and a blocked kick. Mason Bennett had three tackles for loss, part of a dozen for the team while Rodgers had nine tackles, including 2.5 for loss with two pass breakups and an interception.

		UND	SAC
	Score	41	15
	FIRST DOWNS	25	20
	RUSHES-YARDS (NET)	53-490	48-235
	PASSING YDS (NET)	124	138
	Passes Att-Comp-Int	16-9-1	24-12-1
	TOTAL OFFENSE PLAYS-YAR		72-373
	Fumble Returns-Yards	0-0	0-0
	Punt Returns-Yards Kickoff Returns-Yards	3-18 2-51	0-0 4-108
	Interception Returns-Yards	1-17	1-3
	Punts (Number-Avg)	1-39.0	6-38.2
	Fumbles-Lost	2-2	0-0
	Penalties-Yards	6-50	3-25
	Possession Time	29:12	30:48
	Third-Down Conversions	5 of 10	3 of 15
	Fourth-Down Conversions	1 of 3	1 of 2
	Red-Zone Scores-Chances	3-5	3-4
North Dakota		Sacramento Sta	te
Rushing	No. Gain Loss Net TD Lg Avg	Rushing	No. Gain Loss Net TD Lg Av
lames Johannesson	11 218 0 218 2 90 19.8	DOTSON, Elijah	21 150 5 145 0 56 6.
Brady Oliveira Cam Mckinney	18 173 2 171 3 52 9.5 6 62 3 59 0 30 9.8	THOMPSON, M. PERKINSON, BJ	8 82 4 78 0 33 9. 6 17 2 15 1 5 2.
ohn Santiago	6 28 6 22 0 9 3.7	GABLE, Isaiah	2 11 0 11 0 11 5.
	CAT Vio TD Laws Cook	Danaina	CAI VIOTO LOTT CON
Passing Nate Ketteringhar	C-A-I Yds TD Long Sack m 9-16-1 124 1 36 1	Passing CLAPPER, Wyatt	C-A-I Yds TD Long Sac 12-22-1 138 0 24
netteringna		MEYER, Tristen	0-2-0 0 0 0
Receiving	No. Yards TD Long	Receiving	No. Yards TD Long
Noah Wanzek	3 54 0 36	WILLIAMS, P.	5 67 0 24
Fravis Toivonen	2 33 0 24 2 20 1 18	DOTSON, Elijah	3 30 0 19 2 15 0 12
Alex Cloyd Iohn Santiago	2 20 1 18 1 10 0 10	RUCKER, Johnnie ROBINSON, A.	2 15 0 12 1 20 0 20
Punting	No. Yds Avg Long In20 TB	Punting	No. Yds Avg Long In20
Cade Peterson	1 39 39.0 39 1 0	HOOLIHAN, Owen	6 229 38.2 46 3
Punt Returns	No. Yards TD Long	Punt Returns	No. Yards TD Long
John Santiago Noah Wanzek	2 12 0 9 1 6 0 0		
Kick Returns	No. Yards TD Long	Kick Returns	No. Yards TD Long
John Santiago	1 33 0 33	THOMPSON, M.	3 78 0 42
Evan Holm	1 18 0 18	PERRYMAN, Allen	1 30 0 30
	UA-A Total Sacks TFL	Tackles PEARSON, Manoa	UA-A Total Sacks TFL 5-4 9 0.0 0.0
	5-5 10 20 20		5-4 9 0.0 0.0
Jaxson Turner	5-5 10 2.0 2.0 7-2 9 0.0 2.5		5-3 8 0.0 0.5
Jaxson Turner Donnell Rodgers	7-2 9 0.0 2.5 5-2 7 0.0 0.0	THOMAS, Malcolm BLAND, Daron	5-3 8 0.0 0.5 7-0 7 0.0 0.0
Jaxson Turner Donnell Rodgers Jordan Canady	7-2 9 0.0 2.5	THOMAS, Malcolm	
Jaxson Turner Donnell Rodgers Jordan Canady Mason Bennett	7-2 9 0.0 2.5 5-2 7 0.0 0.0 6-0 6 0.0 2.0	THOMAS, Malcolm BLAND, Daron	7-0 7 0.0 0.0 5-2 7 0.0 0.0
Jaxson Turner Donnell Rodgers Jordan Canady	7-2 9 0.0 2.5 5-2 7 0.0 0.0	THOMAS, Malcolm BLAND, Daron BAILEY, Armon	7-0 7 0.0 0.0 5-2 7 0.0 0.0 V-H
Jaxson Turner Donnell Rodgers Jordan Canady Mason Bennett Qtr Time	7-2 9 0.0 2.5 5-2 7 0.0 0.0 6-0 6 0.0 2.0 Scoring Play	THOMAS, Malcolm BLAND, Daron BAILEY, Armon	7-0 7 0.0 0.0 5-2 7 0.0 0.0 •••••••••••••••••••••••••••••••
Jaxson Turner Donnell Rodgers Jordan Canady Mason Bennett	7-2 9 0.0 2.5 5-2 7 0.0 0.0 6-0 6 0.0 2.0 Scoring Play UND - Alex Cloyd 2 yd pass from Nate Ketteringham (E SAC - MEDEIROS, Devon 27 yd frild go. UND - Brady Oliveira 52 yd run (Brady)	THOMAS, Malcolm BLAND, Daron BAILEY, Armon Brady Leach kick), 14-80 6:33 al, 6-15 2:46 Leach kick), 6-80 3:1	7-0 7 0.0 0.0 5-2 7 0.0 0.0
Daxson Turner	7-2 9 0.0 2.5 5-2 7 0.0 0.0 6-0 6 0.0 2.0 Scoring Play UND - Nex Coyd 2 yd pass from Nate Ketteringham (E SAC - MEDEIROS, Devon 27 yd field go UND - Brady Oliveira 52 yd run (Brady I SAC - PERKINSON, BJ 5 yd run (MEDEI	THOMAS, Malcolm BLAND, Daron BAILEY, Armon Brady Leach kick), 14-80 6:33 al, 6-15 2:46 Leach kick), 6-80 3:1 ROS, Devon kick), 5-8	7-0 7 0.0 0.0 5-2 7 0.0 0.0
Daxson Turner	7-2 9 0.0 2.5 5-2 7 0.0 0.0 6-0 6 0.0 2.0 Scoring Play UND - Alex Cloyd 2 yd pass from Nate Ketteringham (E SAC - MEDETROS, Devon 27 yd frield go UND - Brady Oliveria 52 yd run (Brady U SAC - PERKINSON, BJ 5 yd run (MEDEI UND - Brady Oliveria 13 yd run (MEDEI UND - Brady Oliveria 14 yd run (Brady U	THOMAS, Malcolm BLAND, Daron BAILEY, Armon Brady Leach kick), 14-80 6:33 al, 6-15 2:46 Leach kick), 6-80 3:1 ROS, Devon kick), 5-8	7-0 7 0.0 0.0 5-2 7 0.0 0.0
Jaxson Turner Donnell Rodgers	7-2 9 0.0 2.5 5-2 7 0.0 0.0 6-0 6 0.0 2.0 Scoring Play UND - Alex Cityd 2 yd pass from Nate Ketteringham (E SAC - MEDEIROS, Devon 27 yd field go UND - Brady Oliveira 52 yd run (Brady SAC - PERKINSON, BJ 5 yd run (MEDEI UND - Brady Oliveira 1 yd run (Brady L SAC - PERKINSON, BJ 5 AT return	THOMAS, Malcolm BLAND, Daron BAILEY, Armon Brady Leach kick), 14-80 6:33 al, 6-15 2:46 Leach kick), 6-80 3:1 ROS, Devon kick), 5- each rush fumbld), 5-	7-0 7 0.0 0.0 5-2 7 0.0 0.0
Daxson Turner	7-2 9 0.0 2.5 5-2 7 0.0 0.0 6-0 6 0.0 2.0 Scoring Play UND - Alex Coyd 2 vd pass from Nate Ketteringham (E SAC - MEDEIROS, Devon 27 vd field go UND - Brady Oliveira 52 vd run (Brady UND - Brady Oliveira 15 vd run (Brady UND - Brady Oliveira 14 vd run (Brady UND - Brady Oliveira 14 vd run (Brady UND - Brady Oliveira 14 vd run (Brady USAC - PERRYMAN, Allen PAT return SAC - MEDEIROS, Devon 33 vd field go SAC - MEDEIROS, Devon 33 vd field go	THOMAS, Malcolm BLAND, Daron BAILEY, Armon Brady Leach kick), 14-80 6:33 al, 6-15 2:46 Leach kick), 6-80 3:1 ROS, Devon kick), 5- each rush fumbld), 5- al, 5-5 1:07	7-0 7 0.0 0.0 5-2 7 0.0 0.0
1st 08:27 04:08 00:56 2nd 14:17 3rd 12:58 12:58 08:36	7-2 9 0.0 2.5 5-2 7 0.0 0.0 6-0 6 0.0 2.0 Scoring Play UND - Alex Cityd 2 yd pass from Nate Ketteringham (E SAC - MEDEIROS, Devon 27 yd field go UND - Brady Oliveira 52 yd run (Brady SAC - PERKINSON, BJ 5 yd run (MEDEI UND - Brady Oliveira 1 yd run (Brady L SAC - PERKINSON, BJ 5 AT return	THOMAS, Malcolm BLAND, Daron BAILEY, Armon BAILEY, Armon Bailey, 1480-633 al, 6-15 2:46 Leach kick), 6-80 3:1 ROS, Devon kick), 5- each rush fumbid), 5- al, 5-5 1:07 Leach kick), 4-77 1:2 ady Leach kick), 5-25	7-0 7 0.0 0.0 5-2 7 0.0 0.0



#4 WEBER STATE

#22 NORTH DAKOTA

*3*5

Oct. 27, 2018 • Alerus Center (Grand Forks, N.D.)

30

Fourth-ranked Weber holds off UND late, escapes 35-30

GRAND FORKS, N.D.-- Weber State possessed the ball for over 36 minutes, including 11-and-a-half minutes of the fourth quarter alone en route to a 35-30 win over North Dakota at the Alerus Center Saturday. UND is among the nation's leaders in time of possession, but the Wildcats grabbed a late 35-23 lead and held on, converting on 5-of-8 third-down opportunities in the second half.

UND had some late life despite trailing by 12 with three minutes to go as the Fighting Hawks forced a long field goal try to stall a WSU drive that had already consumed six-plus minutes. Deion Harris came in front the left side and blocked the 46-yard attempt and Jaxson Turner scooped it up after a few bounces. After he was able to be tackled, Turner flung the ball to an awaiting Donnell Rodgers who raced it ahead 60 yards for a touchdown and a 35-30 score.

North Dakota got a high-bouncing kick on the onsides attempt, but it drifted out of bounds and Weber State took control with 2:56 to play. The Fighting Hawks would get one final drive with the ball deep in Wildcat territory and no timeouts remaining but Nate Ketteringham scrambled on the game's final play, being forced out of bounds to end the game.

Weber State was able to strike first when Jake Constantine ran it in from eight yards out with 2:25 to go in the first quarter for a 7-0 lead. The Wildcats forced a quick 3-and-out and then doubled their lead on a 69-yard pass and catch by Darryl Denby, his first of two touchdown receptions on the game.

North Dakota would respond, however, as Evan Holm returned the ensuing kickoff 99 yards for a touchdown, UND's first non-offensive score this season.

Later in the period, Nate Ketteringham found Garett Maag in the end zone from 20 yards out to tie the score. But, neither team played it conservatively as the half drew to a close. Weber State picked off Ketteringham and cashed it in for a 15-yard touchdown reception to Justin Malone with just 43 seconds left. UND, though, didn't run out the clock, instead marched 70 yards in just four plays to score before the half ended.

Ketteringham hit Maag with a 45-yard completion to start the drive then finished it with a laser to Noah Wanzek, who laid out to make a spectacular catch for a 21-20 score at the break. The point after hit the right upright, but North Dakota would get the ball back to start the second half, attempting to take its first lead. The Fighting Hawks would, indeed, move in front on the first drive, moving 72 yards on nine plays and getting a 29-yard Brady Leach field goal to go ahead, 23-21.

Weber State reclaimed the lead on another Denby scoring reception to make it 28-23 midway through the third. Josh Davis, who finished with 107 yards rushing, got into the endzone from three yards out to eclipse the 100-yard rushing mark and give the Wildcats a 35-23 advantage early in the fourth.

Ketteringham avoided pressure and side-stepped would-be tacklers to buy time and find Luke Fielder for a 22-yard reception on the ensuing drive but it would stall and North Dakota would be forced into its sixth punt of the afternoon. Weber State was able to melt off nearly seven minutes on that drive to keep the UND offense on the sidelines.

The big special teams plays helped keep hope alive for a comeback, both Holm's kickoff return and Rodgers' blocked kick return but Weber's Jake Constantine was solid in the pocket, avoiding a single sack and delivering three passing touchdowns with 27 completions on 41 attempts without an interception.

	-	wsu	UND	
	Score FIRST DOWNS	35 23	30 18	
	RUSHES-YARDS (NET)	38-132	28-105	
	PASSING YDS (NET)	318	216	
	Passes Att-Comp-Int	41-27-0	29-16-1	
	TOTAL OFFENSE PLAYS-YAR		57-321	
	Fumble Returns-Yards Punt Returns-Yards	0-0 11	0-0 0-0	
	Kickoff Returns-Yards	4-81	4-136	
	Interception Returns-Yards	1-5	0-0	
	Punts (Number-Avg)	6-40.0	6-38.0	
	Fumbles-Lost	0-0	0-0	
	Penalties-Yards	9-100	3-24	
	Possession Time Third-Down Conversions	36:09 8 of 16	23:51 4 of 12	
	Fourth-Down Conversions	1 of 1	0 of 0	
	Red-Zone Scores-Chances	4-4	2-2	
Weber State		North Dakota		
Rushing	No. Gain Loss Net TD Lg Avg	Rushing	No. Gain Lo	ss Net TD Lg Av
DAVIS, Josh	28 115 8 107 1 25 3.8	James Johannesson	11 45	3 42 0 12 3
MOSS, Clay	4 13 0 13 0 5 3.2	Brady Oliveira	9 37	1 36 0 17 4.
CONSTANTINE, J. GARRETT, T.	3 12 0 12 1 7 4.0 2 2 0 2 0 2 1.0	Nate Ketteringham Garett Maag	6 32 1 3	6 26 0 18 4 0 3 0 3 3
Passing CONSTANTINE, J.	C-A-I Yds TD Long Sack 27-41-0 318 3 69 0	Passing Nate Ketteringham	C-A-I 16-29-1	Yds TD Long Sac 216 2 45
Receiving MALONE, Justin	No. Yards TD Long 7 76 1 19	Receiving Noah Wanzek	No. Yards	
DENBY, Darryl				
	5 107 2 69	Garett Maag	2 65	5 1 45
	5 107 2 69 5 56 0 17	Garett Maag Cam Mckinney	2 65	
DAVIS, Josh	5 56 0 17			0 7
DAVIS, Josh SHAHEED, Rashid Punting	5 56 0 17	Cam Mckinney	2 9	9 0 7 2 0 22
DAVIS, Josh SHAHEED, Rashid Punting LLOYD, Doug Punt Returns	5 56 0 17 5 26 0 7 No. Yds Avg Long In20 TB 6 240 40.0 47 5 0 No. Yards TD Long	Cam Mckinney Luke Fiedler Punting	2 9 1 22 No. Yds	0 0 7 2 0 22 Avg Long In20 3 38.0 46 1
DAVIS, Josh SHAHEED, Rashid Punting LLOYD, Doug Punt Returns SHAHEED, Rashid	5 56 0 17 5 26 0 7 No. Yds Avg Long In20 TB 6 240 40.0 47 5 0 No. Yards TD Long	Cam Mckinney Luke Fiedler Punting Cade Peterson	2 2 1 22 No. Yds 6 228	0 7 2 0 22 Avg Long In20 38.0 46 1 TD Long
DAVIS, Josh SHAHEED, Rashid Punting LOYD, Doug Punt Returns SHAHEED, Rashic Kick Returns SHAHEED, Rashic	5 5 56 0 17 7 17 5 26 0 7 7 17 17 17 17 17 17	Cam Mckinney Luke Fiedler Punting Cade Peterson Punt Returns Kick Returns Evan Holm	2 22 No. Yds 6 228 No. Yards No. Yards 3 126	2 0 7 2 0 22 Avg Long In20 38.0 46 1 1
DAVIS, Josh SHAHEED, Rashid Punting LOYD, Doug Punt Returns SHAHEED, Rashic Kick Returns SHAHEED, Rashic	5 56 0 17 7 No. Yds Avg Long In 20 TB 6 240 40.0 47 5 0 No. Yards TD Long 1 -1 0 0 No. Yards TD Long	Cam Mckinney Luke Fiedler Punting Cade Peterson Punt Returns Kick Returns	2 2 1 22 No. Yds 6 228 No. Yards	2 0 7 2 0 22 Avg Long In20 38.0 46 1 TD Long TD Long 1 99
DAVIS, Josh SHAHEED, Rashid Punting LLOYD, Doug Punt Returns SHAHEED, Rashid Kick Returns SHAHEED, Rashid TUPOLA, Kawika Tackles	S S S S S S	Cam Mckinney Luke Fiedler Punting Cade Peterson Punt Returns Kick Returns Evan Holm Brett Finke Tackles	2 1 2 2 2 3 4 4 4 4 4 4 4 4 4 4 4 4 4 4 4 4	2 0 7 2 0 22 Avg Long In20 1 38.0 46 1 5 TD Long 1 1 99 0 10 al Sacks TFL
DAVIS, Josh SHAHEED, Rashid Punting LLOYD, Doug Punt Returns SHAHEED, Rashic Kick Returns SHAHEED, Rashic TUPOLA, Kawika Tackles HARRISON, J.	S S S S S S S	Cam Mckinney Luke Fiedler Punting Cade Peterson Punt Returns Kick Returns Evan Holm Brett Finke Tackles Donnell Rodgers	2 5 1 22 No. Yds 6 228 No. Yards 3 126 1 10 UA-A Tota 5-5 1	2 0 7 2 0 22 Avg Long In20 1 38.0 46 1 5 TD Long 1 5 1 99 0 10 1 99 0 10
DAVIS, Josh SHAHEED, Rashid Punting LOYD, Doug Punt Returns SHAHEED, Rashid KICK Returns SHAHEED, Rashic TUPOLA, Kawika Tackles HARRISON, J. STICE, Landon	S S S S S S	Cam Mckinney Luke Fiedler Punting Cade Peterson Punt Returns Evan Holm Brett Finke Tackles Donnell Rodgers Noah Larson	2 5 1 22 No. Yds 6 228 No. Yards 3 126 1 10 UA-A Tota 5-5 1	2 0 7 2 0 22 Avg Long In20 38.0 46 1 5 TD Long 5 TD Long 1 1 99 0 0 10 al Sacks TFL 0 0.0 0.5
DAVIS, Josh SHAHEED, Rashid Punting LOYD, Doug Punt Returns SHAHEED, Rashic Kick Returns SHAHEED, Rashic TUPOLA, Kawika Tackles HARRISON, J. STICE, Landon SENJAMIN, K.	S S S S S S S	Cam Mckinney Luke Fiedler Punting Cade Peterson Punt Returns Kick Returns Evan Holm Brett Finke Tackles Donnell Rodgers	2 5 1 22 No. Yds 6 228 No. Yards 3 126 1 10 UA-A Tota 5-5 1 5-5 1	2 0 7 2 0 22 Avg Long In20 1 38.0 46 1 5 TD Long 1 5 1 99 0 10 1 99 0 10
DAVIS, Josh SHAHEED, Rashid Punting LLOYD, Doug Punt Returns SHAHEED, Rashic Kick Returns SHAHEED, Rashic TUPOLA, Kawika Tackles HARRISON, J. STICE, Landon BENJAMIN, K. TOIA, LeGrand	S S S S S S S S S S	Cam Mckinney Luke Fiedler Punting Cade Peterson Punt Returns Evan Holm Brett Finke Tackles Donnell Rodgers Noah Larson Jaxson Turner	2 5 1 22 No. Yds 6 228 No. Yards 3 126 1 10 UA-A Tota 5-5 1 5-5 1	2 0 7 2 2
DAVIS, Josh SHAHEED, Rashid Punting LOYD, Doug Punt Returns SHAHEED, Rashic Kick Returns SHAHEED, Rashic TUPOLA, Kawika Tackles HARRISON, J. STICE, Landon SENJAMIN, K.	S S S S S S S S S S	Cam Mckinney Luke Fiedler Punting Cade Peterson Punt Returns Evan Holm Brett Finke Tackles Donnell Rodgers Noah Larson Jaxson Turner Andre Steiger	No. Yards No. Yards No. Yards No. Yards 1 100 UA-A Tota 5-5 5-4 4-5 2-5	2 0 7 2 0 22 Avg Long In20 38.0 46 1 1 1 1 1 1 1 1 1 1 1 1 1 1 1 1 1 1
DAVIS, Josh SHAHEED, Rashid Punting LOYD, Doug Punt Returns SHAHEED, Rashic Kick Returns SHAHEED, Rashic TIPOLA, Kawika Tackles HARRISON, J. STICE, Landon BENJAMIN, K. TOIA, LeGrand Qtr Time 1st 02:25 2nd 14:50	Second S	Cam Mckinney Luke Fiedler Punting Cade Peterson Punt Returns Kick Returns Evan Holm Brett Finke Tackles Donnell Rodgers Noah Larson Jaxson Turner Andre Steiger TLE, Trey kick), 15-8 E, J. (TUTTLE, Trey kick), 3-8	No. Yards No. Yards No. Yards No. Yards 1 126 1 126 5-5 1 4-5 2-5	2 0 7 2 0 27 38.0 46 1 38.0 46 1 5 TD Long 5 TD Long 6 1 99 10 10 31 Sacks TFL 0 0.0 0.5 9 0.0 0.5 9 0.0 0.5 9 0.0 0.5 9 0.0 0.5 9 0.0 0.5
DAVIS, Josh SHAHEED, Rashid Punting LOYD, Doug Punt Returns SHAHEED, Rashid Kick Returns SHAHEED, Rashic HARRISON J. STICE, Landon BENJAMIN, K. TOIA, LeGrand Qtr Time 1st 02:25 2nd 14:36 14:36	S	Cam Mckinney Luke Fiedler Punting Cade Peterson Punt Returns Kick Returns Evan Holm Brett Finke Tackles Donnell Rodgers Noah Larson Jaxson Turner Andre Steiger TLE, Trey kick), 15-8 E, J. (IUTILE, Trey kick), 3 Brady Leach kick)	2 0 0 1 2 2 2 2 2 2 2 2 2 2 2 2 2 2 2 2	2 0 72 Avg Long In20 38.0 46 1 5 TD Long 1 99 0 10 8 Sacks TFL 0 0.0 0.5 9 0.0 0.5 9 0.0 0.5 9 0.0 0.5
DAVIS, Josh SHAHEED, Rashid Punting LOYD, Doug Punt Returns SHAHEED, Rashic Kick Returns SHAHEED, Rashic TIPOLA, Kawika Tackles HARRISON, J. STICE, Landon BENJAMIN, K. TOIA, LeGrand Qtr Time 1st 02:25 2nd 14:36 04:28	Second S	Cam Mckinney Luke Fiedler Punting Cade Peterson Punt Returns Kick Returns Evan Holm Brett Finke Tackles Donnell Rodgers Noah Larson Jaxson Turner Andre Steiger TLE, Trey kick), 15-8 E, J. (TUTTLE, Trey kick), 3: (Brady Leach kick) (Brady Leach kick)	2 0 0 1 2 2 2 2 2 2 2 2 2 2 2 2 2 2 2 2	2 0 7 2 0 27 38.0 46 1 38.0 46 1 5 TD Long 1 1 99 0 10 10 10 10 0.0 0.0 10 0.5 9 0.0 0.5 9 0.0 0.5 9 0.0 0.5 14 - 0 14 - 0 14 - 14 - 14
DAVIS, Josh SHAHEED, Rashid Punting LGVD, Doug Punt Returns SHAHEED, Rashid Kick Returns SHAHEED, Rashic HARRISON, J. STICE, Landon BENJAMIN, K. TOIA, LeGrand Qtr Time 1st 02:25 2nd 14:50 14:36	S	Cam Mckinney Luke Fiedler Punting Cade Peterson Punt Returns Kick Returns Evan Holm Brett Finke Tackles Donnell Rodgers Noath Larson Jaxson Turner Andre Steiger TLE, Trey kick), 15-8 EJ, (IUTILE, Trey kick), 16-8 (Brady Leach kick) (Brady Leach kick) The Company of	2 1 2 2 1 2 2 2 2 2 2 2 2 2 2 2 2 2 2 2	2 0 72 2 0 27 Avg Long In20 38.0 46 1 5 TD Long 1 99 0 10 2 Sacks TFL 99 0 0 0.0 9 0.0 0.5 9 0.0 0.5 7 0.0 0.5 7 0.0 0.5 14 -7 14 -14 21 -14
DAVIS, Josh SHAHEED, Rashid Punting LLOYD, Doug Punt Returns SHAHEED, Rashid Kick Returns SHAHEED, Rashic BHARRISON, J. STICE, Landon BENIJAMIN, K. TOIA, LeGrand Qtr Time List 02:25 2nd 14:50 14:50 04:28 00:43 00:12 3rd 11:23 3rd 11:23	S	Cam Mckinney Luke Fiedler Punting Cade Peterson Punt Returns Kick Returns Evan Holm Brett Finke Tackles Donnell Rodgers Noath Larson Jaxon Turner Andre Steiger TLE, Trey kick), 15-8 EJ, (IUTILE, Trey kick), 16-8 Righty Leach kick) Im (Brady Leach kick) Im (Brady Leach kick), 11-86 Righty Leach kick), 14-86 Righty Leach kick), 14-86 Righty Leach kick, 14-86 Righty Leach kick in (Brady Leach kick) The company of the company	2 1 2 2 1 2 2 2 2 2 2 2 2 2 2 2 2 2 2 2	2 0 7 2 0 27 38.0 46 1 38.0 46 1 5 TD Long 1 1 99 0 10 2 Sacks TFL 9 0.0 0.0 9 0.0 0.0 9 0.0 0.5 7 0.0 0.5 7 0.0 14 0 14 - 7 14 14 21 21 21 21 24
DAVIS, Josh SHAHEED, Rashid Punting LLOYD, Doug Punt Returns SHAHEED, Rashid TipOLA, Kawika Tackles HARRISON, J. STICE, Landon BENJAMIN, K. TOLA, LeGrand Qtr Time 1st 02:25 2nd 14:36 04:28 00:12 00:12	Second S	Cam Mckinney Luke Fiedler Punting Cade Peterson Punt Returns Kick Returns Evan Holm Brett Finke Tackles Donnell Rodgers Noah Larson Jaxson Turner Andre Steiger TLE, Trey kick), 15-8 E, J. (TUTTLE, Trey kick), 3-8 Me Rady Leach kick) Me Rady Leach kick Me J. (TUTTLE, Trey kick), 13-8 Me J. (TUTTLE, Trey kick), 13-8 Me J. (TUTTLE, Trey kick), 12-8 LE, J. (TUTTLE, Tr	2 1 2 2 2 2 2 2 2 2 2 2 2 2 2 2 2 2 2 2	2 0 7 2 0 27 38.0 46 1 38.0 46 1 5 TD Long 1 1 99 0 0 10 38 Sacks TFL 0 0.0 0.5 9 0.0 0.5 9 0.0 0.5 9 0.0 0.5 14 - 0 14 - 0 14 - 14 21 - 14 21 - 14

Ketteringham held his own with a 16-for-29 performance and two touchdowns with one interception, finding Wanzek a career-high 10 times for 111 yards, his fifth 100-yard receiving game of his career. His touchdown reception late in the first half was his 13th of his career, already just three shy of cracking the school's top 10 list in that category.

North Dakota, who had run for 480 yards a week earlier at Sacramento State, managed just 105 yards on 28 attempts with James Johannesson netting 42 in the loss.

Rodgers paced the UND defense with 10 total tackles and the blocked kick for a score. Noah Larson and Jaxson Turner each added nine tackles.

Notes

- *UND's all-time winningest head coach, Roger Thomas, flipped the coin to start the game.
- *Legendary high school head coach Fred Fridley (321 wins, nine state titles at Watford City) was honored during the game.
- *North Dakota's last kickoff for TD also came against Weber State on Oct. 22, 2016 as John Santiago returned one 100 yards.
- *UND scored its first two non-offensive TDs of the season (KO return, block FG return)
- *Wanzek (10) accounted for the bulk of Ketteringham's completions (16).
- *It was Wanzek's fifth career 100-yard receiving game.
- *Maag's TD was the third of his young career.



NORTH DAKOTA

Nov. 3, 2018 • Kibbie Dome (Moscow, Idaho)

IDAHO

Injuries, late conversions hurt UND in 31-27 loss at Idaho

Brady Oliveira registered a career-best 190 yards rushing

MOSCOW, Idaho-- A fourth-quarter blocked punt and a late fourth-down conversion helped host Idaho to rally back in the final minutes for a 31-27 win over North Dakota Saturday afternoon at Kibbie Dome. UND (5-4) led by 10 with with nine minutes to go when the Vandals got a 3-yard blocked punt for a touchdown and later converted on 4th-and-6 to set up the winning score with 27 seconds remaining.

North Dakota, already short-handed without a handful of starters on offense, had to navigate multiple injuries during the game, too. Garett Maag had career bests with seven catches and 74 yards for two touchdowns before going down late as well. Brady Oliveira handled the bulk of the workload on the ground, turning 28 carries into a career-best 190 yards and two touchdowns.

The Fighting Hawks' defense put UND in a good spot early as Noah Larson jumped on a fumble on the third play from scrimmage. North Dakota was unable to turn it into points, however, as a 4th-and-1 fell just short at the 17 and Idaho got the ball back.

The Vandals (4-5, 3-4 Big Sky) would grab the lead on the ensuing drive, capped by a 43-yard run by Isaiah Saunders midway through the opening period. After the teams traded punts, Brady Oliveira tied the score on a 68-yard scamper to the end zone with 3:34 left.

Idaho picked off Nate Ketteringham early in the second, but again, the UND defense got it right back as Lenny Nelson's big hit forced a fumble that Mason Bennett recovered to set the Fighting Hawks up at the 36 yardline of the Vandals. 12 plays later, Ketteringham threaded a perfect pass to Garett Maag on the back line of the endzone from four yards out. It would go into halftime tied at 14 with North Dakota gaining just 141 yards of total offense in the opening 30 minutes.

UND finally took the lead in the third quarter when Maag's 42-yard reception set up an Oliveira three-yard touchdown run for a 20-14 advantage with 2:13 left in the period. Maag would later give North Dakota a two-score lead when he snared a 10-yard pass on a jump ball in the back of the endzone for a 27-17 edge early in the fourth.

Idaho blocked a punt deep in North Dakota territory and gobbled it up for a short touchdown run, slicing the lead to just three at 27-24 with 8:16 to go, giving the Vandals some late life. UND had the ball with the lead and 4:12 remaining, however, Idaho forced a three-and-out to get the ball back and 2:45 left. UND forced a fumble on first down, but it unluckily squirted out of bounds. On 2nd-and-18, Idaho got a 12-yard pass, then a drop on third down had the Vandals facing fourth down and six with the game in the balance. Mason Petrino escaped pressure and found David Ungerer for a 10-yard hookup and a first down at the 32. That duo later converted for 15 yards on third down, getting the Vandals in the red zone with under a minute to play. Two plays later, Petrino's pass in the left corner of the end zone hit Jeff Cotton with the eventual game-winning points.

Oliveira's 190-yard day was his team-leading fourth 100-yard effort of the season, giving North Dakota nine as a team (James Johannesson 3, John Santiago 2).

Larson, Evan Holm, Jordan Canady and Donnell Rodgers all tallied five total stops for the Fighting Hawks' defense.

Idaho improved to 4-0 at home this season with the win.

Quickie Statistics (Final) North Dakota vs Idaho (Nov 03, 2018 at Moscow, Idaho) IDAHO UND Score FIRST DOWNS RUSHES-YARDS (NET) PASSING YDS (NET) 20 47-172 16-13 34-16-1 81-345 0-0 1-14 3-40 0-0 6-24.0 1-1 6-63 35:05 10 of 21 0 of 2 3-5 20 25-101 287 48-27-0 73-388 0-0 2-30 1-30 Passes Att-Comp-Int TOTAL OFFENSE PLAYS-YARDS Fumble Returns-Yards Punt Returns-Yards Kickoff Returns-Yards Interception Returns-Yards Punts (Number-Avg) Punts (Number-Avg) Fumbles-Lost Penalties-Yards Possession Time Third-Down Conversions Fourth-Down Conversions Red-Zone Scores-Chances North Dakota Idaho No. Gain Loss Net TD Lg Avg Rushing SAUNDERS, I. No. Gain Loss Net TD Lg Avg Rushing Brady Oliveira 11 6 0 James Johannesson Cam Mckinney Tanner Palmbo 10 5 0 WALKER, Tyrese JOHNSON, R. HIGHTOWER, L. 19 6 -1 0 0 0 5 -13 0 Passing Nate Ketteringha TD Long Sack 2 40 5 0 0 0 PETRINO, Mason Yds TD Long Sack <u>rds</u> 173 0 27-48-0 Luke Stanley Receiving COTTON, Jeff UNGERER, David WHITNEY, Connor HAYWOOD, C. Receiving Garett Maag TD Luke Stanley Cam Mckinner Brady Oliveira 51 29 14 20 15 14 Punting COFFEY, Cade AGNOLI, MIchael Punt Returns Mikev Greibel No. Yards TD Long Punt Returns **Yards** 27 0 UNGERER, David Kick Returns 0 Evan Holm 21 Tackles Jordan Canady Noah Larson Donnell Rodgers Evan Holm 0.0 0.0 1.0 0.0 1.0 0.0 3.0 3.0 Scoring Play IDAHO - SAUNDERS, I. 43 vd run (COFFEY, Cade kick), 8-82 4:00 UND - Brady Oliveira 68 vd run (Brady Leach kick), 2-68 0:17 DAHO - UNGERER Dead 10 vd pass from PETRINO, Moson (COFFEY, Cade kick), 680 222 UND - Garett Maga 4 vd pass from Nahe Ketteringham (Brady Leach kick), 12-36 5:15 03:34 03:34 01:12 08:39 02:19 14:51 12:37 14 - 14 - 14 - 17 - 17 UND - Brady Oliveira 3 yd run (Brady Leach kick falled), 7-63 2:26 UND - Brady Oliveira 3 yd run (Brady Leach kick falled), 7-63 2:26 UND - Garett Maeg 10 yd pass from Naie Ketteringham (Brady Leach kick), 5-80 2:14 UND - Garett Maeg 10 yd pass from Naie Ketteringham (Brady Leach kick), 5-80 2:14 UND - Garett Maeg 10 yd pass from PETRINO, Mason (COFFEY, Cade kick), 8-54 0:00 20 · 20 · 27 - 24 27 - 31



PORTLAND STATE 10

NORTH DAKOTA • **17**

Nov. 10, 2018 • Alerus Center (Grand Forks, N.D.)

Nelson's pick six propels UND to tough win in regular season home finale

GRAND FORKS, N.D.-- Lenny Nelson's fourth-quarter 58-yard interception return for a touchdown helped North Dakota to a gritty 17-10 home win over Portland State Saturday afternoon at the Alerus Center. Trailing 10-7 heading into the final frame, Nelson corralled a tipped pass off the hands of Jaxson Turner and raced untouched to the house to put the Fighting Hawks on top for good.

The UND defense was charged with holding that slim lead in the second half despite the Vikings controlling the time of possession, logging nearly 11 minutes in the third quarter alone. They picked up a North Dakota offense that never got going in the second half, recording just 58 yards after halftime and went without a first down until the final six minutes.

"I saw Jaxson batted the ball and I just took it from there and saw the green light," Nelson said about his game-changing play to start the fourth quarter. "We were out there for a long time in the second half but no one gave up out there. You saw guys going to the sideline tired but no one giving up and every one out there fighting."

Fighting is what UND is doing for its playoff life. With a 6-4 overall record, North Dakota remains affixed in the mix of playoff worthy teams for the 24-team FCS playoff field. A mess of teams across the nation have as many as four losses now following a crazy Saturday, making next week's regular season finale all that important.

"We keep telling the guys that we're in this," UND head coach Bubba Schweigert said of his team's playoff chances. "You never know, so you've got to just keep taking things one game at a time and get to 7-4. I was really happy we could send those guys (his 16 seniors) out with a win today (in their final regular season home game)."

UND (6-4) got on the board first when Nate Ketteringham got things going on the ground. After he'd run for a 34-yard scamper in the first possession, on the second drive, Ketteringham converted a 3rd-and-8 with a rush up the middle to the Portland State 7-yardline. He then scrambled down to the goaline on first down before punching it in a play later for a 7-0 Fighting Hawks lead.

But, the offense stalled from there. The Fighting Hawks were only able to gain 92 yards after the first quarter, ultimately leaving the game into the hands of its defense. They obliged. After stopping a long 17-play, 86-yard PSU drive with a 25-yard field goal, UND had a pair of sacks on the Vikings' last possession of the half to keep the score at 7-3 heading into the locker room.

In the second half, PSU strung together another long, sustained drive but this time converted it into a touchdown, with a 4-yard Davis Alexander rush to give the Vikings the lead. It was part of his 70 yards rushing for the Viks' starting quarterback. PSU looked in good position to potentially add to its lead until Alexander threw a pass that was deflected off the hands of Jaxson Turner and found Nelson's awaiting arms. His 58-yard return was the first score for the UND defense this season and provided a much-needed boost.

Turnovers would be key as Jalen Morrison recovered a fumble on the next Vikings possession to thwart another opportunity. After the teams traded punts, UND's offense finally awoke with just over seven minutes to go to help salt away precious clock. Ketteringham hit Noah Wanzek for a 22-yard hookup with under six minutes remaining for a third-down conversion, part of four first downs for UND on that drive alone. Wanzek again snared a pass down to the PSU six-yardline, but left UND with a 4-and-1 and a decision to make, leading, 14-10.

UND decided to try to coax PSU offsides and did, giving North Dakota a first down and goal-to-go at the three. Portland State was able to keep UND out the endzone, however, forcing a Brady Leach 19-yard field goal to make it 17-

Passing			PSU	UND	
RUSHES-VARDS (NET)		Score	10		
PASSING YDS (NET)					
Passes Att-Comp-Int 33-16-1 16-8-1 TOTAL OFFERSE PLAYS-YARDS 73-300 55-222 Fumble Returns-Yards 0-0 0-0 0-0 Note					
Fumble Returns-Yards		Passes Att-Comp-Int			
Punt Returns-Yards					
Kickoff Returns-Yards					
Interception Returns-Yards					
Fumbles-Lost					
Penalties-Yards					
Possession Time					
Third-Down Conversions					
Red-Zone Scores-Chances 2-2 2-3					
North Dakota Nort					
Rushing No. Gain Loss Net TD Lg Avg Rushing No. Gain Loss Net TD Lg Avg Receiving No. Fire Value		Red-Zone Scores-Chances	2-2	2-3	
Rushing No. Gain Loss Net TD Lg Avg Rushing No. Gain Loss Net TD Lg Avg Receiving Loss No. Gain Loss Net TD Lg Avg Receiving Loss No. Gain Loss Net TD Lg Avg Receiving Loss No. Fire TD Loss <	Portland State		North Dakota		
ALEXANDER, Davis 21 122 52 70 1 25 3.3 Brady Oliveira 18 78 0 78 0 15 78 0 15 0 78 0 15 78 0 78 0 10 9 4 0 8 0 13 4 3 0 33 0 10 8.2 Nate Ketteringham 13 57 39 18 1 34 3 0 33 0 10 8.2 Nate Ketteringham 13 57 39 18 1 34 3 0 10 8.2 Nate Ketteringham 1 7 0 7 0 7 0 7 0 7 0 7 0 7 0 7 0 7 0 7 0 7 0 7 0 7 0 7 0 7 0 7 0 7 0 7		No. Gain Loss Net TD La Ava		No. Gain Los	s Net TD La A
ARATINI, Carlos 4 33 0 33 0 10 8.2 James Johannesson Nate Ketteringham 13 57 39 18 1 34 23 0 10 8.2 James Johannesson 1 7 0 2 2 0 0 2 2 0 0 2 2 0 0 2 2 0 1 0 0 2 2 0 0 1 0 0 2 2 0 <	ALEXANDER, Davis	21 122 52 70 1 23 3.3	Brady Oliveira	18 78	0 78 0 15 4
ASSON, Jalani					
Cassing					
KLEXANDER,Davis 13-29-1 139 0 46 4 Nate Ketteringham 8-16-1 100 0 22 ASCON,Jalanin 3-4-0 18 0 17 1 1 100 0 22 ASCON,Jalanin 3-4-0 18 0 17 1 1 1 1 0 0 22 2 0 10 0 0 No. Yards TD Long No. No. Yards TD Long No. No. Yards TD Long No. Yards TD Long No. Yards TD Long Punt Returns No. Yds Avg Long Punt Returns No. Yards TD Long Kick Returns No. Yards TD Long Kick Returns No. Yards TD Long Long Kick Returns No. Yards TD Long Long Long No. Yards TD	•				
Receiving No. Yards TD Long Receiving No. Yards TD Long Noah Wanzek 5 57 0 22					/ds TD Long Sa
RTAKEL_Easton 4 47 0 25 Noah Wanzek 5 57 0 22			Nate Retteringnam	8-10-1	100 0 22
RTAKEL_Easton 4 47 0 25 Noah Wanzek 5 57 0 22		No Youds TD Long	Dessiring	No Voudo	TD lane
ARGREE, manuel ARGR					
No. Yes Avg Long In 20 TB Punting No. Yes Avg Long In 20 TB	AIGBE,Emmanuel		Brady Oliveira		
Punting No. Ya's Avg Long In.20 TB Punting No. Ya's Avg Long In.20 Cade Peterson 5 225 45.0 66 2			Luke Fiedler	1 17	0 17
No. Yards TD Long Punt Returns Punt Returns No. Yards TD Long Punt Returns Punt Returns No. Yards TD Long Punt Returns Punt Retur	SKEEN,Darian	2 25 0 27			
No. Yards TD Long	Punting NIESNER,Ben	No. Yds Avg Long In20 TB 4 151 37.8 54 2 0		No. Yds 2 5 225 4	
DAVIS,Boogie 1 0 0 0 0 0 0 0 0 0 0 0 0 0 0 0 0 0 0	Punt Returns	No. Yards TD Long	Punt Returns	No. Yards	TD Long
DAVIS,Boogie 1 0 0 0 0 0 0 0 0 0 0 0 0 0 0 0 0 0 0	Kick Returns	No. Yards TD Long	Kick Returns	No. Yards	TD Long
Tackles	DAVIS,Boogie	1 0 0 0			
SARNES, Houston 8-8 16 0.0 0.0 Donnell Rodgers 8-3 11 0.0 0.0 SUNT, Romeo 3-6 9 0.0 0.0 Noah Larson 2-6 8 1.0 2.0 BODINES, Sam 4-4 8 0.0 0.0 Jade Lawrence 3-4 7 0.0 1.0 LESCH, Ryan 2-3 5 0.0 0.0 Jordan Canady 4-2 6 0.0 0.0 Qtr Time Scoring Play V-H 1st 03:23 UND - Nate Ketteringham 1 yd run (Brady Leach kick), 8-50 3:36 0-7 3-7 3rd 03:49 PSU - WILLIAMS, Cody 25 yd field goal, 17-86 7:46 10-7 3-7 3-7 3rd 03:49 PSU - ALEXANDER, Davis 4 yd run (WILLIAMS, Cody kick), 15-80 6:48 10-7 4 4-1 4-1 4-1 4-1 4-1 4-1 10-1 10-1 10-1 10-1 10-1 10-1 10-1 10-1 10-1 10-1 10-1 10-1 10-1	WILLIAMS,Antw.	1 27 0 27			
SUNT, Komeo 3-6 9 0.0 0.0 Noah Larson 2-6 8 1.0 2.0 SODINE, Sam 4-4 8 0.0 0.0 Jade Lawrence 3-4 7 0.0 1.0 LESCH, Ryan 2-3 5 0.0 0.0 Jordan Canady 4-2 6 0.0 0.0 0.0 Vet Time Scoring Play V-H 1st 03:23 UND - Nate Ketteringham 1 vd run (Brady Leach kick), 8-50 3:36 0-7 2d 04:42 PSU - WILLIAMS, Cody 25 yd field goal, 17-86 7:46 3-7 3rd 03:49 PSU - ALEXANDER, Davis 4 yd run (WILLIAMS, Cody kick), 15-80 6:48 10-7 4th 14:49 UND - Lenny Nelson IV S8 yd interception return (Brady Leach kick)	Tackles	UA-A Total Sacks TFL	Tackles	UA-A Total	Sacks TFL
SODINE, Sam 4-4 8 0.0 0.0 Jade Lawrence 3-4 7 0.0 1.0 LECH, Ryan 2-3 5 0.0 0.0 Jordan Canady 4-2 6 0.0 0.0 Qtr Time Scoring Play V-H 1st 03:23 UND - Nate Ketteringham 1 vd run (Brady Leach kick), 8-50 3:36 0-7 3rd 04:24 PSU - WILLIAMS, Cody 25 vd field goal, 17-86 7:46 3-7 3rd 03:49 PSU - ALEXANDER, Davis 4 vd run (WILLIAMS, Cody kick), 15-80 6:48 10-7 4th 14:49 UND - Lenny Nelson IV S8 vd interception return (Brady Leach kick) 10-1					
Very Time Scoring Play V-H 1st 03:23 JND- Nate Ketterindham 1 vd run (Brady Leach kick), 8-50 3:36 0 - 7 3 - 7 2nd 04:42 PSU - WILLIAMS, Cody 25 yd field goal, 17-86 7:46 3 - 7 3rd 03:49 PSU - WILLIAMS, Cody 25 yd field goal, 17-86 7:46 3 - 7 4th 14:49 JND - Lenny Nelson Iv S8 yd interception return (Brady Leach kick) 10 - 1					
Qtr Time Scoring Play V-H 1st 03:23 UND - Nate Ketteringham 1 yd run (Brady Leach kick), 8-50 3:36 0.7 nd 04:42 PSU - WILLIAMS, Cody 25 yd field goal, 17-86 7:46 3 - 7 3rd 03:49 PSU - ALEXANDER, Davis 4 yd run (WILLIAMS, Cody kick), 15-80 6:48 10 - 7 4th 14:49 UND - Lenny Nelson Iv S8 yd interception return (Brady Leach kick) 10 - 1					
1st 03:23 UND - Nate Ketterinoham 1 vd run (Brady Leach kick), 8-50 3:36 0 - 7 7ad 04:42 PSU - WILLIAMS,Cody 25 vd field goal, 17-86 7:46 3 - 7 3rd 03:49 PSU - ALEXANDER,Davis 4 vd run (WILLIAMS,Cody kick), 15-80 6:48 10 - 7 4th 14:49 UND - Lenny Nelson Iv S8 vd interception return (Brady Leach kick) 10 - 1					
2nd 04:42 PSU - WILLIAMS, Cody 25 yd field goal, 17-86 7:46 3 - 7 3rd 03:49 PSU - ALEXANDER, Davis 4 yd run (WILLIAMS, Cody kick), 15-80 6:48 10 - 1 4th 14:49 UND - Lenny Nelson Iv 58 yd interception return (Brady Leach kick) 10 - 1			adv Leach kick) 8-50	3.36	
4th 14:49 UND - Lenny Nelson Iv 58 yd interception return (Brady Leach kick) 10 - 1	2nd 04:42	PSU - WILLIAMS, Cody 25 yd field goal,	17-86 7:46		3 - 7
00:54 UND - Brady Leach 19 yd field goal, 14-70 6:22 10 - 1		PSU - ALEXANDER, Davis 4 yd run (WIL	LIAMS, Cody kick), 15	5-80 6:48	
		UND - Lenny Neison IV 58 yd intercepti	ion return (Brady Lea -70 6:22	cn kick)	10 - 14 10 - 17
	55.54				10 17

10 with under a minute remaining. The Fighting Hawks defense again rose to the occasion, not allowing the Vikings into UND territory as the horn sounded.

Donnell Rodgers had 11 total tackles to lead the Fighting Hawks defense while Noah Larson added eight stops, including two for loss.

Notes:

*UND honored its 16 seniors prior to the game, all playing in their final regular season home game.

*Cade Peterson had a pair of punts of 60-plus yards. He boomed the 60-yarder down to the PSU 7 in the 1st half then later had another that bounced into the endzone for a touchback on a 66-yard rocket.

*Nelson's pick-six was the first defensive score of the season for the UND defense

*Mason Bennett had 1.5 sacks to move into the top 10 in UND's single season record book. He trails current UND defensive coordinator Eric Schmidt (11.0) by three sacks (shared with Wes Atkinson).

*UND won despite totaling just 92 yards of total offense in the final three quarters combined.

*Nate Ketteringham needed just eight completions to earn the win, all coming by three receivers (Wanzek- 5, Brady Oliveira- 2, Luke Fiedler- 1).



#25 NORTH DAKOTA

NORTHERN ARIZ.

15

Nov. 17, 2018 • Walkup Skydome (Flagstaff, Ariz.)

31

Lumberjacks chop down UND in season finale

FLAGSTAFF, Ariz.-- Northern Arizona got out to a 17-0 lead and North Dakota never recovered, managing just 192 yards of total offense as the host Lumberjacks defeated the Fighting Hawks, 31-16, in the regular season finale for both teams. UND needed a win to feel secure about a potential playoff spot.

NAU got out to that quick lead, scoring a touchdown on a 9-yard Aramis Aldredge run then tacking on another score on its next drive on a 30-yard strike to Emmanuel Butler for a 14-0 edge early. The Jacks drove the field again, but the UND defense held NAU to a 37-yard field goal and the home team enjoyed a 17-0 edge minutes into the 2nd quarter.

UND finally got the break it needed when Hayden Blubaugh jumped on a fumble on a punt catch to set the Fighting Hawks up in enemy territory. The offense took advantage as Nate Ketteringham found Nate Wanzek for a leaping grab from 21 yards out on 3rd down to trim the deficit to 17-7.

After a quick three-and-out, UND pieced together its longest drive of the half, a nine-play, 66-yard possession that concluded in a 35-yard Brady Leach field goal. That drive started with a 34-yard reception by Brady Oliveira, North Dakota's longest play in a half that saw the Fighting Hawks tally just 114 yards of total offense. Despite that, North Dakota went into the locker room at half-time trailing by just seven at 17-10.

The teams traded punts to start the second half then North Dakota inched within four on Leach's career-long boot of 43 yards, capping a 10-play drive that took 5:00 and put the score at 17-13 NAU.

The Lumberjacks got a big play on defense when Maurice Davison picked off Ketteringham near midfield and ran behind his blockers 51 yards to paydirt, extending NAU's lead to 24-13 with just under four minutes to go in the third.

Leach added a 28-yarder on the second play of the fourth quarter to make it a 24-16 game. The Hawks defense immediately forced a three-and-out punt. However, the UND offense remained stagnant as it didn't tally a first down in that final quarter. NAU was able to tack on a late touchdown to seal the win and all but end North Dakota's chances at a playoff berth.

John Santiago rushed 12 times for 55 yards in the loss. Jaxson Turner paced the UND defense with eight total tackles, including one for loss.

The 24-team FCS playoff field will be announced live on ESPNU Sunday at 11:30 am Central.

John Santilago 12 57 2 55 0 15 4.6 YOUNG, Cory 14 82 3 79 1 18 58 58 79 1 18 58 78 79 1 18 58 78 79 1 18 58 78 79 1 18 58 78 79 1 18 79 79 79 79 79 79 79 7				UND	NAU	
RUSHES-VARDS (NET)						
PASSING YOS (NET)						
Passes Att-Comp-Int						
TOTAL OFFENSE PLAYS-YARDS						
Fumble Returns-Yards						
Kickoff Returns-Yards						
Interception Returns-Yards		Punt Ret	ırns-Yards	2-15	3-4	
Punts (Number-Avg)						
Fumbles-Lost						
Penalties-Yards						
Possession Time						
Third-Down Conversions						
North Dakota Northern Arizona Northern Arizona North Dakota North Dakota North Dakota North Dakota Northern Arizona Northern Ari						
Red-Zone Scores-Chances 3-3 3-3						
No. Gain Loss Net TD Lg Avg Rushing No. Gain Loss Net TD Lg Avg Avg Avg No. Sain Loss Net TD Lg Avg Avg Avg Long Sakk Sain Sain Loss Avg Long Sain Loss Net TD Lg Avg Long Sain Loss Net TD Lg Avg Long Sain Loss Avg Long Sain Loss L						
Donis Santiago	North Dakota			Northern Arizo	na	
Brady Oliveira 8 20 2 18 0 6 2.2.2.2.2.2.2.2.2.2.2.2.2.2.2.2.2.2.2.				Rushing		
Care Mickinney 2 11 0 11 0 11 5.5 PORTER, Brandon 14 62 18 44 0 19 3 18 19 18 19 19 19 10 10 10 10 10		12 57 2	55 0 15 4.6	YOUNG, Cory		
A						
Passing						
State Ketteringham 13-29-2 109 1 34 6 PORTER, Brandon 4-10-0 64 1 35				•		
CAMPIOTTI, Gino 3-6-1 22 0 16					C-A-I	
	vate Ketteringham	13-29-2 10	9 1 34 6	CAMPIOTTI, Gino		
Description Content Description Desc						
Part						
No. Yes Avg Long In 20 TB Punting No. Yes Avg Long In 20 TB Avg No. Yes No. Yes No. Yes No. Yes TD Long Punt Returns No. Yes TD Long STOKES, Justis No. Yes TD Long No. Yes TD Long STOKES, Justis No. Yes TD Long No. Yes TD Long No. Yes TD Long STOKES, Justis No. Yes TD Long TE TE To No. Yes TD Long TE TO No. TE TO No. Yes TD Long TE TO No. TE TO No. TE TE TO No. TE TE TO No. TE TE TE TE TE TE TE T						
Punt Returns						
Punt Returns No. Yards TD Long STOKES, Justis 1 21 21 21 21 21 21 21	Punting	No. Yds Av	a Long In20 TB	Punting	No. Yds	Avg Long In20 1
No. Santiago 2 15 0 17 STOKES, Justis 2 4 0 0	Cade Peterson					
NGUYEN, Luke 1 0 0 0 0						
	lohn Santiago	2 15	0 17	STOKES, Justis NGUYEN, Luke		
Tackles						
Jaxson Turner 6-2 8 0.0 1.0 CASTEEL, Jake 11-4 15 0.0 1.0 Noah Larson 5-2 7 0.0 0.0 SWEENEY, A 5-3 8 0.0 2.0 Donnell Rodgers 2-4 6 0.0 0.0 DAVISON, M. 3-3 6 0.0 0.5 Austin Cleslak 4 0.0 1.0 ANDREWS, Aaron 3-2 5 2.0 2.5 Otr 7 NAU - BUTLER, E. 30 yd pass from PORTER, Brandon (AGUILAR, Luis kick), 8-88 3:10 0 - 7 0 - 17 2nd 2:18 NAU - AGUILAR, Luis 3 yd field goal, 8-45 3:49 0 - 17 0 - 17 05:37 100. Noah Warazk 21 yd pass from Nate Ketteringham (Brady Leach kick), 4-29 1:42 7 - 17 0 - 17 01:10 UND - Brady Leach 35 yd field goal, 9-66 2:54 10 - 17 0 - 17	-	IIA-A Total	Sacks TFI	•	IIA-A Tota	al Sacks TFI
Donnell Rodgers 2-4 6 0.0 0.0 DAVISON, M. 3-3 6 0.0 0.5		6-2 8	0.0 1.0		11-4 1	5 0.0 1.0
Austin Cieslak 4-0 4 0.0 1.0 ANDREWŚ, Aaron 3-2 5 2.0 2.5 Qtr Time Scoring Play VIII VIII O - 7 1st 06:26 NAU - ALDREDGE, A. 9 yd run (AGUILAR, Luis kick), 8-88 3:10 0 - 7 03:07 NAU - BUTLER, E. 30 yd pass from PORTER, Brandon (AGUILAR, Luis kick), 4-31 1:50 0 - 17 2nd 12:18 NAU - AGUILAR, Luis 3 yd field goal, 8-45 3:49 0 - 17 05:37 UND N- Nosh Warzek 21 yd pass from Nale Ketteringham (Brady Leach bick), 4-29 1:42 7 - 11 01:10 UND. B- ardy Leach 35 yd field goal, 9-66 2:54 10 - 17						
Obr Time Scoring Play V-H 1st 06:26 NAU - ALDREDGE, A. 9 yd run (AGUILAR, Luis kick), 8-88 3:10 0 - 7 03:07 03:07 AUJ - BUTLER, E. 30 yd pass from PORTER, Brandon (AGUILAR, Luis kick), 431 1:50 0 - 14 2nd 12:18 NAU - AGUILAR, Luis 37 yd field goal, 8 -45 3:49 0 - 17 05:37 UND - Noah Wanzek 21 yd pass from Nate Ketteringham (Brady Leach 6kk), 4-29 1:42 7 - 17 01:10 UND - Brady Leach 35 yd field goal, 9 -66 2:54 10 - 17						
1st 06:26 NAU - ALDREDGE, A. 9 yd run (AGUILAR, Luis kick), 8-88 3:10 0 - 7 03:07 NAU - BUTLER, E. 30 yd pass from PORTER, Brandon (AGUILAR, Luis kick), 4-31 1:50 0 - 14 2nd 12:18 NAU - AGUILAR, Luis 37 yd field goal, 8-45 3:49 0 - 17 05:37 NDN - Noah Warzek 21 yd pass from Nate Ketteringham (Brady Leach skck), 4-29 1:42 7 - 17 01:10 UND - Brady Leach 35 yd field goal, 9 - 66 2:54 10 - 17	Otr Time	Scoring Play				V-H
2nd 12:18 NAU - ACUILAR, Luis 37 yd field goal, 8-45 3:49 0 - 17 05:37 UND - Noah Warzek 21 yd pass from Nate Ketteringham (Brady Leach kick), 4-29 1:42 7 - 17 01:10 UND - Brady Leach 35 yd field goal, 9-65 2:54 10 - 17	1st 06:26	NAU - ALDREDGE				0 - 7
05:37 UND - Noah Wanzek 21 yd pass from Nate Ketteringham (Brady Leach kick), 4-29 1:42 7 - 17 01:10 UND - Brady Leach 35 yd field goal, 9-66 2:54 10 - 17					1:50	
01:10 UND - Brady Leach 35 yd field goal, 9-66 2:54 10 - 17					4.40	
					1:42	
	3rd 07:01					13 - 17
					is kick)	13 - 24
						16 - 24





Willis Jacox (1983-86) 20



REGULAR SEASON RECORDS (ALL YEARS)

KE	JULAR SE	ASON RECORDS (ALL YEA	N)	
CAREER RUSHING ATTEMPTS	CAREER PAS	SES ATTEMPTED	CA	REER RECEIVING YARDS
1. Phillip Moore (1995-98) 1,060	 Todd Kov 	ash (1987-90)952	1.	Greg Hardin (2010-13) 3,583
2. Shannon Burnell (1990-93)828		(1985-87)	2.	Weston Dressler (2004-07) 2,919
3. Bill Deutsch (1973-76)		tudsrud (2014-17)739	3.	Ron Gustafson (1971-74) 2,243
4. John Santiago (2015-18) 604	4. Jay Gusta	ıfson (1971-73)647	4.	Brady Trenbeath (2006-08) 1,939
5. Mike Deutsch (1970-72)591	,	sterman (1999-2002) 594	5.	Jesse Smith (1999-2002) 1,861
6. Jed Perkerewicz (1998-2001) 572		ncher (1994-97)585	6.	Dan Graf (1997-2001) 1,838
7. Brady Oliveira (2015-18)	,	lehour (1964-66) 581	7.	Tracy Martin (1984-86) 1,754
8. Dale Kasowski (1972-75)		venkamp (2001-04)570	8.	Noah Wanzek (2016-pres.)1,675
9. Omar Mickens (1987-90)	•	eund (2005-08)	9.	Tim Gelinske (1989-92)
10. Mark Bellmore (1969-72)	10. Chris Bel	more (2003-06)516	10.	Patrick Wacker (1975-78) 1,621
CAREER RUSHING YARDS 1. Phillip Moore (1995-98) 5,467		SES COMPLETED rash (1987-90)526	CAI 1.	REER TOUCHDOWN RECEPTIONS Weston Dressler (2004-07)
2. Shannon Burnell (1990-93)		(1985-87)	2.	Greg Hardin (2010-13)
3. John Santiago (2015-18) 3,663		tudsrud (2014-17)	3.	Dan Graf (1997-2001)
4. Bill Deutsch (1973-76)		eund (2005-08)	4.	Tracy Martin (1984-86)
5. Brady Oliveira (2015-18)		venkamp (2001-04)	٦.	Jeff McElroy (1994-95)
6. Milson Jones (1979-81)		sterman (1999-2002)	6.	Ron Gustafson (1971-74)
7. Dale Kasowski (1972-75) 2,383		ncher (1994-97)	7.	Mike Juhasz (1996-99)
8. Jed Perkerewicz (1998-2001) 2,373		ifson (1971-73)	8.	Brady Trenbeath (2006-08)
9. Mike Deutsch (1970-72)		more (2003-06)		Tim Gelinske (1989-92)
10. Josh Murray (2007-10) 2,307		lehour (1964-66)	10.	Jesse Smith (1999-2002)
,,,,,,,,,,,,,,,,,,,,,,,,,,,,,,,,,,,,,,,		, , , , , , , , , , , , , , , , , , , ,		Luke Schleusner (1998-2001)
	CAREER PAS	SING YARDS		Steve Veldman (1980-83)
	1. Todd Kov	rash (1987-90) 6,234		Noah Wanzek (2016-pres.)14
		tudsrud (2014-17) 5,211		• • •
CONTRACTOR AND MAKE A PROPERTY.	3. Danny Fr	eund (2005-08) 4,952	CAF	REER TOTAL TOUCHDOWNS SCORED
		(1985-87) 4,874	1.	Phillip Moore (1995-98) 51
	5. Jay Gusta	ıfson (1971-73) 4,654	2.	Weston Dressler (2004-07)
	,	sterman (1999-2002) 4,531	3.	Shannon Burnell (1990-93)
The state of the s		lehour (1964-66) 4,520	4.	Dale Kasowski (1972-75
		ncher (1994-97) 4,440		Mike Deutsch (1970-72)
		venkamp (2001-04) 4,170	6.	Greg Hardin (2010-13)
	10. Chris Bel	more (2003-06) 4,050	7.	John Santiago (2015-18)
			8.	Ron Gustafson (1971-74)
THE RESIDENCE OF THE PERSON NAMED IN		CHDOWN PASSES	9.	Willis Jacox (1983-86)
		ncher (1994-97)	10.	Ryan Chappell (2006-07)
THE COLUMN TWO IS NOT		eund (2005-08)		Tracy Martin (1984-86)
	,	sterman (1999-02)		Mark Bellmore (1969-72)
		more (2003-06)	CAI	REER TOTAL POINTS SCORED
64		ifson (1971-73)	1.	Jeff Glas (2002-05)
		lehour (1964-66)	2.	Cameron Peterka (1998-2001)
The second secon	,	tudsrud (2014-17)	3.	Phillip Moore (1995-98)
STREET, STREET		(1985-87)	4.	Brandon Hellevang (2006-09)
		venkamp (2001-04)	5.	Zeb Miller (2010-13)
		, , , , , , , , , , , , , , , , , , , ,	6.	Pat Beaty (1985-88)
	CAREER COM	IPLETION PCT.	7.	Weston Dressler (2004-07)
	(Min. 100 atte	npts and .500 pct.)	8.	Shannon Burnell (1990-93)222
		eund (2005-08) 70.4	9.	Dale Kasowski (1972-75)
		nke (2003-06)	10.	Mike Deutsch (1970-72)216
Philip Moore (1995-98) is UND's regular season	3. Braden F	anson (2012)		
career leader in rushing attempts (1,060), rushing		venkamp (2001-04) 62.5	CAI	REER ALL-PURPOSE YARDS
yards (5,467), rushing touchdowns (50), and total	Chris Bel	more (2003-06) 61.8	1.	Weston Dressler (2004-07) 6,690
touchdowns scored (51). He also holds single-season		dry (2007-10) 59.6	2.	John Santiago (2015-18) 6,019
records in rushing attempts (315) and rushing yards		n (1996-99)	3.	Phillip Moore (1995-98)
(1,771).		perg (2013-16)	4.	Greg Hardin (2010-13)
CAREER RUSHING TOUCHDOWNS	,	sterman (1999- 2002)	5. 6	Shannon Burnell (1990-93)
CAREER RUSHING TOUCHDOWNS 1. Phillip Moore (1995-98)	10. Kevin Kla	ncher (1994-97)58.1	6. 7.	Bill Deutsch (1973-76)
2. Dale Kasowski (1972-75)	CAREER REC	FPTIONS	7. 8.	Mike Deutsch (1970-72) 3,479
3. Shannon Burnell (1990-93)		din (2010-12)	o. 9.	Dan Graf (1997, 1999-2001) 3,438
4. Mike Deutsch (1970-72)		Pressler (2004-07)		Dale Kasowski (1972-75)
5. John Santiago (2015-18.)		nbeath (2006-08)		,
6. Jed Perkerewicz (1998-2001)		(1997-2001)	All r	ecords date back to 1954 unless noted.
7. Ryan Chappell (2006-07)	5. Ron Gust	afson (1971-74)		
8. Bill Deutsch (1973-76)	6. Dan Gros	sman (2002-05)		
Brady Oliveira (2015-18)	Tim Gelir	ıske (1989-92)129		


Noah Wanzek (2016-pres.)..... 127

8.



REGULAR SEASON RECORDS (ALL YEARS)

	KE	JUL	AR SEASON RECORDS (ALL TEA	N)	
SIN	IGLE-SEASON RUSHING ATTEMPTS	SIN	GLE-SEASON TOUCHDOWN PASSES	SIN	NGLE-SEASON RECEIVING YARDS
1.	Phillip Moore (1998)	1.	Danny Freund (2007)	1.	Ron Gustafson (1973) 1,210
2.	Phillip Moore (1997)	2.	Danny Freund (2008)	2.	Greg Hardin (2013)
3.	Shannon Burnell (1991)		Kelby Klosterman (2001)	3.	Greg Hardin (2012)
4.	Mike Deutsch (1972)	4.	John Bowenkamp (2003)	4.	Weston Dressler (2007)
5.	Phillip Moore (1996)	5.	Kelby Klosterman (2000)	5.	Jesse Smith (2002) 1,011
6.	Shannon Burnell (1993)		Tony Stein (1999)	6.	Dan Grossman (2005) 1,001
7.	Shannon Burnell (1992)		Corey Colehour (1966)	7.	Weston Dressler (2006)
8.	Jed Perkerewicz (2000)	8.	Chris Belmore (2005)	8.	Mike Juhasz (1999)895
9.	John Santiago (2015)		Kevin Klancher (1995)	9.	Kenny Golladay (2013)
10.	Chris Beatty (2005)	10.	Jay Gustafson (1972)	10.	Tracy Martin (1986)874
SIN 1.	IGLE-SEASON RUSHING YARDS Phillip Moore (1997) 1,771	SIN 1.	GLE-SEASON PASS ATTEMPTS Kurt Otto (1986)	SIN 1.	NGLE-SEASON TOUCHDOWN RECEPTIONS Greg Hardin (2012)
2.	Phillip Moore (1998)	2.	Todd Kovash (1989)	١.	Weston Dressler (2006)
3.	Shannon Burnell (1991)	3.	Todd Kovash (1988)	3.	Weston Dressler (2007)
4.	John Santiago (2015)	4.	Kurt Otto (1987)	4.	Jeff McElroy (1995)
5.	Ryan Chappell (2007)	5.	Danny Freund (2008)	5.	Ron Gustafson (1973)
6.	Phillip Moore (1996)	6.	Jake Landry (2009)	6.	Greg Hardin (2010)9
7.	Shannon Burnell (1993) 1,224	7.	Corey Colehour (1966)		Dan Graf (2001)9
8.	Bill Deutsch (1974)	8.	Nate Ketteringham (2018) 289		Mike Juhasz (1999)9
9.	Bill Deutsch (1975)	9.	Tony Stein (1999)		Tracy Martin (1986)
10.	Milson Jones (1981)	10.	John Bowenkamp (2003)		Peter Porinsh (1966)
SIN	GLE-SEASON RUSHING TOUCHDOWNS	SIN	GLE-SEASON PASS COMPLETIONS	SIN	NGLE-SEASON TOTAL TOUCHDOWNS SCORED
1.	Mike Deutsch (1972)	1.	Danny Freund (2008)	1.	Mike Deutsch (1972)
2.	John Santiago (2015)	2.	Kurt Otto (1986)	2.	Peter Porinsh (1966)
	Dale Kasowski (1975)	3.	Todd Kovash (1989)	3.	John Santiago (2015)
4.	Phillip Moore (1998)	4.	John Bowenkamp (2003)		Dale Kasowski (1975)
5.	Phillip Moore (1997)	5.	Danny Freund (2007)	4.	Greg Hardin (2012)
7	Shannon Burnell (1991) 14 Jake Miller (2011) 13	6. 7.	Todd Kovash (1988) 180 Jake Landry (2009) 178		Ryan Chappell (2007)
7. 8.	Josh Murray (2008)	7. 8.	Tony Stein (1999)	6.	Jake Miller (2011)
о.	Ryan Chappell (2007)	9.	Kelby Klosterman (2001)	0.	Weston Dressler (2006)
	Phillip Moore (1995)	٦.	Kurt Otto (1987)		Phillip Moore (1997)
	Tom Biolo (1979)		Nait Otto (1307)		Shannon Burnell (1991)
		SIN	GLE-SEASON PASSING YARDS		
		1.	Danny Freund (2007)	SIN	NGLE-SEASON TOTAL POINTS SCORED
		2.	Danny Freund (2008) 2,379	1.	Mike Deutsch (1972)
	State of the state	3.	John Bowenkamp (2003) 2,247	2.	Jeff Glas (2005)
	A POLINE	4.	Tony Stein (1999) 2,245	3.	Pete Porinsh (1966)
	N. S.	5.	Todd Kovash (1988)	4.	Dale Kasowski (1975)
		6.	Corey Colehour (1966) 2,175	5.	John Santiago (2015) 96
		7.	Todd Kovash (1989)	_	Cameron Peterka (2001)
		8.	Kurt Otto (1986)	7.	Cameron Peterka (2000)
		9.	Kelby Klosterman (2001)	8.	Phillip Moore (1998)
6		10.	Jay Gustafson (1973)	9.	
		CIN	GLE-SEASON COMPLETION PERCENTAGE		Ryan Chappell (2007) 90
			or more attempts)	SIN	NGLE-SEASON ALL-PURPOSE YARDS
		1.	Danny Freund (2008) 71.9	1.	John Santiago (2015) 2,159
		2.	Reed Manke (2006) 70.2	2.	Greg Hardin (2013) 2,017
100	1000	3.	Danny Freund (2007) 68.7	3.	Ryan Chappell (2007) 1,949
	43	4.	Braden Hanson (2012)	4.	Weston Dressler (2007)
	G3 E (9/11)	5.	John Bowenkamp (2003)	5.	John Santiago (2017)
	A S P O	6.	Chris Belmore (2005)	6.	Phillip Moore (1997)
	10	7.	Kelby Klosterman (2001)	7.	Tracy Martin (1986)
14		8. 9.	Tony Stein (1999)	8. 9.	Greg Hardin (2012)
1		10.	Kevin Klancher (1995)	9. 10.	
6					
			GLE-SEASON RECEPTIONS Miles July 257 (1990) 70	Allı	records date back to 1954 unless noted.
		1.	Mike Juhasz (1999)		
		2. 3.	Jesse Smith (2002)		
Ω-	nny Freund (2005-08) set a school record in 2007	٥.	Brady Trenbeath (2008)		
	th 2,573 passing yards. In 2008, he set yet another		Tracy Martin (1986)		
	In 2,573 passing yards. In 2008, he set yet another ID record with a .704 completion percentage. Freund	5.	Weston Dressler (2006)		
	o holds single-season records in touchdown passes,	٠.	Willis Stattelman (2003)		
	ss completions, and completion percentage.	7.	Greg Hardin (2013) 67		



During his four years at North Dakota, Andy Dahlen (1977-80) collected 182 solo tackles. His record went virtually untouched until Digger Anderson (2002-05) recorded 180

re	corded 180.
C	AREER SOLO TACKLES
1.	Andy Dahlen (1977-80)
2.	Digger Anderson (2002-05)
3.	Dean Witkowski (1987-90) 164
4.	Jason Hoffschneider (2003-06) 143
5.	Tom Hedberg (1982-85)141
6.	Will Ratelle (2012-15)
7.	Dan Hendrickson (2008-11)
8.	Doug Johnson (1981-84)134
9.	Jeff Compton (1978-81)
10	. Brad Wagner (1997-2000)
cı	AREER ASSISTED TACKLES
1.	Dean Witkowski (1987-90)
2.	Tim Tibesar (1993-96)
3.	Jason Mitchell (1994-97)
3. 4.	Andy Dahlen (1977-80)
5.	Tom Hedberg (1982-85)
5. 6.	Mark Callahan (1993-96)
7.	Craig Koller (1989-92)
8.	Jeff Zellmer (1985-88)
o. 9.	Mike Mooney (1991-94)
9. 10	
10	Mike Mannausau (1995-98)
	Wilke Mailiausau (1993-96)
C/	REER TOTAL TACKLES
1.	Dean Witkowski (1987-90) 548
2.	Andy Dahlen (1977-80) 397
3.	Tim Tibesar (1993-96)
4.	Tom Hedberg (1982-85)
5.	Jason Mitchell (1994-97) 301
6.	Jeff Zellmer (1985-88)
7.	Digger Anderson (2002-05) 280
8.	Will Ratelle (2012-15)
9.	Mark Callahan (1993-96)
10	. Steve Feeney (1987-90)
-	AREER SACKS
1.	Wes Atkinson (1996-99)21.5
1. 2.	Ross Brenneman (2009-2012)
۷.	
4	David Borowicz (1993-96)
4.	Mark Turgeon (1980-83)
5.	Eric Schmidt (1998-2001)
6.	Ben Dixon (1999-2002)14.5
	Mason Bennett (2016-pres.) 14.5

Shawn Hanson (1989-92)13.5

REGULAR SEASON RECORDS

	MEGOLAN SEASON MECONDS
CAI	REER PASS BREAKUPS
1.	Brant Grimes (1996-99)
2.	Kelly Howe (1996-99)
3.	Dustin Thornburg (1999-2002)
4. 5.	Deion Harris (2014-18) 28 Jason Hoffschneider (2003-06) 27
5. 6.	Craig Riendeau (1998-2001)
7.	Ryan Manke (2001-04)
,.	Brad Wagner (1997-2000)
	Tom Tschider (1978-81)
10.	Donovan Alexander (2004-07)
	James Cheatham (1993-96) 20
	REER INTERCEPTIONS (Since 1966)
1.	Kelly Howe (1996-99)
2	Daniel Martinsen (1969-71) 16 Michael Voelker (1976-79) 15
3. 4.	Craig Riendeau (1998-2001)
4.	John Woleske (1973-76)
6.	Thomas Tschider (1978-81)
	John Nyberg (1970-73)
8.	Danny Gagner (2002-05)
	Douglas Johnson (1982-84)
10.	Blaine O'Gorman (1990-92)
	GLE-SEASON SOLO TACKLES Diagray Andreson (2003)
1. 2.	Digger Anderson (2003)
2. 3.	Dan Hendrickson (2011)
3. 4.	Dean Witkowski (1989)
5.	Dan Hendrickson (2010)
	Andy Dahlen (1979)
7.	Bruce McCardle (1977)
8.	Jeff Zellmer (1987)
	Doug Johnson (1984)
10.	Jason Hoffschneider (2006) 50
	Brad Johnson (1984) 50
CIN	GLE-SEASON ASSISTED TACKLES
1.	Dean Witkowski (1990)
2.	Dean Witkowski (1988)
	Tom Hedberg (1985)
4.	Mike Mooney (1994) 90
5.	Tim Tibesar (1996) 87
6.	Craig Koller (1991)
7.	Matt Gulseth (1988)
8.	Tim Tibesar (1995)
10.	Tim Tibesar (1994) 78 Jason Mitchell (1997) 73
10.	Jason Millerieli (1997)
SIN	GLE-SEASON TOTAL TACKLES
1.	Dean Witkowski (1990)
2.	Dean Witkowski (1988)134
3.	Tom Hedberg (1985)
4.	Dean Witkowski (1989)126
5.	Andy Dahlen (1979)
6. 7	Dale Greenlees (1985)
7. 8.	Andy Dahlen (1980)
o. 9.	Matt Gulseth (1988)
٦.	Tim Tibesar (1996)
SIN	GLE-SEASON SACKS
1.	Eric Schmidt (2001)
2.	Wes Atkinson (1999)
	Mason Bennett (2018) 9.0
4.	Ross Brenneman (2011)
	Wes Atkinson (1997)
7.	David Borowicz (1995)
7. 8.	Jared Enger (2006)

	Monte Shaide (1992)
	Rod Borowicz (1989)
SIN	IGLE-SEASON PASS BREAKUPS
1.	Mike Compton (1977)
2.	Deion Harris (2015)
	Dustin Thornburg (2001)
	Kelly Howe (1998)
	James Cheatham (1994)
6.	Ryan Manke (2003)
0.	Brant Grimes (1998)
8.	Evan Holm (2018)10
٥.	Torrey Hunt (2016)
	Jason Hoffschneider (2006)
	Craig Riendeau (2000)
	Brant Grimes (1999)
	Brad Wagner (1998)
	Brant Grimes (1997)
	Wavne Pratt (1983)
	Wayne Pratt (1983)
	IGLE-SEASON INTERCEPTIONS
	,
	IGLE-SEASON INTERCEPTIONS
(Sin	IGLE-SEASON INTERCEPTIONS ace 1966)
(Sin	IGLE-SEASON INTERCEPTIONS ace 1966) John Woleske (1973)
(Sin	IGLE-SEASON INTERCEPTIONS Ice 1966) John Woleske (1973)
(Sin 1. 2.	IGLE-SEASON INTERCEPTIONS 10ce 1966) John Woleske (1973)
(Sin 1. 2.	IGLE-SEASON INTERCEPTIONS ace 1966) John Woleske (1973)
(Sin 1. 2.	IGLE-SEASON INTERCEPTIONS ace 1966) John Woleske (1973)
(Sin 1. 2.	IGLE-SEASON INTERCEPTIONS ICC 1966) John Woleske (1973)
(Sin 1. 2.	IGLE-SEASON INTERCEPTIONS ICC 1966) John Woleske (1973)
(Sin 1. 2.	IGLE-SEASON INTERCEPTIONS ace 1966) John Woleske (1973)
(Sin 1. 2.	GLE-SEASON INTERCEPTIONS 10
(Sin 1. 2.	IGLE-SEASON INTERCEPTIONS ICC 1966) John Woleske (1973)
(Sin 1. 2.	GLE-SEASON INTERCEPTIONS 10
(Sin 1. 2.	GLE-SEASON INTERCEPTIONS 10
(Sin 1. 2.	### Company of Company



 John Nyberg (1971)
 .5

 Daniel Martinsen (1970)
 .5

 Keith Boleen (1967)
 .5


Dean Witkowski (1987-90) holds four UND defensive records: career assisted tackles (384), career total tackles (548), single-season assisted tackles (160), and single-season total tackles (185), and holds the top two spots in two of those categories.

All top 10 lists on this page are for regular season games only. Defensive records date back to 1977 unless otherwise noted.



REGULAR SEASON RECORDS

CAF	REER PAIS MADE	SIN	GLE-SEASON FIELD GOALS MADE
1.	Jeff Glas (2002-05)	1.	Jeff Glas (2005)
2.	Brandon Hellevang (2006-09) 156/159	2.	Cameron Peterka (2001) 20
3.	Cameron Peterka (1998-2001)135/144		Pat Beaty (1988)
4.	Zeb Miller (2010-13)	4.	Cory Solberg (1989)
5.	Reid Taubenheim (2014-2017)123/126	5.	Cameron Peterka (2000)
6.	Juan Gomez-Tagle (1993-96)	6.	Reid Taubenheim (2014)
7.	Pat Beaty (1985-88)	7.	Reid Taubenheim (2016)
8.	Darcy Dahlem (1991-93)	٠.	Reid Taubenheim (2017)
9.	John Roche (1982-84)		Zeb Miller (2011)
). 10.	James Gronowski (1971-74)		Brandon Hellevang (2006)
10.	James Gronowski (1971-74)		Jeff Glas (2004)
C A F	SEED FIELD COALC MADE		
	REER FIELD GOALS MADE		Juan Gomez-Tagle (1996)
1.	Jeff Glas (2002-05)		
2.	Reid Taubenheim (2014-2017)59/80		REER PUNTING AVERAGE (Min. 70 att.)
3.	Cameron Peterka (1998-2001) 58/80	1.	Mitch Meindel (2013-15)
4.	Pat Beaty (1985-88)	2.	Brandon Hellevang (2006-09) 41.9
5.	Brandon Hellevang (2006-09) 45/73	3.	Austin Dussold (2016-17)
	Zeb Miller (2010-13)	4.	Tom Biolo (1977-80) 40.7
7.	Juan Gomez-Tagle (1993-96)	5.	Brett Cameron (2008-11)40.6
8.	Cory Solberg (1988-90)	6.	John Conrad (1965-67) 40.5
9.	Franklin Gelling (1968-70)20/49	7.	Dan Hildebrandt (1999-2000)
10.	Errol Mann (1965-66)	8.	Glen Kucera (1981-84) 39.2
		9.	Brent Halfmann (2004-07) 39.1
CAF	REER PUNTS	10.	Ken Conner (1969-70)
1.	Tom Biolo (1977-80)		
1. 2.	Tom Biolo (1977-80)	SIN	GLE-SEASON PUNTS
	Brett Cameron (2009-12)		
2.	Brett Cameron (2009-12) 186 James Gronowski (1971-74) 186	1.	Connor Bolduc (2014) 82
 4. 	Brett Cameron (2009-12) 186 James Gronowski (1971-74) 186 John Conrad (1965-67) 168	1. 2.	Connor Bolduc (2014)
 4. 5. 	Brett Cameron (2009-12) 186 James Gronowski (1971-74) 186 John Conrad (1965-67) 168 Glen Kucera (1981-84) 167	1.	Connor Bolduc (2014) 82 John Conrad (1967) 75 Austin Dussold (2016) 66
 4. 6. 	Brett Cameron (2009-12) 186 James Gronowski (1971-74) 186 John Conrad (1965-67) 168 Glen Kucera (1981-84) 167 Cory Solberg (1987-90) 160	1. 2. 3.	Connor Bolduc (2014) 82 John Conrad (1967) 75 Austin Dussold (2016) 66 Tom Biolo (1977) 66
 4. 5. 7. 	Brett Cameron (2009-12) 186 James Gronowski (1971-74) 186 John Conrad (1965-67) 168 Glen Kucera (1981-84) 167 Cory Solberg (1987-90) 160 Brent Halfmann (2004-07) 147	1. 2. 3.	Connor Bolduc (2014) 82 John Conrad (1967) 75 Austin Dussold (2016) 66 Tom Biolo (1977) 66 Ken Conner (1969) 65
 4. 5. 7. 8. 	Brett Cameron (2009-12) 186 James Gronowski (1971-74) 186 John Conrad (1965-67) 168 Glen Kucera (1981-84) 167 Cory Solberg (1987-90) 160 Brent Halfmann (2004-07) 147 Darcy Dahlem (1991-93) 138	1. 2. 3. 5. 6.	Connor Bolduc (2014) 82 John Conrad (1967) 75 Austin Dussold (2016) 66 Tom Biolo (1977) 66 Ken Conner (1969) 65 Brett Cameron (2010) 64
 4. 5. 7. 8. 9. 	Brett Cameron (2009-12) 186 James Gronowski (1971-74) 186 John Conrad (1965-67) 168 Glen Kucera (1981-84) 167 Cory Solberg (1987-90) 160 Brent Halfmann (2004-07) 147 Darcy Dahlem (1991-93) 138 Austin Dussold (2016-17) 118	1. 2. 3. 5. 6. 7.	Connor Bolduc (2014) 82 John Conrad (1967) 75 Austin Dussold (2016) 66 Tom Biolo (1977) 66 Ken Conner (1969) 65 Brett Cameron (2010) 64 Cory Solberg (1989) 63
 4. 5. 7. 8. 	Brett Cameron (2009-12) 186 James Gronowski (1971-74) 186 John Conrad (1965-67) 168 Glen Kucera (1981-84) 167 Cory Solberg (1987-90) 160 Brent Halfmann (2004-07) 147 Darcy Dahlem (1991-93) 138	1. 2. 3. 5. 6.	Connor Bolduc (2014) 82 John Conrad (1967) 75 Austin Dussold (2016) 66 Tom Biolo (1977) 66 Ken Conner (1969) 65 Brett Cameron (2010) 64 Cory Solberg (1989) 63 Kurt Otto (1985) 62
 4. 5. 7. 9. 10. 	Brett Cameron (2009-12) 186 James Gronowski (1971-74) 186 John Conrad (1965-67) 168 Glen Kucera (1981-84) 167 Cory Solberg (1987-90) 160 Brent Halfmann (2004-07) 147 Darcy Dahlem (1991-93) 138 Austin Dussold (2016-17) 118 Ken Conner (1969-70) 115	1. 2. 3. 5. 6. 7. 8.	Connor Bolduc (2014) 82 John Conrad (1967) 75 Austin Dussold (2016) 66 Tom Biolo (1977) 66 Ken Conner (1969) 65 Brett Cameron (2010) 64 Cory Solberg (1989) 63 Kurt Otto (1985) 62 Tom Biolo (1979) 62
2. 4. 5. 6. 7. 8. 9. 10.	Brett Cameron (2009-12)	1. 2. 3. 5. 6. 7. 8.	Connor Bolduc (2014) 82 John Conrad (1967) 75 Austin Dussold (2016) 66 Tom Biolo (1977) 66 Ken Conner (1969) 65 Brett Cameron (2010) 64 Cory Solberg (1989) 63 Kurt Otto (1985) 62 Tom Biolo (1979) 62 Bret Bentow (2001) 57
2. 4. 5. 6. 7. 8. 9. 10.	Brett Cameron (2009-12)	1. 2. 3. 5. 6. 7. 8.	Connor Bolduc (2014) 82 John Conrad (1967) 75 Austin Dussold (2016) 66 Tom Biolo (1977) 66 Ken Conner (1969) 65 Brett Cameron (2010) 64 Cory Solberg (1989) 63 Kurt Otto (1985) 62 Tom Biolo (1979) 62
2. 4. 5. 6. 7. 8. 9. 10. SIN 1. 2.	Brett Cameron (2009-12)	1. 2. 3. 5. 6. 7. 8.	Connor Bolduc (2014) 82 John Conrad (1967) 75 Austin Dussold (2016) 66 Tom Biolo (1977) 66 Ken Conner (1969) 65 Brett Cameron (2010) 64 Cory Solberg (1989) 63 Kurt Otto (1985) 62 Tom Biolo (1979) 62 Bret Bentow (2001) 57 Glen Kucera (1983) 57
2. 4. 5. 6. 7. 8. 9. 10. SIN 1. 2. 3.	Brett Cameron (2009-12)	1. 2. 3. 5. 6. 7. 8.	Connor Bolduc (2014) 82 John Conrad (1967) 75 Austin Dussold (2016) 66 Tom Biolo (1977) 66 Ken Conner (1969) 65 Brett Cameron (2010) 64 Cory Solberg (1989) 63 Kurt Otto (1985) 62 Tom Biolo (1979) 62 Bret Bentow (2001) 57 Glen Kucera (1983) 57
2. 4. 5. 6. 7. 8. 9. 10. SIN 1. 2. 3. 4.	Brett Cameron (2009-12)	1. 2. 3. 5. 6. 7. 8. 10.	Connor Bolduc (2014) 82 John Conrad (1967) 75 Austin Dussold (2016) 66 Tom Biolo (1977) 66 Ken Conner (1969) 65 Brett Cameron (2010) 64 Cory Solberg (1989) 63 Kurt Otto (1985) 62 Tom Biolo (1979) 62 Bret Bentow (2001) 57 Glen Kucera (1983) 57
2. 4. 5. 6. 7. 8. 9. 10. SIN 1. 2. 3.	Brett Cameron (2009-12). 186 James Gronowski (1971-74). 186 John Conrad (1965-67). 168 Glen Kucera (1981-84). 167 Cory Solberg (1987-90). 160 Brent Halfmann (2004-07). 147 Darcy Dahlem (1991-93). 138 Austin Dussold (2016-17). 118 Ken Conner (1969-70). 155 GLE-SEASON PATS MADE Brandon Hellevang (2007). 53 Jeff Glas (2005). 46 Cameron Peterka (2000). 43 Zeb Miller (2012). 42 Brandon Hellevang (2008). 40	1. 2. 3. 5. 6. 7. 8. 10. SIN 1. 2.	Connor Bolduc (2014)
2. 4. 5. 6. 7. 8. 9. 10. SIN 1. 2. 3. 4.	Brett Cameron (2009-12)	1. 2. 3. 5. 6. 7. 8. 10.	Connor Bolduc (2014) 82 John Conrad (1967) 75 Austin Dussold (2016) 66 Tom Biolo (1977) 66 Ken Conner (1969) 65 Brett Cameron (2010) 64 Cory Solberg (1989) 63 Kurt Otto (1985) 62 Tom Biolo (1979) 62 Bret Bentow (2001) 57 Glen Kucera (1983) 57
2. 4. 5. 6. 7. 8. 9. 10. SIN 1. 2. 3. 4.	Brett Cameron (2009-12)	1. 2. 3. 5. 6. 7. 8. 10. SIN 1. 2.	Connor Bolduc (2014)
2. 4. 5. 6. 7. 8. 9. 10. SIN 1. 2. 3. 4. 5.	Brett Cameron (2009-12)	1. 2. 3. 5. 6. 7. 8. 10. SIN 1. 2. 3.	Connor Bolduc (2014)
2. 4. 5. 6. 7. 8. 9. 10. SIN 1. 2. 3. 4. 5.	Brett Cameron (2009-12)	1. 2. 3. 5. 6. 7. 8. 10. SIN 1. 2. 3. 4.	Connor Bolduc (2014)
2. 4. 5. 6. 7. 8. 9. 10. SIN 1. 2. 3. 4. 5.	Brett Cameron (2009-12)	1. 2. 3. 5. 6. 7. 8. 10. SIN 1. 2. 3. 4. 5.	Connor Bolduc (2014)
2. 4. 5. 6. 7. 8. 9. 10. SIN 1. 2. 3. 4. 5.	Brett Cameron (2009-12)	1. 2. 3. 5. 6. 7. 8. 10. SIN 1. 2. 3. 4. 5. 6.	Connor Bolduc (2014)
2. 4. 5. 6. 7. 8. 9. 10. SIN 1. 2. 3. 4. 5.	Brett Cameron (2009-12)	1. 2. 3. 5. 6. 7. 8. 10. SIN 1. 2. 3. 4. 5. 6. 7.	Connor Bolduc (2014)
2. 4. 5. 6. 7. 8. 9. 10. SIN 1. 2. 3. 4. 5.	Brett Cameron (2009-12)	1. 2. 3. 5. 6. 7. 8. 10. SIN 1. 2. 3. 4. 5. 6. 7. 8.	Connor Bolduc (2014)



Jeff Glas set the single-season UND record with field goals made when he connected on 26 during the 2005 season.

All special teams records date back to 1954 unless noted.



ALL-TIME NORTH DAKOTA KICKOFF AND PUNT RETURNS FOR TOUCHDOWNS

DATE	OPPONENT	LOCATION	GAME RESULT	TYPE	PLAYER	YARDS
Oct. 29, 2016	Weber State	Grand Forks	W, 27-19	Kickoff (opening)	John Santiago	100
Oct. 18, 1969	North Dakota State	Fargo, N.D.	L, 14-64	Kickoff	Dan Martinsen	100
Oct. 27, 2018	Weber State	Grand Forks	L, 35-30	Kickoff	Evan Holm	99
Oct. 5, 2013	Idaho State	Pocatello, Idaho	W, 28-25	Kickoff	Greg Hardin	99
Nov. 3, 2012	Southern Utah	Grand Forks	W, 33-29	Kickoff	Greg Hardin	98
Sep. 20, 1997	South Dakota State	Grand Forks	W, 28-7	Kickoff (opening)	Chris Schrantz	96
Sep. 26, 2009	Stephen F. Austin	Nacogdoches, Texas	L, 31-65	Kickoff	Ismael Bamba	95
Sep. 22, 1984	South Dakota State	Brookings, S.D.	W, 46-7	Kickoff (opening)	Tracy Martin	95
Sep. 3, 2005	West Chester	Grand Forks	W, 41-7	Kickoff	Weston Dressler	93
Oct. 19, 1963	North Dakota State	Fargo, N.D.	W, 21-7	Kickoff	Stan Wright	92
Oct. 7, 2000	Morningside	Grand Forks	W, 54-6	Kickoff	Dan Graf	91
Aug. 29, 2013	Valparaiso	Grand Forks	W, 69-10	Kickoff	Greg Hardin	90
Oct. 12, 2002	North Dakota State	Fargo, N.D.	W, 12-6	Kickoff	Jamel Alkins	90
Oct. 19, 1974	North Dakota State	Grand Forks	W, 31-20	Kickoff	Ron "Magic" Gustafson	90
Sep. 27, 1986	South Dakota State	Grand Forks	L, 21-52	Kickoff	Tracy Martin	85
Oct. 17, 1981	Nebraska-Omaha	Omaha, Neb.	L, 19-21	Kickoff	Wayne Pratt	84
Sep. 30, 1961	Morningside	Grand Forks	W, 49-15	Kickoff	Bill Haberkorn	75
Oct. 8, 1994	MSU, Mankato	Mankato, Minn.	W, 17-16	Kickoff	Karl Carlson	69
Oct. 1, 2005	St. Cloud State	Grand Forks	W, 37-14	Kickoff*	Tyler Dahlen	40
DATE	OPPONENT	LOCATION	GAME RESULT	TYPE	PLAYER	YARDS
Oct. 11, 2014	Portland State	Grand Forks	W, 24-16	Punt	Alex Tillman	95
Aug. 29, 2002	UM-Crookston	Grand Forks	W, 57-0	Punt	Riza Mahmoud	87
Sep. 24, 2005	Augustana	Grand Forks	W, 52-3	Punt	Weston Dressler	86
Sep. 10, 2011	Idaho	Moscow, Idaho	L, 14-44	Punt	Erik Mersereau	79
Sep. 17, 1966	Montana	Missoula, Mont.	W, 17-10	Punt	Bill Predovich	77
Sep. 9, 1967	Northern Arizona	Flagstaff, Ariz.	L, 10-39	Punt	Pete Gilbert	73
Nov. 29, 2003	Winona State	Grand Forks	W, 36-29	Punt	Travis Lueck	73
Nov. 12, 1983	Morningside	Grand Forks	W, 20-7	Punt	Pat Juhl	72
Oct. 5, 1963	Morningside	Grand Forks	W, 16-10	Punt	Bob Glas	70
Aug. 27, 2005	Central Washington	Ellensburg, Wash.	W, 44-20	Punt	Weston Dressler	66
Oct. 31, 1970	Northern Iowa	Grand Forks	W, 41-6	Punt	Dan Martinsen	66
Oct. 20, 1962	North Dakota State	Grand Forks	W, 19-10	Punt	Bob Glas	65
Oct. 28, 2017	Portland State	Portland	W, 48-21	Punt	John Santiago	64
Aug. 29, 2013	Valparaiso	Grand Forks	W, 69-10	Punt	Kenny Golladay	64
Sep. 27, 1969	South Dakota	Vermillion, S.D.	W, 35-26	Punt	Dan Martinsen	62
Sep., 25, 2010	Northwestern State	Grand Forks	W, 49-24	Punt	Josh Murray	60
Oct. 7, 2000	Morningside	Grand Forks	W, 54-6	Punt	Dan Graf	59
Nov. 10, 1962	South Dakota	Grand Forks	W, 12-11	Punt	Ed Stevens	59
Sep. 24, 1966	Idaho State	Grand Forks	W, 41-0	Punt	Bill Predovich	56
Sep. 20, 2003	Augustana	Grand Forks	W, 13-3	Punt	Travis Lueck	51
Oct. 10, 1964	South Dakota State	Brookings, S.D.	W, 35-28	Punt	Dave Osborn	50
Oct. 29, 2005	Nebraska-Omaha	Grand Forks	L, 19-20	Punt	Weston Dressler	49
Aug. 29, 2002 Oct. 28, 1995	UM-Crookston Morningside	Grand Forks Sioux City, Iowa	W, 57-0 W, 44-21	Punt Punt	Riza Mahmoud James Cheatham	43 41



John Santiago took the opening kickoff in the 2016 clash against Weber State back all 100 yards for a touchdown to tie the UND record held by Dan Martinsen. Martinsen's 100-yard effort came against the Bison in 1969 and held up for just over 47 years.



DIVISION I CAREER RECORDS (SINCE 2008)

	DIV	1310	IN I CAREER RECORDS (SINCE 20	JUOJ	
CAR	EER RUSHING ATTEMPTS	CAF	REER PASSES ATTEMPTED		Blair Townsend (2010-13) 69
1.	John Santiago (2015-18) 622	1.	Keaton Studsrud (2014-17)765	10.	De'mun Mercer (2016-17)
2.	Brady Oliveira (2015-18)500	2.	Jake Landry (2008-10)		
	Jake Miller (2010-13)	3.	Joe Mollberg (2012-16)		REER RECEIVING YARDS
	Mitch Sutton (2009-12)	4. 5.	Ryan Bartels (2012-16) 334 Danny Freund (2008) 302	1. 2.	Greg Hardin (2010-13)
5. 6.	Jer Garman (2011-14)	5. 6.	Nate Ketteringham (2018-pres.) 291	2. 3.	Kenny Golladay (2012-13)
7.	Keaton Studsrud (2014-17)274	7.	Brent Goska (2008-11)	3. 4.	Jameer Jackson (2011-13)
8.	Kyle Norberg (2014-17)	8.	Braden Hanson (2012)	5.	Ismael Bamba (2008-09) 1,169
9.	Jake Landry (2008-10)	9.	Marcus Hendrickson (2009-12) 206	6.	R.J. McGill (2010-14) 1,092
10.	James Johannesson (2017-pres.) 134	10.	Joey Bradley (2011)	7.	De'mun Mercer (2016-17) 1,061
				8.	Travis Toivonen (2016-pres.)1,035
	EER RUSHING YARDS			9.	Brady Trenbeath (2008)
1.	John Santiago (2015-18)		REER PASSES COMPLETED	10.	Blair Townsend (2010-13)
2.	Brady Oliveira (2015-18)	1. 2.	Keaton Studsrud (2014-17)	CAE	REER TOUCHDOWN RECEPTIONS
3. 4.	Jake Miller (2010-13)	2. 3.	Jake Landry (2008-10)	1.	Greg Hardin (2010-13)
	Mitch Sutton (2009-12)	4.	Danny Freund (2008)	2.	Noah Wanzek (2016-pres.)14
6.	Jer Garman (2011-14) 1,371	5.	Ryan Bartels (2012-16)	3.	Kenny Golladay (2012-13)9
7.	James Johannesson (2017-pres.) 899	6.	Braden Hanson (2012)	4.	Brady Trenbeath (2008)8
8.	Keaton Studsrud (2014-17) 657	7.	Nate Ketteringham (2018-pres.) 158	5.	Ismael Bamba (2008-09)7
9.	Kyle Norberg (2014-17)	8.	Brent Goska (2008-11)		Jameer Jackson (2011-13)7
10.	Brent Goska (2008-11)	9.	Marcus Hendrickson (2009-12) 102		Luke Stanley (2014-pres.)
		10.	Joey Bradley (2011)	8.	Alex Nicholas (2008)
		C A F	DEED DASCING VADDS	10	Travis Toivonen (2016-pres.)
	The state of the s	1.	REER PASSING YARDS Keaton Studsrud (2014-17) 5,452	10.	Ryan Konrath (2008-09)
		2.	Jake Landry (2008-10)		De'mun Mercer (2016-17)
_		3.	Joe Mollberg (2012-16)		Garett Maag (2018-pres.)5
		4.	Danny Freund (2008)		Carett mady (2010 press)
		5.	Ryan Bartels (2012-16) 2,246	CAR	REER TOTAL TOUCHDOWNS SCORED
1		6.	Braden Hanson (2012) 1,946	1.	Greg Hardin (2010-13)
		7.	Nate Ketteringham (2018-pres.) 1,845	2.	John Santiago (2015-18)
		8.	Brent Goska (2008-11) 1,525	3.	Jake Miller (2010-13)
		9.	Marcus Hendrickson (2009-12) 1,435	4.	Brady Oliveira (2015-18)
		10.	Joey Bradley (2011)	5.	Mitch Sutton (2009-12)
		CAE	REER TOUCHDOWN PASSES	6. 7.	Josh Murray (2008, 2010)
		1.	Keaton Studsrud (2014-17)	8.	Keaton Studsrud (2014-17)
		2.	Jake Landry (2008-10)	9.	Kenny Golladay (2012-13)
		3.	Danny Freund (2008)		Adam Shaugabay (2011-14)
		4.	Nate Ketteringham (2018-pres.)16		
		5.	Braden Hanson (2012)		REER TOTAL POINTS SCORED
	AN MARKET NO.	_	Marcus Hendrickson (2009-12)	1.	Reid Taubenheim (2014-17)
		7.	Ryan Bartels (2012-16)	2.	Zeb Miller (2010-13)
		8.	Brent Goska (2008-11)	3.	Greg Hardin (2010-13)
1		9. 10	Joe Mollberg (2012-16)	4. 5.	John Santiago (2015-18)
М.		10.	Andrew Zimmerman (2017-pres.)3	6.	Brandon Hellevang (2008-09)
				7.	Brady Oliveira (2015-18)
		CAF	REER COMPLETION PCT.	8.	Mitch Sutton (2009-12)
		(Mir	a. 20 attempts)	9.	Josh Murray (2008, 2010)108
Keat	on Studsrud (2014-17) holds UND's Division I	1.	Danny Freund (2008) 71.9	10.	Noah Wanzek (2016-pres.)86
	rds for pass completions (428), passing yards	2.	Braden Hanson (2012)		
	52) and passing touchdowns (36). The three-year	3.	Jake Landry (2008-10)		REER ALL-PURPOSE YARDS
	er also led UND to the 2016 Big Sky Championship program's first berth in the FCS Playoffs.	4. 5.	Brent Goska (2008-11)	1.	John Santiago (2015-18) 6,567 Greg Hardin (2010-13) 5,052
ana	programs first berth in the FCS Playons.	5. 6.	Ryan Bartels (2012-16)56.9	2. 3.	Brady Oliveira (2015-18)
		7.	Keaton Studsrud (2014-17)55.9	3. 4.	Josh Murray (2008, 2010)
CAR	EER RUSHING TOUCHDOWNS	8.	Nate Ketteringham (2018-pres.)54.3	5.	Jake Miller (2010-13)
1.	John Santiago (2015-18)	9.	Joey Bradley (2011)	6.	Mitch Sutton (2009-12) 2,340
2.	Jake Miller (2010-13)	10.	Andrew Zimmeran (2017-pres.)51.0	7.	Dominique Hawkins (2008-11) 2,022
3.	Brady Oliveira (2015-18)				R.J. McGill (2010-14)
	Mitch Sutton (2009-12)		REER RECEPTIONS	9.	Ismael Bamba (2008-09) 1,909
_	Josh Murray (2008, 2010)	1.	Greg Hardin (2010-13)	10.	Noah Wanzek (2016-pres.)1,721
6. 7.	Keaton Studsrud (2014-17) 12 Adam Shaugabay (2011-14) 10	2. 3.	Noah Wanzek (2016-pres.)	۵۱۱ μ	ecords date back to the program's first Division I
7. 8.	Jer Garman (2011-14)	3. 4.	Kenny Golladay (2012-13)		on in 2008
9.	James Johannesson (2017-pres.)8	5.	R.J. McGill (2010-14)	5503	
	Nate Ketteringham (2018-pres.)6	6.	Travis Toivonen (2016-pres.)91		
		7.	Ismael Bamba (2008-09)		

8. Brady Trenbeath (2008) 69



DIVISION I SINGLE-SEASON SEASON RECORDS (SINCE 2008)

TOUCHDOWN PASSES

RU!	SHING ATTEMPTS
1.	John Santiago (2015)
2.	Jake Miller (2011)
3.	Josh Murray (2008)
4.	John Santiago (2016)
5.	Jer Garman (2014)
6.	Brady Oliveira (2016)
7.	Brady Oliveira (2018)
8.	Mitch Sutton (2009)149
9.	Josh Murray (2010)
10.	John Santiago (2017)
	SHING YARDS
1.	John Santiago (2015) 1,459
2.	Josh Murray (2008) 1,146
3.	John Santiago (2016)
4.	Jake Miller (2011)
5.	Brady Oliveira (2018)
6.	Brady Oliveira (2016)
7.	Jer Garman (2014)
8.	John Santiago (2017)
9.	Mitch Sutton (2009)
10.	Josh Murray (2010)
RUS	SHING TOUCHDOWNS
1.	John Santiago (2015)
2.	Jake Miller (2011)
3.	Josh Murray (2008)
4.	Mitch Sutton (2012)
5.	Brady Oliveira (2016)
6.	Adam Shaugabay (2013)
	Brady Oliveira (2018)8
8.	Jer Garman (2014)7
	John Santiago (2016)
10.	Mitch Sutton (2009)6
	Nate Ketteringham (2018)6

ST DANGTA

Current Detroit Lion Kenny Golladay set UND's Division I record for single-season receptions in 2013 when he hauled in 69 passes as a sophomore.

1.	Danny Freund (2008)
2.	Nate Ketteringham (2018)16
3.	Braden Hanson (2012)
_	Marcus Hendrickson (2012)
5. 6.	Keaton Studsrud (2016) 14 Jake Landry (2009) 12
0.	Keaton Studsrud (2015)
8.	Jake Landry (2010)
9.	Brent Goska (2011)9
10.	Ryan Bartels (2013)8
	Keaton Studsrud (2017)
	S ATTEMPTS
1. 2.	Danny Freund (2008)
2. 3.	Nate Ketteringham (2018) 289
4 .	Keaton Studsrud (2016)
5.	Keaton Studsrud (2017)
6.	Joe Mollberg (2013)241
7.	Braden Hanson (2012)
8.	Ryan Bartels (2013)
9.	Jake Landry (2010)
10.	Keaton Studsrud (2015)
DAC	S COMPLETIONS
1.	Danny Freund (2008)
2.	Jake Landry (2009)
3.	Braden Hanson (2012)
4.	Nate Ketteringham (2018) 158
5.	Keaton Studsrud (2017)
6.	Keaton Studsrud (2016)
7.	Joe Mollberg (2013)
8.	Ryan Bartels (2013)
9. 10.	Jake Landry (2010) 110 Keaton Studsrud (2015) 99
10.	Reaton Studsiud (2013)
PAS	SING YARDS
PAS 1.	SING YARDS Danny Freund (2008) 2,379
	Danny Freund (2008) 2,379 Keaton Studsrud (2016)
1. 2. 3.	Danny Freund (2008) 2,379 Keaton Studsrud (2016) 2,027 Jake Landry (2009) 1,968
1. 2. 3. 4.	Danny Freund (2008) 2,379 Keaton Studsrud (2016) 2,027 Jake Landry (2009) 1,968 Braden Hanson (2012) 1,964
1. 2. 3. 4. 5.	Danny Freund (2008) 2,379 Keaton Studsrud (2016) 2,027 Jake Landry (2009) 1,968 Braden Hanson (2012) 1,964 Keaton Studsrud (2017) 1,887
1. 2. 3. 4. 5.	Danny Freund (2008) 2,379 Keaton Studsrud (2016) 2,027 Jake Landry (2009) 1,968 Braden Hanson (2012) 1,964 Keaton Studsrud (2017) 1,887 Nate Ketteringham (2018) 1,835
1. 2. 3. 4. 5. 6. 7.	Danny Freund (2008) 2,379 Keaton Studsrud (2016) 2,027 Jake Landry (2009) 1,968 Braden Hanson (2012) 1,964 Keaton Studsrud (2017) 1,887 Nate Ketteringham (2018) 1,835 Joe Mollberg (2013) 1,729
1. 2. 3. 4. 5.	Danny Freund (2008) 2,379 Keaton Studsrud (2016) 2,027 Jake Landry (2009) 1,968 Braden Hanson (2012) 1,964 Keaton Studsrud (2017) 1,887 Nate Ketteringham (2018) 1,835 Joe Mollberg (2013) 1,729 Ryan Bartels (2013) 1,396
1. 2. 3. 4. 5. 6. 7. 8.	Danny Freund (2008) 2,379 Keaton Studsrud (2016) 2,027 Jake Landry (2009) 1,968 Braden Hanson (2012) 1,964 Keaton Studsrud (2017) 1,887 Nate Ketteringham (2018) 1,835 Joe Mollberg (2013) 1,729
1. 2. 3. 4. 5. 6. 7. 8. 9.	Danny Freund (2008) 2,379 Keaton Studsrud (2016) 2,027 Jake Landry (2009) 1,968 Braden Hanson (2012) 1,964 Keaton Studsrud (2017) 1,887 Nate Ketteringham (2018) 1,835 Joe Mollberg (2013) 1,729 Ryan Bartels (2013) 1,396 Jake Landry (2010) 1,328 Marcus Hendrickson (2012) 1,304
1. 2. 3. 4. 5. 6. 7. 8. 9. 10. CON	Danny Freund (2008) 2,379 Keaton Studsrud (2016) 2,027 Jake Landry (2009) 1,968 Braden Hanson (2012) 1,964 Keaton Studsrud (2017) 1,887 Nate Ketteringham (2018) 1,729 Ryan Bartels (2013) 1,729 Ryan Bartels (2013) 1,396 Jake Landry (2010) 1,328 Marcus Hendrickson (2012) 1,304
1. 2. 3. 4. 5. 6. 7. 8. 9. 10. CON (100	Danny Freund (2008) 2,379 Keaton Studsrud (2016) 2,027 Jake Landry (2009) 1,968 Braden Hanson (2012) 1,964 Keaton Studsrud (2017) 1,887 Nate Ketteringham (2018) 1,835 Joe Mollberg (2013) 1,729 Ryan Bartels (2013) 1,396 Jake Landry (2010) 1,328 Marcus Hendrickson (2012) 1,304 **PPLETION PERCENTAGE**
1. 2. 3. 4. 5. 6. 7. 8. 9. 10. CON (1000 1.	Danny Freund (2008) 2,379 Keaton Studsrud (2016) 2,027 Jake Landry (2009) 1,968 Braden Hanson (2012) 1,964 Keaton Studsrud (2017) 1,887 Nate Ketteringham (2018) 1,835 Joe Mollberg (2013) 1,729 Ryan Bartels (2013) 1,396 Jake Landry (2010) 1,328 Marcus Hendrickson (2012) 1,304 MPLETION PERCENTAGE For more attempts) Danny Freund (2008) 71.9
1. 2. 3. 4. 5. 6. 7. 8. 9. 10. CON (100 1. 2.	Danny Freund (2008) 2,379 Keaton Studsrud (2016) 2,027 Jake Landry (2009) 1,968 Braden Hanson (2012) 1,964 Keaton Studsrud (2017) 1,887 Nate Ketteringham (2018) 1,729 Ryan Bartels (2013) 1,729 Ryan Bartels (2013) 1,396 Jake Landry (2010) 1,328 Marcus Hendrickson (2012) 1,304 MPLETION PERCENTAGE For more attempts) Danny Freund (2008) 71.9 Braden Hanson (2012) 68.2
1. 2. 3. 4. 5. 6. 7. 8. 9. 10. CON (1000 1.	Danny Freund (2008) 2,379 Keaton Studsrud (2016) 2,027 Jake Landry (2009) 1,968 Braden Hanson (2012) 1,964 Keaton Studsrud (2017) 1,887 Nate Ketteringham (2018) 1,729 Ryan Bartels (2013) 1,729 Ryan Bartels (2013) 1,396 Jake Landry (2010) 1,328 Marcus Hendrickson (2012) 1,304 MPLETION PERCENTAGE or more attempts) Danny Freund (2008) 71.9 Braden Hanson (2012) 68.2 Jake Landry (2010) 61.8
1. 2. 3. 4. 5. 6. 7. 8. 9. 10. CON (100 1. 2. 3.	Danny Freund (2008) 2,379 Keaton Studsrud (2016) 2,027 Jake Landry (2009) 1,968 Braden Hanson (2012) 1,964 Keaton Studsrud (2017) 1,887 Nate Ketteringham (2018) 1,729 Ryan Bartels (2013) 1,729 Ryan Bartels (2013) 1,396 Jake Landry (2010) 1,328 Marcus Hendrickson (2012) 1,304 MPLETION PERCENTAGE For more attempts) Danny Freund (2008) 71.9 Braden Hanson (2012) 68.2 Jake Landry (2010) 61.8 Ryan Bartels (2013) 61.1
1. 2. 3. 4. 5. 6. 7. 8. 9. 10. CON (100 1. 2. 3. 4.	Danny Freund (2008) 2,379 Keaton Studsrud (2016) 2,027 Jake Landry (2009) 1,968 Braden Hanson (2012) 1,964 Keaton Studsrud (2017) 1,887 Nate Ketteringham (2018) 1,729 Ryan Bartels (2013) 1,729 Ryan Bartels (2013) 1,396 Jake Landry (2010) 1,328 Marcus Hendrickson (2012) 1,304 MPLETION PERCENTAGE or more attempts) Danny Freund (2008) 71.9 Braden Hanson (2012) 68.2 Jake Landry (2010) 61.8
1. 2. 3. 4. 5. 6. 7. 8. 9. 10. CON (100 1. 2. 3. 4. 5.	Danny Freund (2008) 2,379 Keaton Studsrud (2016) 2,027 Jake Landry (2009) 1,968 Braden Hanson (2012) 1,964 Keaton Studsrud (2017) 1,887 Nate Ketteringham (2018) 1,729 Ryan Bartels (2013) 1,396 Jake Landry (2010) 1,328 Marcus Hendrickson (2012) 1,304 MPLETION PERCENTAGE or more attempts) Danny Freund (2008) 71.9 Braden Hanson (2012) 68.2 Jake Landry (2010) 61.8 Ryan Bartels (2013) 61.1 Keaton Studrsrud (2015) 60.0 Brent Goska (2011) 59.9 Keaton Studsrud (2017) 59.5
1. 2. 3. 4. 5. 6. 7. 8. 9. 10. CON 1. 2. 3. 4. 5. 6. 7. 8.	Danny Freund (2008) 2,379 Keaton Studsrud (2016) 2,027 Jake Landry (2009) 1,968 Braden Hanson (2012) 1,964 Keaton Studsrud (2017) 1,887 Nate Ketteringham (2018) 1,729 Ryan Bartels (2013) 1,396 Jake Landry (2010) 1,328 Marcus Hendrickson (2012) 1,304 MPLETION PERCENTAGE or more attempts) Danny Freund (2008) 71.9 Braden Hanson (2012) 68.2 Jake Landry (2010) 61.8 Ryan Bartels (2013) 61.1 Keaton Studrsrud (2015) 60.0 Brent Goska (2011) 59.9 Keaton Studsrud (2017) 59.5 Jake Landry (2009) 59.1
1. 2. 3. 4. 5. 6. 7. 8. 9. 10. CON 1. 2. 3. 4. 5. 6. 7. 8. 9.	Danny Freund (2008) 2,379 Keaton Studsrud (2016) 2,027 Jake Landry (2009) 1,968 Braden Hanson (2012) 1,964 Keaton Studsrud (2017) 1,887 Nate Ketteringham (2018) 1,729 Ryan Bartels (2013) 1,729 Ryan Bartels (2013) 1,396 Jake Landry (2010) 1,328 Marcus Hendrickson (2012) 1,304 MPLETION PERCENTAGE Or more attempts) Danny Freund (2008) 71.9 Braden Hanson (2012) 68.2 Jake Landry (2010) 61.8 Ryan Bartels (2013) 61.1 Keaton Studrsrud (2015) 60.0 Brent Goska (2011) 59.9 Keaton Studsrud (2017) 59.5 Jake Landry (2009) 59.1 Joe Mollberg (2013) 58.5
1. 2. 3. 4. 5. 6. 7. 8. 9. 10. CON 1. 2. 3. 4. 5. 6. 7. 8.	Danny Freund (2008) 2,379 Keaton Studsrud (2016) 2,027 Jake Landry (2009) 1,968 Braden Hanson (2012) 1,964 Keaton Studsrud (2017) 1,887 Nate Ketteringham (2018) 1,729 Ryan Bartels (2013) 1,396 Jake Landry (2010) 1,328 Marcus Hendrickson (2012) 1,304 MPLETION PERCENTAGE or more attempts) Danny Freund (2008) 71.9 Braden Hanson (2012) 68.2 Jake Landry (2010) 61.8 Ryan Bartels (2013) 61.1 Keaton Studrsrud (2015) 60.0 Brent Goska (2011) 59.9 Keaton Studsrud (2017) 59.5 Jake Landry (2009) 59.1
1. 2. 3. 4. 5. 6. 7. 8. 9. 10. CON (100 1. 2. 3. 4. 5. 6. 7. 8. 9. 10.	Danny Freund (2008) 2,379 Keaton Studsrud (2016) 2,027 Jake Landry (2009) 1,968 Braden Hanson (2012) 1,964 Keaton Studsrud (2017) 1,887 Nate Ketteringham (2018) 1,729 Ryan Bartels (2013) 1,729 Ryan Bartels (2013) 1,396 Jake Landry (2010) 1,328 Marcus Hendrickson (2012) 1,304 MPLETION PERCENTAGE Or more attempts) Danny Freund (2008) 71.9 Braden Hanson (2012) 68.2 Jake Landry (2010) 61.8 Ryan Bartels (2013) 61.1 Keaton Studrsrud (2015) 60.0 Brent Goska (2011) 59.9 Keaton Studsrud (2017) 59.5 Jake Landry (2009) 59.1 Joe Mollberg (2013) 58.5 Marcus Hendrickson (2012) 56.0
1. 2. 3. 4. 5. 6. 7. 8. 9. 10. CON (100 1. 2. 3. 4. 5. 6. 7. 8. 9. 10.	Danny Freund (2008) 2,379 Keaton Studsrud (2016) 2,027 Jake Landry (2009) 1,968 Braden Hanson (2012) 1,964 Keaton Studsrud (2017) 1,887 Nate Ketteringham (2018) 1,729 Ryan Bartels (2013) 1,729 Ryan Bartels (2013) 1,396 Jake Landry (2010) 1,328 Marcus Hendrickson (2012) 1,304 MPLETION PERCENTAGE Or more attempts) Danny Freund (2008) 71.9 Braden Hanson (2012) 68.2 Jake Landry (2010) 61.8 Ryan Bartels (2013) 61.1 Keaton Studrsrud (2015) 60.0 Brent Goska (2011) 59.9 Keaton Studsrud (2017) 59.5 Jake Landry (2009) 59.1 Joe Mollberg (2013) 58.5
1. 2. 3. 4. 5. 6. 7. 8. 9. 10. CON (100 1. 2. 3. 4. 5. 6. 7. 8. 9. 10. SINO	Danny Freund (2008) 2,379 Keaton Studsrud (2016) 2,027 Jake Landry (2009) 1,968 Braden Hanson (2012) 1,964 Keaton Studsrud (2017) 1,887 Nate Ketteringham (2018) 1,729 Ryan Bartels (2013) 1,729 Ryan Bartels (2013) 1,396 Jake Landry (2010) 1,328 Marcus Hendrickson (2012) 1,304 MPLETION PERCENTAGE Or more attempts) Danny Freund (2008) 71.9 Braden Hanson (2012) 68.2 Jake Landry (2010) 61.8 Ryan Bartels (2013) 61.1 Keaton Studrsrud (2015) 60.0 Brent Goska (2011) 59.9 Keaton Studsrud (2017) 59.5 Jake Landry (2009) 59.1 Joe Mollberg (2013) 58.5 Marcus Hendrickson (2012) 56.0 GLE-SEASON RECEPTIONS
1. 2. 3. 4. 5. 6. 7. 8. 9. 10. CON (100 1. 2. 3. 4. 5. 6. 7. 8. 9. 10. SINO	Danny Freund (2008) 2,379 Keaton Studsrud (2016) 2,027 Jake Landry (2009) 1,968 Braden Hanson (2012) 1,964 Keaton Studsrud (2017) 1,887 Nate Ketteringham (2018) 1,729 Ryan Bartels (2013) 1,729 Ryan Bartels (2013) 1,396 Jake Landry (2010) 1,328 Marcus Hendrickson (2012) 1,304 MPLETION PERCENTAGE or more attempts) Danny Freund (2008) 71.9 Braden Hanson (2012) 68.2 Jake Landry (2010) 61.8 Ryan Bartels (2013) 61.1 Keaton Studsrud (2015) 60.0 Brent Goska (2011) 59.5 Jake Landry (2009) 59.1 Joe Mollberg (2013) 58.5 Marcus Hendrickson (2012) 56.0 GLE-SEASON RECEPTIONS Kenny Golladay (2013) 69 Brady Trenbeath (2008) 69 Greg Hardin (2013) 69
1. 2. 3. 4. 5. 6. 7. 8. 9. 10. CON (1000 1. 2. 3. 4. 5. 6. 7. 8. 9. 10. SIN (1. 3. 4. 4.	Danny Freund (2008) 2,379 Keaton Studsrud (2016) 2,027 Jake Landry (2009) 1,968 Braden Hanson (2012) 1,964 Keaton Studsrud (2017) 1,887 Nate Ketteringham (2018) 1,729 Ryan Bartels (2013) 1,396 Jake Landry (2010) 1,328 Marcus Hendrickson (2012) 1,304 MPLETION PERCENTAGE or more attempts) Danny Freund (2008) 71.9 Braden Hanson (2012) 68.2 Jake Landry (2010) 61.8 Ryan Bartels (2013) 61.1 Keaton Studrsrud (2015) 60.0 Brent Goska (2011) 59.9 Keaton Studsrud (2017) 59.5 Jake Landry (2009) 59.1 Joe Mollberg (2013) 58.5 Marcus Hendrickson (2012) 56.0 GLE-SEASON RECEPTIONS Kenny Golladay (2013) 69 Brady Trenbeath (2008) 69 Greg Hardin (2013) 67 Greg Hardin (2012) 65
1. 2. 3. 4. 5. 6. 7. 8. 9. 10. CON (1000 1. 2. 3. 4. 5. 6. 7. 8. 9. 10. SIN (1. 3. 4. 5. 5. 6. 7. 8. 9. 10. 9. 10.	Danny Freund (2008) 2,379 Keaton Studsrud (2016) 2,027 Jake Landry (2009) 1,968 Braden Hanson (2012) 1,964 Keaton Studsrud (2017) 1,887 Nate Ketteringham (2018) 1,729 Ryan Bartels (2013) 1,396 Jake Landry (2010) 1,328 Marcus Hendrickson (2012) 1,304 MPLETION PERCENTAGE or more attempts) Danny Freund (2008) 71.9 Braden Hanson (2012) 68.2 Jake Landry (2010) 61.8 Ryan Bartels (2013) 61.1 Keaton Studrsrud (2015) 60.0 Brent Goska (2011) 59.9 Keaton Studsrud (2017) 59.5 Jake Landry (2009) 59.1 Joe Mollberg (2013) 58.5 Marcus Hendrickson (2012) 56.0 GLE-SEASON RECEPTIONS Kenny Golladay (2013) 69 Brady Trenbeath (2008) 69 Greg Hardin (2012) 65 Jameer Jackson (2012) 56
1. 2. 3. 4. 5. 6. 7. 8. 9. 10. CON (1000 1. 2. 3. 4. 5. 6. 7. 8. 9. 10. SIN (1. 3. 4. 4.	Danny Freund (2008) 2,379 Keaton Studsrud (2016) 2,027 Jake Landry (2009) 1,968 Braden Hanson (2012) 1,964 Keaton Studsrud (2017) 1,887 Nate Ketteringham (2018) 1,729 Ryan Bartels (2013) 1,396 Jake Landry (2010) 1,328 Marcus Hendrickson (2012) 1,304 MPLETION PERCENTAGE For more attempts Danny Freund (2008) 71.9 Braden Hanson (2012) 68.2 Jake Landry (2010) 61.8 Ryan Bartels (2013) 61.1 Keaton Studrsrud (2015) 60.0 Brent Goska (2011) 59.9 Keaton Studsrud (2017) 59.5 Jake Landry (2009) 59.1 Joe Mollberg (2013) 58.5 Marcus Hendrickson (2012) 56.0 GLE-SEASON RECEPTIONS Kenny Golladay (2013) 69 Brady Trenbeath (2008) 69 Greg Hardin (2012) 65 Jameer Jackson (2012) 56 Ismael Bamba (2009) 52
1. 2. 3. 4. 5. 6. 7. 8. 9. 10. CON (1000 1. 2. 3. 4. 5. 6. 7. 8. 9. 10. SIN (1. 3. 4. 5. 5. 6. 7. 8. 9. 10. 9. 10.	Danny Freund (2008) 2,379 Keaton Studsrud (2016) 2,027 Jake Landry (2009) 1,968 Braden Hanson (2012) 1,964 Keaton Studsrud (2017) 1,887 Nate Ketteringham (2018) 1,729 Ryan Bartels (2013) 1,396 Jake Landry (2010) 1,328 Marcus Hendrickson (2012) 1,304 MPLETION PERCENTAGE Tor more attempts) Danny Freund (2008) 71.9 Braden Hanson (2012) 68.2 Jake Landry (2010) 61.8 Ryan Bartels (2013) 61.1 Keaton Studrsrud (2015) 60.0 Brent Goska (2011) 59.9 Keaton Studsrud (2017) 59.5 Jake Landry (2009) 59.1 Joe Mollberg (2013) 58.5 Marcus Hendrickson (2012) 56.0 GLE-SEASON RECEPTIONS Kenny Golladay (2013) 69 Brady Trenbeath (2008) 69 Greg Hardin (2012) 56 Ismael Bamba (2009) 52 Jameer Jackson (2012) 56 Ismael Bamba (2009) 52 Jameer Jackson (2013) 52
1. 2. 3. 4. 5. 6. 7. 8. 9. 10. CON (1000 1. 2. 3. 4. 5. 6. 7. 8. 9. 10. SIN (1. 3. 4. 5. 5. 6. 7. 8. 9. 10. 9. 10.	Danny Freund (2008) 2,379 Keaton Studsrud (2016) 2,027 Jake Landry (2009) 1,968 Braden Hanson (2012) 1,964 Keaton Studsrud (2017) 1,887 Nate Ketteringham (2018) 1,729 Ryan Bartels (2013) 1,396 Jake Landry (2010) 1,328 Marcus Hendrickson (2012) 1,304 MPLETION PERCENTAGE For more attempts Danny Freund (2008) 71.9 Braden Hanson (2012) 68.2 Jake Landry (2010) 61.8 Ryan Bartels (2013) 61.1 Keaton Studrsrud (2015) 60.0 Brent Goska (2011) 59.9 Keaton Studsrud (2017) 59.5 Jake Landry (2009) 59.1 Joe Mollberg (2013) 58.5 Marcus Hendrickson (2012) 56.0 GLE-SEASON RECEPTIONS Kenny Golladay (2013) 69 Brady Trenbeath (2008) 69 Greg Hardin (2012) 65 Jameer Jackson (2012) 56 Ismael Bamba (2009) 52

10.	Greg Hardin (2011)
REC	CEIVING YARDS
1.	Greg Hardin (2013) 1,153
2.	Greg Hardin (2012)
	•
3.	Kenny Golladay (2013)
4.	Brady Trenbeath (2008)
	Ismael Bamba (2009)859
6.	Greg Hardin (2010)
7.	Jameer Jackson (2012) 709
8.	Noah Wanzek (2018) 685
9.	Noah Wanzek (2017) 648
10.	De'mun Mercer (2016)
10.	De man Mercer (2010)
	JCHDOWN RECEPTIONS
1.	Greg Hardin (2012)
2.	Greg Hardin (2010)9
3.	Kenny Golladay (2013)
	Brady Trenbeath (2008)
5.	Jameer Jackson (2012)
	Alex Nichols (2008)6
	Noah Wanzek (2018) 6
8.	Greg Hardin (2013)5
0.	Luke Stanley (2015)
	Noah Wanzek (2015)
	Garett Maag (2018)
	TAL TOUCHDOWNS SCORED
1.	John Santiago (2015)16
2.	Greg Hardin (2012)
3.	Jake Miller (2011)
4.	Josh Murray (2008)
5.	Mitch Sutton (2012)
6.	Greg Hardin (2010)
0.	
0	Brady Oliveira (2016)10
8.	Kenny Golladay (2013)
	John Santiago (2016)
10.	Brady Trenbeath (2008)
	Adam Shaugabay (2008)
TO	TAL POINTS SCORED
1.	John Santiago (2015) 96
2.	Greg Hardin (2012)
3.	Reid Taubenheim (2016)
3. 4.	Jake Miller (2011)
5.	Zeb Miller (2012)
6.	Reid Taubenheim (2017)
7.	Zeb Miller (2011)
8.	Reid Taubenheim (2015)
9.	Josh Murray (2008)
	Brandon Hellevang (2009) 72
ΔΙΙ	-PURPOSE YARDS
1.	John Santiago (2015)
2.	Greg Hardin (2013)
3.	John Santiago (2017)
3.	Greg Hardin (2012) 1,668
5.	John Santiago (2016) 1,600
6.	Josh Murray (2008)
7.	Ismael Bamba (2009)
8.	Josh Murray (2010)
9.	Jake Miller (2011)
و. 10.	Brady Oliveira (2018)
10.	Diady Olivella (2010)
All re	ecords date back to 1954 unless noted.



DIVISION I OVERALL SEASON RECORDS (SINCE 2008)



Linebacker Will Ratelle (2011-15) racked up 266 career tackles during his UND tenure. The inside linebacker also holds DI records for single-season solo tackles (63) and single-season assisted tackles (61).

CAREER SOLO TACKLES

١.	Dominique Hawkins (2008-11)	
2.	Cole Reyes (2013-17)14	46
3.	Will Ratelle (2011-15)	38
4.	Dan Hendrickson (2009-11)	25
5.	Chavon Mackey (2010-13)	16
6.	Baylee Carr (2011-14)	
7.	Kris Ankenbauer (2008-10)	06
8.	Garrison Goodman (2010-13)	
9.	Joel Schwenzfeier (2008-10)	
10.	Ben Peters (2011-14)	36
CAI	REER ASSISTED TACKLES	
1.	Will Ratelle (2011-15)	28
2.	Connor O'Brien (2014-16)	
3.	Jake Disterhaupt (2014-17)	82
4.	Cole Reyes (2013-17)	79
5.	Taj Rich (2012-16)	
	Ben Peters (2011-14)	78
7.	Baylee Carr (2011-14)	74
8.	Garrison Goodman (2010-13)	
9.	Dayo Idowu (2012-15)	
10.	Dylan Bakker (2014-16)	50
CAI	REER TOTAL TACKLES	
1.	Will Ratelle (2011-15)	66
2.	Cole Reyes (2013-17)	25
3.	Dominique Hawkins (2008-11)	95
4.	Baylee Carr (2011-14)	83
5.	Dan Hendrickson (2009-11)	72
6.	Garrison Goodman (2010-13)	70
7.	Chavon Mackey (2010-13)16	67
8.	Jake Disterhaupt (2014-17)	65
9.	Ben Peters (2011-14)16	
10.	Kris Ankenbauer (2008-10)	44
CAI	REER SACKS	
1.	Ross Brenneman (2009-12)18	3.5
2.	Mason Bennett (2016-pres.)	.5
3.	Dominique Bennet (2010-13)13	3.0
4.	Brandon Dranka (2014-17)	
	Ryan Kawowski (2008-10)	
6.	Jake Disterhaupt (2014-17)10	
7.	Austin Cieslak (2015-18)9	
8.	Jay Nelson (2009-12)9	
9.	Drew Greely (2014-17)	
	Duian Labor (2012-16)	

CAI	REER PASS BREAKUPS
1.	Deion Harris (2014-18)
2.	Dominique Hawkins (2008-11)
3.	Joel Schwenzfeier (2008-10)
4.	Chavon Mackey (2010-13)
5.	Cole Reyes (2013-17)
5. 6.	
	Kenny Watkins (2008-11)
7.	Torrey Hunt (2016-17)
8.	Evan Holm (2016-pres.)
	Jordan Canady (2017-pres.)14
10.	Baylee Carr (2012-16)
CAI	REER INTERCEPTIONS (Since 1966)
1.	Joel Schwenzfeier (2008-10)
2.	Deion Harris (2014-18)
3.	Dominique Hawkins (2008-11)
4.	Cole Reyes (2013-17)
5.	Torrey Hunt (2016-17)
٦.	Chavon Mackey (2010-13)
_	Jordan Canady (2017-pres.)
7.	Erik Mersereau (2009-12)
	Mitch Kudrna (2008-11)
	Daryl Brown (2011-13)
	Brian Labat (2012-16)
	Kenny Watkins (2008-11)
	Will Lewis (2012-13)
SIN	GLE-SEASON SOLO TACKLES
1.	Will Ratelle (2015)
2.	Dan Hendrickson (2011)
3.	
٥.	Dylan Bakker (2016)
_	Dan Hendrickson (2010)
5.	Cole Reyes (2015)
6.	Curtis Dublanko (2009)
7.	Dominique Hawkins (2010) 46
8.	Will Ratelle (2014) 45
	Baylee Carr (2014)
10.	Dominique Hawkins (2008)
	Cole Reyes (2016)
	, , , , , , , , , , , , , , , , , , , ,
SIN	GLE-SEASON ASSISTED TACKLES
1.	Will Ratelle (2014)
2.	Taj Rich (2014)
3.	Will Ratelle (2015)
4.	Dylan Bakker (2016)
5.	Connor O'Brien (2015)
6.	Connor O'Brien (2016) 41
7.	Jake Rastas (2017)
8.	Dayo Idowu (2014) 35
9.	Jake Disterhaupt (2017)
10.	Chuck Flowers (2017)
	Ben Peters (2012)
	Garrisoon Goodman (2013)
	, , , , , , , , , , , , , , , , , , ,
SIN	GLE-SEASON TOTAL TACKLES
1.	Will Ratelle (2015)
2.	Will Ratelle (2014)
3.	Dyan Bakker (2016)
4.	Taj Rich (2014)
5.	Dan Hendrickson (2010)
6.	Dan Hendrickson (2011)

_	Garrett Reineke (2014)
6.	Dominique Bennett (2012)
	Ryan Kasowski (2009)
9.	Jay Nelson (2011)
۶.	Ross Brenneman (2012)
	Ross Brenneman (2010)
	Will Ratelle (2015)
	Jake Disterhaupt (2015)4.0
SIN	GLE-SEASON PASS BREAKUPS
1.	Deion Harris (2016)
	Deion Harris (2015)
3.	Torrey Hunt (2016)
4.	Cole Reyes (2016)
5.	Evan Holm (2018)10
6.	Alex Tillman (2014)9
	Drake Otto (2008)9
8.	Joel Schwenzfeier (2008)8
	Joel Schwenzfeier (2009)8
10.	Chris Hall (2010)
	Dominique Hawkins (2008)
	Zach Arnell (2016)
	Joel Schwenzfeier (2010)
	Baylee Carr (2014)
	Dominique Hawkins (2011)
	Chavon Mackey (2012) 7 Kenn Watkins (2011) 7
	Jordan Canady (2018)
	Deion Harris (2018)
	DEIOII Hairis (2010)/
SIN	GLE-SEASON INTERCEPTIONS
(Sin	ce 1966)

S

Sind	TE 1966)
	Deion Harris (2016)
	Joel Schwenzfeier (2009)
3.	Joel Schwenzfeier (2010)
ŀ.	Torrey Hunt (2016)
	Cole Reyes (2016)
	Dominique Hawkins (2008)
	Jordan Canady (2018)
3.	Mitch Kundrna (2011)
	Dominique Hawkins (2009)
	Daryl Brown (2011)
	Deion Harris (2015)
	Chris Hall (2010)
	Joel Schwenzfeier (2008)
	Cam Hunt (2017)
	Kenny Watkins (2009)
	Brian Labat (2016)
	Chuck Flowers (2017)

All top 10 lists on this page are for regular season games only. Defensive records date back to 1977 unless otherwise noted.

SINGLE-SEASON SACKS

2.

Jake Rastas (2017) 73 Garrison Goodman (2013)...... 72

Mason Bennett (2018) 9.0 Ross Brenneman (2011) 8.5

Austin Cieslak (2018).................6.5 Dominique Bennett (2013)................5.0



DIVISION I OVERALL SEASON RECORDS (SINCE 2008)

CAF	REER PATS MADE
1.	Zeb Miller (2010-13)131-136
2.	Reid Taubenheim (2014-17)
3.	Brandon Hellevang (2008-09) 67-69
4.	Brady Leach (2018-pres.)
4.	Tanner Naastad (2011-13)
CAF	REER FIELD GOALS MADE
1.	Reid Taubenheim (2014-17) 60/82
2.	Zeb Miller (2010-13)
3.	Brandon Hellevang (2008-09)
CAF	REER PUNTS
1.	Brett Cameron (2009-12)186
2.	Austin Dussold (2016-17)
3.	Mitch Meindel (2013-15,17) 99
4.	Brandon Hellevang (2008-09) 96
5.	Connor Bolduc (2014,16) 82
SIN	GLE-SEASON PATS MADE
1.	Zeb Miller (2012)
2.	Reid Taubenheim (2016) 41
3.	Brandon Hellevang (2008) 40
4.	Reid Taubenheim (2015)
5.	Brady Leach (2018)35
6.	Reid Taubenheim (2017) 32
7.	Zeb Miller (2010)
	Zeb Miller (2011)
9.	Zeb Miller (2013)
	Brandon Hellevang (2009) 27
SIN	GLE-SEASON FIELD GOALS MADE
1.	Reid Taubenheim (2014)
	Reid Taubenheim (2016)
3.	Brandon Hellevang (2009)
	Reid Taubenheim (2017)
	Zeb Miller (2011)
6.	Reid Taubenheim (2015)
7.	Zeb Miller (2012)
8.	Zeb Miller (2013)9
	Zeb Miller (2010)9
	,
	1. 2. 3. 4. 4. CAF 1. 2. 3. 4. 5. 5. SIN 1. 2. 3. 4. 5. 6. 7. 9. SIN 1. 3.

10.	Brady Leach (2018)8
CAF	REER PUNTING AVERAGE (Min. 70 att.)
1.	Mitch Meindel (2013-15,17) 43.14
2.	Brandon Hellevang (2008-09) 41.95
3.	Austin Dussold (2016-17) 41.14
4.	Brett Cameron (2009-12) 40.60
5.	Connor Bolduc (2014,16) 39.05
SIN	GLE-SEASON PUNTS
1.	Connor Bolduc (2014)
2.	Austin Dussold (2016)
3.	Brett Cameron (2010)
4.	Brett Cameron (2011) 60
5.	Brandon Hellevang (2009) 53
6.	Brett Cameron (2012)
	Austin Dussold (2017)
	Cade Peterson (2018)52
9.	Mitch Meindel (2015) 51
10.	Mitch Meindel (2013) 48
SIN	GLE-SEASON PUNTING AVERAGE
1.	Brett Cameron (2009)
2.	Mitch Meindel (2015)
3.	Brandon Hellevang (2009)
э.	Dianuon nelievang (2009) 42.00



Reid Taubenheim (2014-17) connected on 60 career field goals during his UND career. He led all FCS placekickers during that four-year span and ranks third all-time on UND's career charts.

All special teams records date back to 1954 unless noted.

 Brett Cameron (2012)
 42.12

 Austin Dussold (2016)
 42.11

 Mitch Meindel (2013)
 41.71

Brandon Hellevang (2008) 41.14

DIVISION I RECORDS (SINCE 2008)

LON	NGEST RUSHES (70-plus yards)	
1.	James Johannesson at Sacramento State (Oct. 20, 2018)	90
2.	John Santiago at UC Davis (Sept. 30, 2017)	81
	John Santiago vs. Northern Colorado (Nov. 14, 2015)	81
4.	John Santiago at Montana (Oct. 24, 2015)	80
5.	Jer Garman vs. Northern Arizona (Nov. 15, 2014)	78
6.	Austin Gordon at Sacramento State (Oct. 8, 2016)	76
7.	Josh Murray at Northwestern State (Sept. 25, 2010)	74
8.	Jake Miller at Fresno State (Sept. 17, 2011)	70
LON	NGEST PASS PLAYS (70-plus yards)	
1.	Jake Landry to Greg Hardin at Northern Illinois (Sept. 11, 2010)	85
2.	Braden Hansen to Greg Hardin vs. Montana (Oct. 20, 2 012)	81
3.	Joe Mollberg to Greg Hardin at Portland State (Oct. 26, 2013)	80
4.	Keaton Studsrud to Luke Stanley vs. Cal Poly (Oct. 1, 2016)	74
5.	Ryan Bartels to Greg Hardin vs. South Dakota State (Sept. 7, 2013)	73

ALL-TIME MISCELLANEOUS RECORDS

	EST RUSH ill Deutsch at Morningside (Sept. 28, 1974)
	EST RECEPTION racy Martin from at South Dakota State (Sept. 28, 1985)
	EST FIELD GOAL randon Hellevang at Southern Utah (Sept. 8, 2007)
	EST PUNT m Jarrett at South Dakota (1958)94
D	EST KICKOFF RETURN an Martinsen at North Dakota State (Oct. 18, 1969)
	EST PUNT RETURN lex Tillman vs. Portland State (Oct. 11, 2014)95
	EST INTERCEPTION RETURN Del Schwenzfeier vs. Southern Utah (Oct. 9, 2010)



CAREER RUSHING ATTEMPTS

POSTSEASON SEASON RECORDS

1.	Adam Roland (2001-04)	100	
2.	Jed Perkerewicz (1998-2001)		
3.	Shannon Burnell (1990-93)	-	
4.	Ross Almlie (1991-94)	155	
5.	Ryan Chappell (2006-07)	164	Garage .
6.	Brandon Strouth (2003-06)71		
7.	Chris Beatty (2002-06) 41		
	Phillip Moore (1995-98) 41		
	Mike Deutsch (1970-72)		
10.	Kelby Klosterman (1999-2002)		G S
CAI	REER RUSHING YARDS		
1.	Adam Roland (2001-04)		
2.	Ryan Chappell (2006-07)		TOUTH
3.	Jed Perkerewicz (1998-2001)		400
4.	Shannon Burnell (1990-93)		
5.	Ross Almlie (1991-94)		
6.	Brandon Strouth (2003-06)	1000	
7.	Phillip Moore (1995-98)		4.1
8.	Chris Beatty (2002-06)		
9.	Dale Kasowski (1972-75)		18
10.	Kelby Klosterman (1999-2002) 148		
CAI	REER RUSHING TOUCHDOWNS		
1.	Ryan Chappell (2006-07)		
	Adam Roland (2001-04)7		
3.	Shannon Burnell (1990-93)3	On	e of three Manke brothers to play at UND, Reed
4.	Brandon Brady (2005-08)2		03-06) is UND's leading quarterback in the
	Weston Dressler (2004-07)		stseason. He holds career records in pass attempts
	Chris Beatty (2002-06)2		5), completions (107), yards (1,107), and completion
	Gary Pietruszewski (1978-81)2	per	centage (64.8).
	Dale Kasowski (1972-75)	-	DEED TOUGUD OWN DAGGEG
	Pete Porinsh (1963-64, 66)2	1.	REER TOUCHDOWN PASSES Clay Wagner (1991-94)
CAI	REER PASS ATTEMPTS	2.	Kelby Klosterman (1999-2002)
1.	Reed Manke (2003-06)	3.	Reed Manke (2003-06)
2.	Clay Wagner (1991-94)	4.	Corey Colehour (1964-66)
3.	John Bowenkamp (2001-04)	5.	John Bowenkamp (2001-04)5
4.	Chris Belmore (2003-06)		Joe Wilson (1999, 2001-03)
5.	Kelby Klosterman (1999-2002) 108		Sean Greenwaldt (1995-98)3
6.	Corey Colehour (1964-66)	8.	Jay Gustafson (1971-73)2
7.	Danny Freund (2005-08) 47		Keaton Studsrud (2014-17)2
8.	Tony Stein (1996-99)	9.	Jake Landry (2007-2010)
9.	Joe Wilson (1999, 2001-03)		Chris Belmore (2003-06)
10.	Sean Greenwaldt (1995-98)		Kevin Klancher (1994-97)1
	Tom Biolo (1977-80)		Kory Wahl (1989-92)
CAI	REER PASS COMPLETIONS	CA	REER COMPLETION PERCENTAGE
1.	Reed Manke (2003-06)	(Mi	n. 30 attempts and .485 pct.)
2.	John Bowenkamp (2001-04) 74	1.	Reed Manke (2003-06)
3.	Chris Belmore (2003-06)	2.	Joe Wilson (1999-2003)
4.	Clay Wagner (1991-94) 65	3.	Danny Freund (2005-2008)596
5.	Kelby Klosterman (1999-02) 62	4.	Chris Belmore (2003-06)588
6.	Corey Colehour (1964-66)	5.	John Bowenkamp (2001-04)
7.	Danny Freund (2005-08)	_	Kelby Klosterman (1999-2002)574
8.	Joe Wilson (1999, 01-03)	7.	Corey Colehour (1964-66)
9.	Kevin Klancher (1994-97)	8.	Kevin Klancher (1994-97)516
	Kory Wahl (1989-92)	9.	Clay Wagner (1991-94)
CAI	REER PASSING YARDS	CA	REER PASS RECEPTIONS
1.	Reed Manke (2003-06) 1,107	1.	Caleb Johnson (2001-04)55
2.	Kelby Klosterman (1999-2002) 873	2.	Dan Grossman (2002-05)
3.	Clay Wagner (1991-94)	3.	Weston Dressler (2004-07) 44
4.	John Bowenkamp (2001-04)	4.	Willis Stattelman (2000-03)
5.	Chris Belmore (2003-06)	5.	Brady Trenbeath (2006-08)
6.	Corey Colehour (1964-66) 475	6.	Luke Schleusner (1998-2001)
7.	Danny Freund (2005-08)	7.	Ryan Leingang (1992-94)
8.	Joe Wilson (1999, 2001-03)	8.	Tom Hagert (1990-93)
9. 10.	Sean Greenwaldt (1995-98) 229 Kory Wahl (1989-92) 218	9.	Jesse Ahlers (2000-03)
111			Jesse Smith (1999-2002)
10.	KOTY Walli (1969-92)		Dan Graf (1997-2001)

OSTSEASON SEASON RECORDS		
	CA	REER RECEIVING YARDS
	1.	Caleb Johnson (2001-04)
	2.	Weston Dressler (2004-07)
	3.	Dan Grossman (2003-05)
	4.	Brady Trenbeath (2006-08)
FEDERA	5.	Willis Stattelman (2000-03)
	6.	Luke Schleusner (1998-01) 284
	7.	Jesse Smith (1999-02)
	8.	Tom Hagert (1990-93)257
	9.	Ryan Leingang (1992-94)176
	10.	Jesse Ahlers (2000-03)
(30)		Mike Juhasz (1997-99)
A A A	CAF	REER TOUCHDOWN RECEPTIONS
10000	1.	Jesse Smith (1999-02)5
200	2.	Tom Hagert (1990-93)4
	3.	Weston Dressler (2004-07)
		Dan Graf (1997-01)
	5.	De'mun Mercer (2016-17)
		Brady Trenbeath (2006-08)
		Dan Grossman (2003-05)2
8		John Kyvig (1998-01)2
		Mike Juhasz (1997-99)2
		Josh Ostby (1993-95)2
		Ryan Leingang (1992-94)2
	CAF	REER TOTAL TOUCHDOWNS SCORED
ne of three Manke brothers to play at UND, Reed	1.	Ryan Chappell (2006-07)
2003-06) is UND's leading quarterback in the		Adam Roland (2001-04)7
ostseason. He holds career records in pass attempts	3.	Weston Dressler (2004-07)5
165), completions (107), yards (1,107), and completion		Jesse Smith (1999-2002)5
ercentage (64.8).	5.	Tom Hagert (1990-93)4
ercentage (64.6).		Shannon Burnell (1990-93)4
AREER TOUCHDOWN PASSES	7.	Dan Graf (1997-2001)
Clay Wagner (1991-94)		Pete Porinsh (1963-64, 66)
Kelby Klosterman (1999-2002)	9.	De'mun Mercer (2016-17)
Reed Manke (2003-06)		Brady Trenbeath (2006-08)
Corey Colehour (1964-66)		Chris Beatty (2002-06)
John Bowenkamp (2001-04)		Dan Grossman (2003-05)
Joe Wilson (1999, 2001-03)		Travis Lueck (2003)
Sean Greenwaldt (1995-98)		John Kyvig (1998-2001)
Jay Gustafson (1971-73)		Mike Juhasz (1997-99)
Keaton Studsrud (2014-17)		Phillip Moore (1995-98)
Jake Landry (2007-2010)		Ryan Leingang (1992-94)
Chris Belmore (2003-06)		Josh Ostby (1993-95)
Kevin Klancher (1994-97)1		Josh Ostby (1993-93)
Kory Wahl (1989-92)	CAE	REER TOTAL POINTS SCORED
Noi y Waiti (1909-92)	1.	Jeff Glas (2002-05)
AREER COMPLETION PERCENTAGE	2.	Ryan Chappell (2006-07)
Ain. 30 attempts and .485 pct.)	۷.	Adam Roland (2001-04)
Reed Manke (2003-06)	4.	Cameron Peterka (1998-2001)
Joe Wilson (1999-2003)	٦. 5.	Brandon Hellevang (2006-09)
Danny Freund (2005-2008)596	٥.	Weston Dressler (2004-07)
Chris Belmore (2003-06)588		Jesse Smith (1999-2002)
John Bowenkamp (2001-04)574	8.	Tom Hagert (1990-93)
Kelby Klosterman (1999-2002)	0.	Shannon Burnell (1990-93)
· ·	10	Dan Graf (1997-2001)
Corey Colehour (1964-66)	10.	· · · · · · · · · · · · · · · · · · ·
Kevin Klancher (1994-97)516		Darcy Dahlem (1991-93)
Clay Wagner (1991-94)		Pete Porinsh (1963-64, 66)
AREER PASS RECEPTIONS	CA:	DEED ALL-DUDDOCE VARDS
		REER ALL-PURPOSE YARDS
Caleb Johnson (2001-04)	1.	Weston Dressler (2004-07)
Dan Grossman (2002-05)	2.	Ryan Chappell (2006-07)
Weston Dressler (2004-07)	3.	Caleb Johnson (2001-04)
Willis Stattelman (2000-03)	4.	Jed Perkerewicz (1998-2001)
Brady Trenbeath (2006-08)	5.	Adam Roland (2001-04)
Luke Schleusner (1998-2001)	6.	Shannon Burnell (1990-93)
Ryan Leingang (1992-94)	7.	Brandon Strouth (2003-06)
Tom Hagert (1990-93)	8.	Dan Grossman (2002-05)
Jesse Ahlers (2000-03)	9.	Willis Stattelman (2000-03)437

10. Ross Almlie (1991-94) 419



POSTSEASON SEASON RECORDS

SIN	GLE-SEASON RUSHING ATTEMPTS	SIN	GLE-SEASON PASS COMPLETIONS
1.	Adam Roland (2003) 94	1.	Reed Manke (2006)
2.	Jed Perkerewicz (2001)	2.	Chris Belmore (2004)
3.	Ross Almlie (1994)	3.	Kelby Klosterman (2001) 62
4.	Adam Roland (2004)	4.	John Bowenkamp (2003)
	Shannon Burnell (1993)	5.	Clay Wagner (1993)
6.	Ryan Chappell (2006)	6.	Reed Manke (2005)
7.	Brandon Strouth (2004)	7.	Danny Freund (2007)
8.	Mike Deutsch (1972)	8.	Joe Wilson (2003)
9.	Kelby Klosterman (2001)	0.	Clay Wagner (1994)
10.	Shannon Burnell (1992)		Corey Colehour (1966)
10.	3. Strainfort Bufflett (1992)		Corey Coleriour (1900)
CIN	IGLE-SEASON RUSHING YARDS	CIN	IGLE-SEASON PASSING YARDS
1.	Jed Perkerewicz (2001)424	1.	Kelby Klosterman (2001)
2.	Ryan Chappell (2006)	2.	Reed Manke (2006)
3.	, , , , , , , , , , , , , , , , , , , ,	3.	Chris Belmore (2004)
	Adam Roland (2003)		
4.	Shannon Burnell (1993)	4.	John Bowenkamp (2003)
5.	Ross Almlie (1994)	_	Clay Wagner (1993)
6.	Brandon Strouth (2004)	6.	Reed Manke (2005)
7.	Adam Roland (2004)	7.	Danny Freund (2007)
8.	Ryan Chappell (2007)	8.	Corey Colehour (1966)
9.	Phillip Moore (1998)	9.	Joe Wilson (2003)
10.	Kelby Klosterman (2001)	10.	Sean Greenwaldt (1998)229
SIN	IGLE-SEASON RUSHING TOUCHDOWNS	SIN	IGLE-SEASON TOUCHDOWN PASSES
1.	Ryan Chappell (2006)	1.	Kelby Klosterman (2001)
2.	Adam Roland (2004)	2.	Clay Wagner (1993)
3.	Adam Roland (2003)	3.	Reed Manke (2006)
4.	Ryan Chappell (2007)	4.	Clay Wagner (1994)
	Brandon Brady (2006)2		Corey Colehour (1966)
	Shannon Burnell (1992)	6.	John Bowenkamp (2003)3
	Gary Pietruszewski (1979)		Joe Wilson (2003)
	Pete Porinsh (1966)		Sean Greenwaldt (1998)
		9.	John Bowenkamp (2004)2
SIN	IGLE-SEASON PASS ATTEMPTS		Jay Gustafson (1972)2
1.	Kelby Klosterman (2001)		
2.	Chris Belmore (2004)		GLE-SEASON COMPLETION PERCENTAGE
3.	Reed Manke (2006)		n. 30 attempts and .500 pct.)
4.	John Bowenkamp (2003)	1.	Reed Manke (2006)660
5.	Clay Wagner (1993)	2.	Joe Wilson (2003)
6.	Reed Manke (2005) 65	3.	Reed Manke (2005)
7.	Clay Wagner (1994)	4.	Danny Freund (2007)628
8.	Danny Freund (2007)	5.	John Bowenkamp (2003)620
9.	John Bowenkamp (2004)	6.	Chris Belmore (2004)619
	Corey Colehour (1966)	7.	Corey Colehour (1966)
1000		8.	Kelby Klosterman (2001)
		9.	Clay Wagner (1993)
		10.	Corey Colehour (1965)
		C111	ICLE CEACON DACC DECEDEDONS
1	S SOUND		GLE-SEASON PASS RECEPTIONS
2500		1.	Caleb Johnson (2004)
-	220	2.	Willis Stattelman (2003)
19	1	3.	Weston Dressler (2006)
1	2	_	Dan Grossman (2005)
		5.	Brady Trenbeath (2006)
		6.	Dan Grossman (2004)
	1	7.	Luke Schleusner (2001)
3			Tom Hagert (1993)
		9.	Caleb Johnson (2003)
1			Dan Graf (2001)
1	THE IS NOT THE REAL PROPERTY.		Jesse Smith (2001)

7.	Danny Freund (2007)
8.	Corey Colehour (1966)
9.	Joe Wilson (2003)
10.	Sean Greenwaldt (1998)229
SIN	GLE-SEASON TOUCHDOWN PASSES
1.	Kelby Klosterman (2001)
2.	Clay Wagner (1993)
3.	Reed Manke (2006)
4.	Clay Wagner (1994)
	Corey Colehour (1966)
6.	John Bowenkamp (2003)
	Joe Wilson (2003)
	Sean Greenwaldt (1998)3
9.	John Bowenkamp (2004)2
	Jay Gustafson (1972)2
	CLE CEACON COMPLETION DEDCENTAGE
	GLE-SEASON COMPLETION PERCENTAGE
	n. 30 attempts and .500 pct.)
1.	Reed Manke (2006)
2.	Joe Wilson (2003)
3.	Reed Manke (2005)
4.	Danny Freund (2007)
5.	John Bowenkamp (2003)
6. 7	Chris Belmore (2004)
7.	Corey Colehour (1966)
8.	Kelby Klosterman (2001)
9. 10.	Clay Wagner (1993)
10.	Corey Coleriour (1903)
SIN	GLE-SEASON PASS RECEPTIONS
1.	Caleb Johnson (2004) 41
1. 2.	Caleb Johnson (2004) 41 Willis Stattelman (2003) 29
1.	Caleb Johnson (2004) 41 Willis Stattelman (2003) 29 Weston Dressler (2006) 22
1. 2. 3.	Caleb Johnson (2004) 41 Willis Stattelman (2003) 29 Weston Dressler (2006) 22 Dan Grossman (2005) 22
1. 2.	Caleb Johnson (2004) 41 Willis Stattelman (2003) 29 Weston Dressler (2006) 22 Dan Grossman (2005) 22 Brady Trenbeath (2006) 20
1. 2. 3. 5.	Caleb Johnson (2004) 41 Willis Stattelman (2003) 29 Weston Dressler (2006) 22 Dan Grossman (2005) 22 Brady Trenbeath (2006) 20 Dan Grossman (2004) 19
1. 2. 3.	Caleb Johnson (2004) 41 Willis Stattelman (2003) 29 Weston Dressler (2006) 22 Dan Grossman (2005) 22 Brady Trenbeath (2006) 20
1. 2. 3. 5. 6. 7.	Caleb Johnson (2004) 41 Willis Stattelman (2003) 29 Weston Dressler (2006) 22 Dan Grossman (2005) 22 Brady Trenbeath (2006) 20 Dan Grossman (2004) 19 Luke Schleusner (2001) 16 Tom Hagert (1993) 16
1. 2. 3. 5.	Caleb Johnson (2004) 41 Willis Stattelman (2003) 29 Weston Dressler (2006) 22 Dan Grossman (2005) 22 Brady Trenbeath (2006) 20 Dan Grossman (2004) 19 Luke Schleusner (2001) 16 Tom Hagert (1993) 16 Caleb Johnson (2003) 14
1. 2. 3. 5. 6. 7.	Caleb Johnson (2004) 41 Willis Stattelman (2003) 29 Weston Dressler (2006) 22 Dan Grossman (2005) 22 Brady Trenbeath (2006) 20 Dan Grossman (2004) 19 Luke Schleusner (2001) 16 Tom Hagert (1993) 16 Caleb Johnson (2003) 14 Dan Graf (2001) 14
1. 2. 3. 5. 6. 7.	Caleb Johnson (2004) 41 Willis Stattelman (2003) 29 Weston Dressler (2006) 22 Dan Grossman (2005) 22 Brady Trenbeath (2006) 20 Dan Grossman (2004) 19 Luke Schleusner (2001) 16 Tom Hagert (1993) 16 Caleb Johnson (2003) 14
1. 2. 3. 5. 6. 7.	Caleb Johnson (2004) 41 Willis Stattelman (2003) 29 Weston Dressler (2006) 22 Dan Grossman (2005) 22 Brady Trenbeath (2006) 20 Dan Grossman (2004) 19 Luke Schleusner (2001) 16 Tom Hagert (1993) 16 Caleb Johnson (2003) 14 Dan Graf (2001) 14 Jesse Smith (2001) 14
1. 2. 3. 5. 6. 7.	Caleb Johnson (2004) 41 Willis Stattelman (2003) 29 Weston Dressler (2006) 22 Dan Grossman (2005) 22 Brady Trenbeath (2006) 20 Dan Grossman (2004) 19 Luke Schleusner (2001) 16 Tom Hagert (1993) 16 Caleb Johnson (2003) 14 Dan Graf (2001) 14 Jesse Smith (2001) 14
1. 2. 3. 5. 6. 7. 9.	Caleb Johnson (2004) 41 Willis Stattelman (2003) 29 Weston Dressler (2006) 22 Dan Grossman (2005) 22 Brady Trenbeath (2006) 20 Dan Grossman (2004) 19 Luke Schleusner (2001) 16 Tom Hagert (1993) 16 Caleb Johnson (2003) 14 Dan Graf (2001) 14 Jesse Smith (2001) 14 GLE-SEASON RECEIVING YARDS Caleb Johnson (2004) 414
1. 2. 3. 5. 6. 7. 9. SIN 1.	Caleb Johnson (2004) 41 Willis Stattelman (2003) 29 Weston Dressler (2006) 22 Dan Grossman (2005) 22 Brady Trenbeath (2006) 20 Dan Grossman (2004) 19 Luke Schleusner (2001) 16 Tom Hagert (1993) 16 Caleb Johnson (2003) 14 Dan Graf (2001) 14 Jesse Smith (2001) 14 GLE-SEASON RECEIVING YARDS Caleb Johnson (2004) 414 Brady Trenbeath (2006) 276
1. 2. 3. 5. 6. 7. 9. SIN 1. 2.	Caleb Johnson (2004) 41 Willis Stattelman (2003) 29 Weston Dressler (2006) 22 Dan Grossman (2005) 22 Brady Trenbeath (2006) 20 Dan Grossman (2004) 19 Luke Schleusner (2001) 16 Tom Hagert (1993) 16 Caleb Johnson (2003) 14 Dan Graf (2001) 14 Jesse Smith (2001) 14 GLE-SEASON RECEIVING YARDS Caleb Johnson (2004) 414 Brady Trenbeath (2006) 276 Jesse Smith (2001) 263
1. 2. 3. 5. 6. 7. 9. SIN 1.	Caleb Johnson (2004) 41 Willis Stattelman (2003) 29 Weston Dressler (2006) 22 Dan Grossman (2005) 22 Brady Trenbeath (2006) 20 Dan Grossman (2004) 19 Luke Schleusner (2001) 16 Tom Hagert (1993) 16 Caleb Johnson (2003) 14 Dan Graf (2001) 14 Jesse Smith (2001) 14 GLE-SEASON RECEIVING YARDS Caleb Johnson (2004) 414 Brady Trenbeath (2006) 276 Jesse Smith (2001) 263 Willis Stattelman (2003) 257
1. 2. 3. 5. 6. 7. 9. SIN 1. 2. 3. 4.	Caleb Johnson (2004) 41 Willis Stattelman (2003) 29 Weston Dressler (2006) 22 Dan Grossman (2005) 22 Brady Trenbeath (2006) 20 Dan Grossman (2004) 19 Luke Schleusner (2001) 16 Tom Hagert (1993) 16 Caleb Johnson (2003) 14 Dan Graf (2001) 14 Jesse Smith (2001) 14 GLE-SEASON RECEIVING YARDS Caleb Johnson (2004) 414 Brady Trenbeath (2006) 276 Jesse Smith (2001) 263 Willis Stattelman (2003) 257 Tom Hagert (1993) 257
1. 2. 3. 5. 6. 7. 9. SIN 1. 2. 3. 4.	Caleb Johnson (2004) 41 Willis Stattelman (2003) 29 Weston Dressler (2006) 22 Dan Grossman (2005) 22 Brady Trenbeath (2006) 20 Dan Grossman (2004) 19 Luke Schleusner (2001) 16 Tom Hagert (1993) 16 Caleb Johnson (2003) 14 Dan Graf (2001) 14 Jesse Smith (2001) 14 GLE-SEASON RECEIVING YARDS Caleb Johnson (2004) 414 Brady Trenbeath (2006) 276 Jesse Smith (2001) 263 Willis Stattelman (2003) 257 Tom Hagert (1993) 257 Caleb Johnson (2003) 234
1. 2. 3. 5. 6. 7. 9. SIN 1. 2. 3. 4.	Caleb Johnson (2004) 41 Willis Stattelman (2003) 29 Weston Dressler (2006) 22 Dan Grossman (2005) 22 Brady Trenbeath (2006) 20 Dan Grossman (2004) 19 Luke Schleusner (2001) 16 Tom Hagert (1993) 16 Caleb Johnson (2003) 14 Dan Graf (2001) 14 Jesse Smith (2001) 14 GLE-SEASON RECEIVING YARDS Caleb Johnson (2004) 414 Brady Trenbeath (2006) 276 Jesse Smith (2001) 263 Willis Stattelman (2003) 257 Tom Hagert (1993) 257 Caleb Johnson (2003) 234 Weston Dressler (2006) 215
1. 2. 3. 5. 6. 7. 9. SIN 1. 2. 3. 4. 6. 7.	Caleb Johnson (2004) 41 Willis Stattelman (2003) 29 Weston Dressler (2006) 22 Dan Grossman (2005) 22 Brady Trenbeath (2006) 20 Dan Grossman (2004) 19 Luke Schleusner (2001) 16 Tom Hagert (1993) 16 Caleb Johnson (2003) 14 Dan Graf (2001) 14 Jesse Smith (2001) 14 GLE-SEASON RECEIVING YARDS Caleb Johnson (2004) 414 Brady Trenbeath (2006) 276 Jesse Smith (2001) 263 Willis Stattelman (2003) 257 Tom Hagert (1993) 257 Caleb Johnson (2003) 234 Weston Dressler (2006) 215 Dan Grossman (2004) 209
1. 2. 3. 5. 6. 7. 9. SIN 1. 2. 3. 4. 6. 7. 8.	Caleb Johnson (2004) 41 Willis Stattelman (2003) 29 Weston Dressler (2006) 22 Dan Grossman (2005) 22 Brady Trenbeath (2006) 20 Dan Grossman (2004) 19 Luke Schleusner (2001) 16 Tom Hagert (1993) 16 Caleb Johnson (2003) 14 Dan Graf (2001) 14 Jesse Smith (2001) 14 GLE-SEASON RECEIVING YARDS Caleb Johnson (2004) 414 Brady Trenbeath (2006) 276 Jesse Smith (2001) 263 Willis Stattelman (2003) 257 Tom Hagert (1993) 257 Caleb Johnson (2003) 234 Weston Dressler (2006) 215 Dan Grossman (2004) 209 Luke Schleusner (2001) 191
1. 2. 3. 5. 6. 7. 9. SIN 1. 2. 3. 4. 6. 7.	Caleb Johnson (2004) 41 Willis Stattelman (2003) 29 Weston Dressler (2006) 22 Dan Grossman (2005) 22 Brady Trenbeath (2006) 20 Dan Grossman (2004) 19 Luke Schleusner (2001) 16 Tom Hagert (1993) 16 Caleb Johnson (2003) 14 Dan Graf (2001) 14 Jesse Smith (2001) 14 GLE-SEASON RECEIVING YARDS Caleb Johnson (2004) 414 Brady Trenbeath (2006) 276 Jesse Smith (2001) 263 Willis Stattelman (2003) 257 Tom Hagert (1993) 257 Caleb Johnson (2003) 234 Weston Dressler (2006) 215 Dan Grossman (2004) 209
1. 2. 3. 5. 6. 7. 9. SIN 1. 2. 3. 4. 6. 7. 8.	Caleb Johnson (2004) 41 Willis Stattelman (2003) 29 Weston Dressler (2006) 22 Dan Grossman (2005) 22 Brady Trenbeath (2006) 20 Dan Grossman (2004) 19 Luke Schleusner (2001) 16 Tom Hagert (1993) 16 Caleb Johnson (2003) 14 Dan Graf (2001) 14 Jesse Smith (2001) 14 GLE-SEASON RECEIVING YARDS Caleb Johnson (2004) 414 Brady Trenbeath (2006) 276 Jesse Smith (2001) 263 Willis Stattelman (2003) 257 Tom Hagert (1993) 257 Caleb Johnson (2003) 234 Weston Dressler (2006) 215 Dan Grossman (2004) 209 Luke Schleusner (2001) 191 Dan Grossman (2005) 190
1. 2. 3. 5. 6. 7. 9. SIN 1. 2. 3. 4. 6. 7. 8.	Caleb Johnson (2004) 41 Willis Stattelman (2003) 29 Weston Dressler (2006) 22 Dan Grossman (2005) 22 Brady Trenbeath (2006) 20 Dan Grossman (2004) 19 Luke Schleusner (2001) 16 Tom Hagert (1993) 16 Caleb Johnson (2003) 14 Dan Graf (2001) 14 Jesse Smith (2001) 14 GLE-SEASON RECEIVING YARDS Caleb Johnson (2004) 414 Brady Trenbeath (2006) 276 Jesse Smith (2001) 263 Willis Stattelman (2003) 257 Tom Hagert (1993) 257 Caleb Johnson (2003) 234 Weston Dressler (2006) 215 Dan Grossman (2004) 209 Luke Schleusner (2001) 191



In 2001, Kelby Klosterman (1999-02) helped UND to an NCAA Division II championship with 873 passing yards, 11 touchdown passes, and a 57.4 completion percentage.

SIN	GLE-SEASON TOUCHDOWN RECEPTIONS	
1.	Jesse Smith (2001)	5
2.	Tom Hagert (1993)	4
3.	Dan Graf (2001)	3
4.	De'mun Mercer (2016)	2
	Brady Trenbeath (2006)	2
	Weston Dressler (2006)	2
	John Kyvig (2001)	2
	Mike Juhasz (1998)	2

IGLE-SEASON TOTAL TOUCHDOWNS	
Ryan Chappell (2006)	5
Jesse Smith (2001)	5
Adam Roland (2004)	4
Tom Hagert (1993)	4
Weston Dressler (2006)	3
Adam Roland (2003)	3
Dan Graf (2001)	3
Pete Porinsh (1966)	3
De'mun Mercer (2016)	2
Ryan Chappell (2007)	2
Weston Dressler (2007)	2
Brandon Brady (2006)	2
Brady Trenbeath (2006)	2
Travis Lueck (2003)	2
John Kyvig (2001)	2
Mike Juhasz (1998)	2
Shannon Burnell (1993)	2
Shannon Burnell (1992)	2
	Ryan Chappell (2006)

SIN	GLE-SEASON TOTAL POINTS SCORED
1.	Ryan Chappell (2006)
	Jesse Smith (2001)
3.	Cameron Peterka (2001)
4.	Jeff Glas (2004)
	Adam Roland (2004)
	Jeff Glas (2003)
	Tom Hagert (1993)24
8.	Weston Dressler (2006)
	Adam Roland (2003)
	Dan Graf (2001)
	Pete Porinsh (1966)

SINGLE-SEASON ALL-PURPOSE YARDS						
1.	Ryan Chappell (2006) 500					
2.	Jed Perkerewicz (2001)					
3.	Weston Dressler (2006)					
4.	Shannon Burnell (1993) 426					
5.	Caleb Johnson (2004) 414					
6.	Adam Roland (2003)					
7.	Ross Almlie (1994)					
8.	Dan Graf (2001)341					
9.	Travis Lueck (2003)311					
10.	Brandon Strouth (2003) 295					




POSTSEASON SEASON RECORDS

CAF	REER SOLO TACKLES
1.	Digger Anderson (2002-05) 49
2.	Jason Hoffschneider (2003-06) 41
3.	Mark Callahan (1993-96)
4.	Mike Mooney (1991-94) 35
5.	Adam Stratton (2000-03)
	Tim Tibesar (1993-96)
7.	David Hillesheim (1992-95)
8.	Josh Brandsted (2002-05) 27
	Brent Johnson (1992-94) 27
10.	,,
	Ryan Manke (2001-04)
	Craig Riendeau (1998-2001)

CAREER	ASSIS	TED	TACK	LES
--------	-------	-----	------	-----

1.	Digger Anderson (2002-05) 37
2.	Mark Callahan (1993-96)
3.	Danny Gagner (2002-05)
4.	Tim Tibesar (1993-96)
5.	Jake Nordick (2001-04)
6.	Robbie Meek (2004-07)
7.	Shane Duchscher (2002-05)
	Josh Brandsted (2002-05)
	Shane Duchscher (2002-05)
10	Mike Mooney (1991-94) 13



Digger Anderson (2002-06) is UND's leading tackler in every postseason category, both career and single-season. In 2003 alone, he recorded 29 unassisted and 10 assisted tackles.

CAREER TOTAL TACKLES

1.	Digger Anderson (2002-05) 8	36
2.	Mark Callahan (1993-96) 6	(
3.	Jason Hoffschneider (2003-06) 5	3
4.	Tim Tibesar (1993-96) 5	(
5.	Mike Mooney (1991-94) 4	3
6.	Danny Gagner (2002-05) 4	7
7.	Josh Brandsted (2002-05) 4	1
8.	Adam Stratton (2000-03)	9
9.	Dan Ullsperger (2003-06)	3
10.	Rory Manke (2005-2008)	5
	David Hillesheim (1992-95)	5

CAREER SACKS

1.	Tyler Dahlen (2002-05) 5.0
2.	Jason Peterson (2002-05)4.0
3.	Zachariah Babington-Johnson (2003-06)3.0
	Digger Anderson (2002-05)
5.	Bobby Stroup (2006-07)2.0
	Dan Ullsperger (2003-06)2.0
	Shane Duchscher (2002-05) 2.0
	Troy Newhouse (2001-04) 2.0
	Jeff Momerak (2000-02) 2.0
	Eric Halverson (1999-02)2.0
	Josh Christofferson (2000-02) 2.0
	Josh Kotelnicki (1998-99, 2001)2.0
	Wes Atkinson (1996-99)2.0
	Mark Callahan (1993-96) 2.0

CAREER PASS BREAKUPS

1.	Donovan Alexander (2004-07)
	, ,
2.	Jason Hoffschneider (2003-06)
3.	Craig Riendeau (1998-2001)9
4.	Ryan Manke (2001-04)
5.	Danny Gagner (2002-05)
	Eric Schmidt (1998-2001)6
7.	Dan Ullsperger (2003-06)5
8.	Adam Stratton (2000-03)4
9.	Rory Manke (2005-08)3
	Michael Greenwood (2003-06)
	Jason Peterson (2002-05)
	Dustin Thornburg (1999-2002)
	Brant Grimes (1996-99)

CAREER INTERCEPTIONS

1.	Danny Gagner (2002-05)
2.	Jason Hoffschneider (2003-06)
	Ryan Manke (2001-04)
	Brent Johnson (1992-94)
5.	Dustin Thornburg (1999-2002)
6.	Rory Manke (2005-2008)
	Adam Stratton (2000-03)
	Mike O'Neil (1998-2001)

SINGLE-SEASON SOLO TACKLES

1.	Digger Anderson (2003)
2.	Craig Riendeau (2001) 24
3.	Adam Stratton (2003)
	Eric Schmidt (2001)
5.	Jason Hoffschneider (2003)
	Travis O'Neel (2001)
	Mark Callahan (1994) 20
8.	Mike Mooney (1994)
9.	Mike Mooney (1993)
	Joe Friederichs (1975)

SINGLE-SEASON ASSISTED TACKLES

1.	Digger Anderson (2004). 17 Mark Callahan (1994) 16
3.	Tim Tibesar (1994)
	Mike Mooney (1994)
5.	Digger Anderson (2005)
	Jake Nordick (2004)
	Digger Anderson (2003)
	James Cheatham (1994) 10
9.	Shane Duchscher (2004)
	Danny Gagner (2004)
	Troy Newhouse (2004)



Donovan Alexander (2004-07) is UND's postseason career and single-season pass breakup leader. In 2005, he registered five of his total 12 breakups.

SINGLE-SEASON TOTAL TACKLES

1.	Digger Anderson (2003) 39
2.	Mark Callahan (1994)
3.	Digger Anderson (2004) 30
	Mike Mooney (1994)
5.	Craig Riendeau (2001)
5.	Tim Tibesar (1994)
7.	Adam Stratton (2003)
	Travis O'Neel (2001)
9.	Eric Schmidt (2001)
10.	Danny Gagner (2004)
	Jason Hoffschneider (2003)

SINGLE-SEASON SACKS

1.	Tyler Dahlen (2005)	4.0
2.	Bobby Stroup (2006)	2.0
	Troy Newhouse (2004)	2.0
	Jeff Momerak (2003)	2.0
	Zachariah Babington-Johnson (2003)	2.0
	Eric Halverson (2001)	2.0
	Josh Christofferson (2001)	2.0
	Wes Atkinson (1999)	2.0
	Mark Callahan (1994)	2.0

1. Donovan Alexander (2005)......5

SINGLE-SEASON PASS BREAKUPS

	Ryan Manke (2004)5
	Craig Riendeau (2001)5
	Eric Schmidt (2001)
5.	Danny Gagner (2004)
	Jason Hoffschneider (2003)4
7.	Donovan Alexander (2007)3
	Donovan Alexander (2006)3
	Jason Hoffschneider (2004)3
	Dan Ullsperger (2003)
	Adam Stratton (2003)
	Dustin Thornburg (2001)
	Brant Grimes (1999)

SINGLE-SEASON INTERCEPTIONS

	Brent Johnson (1993)	.3
3.	Rory Manke (2006)	.2
	Danny Gagner (2005)	.2
	Danny Gagner (2004)	.2
	Jason Hoffschneider (2004)	.2
	Ryan Manke (2004)	.2
	Jason Hoffschneider (2003)	.2
	Ryan Manke (2003)	.2

Defensive playoff records include all playoff games since 1975.




I	D	0	15	Т	2	F	Δ	5		1	V	9	T	_	1		N	J	R	F		O	R	n	2
ı	_	•	7.7		. 7		$\boldsymbol{-}$		•	,,	w		ш	-	a .7	и.		w	п	v	•				7.7

CA I 1. 2.	REER PATS MADE Brandon Hellevang (2006-09)	SIN 1.	GLE-SEASON PATS MADE Brandon Hellevang (2006)
3.	Jeff Glas (2002-05)	3.	Jeff Glas (2003)
4.	Errol Mann (1965-66)11/11	4.	Darcy Dahlem (1993)8
5.	Darcy Dahlem (1991-93) 9/12	5.	Jeff Glas (2004)
6.	Jamie Gronowski (1971-74)		Errol Mann (1966)6
7.	Juan Gomez-Tagle (1993-96)	7.	Brandon Hellevang (2007)5
8.	Tom Przybylski (1975-76)2/2		Jamie Gronowski (1972)5
			Errol Mann (1965)5
	REER FIELD GOALS MADE	10.	Reid Taubenheim (2016)
1.	Jeff Glas (2002-05)		Cameron Peterka (1998)
2.	Cameron Peterka (1998-2001)		Juan Gomez-Tagle (1994)
3.	Brandon Hellevang (2006-09)		
4.	Darcy Dahlem (1991-93)		GLE-SEASON FIELD GOALS MADE
5.	Reid Taubenheim (2014-17)	1.	Jeff Glas (2004)
	Juan Gomez-Tagle (1993-96)	2.	Jeff Glas (2003)
	Jamie Gronowski (1971-74)	3.	Jeff Glas (2005)
	DEED DUNIES	_	Cameron Peterka (2001)
	REER PUNTS	5.	Brandon Hellevang (2007)
1.	Brent Halfmann (2004-07)	_	Darcy Dahlem (1993)
2.	Bret Bentow (2001-03)	7.	Cameron Peterka (1999)2
3.	Roger Bahl (1992-95)	CIN	CLE CEACON PUNTS
4.	Darcy Dahlem (1991-93)		GLE-SEASON PUNTS
5.	Dan Hildebrandt (1999-2000)	1.	Brent Halfmann (2004)
6. 7.	John Conrad (1965-67)	2. 3.	Bret Bentow (2003)
7. 8.	Tom Biolo (1979)5	3. 4.	Bret Bentow (2001)
0.	Jamie Gronowski (1972)	5.	Brent Halfmann (2005)
10	John Woleske (1973-76)	٦.	Darcy Dahlem (1993)
10.	Todd Roush (1998)	7.	Brent Halfmann (2007)
	10dd 110d311 (1770)	8.	Brent Halfmann (2006)
CAI	REER PUNTING AVERAGE	9.	Dan Hildebrandt (1999)
	n. 7 att.)		Austin Dussold (2016)
1.	Bret Bentow (2001-03)	10.	/\u35010 \(\(\frac{2010}{10}\)
2.	John Conrad (1965-67)40.4	SIN	GLE-SEASON PUNTING AVERAGE
3.	Brent Halfmann (2004-07)	1.	Todd Roush (1998)
4.	Darcy Dahlem (1991-93)	2.	John Conrad (1965)
5.	Dan Hildebrandt (1999)	3.	Bret Bentow (2001)
6.	Roger Bahl (1992-95)	4.	Bret Bentow (2003)
	- MINERAL -	2	CONTRACTOR OF THE PARTY OF THE

5.	John Conrad (1966)	40.0
6.	Austin Dussold (2016)	38.7
7.	Tom Biolo (1979)	38.6
8.	Brent Halfmann (2007)	38.1
9.	Brent Halfmann (2005)	36.0
10.	Brent Halfmann (2004)	35.9

Special team playoff records include all playoff games since



Bret Bentow set a UND postseason record when he averaged 40.7 yards per punt from 2001-03.



 ${\it UND fans showed up in full force at the 2001 NCAA\,DII\,national\,championship\,game\,in\,Florence, Ala.}$



OVERALL PROGRAM RECORDS

CA	REER RUSHING ATTEMPTS
1.	Phillip Moore (1995-98) 1,101
2.	Shannon Burnell (1990-93)931
3.	Bill Deutsch (1973-76)
4.	Jed Perkerewicz (1998-2001) 694
5.	Mike Deutsch (1970-72)
5. 6.	John Santiago (2015-18)
7.	Dale Kasowski (1972-75)
8.	Brady Oliveira (2015-18)
9.	Adam Roland (2001-04)483
10.	Omar Mickens (1987-90)
CAI	REER RUSHING YARDS
1.	Phillip Moore (1995-98) 5,697
	Shannon Burnell (1990-93)
2.	
3.	John Santiago (2015-18)
4.	Bill Deutsch (1973-76)
5.	Jed Perkerewicz (1998-2001) 2,938
6.	Ryan Chappell (2006-07) 2,893
7.	Brady Oliveira (2015-18) 2,822
8.	Dale Kasowski (1972-75) 2,578
9.	Milson Jones (1979-81) 2,432
10.	Mike Deutsch (1970-72) 2,468
CA	REER RUSHING TOUCHDOWNS
1.	Phillip Moore (1995-98) 51
2.	Shannon Burnell (1990-93)
	Dale Kasowski (1972-75)
4.	Mike Deutsch (1970-72)
5.	Ryan Chappell (2006-07)
	John Santiago (2015-18)
7.	Jed Perkerewicz (1998-2001)
8.	Adam Roland (2001-04)
9.	Brady Oliveira (2015-pres.)
10.	Bill Deutsch (1973-76)
CAI	REER PASSES ATTEMPTED
CA I	
1.	Todd Kovash (1987-90)952
1. 2.	Todd Kovash (1987-90). 952 Kurt Otto (1985-87). 858
1. 2. 3.	Todd Kovash (1987-90). 952 Kurt Otto (1985-87). 858 Keaton Studsrud (2014-17). 765
1. 2. 3. 4.	Todd Kovash (1987-90). 952 Kurt Otto (1985-87). 858 Keaton Studsrud (2014-17). 765 Kelby Klosterman (1999-2002) 702
1. 2. 3. 4. 5.	Todd Kovash (1987-90). 952 Kurt Otto (1985-87). 858 Keaton Studsrud (2014-17). 765 Kelby Klosterman (1999-2002) 702 John Bowenkamp (2001-04) 699
1. 2. 3. 4. 5. 6.	Todd Kovash (1987-90). 952 Kurt Otto (1985-87). 858 Keaton Studsrud (2014-17). 765 Kelby Klosterman (1999-2002) 702 John Bowenkamp (2001-04) 699 Jay Gustafson (1971-73). 673
1. 2. 3. 4. 5. 6. 7.	Todd Kovash (1987-90). 952 Kurt Otto (1985-87). 858 Keaton Studsrud (2014-17). 765 Kelby Klosterman (1999-2002) 702 John Bowenkamp (2001-04) 699 Jay Gustafson (1971-73) 673 Corey Colehour (1964-66) 652
1. 2. 3. 4. 5. 6. 7.	Todd Kovash (1987-90). 952 Kurt Otto (1985-87). 858 Keaton Studsrud (2014-17). 765 Kelby Klosterman (1999-2002) 702 John Bowenkamp (2001-04) 699 Jay Gustafson (1971-73) 673 Corey Colehour (1964-66) 652 Chris Belmore (2003-06) 635
1. 2. 3. 4. 5. 6. 7. 8. 9.	Todd Kovash (1987-90). 952 Kurt Otto (1985-87). 858 Keaton Studsrud (2014-17). 765 Kelby Klosterman (1999-2002) 702 John Bowenkamp (2001-04) 699 Jay Gustafson (1971-73) 673 Corey Colehour (1964-66) 652 Chris Belmore (2003-06) 635 Kevin Klancher (1994-97) 616
1. 2. 3. 4. 5. 6. 7.	Todd Kovash (1987-90). 952 Kurt Otto (1985-87). 858 Keaton Studsrud (2014-17). 765 Kelby Klosterman (1999-2002) 702 John Bowenkamp (2001-04) 699 Jay Gustafson (1971-73) 673 Corey Colehour (1964-66) 652 Chris Belmore (2003-06) 635
1. 2. 3. 4. 5. 6. 7. 8. 9.	Todd Kovash (1987-90). 952 Kurt Otto (1985-87). 858 Keaton Studsrud (2014-17). 765 Kelby Klosterman (1999-2002). 702 John Bowenkamp (2001-04). 699 Jay Gustafson (1971-73). 673 Corey Colehour (1964-66). 652 Chris Belmore (2003-06). 635 Kevin Klancher (1994-97). 616 Danny Freund (2005-08). 610
1. 2. 3. 4. 5. 6. 7. 8. 9.	Todd Kovash (1987-90). 952 Kurt Otto (1985-87). 858 Keaton Studsrud (2014-17). 765 Kelby Klosterman (1999-2002). 702 John Bowenkamp (2001-04). 699 Jay Gustafson (1971-73). 673 Corey Colehour (1964-66). 652 Chris Belmore (2003-06). 635 Kevin Klancher (1994-97). 616 Danny Freund (2005-08). 610
1. 2. 3. 4. 5. 6. 7. 8. 9. 10. CAI	Todd Kovash (1987-90). 952 Kurt Otto (1985-87). 858 Keaton Studsrud (2014-17). 765 Kelby Klosterman (1999-2002). 702 John Bowenkamp (2001-04). 699 Jay Gustafson (1971-73). 673 Corey Colehour (1964-66). 652 Chris Belmore (2003-06). 635 Kevin Klancher (1994-97). 616 Danny Freund (2005-08). 610 REER PASSES COMPLETED Todd Kovash (1987-90). 526
1. 2. 3. 4. 5. 6. 7. 8. 9. 10. CAI 1. 2.	Todd Kovash (1987-90). 952 Kurt Otto (1985-87). 858 Keaton Studsrud (2014-17). 765 Kelby Klosterman (1999-2002) 702 John Bowenkamp (2001-04) 699 Jay Gustafson (1971-73). 673 Corey Colehour (1964-66). 652 Chris Belmore (2003-06) 635 Kevin Klancher (1994-97). 616 Danny Freund (2005-08) 610 REER PASSES COMPLETED Todd Kovash (1987-90). 526 Kurt Otto (1985-87). 445
1. 2. 3. 4. 5. 6. 7. 8. 9. 10. CA I 1. 2. 3.	Todd Kovash (1987-90). 952 Kurt Otto (1985-87). 858 Keaton Studsrud (2014-17). 765 Kelby Klosterman (1999-2002) 702 John Bowenkamp (2001-04) 699 Jay Gustafson (1971-73). 673 Corey Colehour (1964-66). 652 Chris Belmore (2003-06) 635 Kevin Klancher (1994-97). 616 Danny Freund (2005-08) 610 REER PASSES COMPLETED Todd Kovash (1987-90). 526 Kurt Otto (1985-87). 445 John Bowenkamp (2001-04) 430
1. 2. 3. 4. 5. 6. 7. 8. 9. 10. CAI 1. 2. 3. 4.	Todd Kovash (1987-90). 952 Kurt Otto (1985-87). 858 Keaton Studsrud (2014-17). 765 Kelby Klosterman (1999-2002) 702 John Bowenkamp (2001-04) 699 Jay Gustafson (1971-73). 673 Corey Colehour (1964-66). 652 Chris Belmore (2003-06). 635 Kevin Klancher (1994-97). 616 Danny Freund (2005-08). 610 REER PASSES COMPLETED Todd Kovash (1987-90). 526 Kurt Otto (1985-87). 445 John Bowenkamp (2001-04). 430 Keaton Studsrud (2014-17). 428
1. 2. 3. 4. 5. 6. 7. 8. 9. 10. CAI 1. 2. 3. 4. 5.	Todd Kovash (1987-90). 952 Kurt Otto (1985-87). 858 Keaton Studsrud (2014-17). 765 Kelby Klosterman (1999-2002) 702 John Bowenkamp (2001-04) 699 Jay Gustafson (1971-73). 673 Corey Colehour (1964-66). 652 Chris Belmore (2003-06) 635 Kevin Klancher (1994-97). 616 Danny Freund (2005-08) 610 REER PASSES COMPLETED Todd Kovash (1987-90). 526 Kurt Otto (1985-87). 445 John Bowenkamp (2001-04) 430 Keaton Studsrud (2014-17). 428 Danny Freund (2005-08) 426
1. 2. 3. 4. 5. 6. 7. 8. 9. 10. CAN 1. 2. 3. 4. 5. 6.	Todd Kovash (1987-90). 952 Kurt Otto (1985-87). 858 Keaton Studsrud (2014-17). 765 Kelby Klosterman (1999-2002) 702 John Bowenkamp (2001-04) 699 Jay Gustafson (1971-73). 673 Corey Colehour (1964-66). 652 Chris Belmore (2003-06). 635 Kevin Klancher (1994-97). 616 Danny Freund (2005-08) 610 REER PASSES COMPLETED Todd Kovash (1987-90). 526 Kurt Otto (1985-87). 445 John Bowenkamp (2001-04) 430 Keaton Studsrud (2014-17). 428 Danny Freund (2005-08) 426 Kelby Klosterman (1999-2002) 409
1. 2. 3. 4. 5. 6. 7. 8. 9. 10. CAN 1. 2. 3. 4. 5. 6. 7.	Todd Kovash (1987-90). 952 Kurt Otto (1985-87). 858 Keaton Studsrud (2014-17). 765 Kelby Klosterman (1999-2002) 702 John Bowenkamp (2001-04) 699 Jay Gustafson (1971-73). 673 Corey Colehour (1964-66). 652 Chris Belmore (2003-06). 635 Kevin Klancher (1994-97). 616 Danny Freund (2005-08) 610 REER PASSES COMPLETED Todd Kovash (1987-90). 526 Kurt Otto (1985-87). 445 John Bowenkamp (2001-04) 430 Keaton Studsrud (2014-17) 428 Danny Freund (2005-08) 426 Kelby Klosterman (1999-2002) 409 Chris Belmore (2003-06) 389
1. 2. 3. 4. 5. 6. 7. 8. 9. 10. CAN 1. 2. 3. 4. 5. 6.	Todd Kovash (1987-90). 952 Kurt Otto (1985-87). 858 Keaton Studsrud (2014-17). 765 Kelby Klosterman (1999-2002) 702 John Bowenkamp (2001-04) 699 Jay Gustafson (1971-73). 673 Corey Colehour (1964-66). 652 Chris Belmore (2003-06) 635 Kevin Klancher (1994-97). 616 Danny Freund (2005-08) 610 REER PASSES COMPLETED Todd Kovash (1987-90). 526 Kurt Otto (1985-87). 445 John Bowenkamp (2001-04) 430 Keaton Studsrud (2014-17). 428 Danny Freund (2005-08) 426 Kelby Klosterman (1999-2002) 409 Chris Belmore (2003-06) 389 Kevin Klancher (1994-97). 356
1. 2. 3. 4. 5. 6. 7. 8. 9. 10. CAA 1. 2. 3. 4. 5. 6. 7. 8. 9.	Todd Kovash (1987-90). 952 Kurt Otto (1985-87). 858 Keaton Studsrud (2014-17). 765 Kelby Klosterman (1999-2002) 702 John Bowenkamp (2001-04) 699 Jay Gustafson (1971-73). 673 Corey Colehour (1964-66). 652 Chris Belmore (2003-06) 635 Kevin Klancher (1994-97). 616 Danny Freund (2005-08) 610 REER PASSES COMPLETED Todd Kovash (1987-90). 526 Kurt Otto (1985-87). 445 John Bowenkamp (2001-04) 430 Keaton Studsrud (2014-17). 428 Danny Freund (2005-08) 426 Kelby Klosterman (1999-2002) 409 Chris Belmore (2003-06) 389 Kevin Klancher (1994-97). 356 Corey Colehour (1964-66). 351
1. 2. 3. 4. 5. 6. 7. 8. 9. 10. CAN 1. 2. 3. 4. 5. 6. 7. 8. 8. 9. 10.	Todd Kovash (1987-90). 952 Kurt Otto (1985-87). 858 Keaton Studsrud (2014-17). 765 Kelby Klosterman (1999-2002) 702 John Bowenkamp (2001-04) 699 Jay Gustafson (1971-73). 673 Corey Colehour (1964-66). 652 Chris Belmore (2003-06) 635 Kevin Klancher (1994-97). 616 Danny Freund (2005-08) 610 REER PASSES COMPLETED Todd Kovash (1987-90). 526 Kurt Otto (1985-87). 445 John Bowenkamp (2001-04) 430 Keaton Studsrud (2014-17). 428 Danny Freund (2005-08) 426 Kelby Klosterman (1999-2002) 409 Chris Belmore (2003-06) 389 Kevin Klancher (1994-97). 356
1. 2. 3. 4. 5. 6. 7. 8. 9. 10. CAN 1. 2. 3. 4. 5. 6. 7. 8. 9. 10.	Todd Kovash (1987-90). 952 Kurt Otto (1985-87). 858 Keaton Studsrud (2014-17). 765 Kelby Klosterman (1999-2002) 702 John Bowenkamp (2001-04) 699 Jay Gustafson (1971-73). 673 Corey Colehour (1964-66). 652 Chris Belmore (2003-06) 635 Kevin Klancher (1994-97). 616 Danny Freund (2005-08) 610 REER PASSES COMPLETED Todd Kovash (1987-90). 526 Kurt Otto (1985-87). 445 John Bowenkamp (2001-04) 430 Keaton Studsrud (2014-17). 428 Danny Freund (2005-08) 426 Kelby Klosterman (1999-2002) 409 Chris Belmore (2003-06) 389 Kevin Klancher (1994-97). 356 Corey Colehour (1964-66) 351 Jay Gustafson (1971-73). 336
1. 2. 3. 4. 5. 6. 7. 8. 9. 10. CAI 1. 2. 3. 4. 5. 6. 7. 8. 9. 10. CAI 1. CAI	Todd Kovash (1987-90). 952 Kurt Otto (1985-87). 858 Keaton Studsrud (2014-17). 765 Kelby Klosterman (1999-2002) 702 John Bowenkamp (2001-04) 699 Jay Gustafson (1971-73). 673 Corey Colehour (1964-66). 652 Chris Belmore (2003-06) 635 Kevin Klancher (1994-97). 616 Danny Freund (2005-08) 610 REER PASSES COMPLETED Todd Kovash (1987-90). 526 Kurt Otto (1985-87). 445 John Bowenkamp (2001-04) 430 Keaton Studsrud (2014-17). 428 Danny Freund (2005-08) 426 Kelby Klosterman (1999-2002) 409 Chris Belmore (2003-06) 389 Kevin Klancher (1994-97). 356 Corey Colehour (1964-66) 351 Jay Gustafson (1971-73). 336
1. 2. 3. 4. 5. 6. 7. 8. 9. 10. CAI 1. 2. 3. 4. 5. 6. 7. 8. 9. 10. CAI 1. 1.	Todd Kovash (1987-90). 952 Kurt Otto (1985-87). 858 Keaton Studsrud (2014-17). 765 Kelby Klosterman (1999-2002) 702 John Bowenkamp (2001-04) 699 Jay Gustafson (1971-73). 673 Corey Colehour (1964-66). 652 Chris Belmore (2003-06) 635 Kevin Klancher (1994-97). 616 Danny Freund (2005-08) 610 REER PASSES COMPLETED Todd Kovash (1987-90). 526 Kurt Otto (1985-87). 445 John Bowenkamp (2001-04) 430 Keaton Studsrud (2014-17). 428 Danny Freund (2005-08) 426 Kelby Klosterman (1999-2002) 409 Chris Belmore (2003-06) 389 Kevin Klancher (1994-97). 356 Corey Colehour (1964-66) 351 Jay Gustafson (1971-73). 336 REER PASSING YARDS Todd Kovash (1987-90). 6,234
1. 2. 3. 4. 5. 6. 7. 8. 9. 10. CAN 1. 2. 3. 4. 5. 6. 7. 8. 9. 10. CAN 1. 2. CAN 1. 2.	Todd Kovash (1987-90). 952 Kurt Otto (1985-87). 858 Keaton Studsrud (2014-17). 765 Kelby Klosterman (1999-2002) 702 John Bowenkamp (2001-04) 699 Jay Gustafson (1971-73). 673 Corey Colehour (1964-66). 652 Chris Belmore (2003-06) 635 Kevin Klancher (1994-97). 616 Danny Freund (2005-08) 610 REER PASSES COMPLETED Todd Kovash (1987-90). 526 Kurt Otto (1985-87). 445 John Bowenkamp (2001-04) 430 Keaton Studsrud (2014-17). 428 Danny Freund (2005-08) 426 Kelby Klosterman (1999-2002) 409 Chris Belmore (2003-06) 389 Kevin Klancher (1994-97). 356 Corey Colehour (1964-66) 351 Jay Gustafson (1971-73). 336 REER PASSING YARDS Todd Kovash (1987-90). 6,234 Keaton Studsrud (2014-17). 5,452
1. 2. 3. 4. 5. 6. 7. 8. 9. 10. CAI 1. 2. 3. 4. 5. 6. 7. 8. 9. 10. CAI 1. 2. 3. 3. 4. 5. 6. 7. 8. 9. 10. CAI 1. 2. 3.	Todd Kovash (1987-90). 952 Kurt Otto (1985-87). 858 Keaton Studsrud (2014-17). 765 Kelby Klosterman (1999-2002) 702 John Bowenkamp (2001-04) 699 Jay Gustafson (1971-73). 673 Corey Colehour (1964-66). 652 Chris Belmore (2003-06) 635 Kevin Klancher (1994-97). 616 Danny Freund (2005-08) 610 REER PASSES COMPLETED Todd Kovash (1987-90). 526 Kurt Otto (1985-87) 445 John Bowenkamp (2001-04) 430 Keaton Studsrud (2014-17). 428 Danny Freund (2005-08) 426 Kelby Klosterman (1999-2002) 409 Chris Belmore (2003-06) 389 Kevin Klancher (1994-97). 356 Corey Colehour (1964-66) 351 Jay Gustafson (1971-73) 336 REER PASSING YARDS Todd Kovash (1987-90). 6,234 Keaton Studsrud (2014-17) 5,452 Kelby Klosterman (1999-2002) 5,404
1. 2. 3. 4. 5. 6. 7. 8. 9. 10. CAI 1. 2. 3. 4. 5. 6. 7. 8. 9. 10. CAI 1. 2. 3. 4. 5. 6. 7. 8. 9. 10.	Todd Kovash (1987-90). 952 Kurt Otto (1985-87). 858 Keaton Studsrud (2014-17). 765 Kelby Klosterman (1999-2002) 702 John Bowenkamp (2001-04) 699 Jay Gustafson (1971-73). 673 Corey Colehour (1964-66). 652 Chris Belmore (2003-06) 635 Kevin Klancher (1994-97). 616 Danny Freund (2005-08) 610 REER PASSES COMPLETED Todd Kovash (1987-90). 526 Kurt Otto (1985-87). 445 John Bowenkamp (2001-04) 430 Keaton Studsrud (2014-17). 428 Danny Freund (2005-08) 426 Kelby Klosterman (1999-2002) 409 Chris Belmore (2003-06) 389 Kevin Klancher (1994-97). 356 Corey Colehour (1964-66) 351 Jay Gustafson (1971-73) 336 REER PASSING YARDS Todd Kovash (1987-90). 6,234 Keaton Studsrud (2014-17) 5,452 Kelby Klosterman (1999-2002) 5,404 Danny Freund (2005-08) 5,239
1. 2. 3. 4. 5. 6. 7. 8. 9. 10. CAI 1. 2. 3. 4. 5. 6. 7. 8. 9. 10. CAI 1. 2. 3. 3. 4. 5. 6. 7. 8. 9. 10. CAI 1. 2. 3.	Todd Kovash (1987-90). 952 Kurt Otto (1985-87). 858 Keaton Studsrud (2014-17). 765 Kelby Klosterman (1999-2002) 702 John Bowenkamp (2001-04) 699 Jay Gustafson (1971-73). 673 Corey Colehour (1964-66). 652 Chris Belmore (2003-06) 635 Kevin Klancher (1994-97). 616 Danny Freund (2005-08) 610 REER PASSES COMPLETED Todd Kovash (1987-90). 526 Kurt Otto (1985-87). 445 John Bowenkamp (2001-04) 430 Keaton Studsrud (2014-17). 428 Danny Freund (2005-08) 426 Kelby Klosterman (1999-2002) 409 Chris Belmore (2003-06) 389 Kevin Klancher (1994-97). 356 Corey Colehour (1964-66) 351 Jay Gustafson (1971-73). 336 REER PASSING YARDS Todd Kovash (1987-90). 6,234 Keaton Studsrud (2014-17). 5,452 Kelby Klosterman (1999-2002) 5,404 Danny Freund (2005-08) 5,239 Corey Colehour (1964-66) 5,239
1. 2. 3. 4. 5. 6. 7. 8. 9. 10. CAI 1. 2. 3. 4. 5. 6. 7. 8. 9. 10. CAI 1. 2. 3. 4. 5. 6. 7. 8. 9. 10.	Todd Kovash (1987-90). 952 Kurt Otto (1985-87). 858 Keaton Studsrud (2014-17). 765 Kelby Klosterman (1999-2002) 702 John Bowenkamp (2001-04) 699 Jay Gustafson (1971-73). 673 Corey Colehour (1964-66). 652 Chris Belmore (2003-06) 635 Kevin Klancher (1994-97). 616 Danny Freund (2005-08) 610 REER PASSES COMPLETED Todd Kovash (1987-90). 526 Kurt Otto (1985-87). 445 John Bowenkamp (2001-04) 430 Keaton Studsrud (2014-17) 428 Danny Freund (2005-08) 426 Kelby Klosterman (1999-2002) 409 Chris Belmore (2003-06) 389 Kevin Klancher (1994-97). 356 Corey Colehour (1964-66) 351 Jay Gustafson (1971-73) 336 REER PASSING YARDS Todd Kovash (1987-90). 6,234 Keaton Studsrud (2014-17). 5,452 Kelby Klosterman (1999-2002) 5,404 Danny Freund (2005-08) 5,239 Corey Colehour (1964-66) 4,995 John Bowenkamp (2001-04) 4,969
1. 2. 3. 4. 5. 6. 7. 8. 9. 10. CAI 1. 2. 3. 4. 5. 6. 7. 8. 9. 10. CAI 1. 2. 3. 4. 5. 6. 7. 8. 9. 10.	Todd Kovash (1987-90). 952 Kurt Otto (1985-87). 858 Keaton Studsrud (2014-17). 765 Kelby Klosterman (1999-2002) 702 John Bowenkamp (2001-04) 699 Jay Gustafson (1971-73). 673 Corey Colehour (1964-66). 652 Chris Belmore (2003-06) 635 Kevin Klancher (1994-97). 616 Danny Freund (2005-08) 610 REER PASSES COMPLETED Todd Kovash (1987-90). 526 Kurt Otto (1985-87). 445 John Bowenkamp (2001-04) 430 Keaton Studsrud (2014-17) 428 Danny Freund (2005-08) 426 Kelby Klosterman (1999-2002) 409 Chris Belmore (2003-06) 389 Kevin Klancher (1994-97). 356 Corey Colehour (1964-66) 351 Jay Gustafson (1971-73) 336 REER PASSING YARDS Todd Kovash (1987-90). 6,234 Keaton Studsrud (2014-17). 5,452 Kelby Klosterman (1999-2002) 5,404 Danny Freund (2005-08) 5,239 Corey Colehour (1964-66) 4,995 John Bowenkamp (2001-04) 4,969 Kurt Otto (1985-87). 4,874
1. 2. 3. 4. 5. 6. 7. 8. 9. 10. CAI 1. 2. 3. 4. 5. 6. 7. 8. 9. 10. CAI 1. 2. 3. 4. 5. 6. 6. 6. 6.	Todd Kovash (1987-90). 952 Kurt Otto (1985-87). 858 Keaton Studsrud (2014-17). 765 Kelby Klosterman (1999-2002) 702 John Bowenkamp (2001-04) 699 Jay Gustafson (1971-73). 673 Corey Colehour (1964-66). 652 Chris Belmore (2003-06) 635 Kevin Klancher (1994-97). 616 Danny Freund (2005-08) 610 REER PASSES COMPLETED Todd Kovash (1987-90). 526 Kurt Otto (1985-87). 445 John Bowenkamp (2001-04) 430 Keaton Studsrud (2014-17) 428 Danny Freund (2005-08) 426 Kelby Klosterman (1999-2002) 409 Chris Belmore (2003-06) 389 Kevin Klancher (1994-97). 356 Corey Colehour (1964-66) 351 Jay Gustafson (1971-73) 336 REER PASSING YARDS Todd Kovash (1987-90). 6,234 Keaton Studsrud (2014-17). 5,452 Kelby Klosterman (1999-2002) 5,404 Danny Freund (2005-08) 5,239 Corey Colehour (1964-66) 4,995 John Bowenkamp (2001-04) 4,969
1. 2. 3. 4. 5. 6. 7. 8. 9. 10. CAI 1. 2. 3. 4. 5. 6. 7. 8. 9. 10. CAI 1. 2. 3. 4. 5. 6. 7. 6. 7.	Todd Kovash (1987-90). 952 Kurt Otto (1985-87). 858 Keaton Studsrud (2014-17). 765 Kelby Klosterman (1999-2002) 702 John Bowenkamp (2001-04) 699 Jay Gustafson (1971-73). 673 Corey Colehour (1964-66). 652 Chris Belmore (2003-06) 635 Kevin Klancher (1994-97). 616 Danny Freund (2005-08) 610 REER PASSES COMPLETED Todd Kovash (1987-90). 526 Kurt Otto (1985-87). 445 John Bowenkamp (2001-04) 430 Keaton Studsrud (2014-17) 428 Danny Freund (2005-08) 426 Kelby Klosterman (1999-2002) 409 Chris Belmore (2003-06) 389 Kevin Klancher (1994-97). 356 Corey Colehour (1964-66) 351 Jay Gustafson (1971-73) 336 REER PASSING YARDS Todd Kovash (1987-90). 6,234 Keaton Studsrud (2014-17). 5,452 Kelby Klosterman (1999-2002) 5,404 Danny Freund (2005-08) 5,239 Corey Colehour (1964-66) 4,995 John Bowenkamp (2001-04) 4,969 Kurt Otto (1985-87). 4,874
1. 2. 3. 4. 5. 6. 7. 8. 9. 10. CAI 1. 2. 3. 4. 5. 6. 7. 8. 9. 10. CAI 1. 2. 3. 4. 5. 6. 7. 8. 9. 10.	Todd Kovash (1987-90). 952 Kurt Otto (1985-87). 858 Keaton Studsrud (2014-17). 765 Kelby Klosterman (1999-2002) 702 John Bowenkamp (2001-04) 699 Jay Gustafson (1971-73). 673 Corey Colehour (1964-66). 652 Chris Belmore (2003-06) 635 Kevin Klancher (1994-97). 616 Danny Freund (2005-08) 610 REER PASSES COMPLETED Todd Kovash (1987-90). 526 Kurt Otto (1985-87). 445 John Bowenkamp (2001-04) 430 Keaton Studsrud (2014-17) 428 Danny Freund (2005-08) 426 Kelby Klosterman (1999-2002) 409 Chris Belmore (2003-06) 389 Kevin Klancher (1994-97). 356 Corey Colehour (1964-66) 351 Jay Gustafson (1971-73). 336 REER PASSING YARDS Todd Kovash (1987-90). 6,234 Keaton Studsrud (2014-17). 5,452 Kelby Klosterman (1999-2002) 5,404 Danny Freund (2005-08) 5,239 Corey Colehour (1964-66) 4,995 John Bowenkamp (2001-04) 4,969 Kurt Otto (1985-87) 4,874 Jay Gustafson (1971-73). 4,790

15,7

In four years, Todd Kovash (1987-90) registered a UND career record 6,234 passing yards on 526-for-952 passing.

CAREER TOUCHDOWN PASSES

1.	Kelby Klosterman (1999-02) 58
2.	Kevin Klancher (1994-97) 52
3.	Danny Freund (2005-08) 47
4.	Chris Belmore (2003-06) 42
	Jay Gustafson (1971-73) 42
	Corey Colehour (1964-66)
7.	Todd Kovash (1987-90)
8.	Keaton Studsrud (2014-17) 36
9.	John Bowenkamp (2001-04)
	Clay Wagner (1991-94)

CAREER COMPLETION PCT.

n. 100 attempts and .500 pct.)
Danny Freund (2005-08) 69.8
Reed Manke (2003-06) 67.2
John Bowenkamp (2001-04) 61.5
Chris Belmore (2003-06) 61.3
Jake Landry (2007-10) 59.8
Joe Mollberg (2013-16)58.5
Kelby Klosterman (1999- 02) 58.3
Brent Goska (2009-11)
Kevin Klancher (1994-97) 57.8
Tony Stein (1996-99)
Kory Wahl (1989-92)

CAREER PASS EFFICIENCY RATING

1.	Danny Freund (2005-08) 163.14		
2.	Braden Hanson (2012)		
3.	Kelby Klosterman (1999-2002) 145.92		
4.	Reed Manke (2003-06) 145.03		
5.	Kevin Klancher (1994-97) 143.05		
6.	Chris Belmore (2003-06) 139.16		
7.	Joe Wilson (1999-2003)		
8.	Sean Greenwaldt (1995-98) 132.99		
9.	Corey Colehour (1964-66) 132.36		
10.	John Bowenkamp (2001-04) 132.13		
CAF	REER RECEPTIONS		
CAI	CARLER RECEI HORS		

C 1. Weston Dressler (2004-07) 243

3.	Brady Trenbeath (2006-08)
4.	Dan Grossman (2002-05)
5.	Dan Graf (1997-2001)
6.	Ron Gustafson (1971-74)144
7.	Willis Stattelman (2000-03)140
8.	Tim Gelinske (1989-92)
9.	Jesse Smith (1999-2002)
10.	Caleb Johnson (2001-04)

CAREER RECEIVING YARDS

1.	Greg Hardin (2010-12) 3,583
2.	Weston Dressler (2004-07) 3,382
3.	Brady Trenbeath (2006-08) 2,341
4.	Ron Gustafson (1971-74) 2,281
5.	Jesse Smith (1999-2002) 2,124
6.	Dan Graf (1997-2001) 1,979
7.	Dan Grossman (2002-05) 1,972
8.	Tim Gelinske (1989-92) 1,777
9.	Tracy Martin (1984-86) 1,754
10.	Mike Juhasz (1996-99) 1,741

CAREER TOUCHDOWN RECEPTIONS

2.	Greg Hardin (2010-12)	1
3.	Dan Graf (1997-2001)	4
4.	Jeff McElroy (1994-95) 2	C
5.	Jesse Smith (1999-2002) 1	9
	Tracy Martin (1984-86)	9
	Ron Gustafson (1971-74)	9
3.	Mike Juhasz (1996-99)	8
9.	Brady Trenbeath (2006-08)	7
1 🗅	Tim Colingko (1000 02)	6

1. Weston Dressler (2004-07) 37

CAREER TOTAL TOUCHDOWNS SCORED

2.	Weston Dressler (2004-07) 44
3.	Shannon Burnell (1990-93)
4.	Dale Kasowski (1972-75)
	Mike Deutsch (1970-72)
6.	Greg Hardin (2010-12)
7.	Ryan Chappell (2006-07)
	John Santiago (2015-18)
9.	Ron Gustafson (1971-74)
10.	Dan Graf (1997-2001)
	Willis Jacox (1983-86)
	Pete Porinsh (1963-64, 66)

CAREER TOTAL POINTS SCORED

1.	Jeff Glas (2002-05) 420
2.	Cameron Peterka (1998-2001)347
3.	Brandon Hellevang (2006-09) 321
4.	Phillip Moore (1995-98)
5.	Zeb Miller (2010-13)
6.	Weston Dressler (2004-07)
7.	Shannon Burnell (1990-93)246
8.	Pat Beaty (1985-88)
9.	Dale Kasowski (1972-75)
10.	Mike Deutsch (1970-72)222

CAREER TOTAL ALL-PURPOSE YARDS


1.	Weston Dressler (2004-07) 7,072
2.	John Santiago (2015-18) 6,567
3.	Phillip Moore (1995-98) 5,857
4.	Shannon Burnell (1990-93) 5,393
5.	Greg Hardin (2010-13) 5,052
6.	Ryan Chappell (2006-07) 3,932
7.	Bill Deutsch (1973-76)
8.	Dan Graf (1997-2001) 3,779
9.	Mike Deutsch (1970-72) 3,621
10	Dala Kacowski (1072-75) 3 550

All top 10 lists on this page include both regular season and postseason games. All records date back to 1954 unless noted.



OVERALL PROGRAM RECORDS

SIN	GLE-SEASON RUSHING ATTEMPTS
1.	Phillip Moore (1998) 340
2.	Shannon Burnell (1993)
3.	Mike Deutsch (1972)
4.	Phillip Moore (1997)
5.	Shannon Burnell (1992)
	Shannon Burnell (1991)
7.	Phillip Moore (1996)
8.	Chris Beatty (2005)250
9.	Adam Roland (2004)
10.	Adam Roland (2003)
SIN	GLE-SEASON RUSHING YARDS
1.	Phillip Moore (1997) 1,771
2.	Phillip Moore (1998) 1,722
3.	Ryan Chappell (2007) 1,640
4.	Shannon Burnell (1993) 1,589
5.	Shannon Burnell (1991) 1,461
6.	John Santiago (2015) 1,459
7.	Phillip Moore (1996) 1,283
8.	Ryan Chappell (2006) 1,253
9.	Bill Deutsch (1975)
10	D: II Daystack (1074)



Mike Deutsch (1970-72) set the overall single-season record when he scored 28 TDs during the 1972 season. That same year, he set the UND single-game record with six rushing TDs against Montana (Sept. 16).

2.

3.

	Phillip Moore (1998)
6.	Ryan Chappell (2007)
	Phillip Moore (1997)
	Shannon Burnell (1991)
9.	Phillip Moore (1995)
	Jake Miller (2011)
SIN	GLE-SEASON TOUCHDOWN PASSES
1.	Kelby Klosterman (2001)
2.	Danny Freund (2007) 24
3.	Danny Freund (2008)
	John Bowenkamp (2003)
	Corey Colehour (1966)
6.	Reed Manke (2006)
	Kelby Klosterman (2000)
	Tony Stein (1999)
	Clay Wagner (1994)
	Jav Gustafson (1972)

CINICI	E_CE	A CON	DACC	ATTEM	IDTC

1.	Kurt Otto (1986)
2.	Kelby Klosterman (2001)
3.	John Bowenkamp (2003)
4.	Todd Kovash (1989)359
5.	Corey Colehour (1966)
6.	Tony Stein (1999)
7.	Danny Freund (2007) 308
	Todd Kovash (1988)
9.	Kurt Otto (1987)
10.	Danny Freund (2008)

SINGLE-SEASON PASS COMPLETIONS

1.	John Bowenkamp (2003)240
2.	Kelby Klosterman (2001) 237
3.	Danny Freund (2008)
4.	Danny Freund (2007)
5.	Kurt Otto (1986)
6.	Reed Manke (2006)
7.	Todd Kovash (1989)191
8.	Tony Stein (1999)
9.	Todd Kovash (1988)180
	Corey Colehour (1966)

SINGLE-SEASON PASSING YARDS

1.	Kelby Klosterman (2001) 2,961
2.	Danny Freund (2007) 2,860
3.	John Bowenkamp (2003) 2,841
4.	Corey Colehour (1966) 2,449
5.	Danny Freund (2008) 2,379
6.	Tony Stein (1999) 2,354
7.	Reed Manke (2006) 2,198
8.	Todd Kovash (1988)
9.	Kory Wahl (1992)
10.	Todd Kovash (1989)

SINGLE-SEASON COMPLETION PERCENTAGE

2.	Reed Manke (2006) 68.7
3.	Braden Hanson (2012)
4.	Danny Freund (2007) 67.9
5.	Reed Manke (2005) 65.0
6.	John Bowenkamp (2003) 64.3
7.	Chris Belmore (2005)
8.	Jake Landry (2010)61.8
9.	Kelby Klosterman (2001) 61.4
10.	Ryan Bartels (2013)61.1

SINGLE-SEASON RECEPTIONS

1.	Willis Stattelman (2003) 97
2.	Weston Dressler (2006)
3.	Dan Grossman (2005)
4.	Mike Juhasz (1999) 83
5.	Caleb Johnson (2004) 82
6.	Weston Dressler (2007)
7.	Dan Graf (2001)
8.	Jesse Smith (2002) 70
9.	Brady Trenbeath (2008) 69
	Tracy Martin (1986) 69

SINGLE-SEASON RECEIVING YARDS

	Weston Dressler (2007) 1,272
2.	Weston Dressler (2006)
3.	Ron Gustafson (1973) 1,210
ŀ.	Dan Grossman (2005) 1,191
5.	Greg Hardin (2013)
5.	Greg Hardin (2012)
7.	Willis Stattelman (2003) 1,049
3.	Jesse Smith (2002) 1,011
9.	Mike Juhasz (1999)945
0.	Caleb Johnson (2004)



In his final season, Corey Colehour (1964-66) reached the UND record books with 2,449 passing yards, 330 pass attempts and 23 touchdown passes.

SINGLE-SEASON TD RECEPTIONS

	Weston Dressler (2006)
2.	Greg Hardin (2012)
8.	Weston Dressler (2007)
ŀ.	Dan Graf (2001)
·	Jeff McElroy (1995)
j.	Ron Gustafson (1973)
	Peter Porinsh (1966)
3.	Greg Hardin (2010)9
	Jesse Smith (2001)
	Mike Juhasz (1999)9
	Jeff McElroy (1994)9
	Josh Ostby (1994)9
	Tracy Martin (1986)

SINGLE-SEASON TOTAL TOUCHDOWNS SCORED

1.	Mike Deutsch (1972)
2.	Peter Porinsh (1966)
3.	Ryan Chappell (2007)
	Weston Dressler (2006)
	Dale Kasowski (1975)
5.	John Santiago (2015)
	Phillip Moore (1998)
3.	Ryan Chappell (2006)
	Shannon Burnell (1993)
	Greg Hardin (2012) 15

SINGLE-SEASON TOTAL POINTS SCORED

1.	Mike Deutsch (1972)
2.	Jeff Glas (2005)
3.	Cameron Peterka (2001)
4.	Pete Porinsh (1966)
5.	Dale Kasowski (1975)
6.	Jeff Glas (2004)
7.	Brandon Hellevang (2007)
8.	Ryan Chappell (2007)
	Weston Dressler (2006)102
9.	Jeff Glas (2003)
10.	Phillip Moore (1998)

SINGLE-SEASON ALL-PURPOSE YARDS

	Ryan Chappen (2007) 2,100
2.	John Santiago (2015) 2,159
3.	Weston Dressler (2007) 2,059
ŀ.	Weston Dressler (2006) 2,022
5.	Greg Hardin (2013)
ō.	Weston Dressler (2005) 1,915
7.	Shannon Burnell (1993) 1,86°
3.	John Santiago (2017) 1,780
9.	Phillip Moore (1997) 1,778
0.	Ryan Chappell (2006) 1,752


All top 10 lists on this page include both regular season and postseason games. All records date back to 1954.



CAREER COLO TACKLES	CARFER DACC RREAVURG	4 Jacon Deterror (2005)
CAREER SOLO TACKLES	CAREER PASS BREAKUPS	4. Jason Peterson (2005)
(All games since 1977)	(All games since 1977)	Wes Atkinson (1997)
1. Digger Anderson (2002-05)	1. Brant Grimes (1996-99)	David Borowicz (1995)
2. Andy Dahlen (1977-80)	2. Deion Harris (2014-18)	Ross Brenneman (2011)8.5
3. Jason Hoffschneider (2003-06)	3. Jason Hoffschneider (2003-06)	8. Bobby Stroup (2006)
4. Dean Witkowski (1987-90)	4. Craig Riendeau (1998-2001)	Mark Turgeon (1981)8.0
5. Travis O'Neel (1998-2001)	5. Donovan Alexander (2004-07)	10. Jared Enger (2006)7.5
6. Tom Hedberg (1982-85)	6. Dustin Thornburg (1999-2002)	
7. Will Ratelle (2012-15)	7. Kelly Howe (1996-99)	SINGLE-SEASON PASS BREAKUPS
8. Dan Hendrickson (2008-11)	8. Ryan Manke (2001-04)	(All games since 1977)
9. Brad Wagner (1997-2000)	Brad Wagner (1997-2000)	1. Dustin Thornburg (2001)
10. Rory Manke (2005-08)	Brent Johnson (1992-94)	2. James Cheatham (1994)
Adam Stratton (2000-03)	Tom Tschider (1978-81)	Mike Compton (1977)
Doug Johnson (1981-84)134		4. Ryan Manke (2003)
	CAREER INTERCEPTIONS	Craig Riendeau (2001)
CAREER ASSISTED TACKLES	(All games since 1966)	Brant Grimes (1999)
(All games since 1977)	1. Kelly Howe (1996-99)	7. Deion Harris (2015)
1. Dean Witkowski (1987-90)	2. Danny Gagner (2002-05)	Jason Hoffschneider (2006)
2. Tim Tibesar (1993-96)	Daniel Martinsen (1969-71)	Kelly Howe (1998)
3. Jason Mitchell (1994-97)	4. Craig Riendeau (1998-2001)	9. Donovan Alexander (2006)
4. Andy Dahlen (1977-80)	Michael Voelker (1976-79)	Brant Grimes (1998)11
5. Mark Callahan (1993-96)	6. John Woleske (1973-76)	
6. Tom Hedberg (1982-85)207	John Nyberg (1970-73)	
7. Mike Mooney (1991-94)	8. Jason Hoffschneider (2003-06)	
8. Craig Koller (1989-92)	Thomas Tschider (1978-81)	
9. Jeff Zellmer (1985-88)	10. Dustin Thornburg (1999-2002)	
10. Mike Mannausau (1995-98)	10. Dustill Morniburg (1999 2002)	
10. Milke Marinaasaa (1995-90)	SINGLE-SEASON SOLO TACKLES	
CAREER TOTAL TACKLES	(All games since 1977)	
(All games since 1977)	1. Digger Anderson (2003)	
1. Dean Witkowski (1987-90)	2. Will Ratelle (2015)	70
2. Tim Tibesar (1993-96)	Travis O'Neel (2001)	
3. Andy Dahlen (1977-80)		A STATE OF THE STA
4. Digger Anderson (2002-05)		1 kg. 6.
5. Tom Hedberg (1982-85)	6. Jason Hoffschneider (2006)	
6. Mark Callahan (1993-96)	7. Dean Witkowski (1989)	
7. Jason Mitchell (1994-97)	8. Donovan Alexander (2006)	
8. Jeff Zellmer (1985-88)	Digger Anderson (2005)	In 2001, Dustin Thornburg (1999-2002) took the
9. Will Ratelle (2012-15)	Andy Dahlen (1979)	single-season pass breakup title away from Mike
10. Brad Wagner (1997-2000)	Dan Hendrickson (2010) 54	Compton (1974-77) when he recorded 15 breakups
		during UND's national championship run.
	SINGLE-SEASON ASSISTED TACKLES	
	(All games since 1977)	
	1. Dean Witkowski (1990)	SINGLE-SEASON INTERCEPTIONS
	2. Mike Mooney (1994)	(All games since 1966)
	3. Dean Witkowski (1988)	1. Dustin Thornburg (2001)
	Tom Hedberg (1985) 91	John Woleske (1973)
	5. Tim Tibesar (1994)	3. Brent Johnson (1993)
	6. Tim Tibesar (1996) 87	4. Craig Riendeau (2001)
	7. Craig Koller (1991) 81	Kelly Howe (1999)
	8. Matt Gulseth (1988)	Douglas Johnson (1984)
	9. Tim Tibesar (1995)	7. Danny Gagner (2005)
	10. Jason Mitchell (1997)	Jason Hoffschneider (2003)
		James Cheatham (1994)6
After two decades, Dean Witkowski (1987-90) has	SINGLE-SEASON TOTAL TACKLES	Michael Voelker (1977)6
remained UND's overall leader in career assisted (384)	(All games since 1977)	James Rotunno (1972)
and total tackles (548).	1. Dean Witkowski (1990)185	Daniel Martinsen (1969)6
and total taches (5 10).	2. Andy Dahlen (1979)140	
CAREER SACKS	3. Mike Mooney (1994)	All top 10 lists on this page include both regular season and
(All games since 1977)	4. Dean Witkowski (1988)134	postseason games.
1. Wes Atkinson (1996-99)23.5	5. Tom Hedberg (1985)	
2. Ross Brenneman (2009-12)18.5	6. Dean Witkowski (1989)126	
David Borowicz (1993-96)	7. Digger Anderson (2003)124	
4. Zachariah Babington-Johnson (2003-06) 16.5	8. Tim Tibesar (1994)	
Eric Schmidt (1998-2001)	9. Dale Greenlees (1985)	
6. Mark Turgeon (1980-83)	10. Andy Dahlen (1980)	
7. Jason Peterson (2002-05)	.,	
Ben Dixon (1999-2002)	SINGLE-SEASON SACKS	
9. Tyler Dahlen (2002-05)	(All games since 1977)	
10. Mason Bennett (2016-pres.)	1. Eric Schmidt (2001)	
	Wes Atkinson (1999)	

OVERALL PROGRAM RECORDS

3. Mason Bennett (2018)9.0



From 1998-2001, Cameron Peterka held a 93.8 (152for-162) PAT kicking percentage. During UND's 2001 national championship season, he made a then school record of 49 PATs. His number has since been tied by Jeff Glas (2003) and Brandon Hellevang (2006). In 2007, Hellevang set a new record when he made 58

CAREER PATS MADE

(All games)

1.	Brandon Hellevang (2006-09)
	Jeff Glas (2002-05)
3.	Cameron Peterka (1998-2001)152/162
4.	Zeb Miller (2010-13)131/136
5.	Reid Taubenheim (2014-17)
6.	Juan Gomez-Tagle (1993-96)
7.	Darcy Dahlem (1991-93)
8.	Pat Beaty (1985-88)
9.	James Gronowski (1971-74) 76/88
10.	John Roche (1982-84)75/80

CAREER FIELD GOALS MADE

(All games)

1.	Jeff Glas (2002-05)
2.	Cameron Peterka (1998-2001) 65/94
3.	Reid Taubenheim (2014-17) 60/82
4.	Pat Beaty (1985-88)
5.	Brandon Hellevang (2006-09)
6.	Zeb Miller (2010-13)
7.	Juan Gomez-Tagle (1993-96)
8.	Cory Solberg (1988-90)
9.	Franklin Gelling (1968-70)20/49
10.	Errol Mann (1965-66)

CAREER PUNTS

(All games)

1.	Tom Biolo (1977-80)
2.	Brent Halfmann (2004-07)202
3.	James Gronowski (1971-74) 191
4.	Brett Cameron (2009-12)
5.	John Conrad (1965-67)
6.	Glen Kucera (1981-84) 167
7.	Cory Solberg (1987-90) 160
8.	Darcy Dahlem (1991-93) 153
9.	Roger Bahl (1992-95)132
10.	Bret Bentow (2001-03)

OVERALL PROGRAM RECORDS

CAREER PUNTING AVERAGE

(Min. 70 att., all games)		
1.	Mitch Meindel (2013-15)	
2.	Brandon Hellevang (2006-09) 41.9	
3.	Austin Dussold (2016-17)41.1	
4.	Tom Biolo (1977-80) 40.6	
5.	Brett Cameron (2008-pres.)40.6	
6.	John Conrad (1965-67)	
7.	Glen Kucera (1981-84)	
8.	Dan Hildebrandt (1999-2000)	
	Ken Conner (1969-70)	
10.	Cory Solberg (1987-90) 38.7	

SINGLE-SEASON PATS MADE

(All games)

1.	Brandon Hellevang (2007) 58
2.	Brandon Hellevang (2006) 49
	Jeff Glas (2003) 49
	Cameron Peterka (2001) 49
5.	Jeff Glas (2005) 48
6.	Cameron Peterka (2000) 43
7.	Jeff Glas (2004)
	James Gronowski (1972) 42
	Zeb Miller (2012)
10.	Brandon Hellevang (2008) 40

SINGLE-SEASON FIELD GOALS MADE

(All	games)
1.	Jeff Glas (2005)
2.	Cameron Peterka (2001)
3.	Jeff Glas (2004)
4.	Pat Beaty (1988)
5.	Cory Solberg (1989)
6.	Jeff Glas (2003)
	Cameron Peterka (2000)
8.	Reid Taubenheim (2014)
	Reid Taubenheim (2016)
10.	Reid Taubenheim (2017)
	Zeb Miller (2011)
	Brandon Hellevang (2007)
	Juan Gomez-Tagle (1996)

Brandon Hellevang (2006-09) ended his career at UND tied with Jeff Glas for UND's all-time PATs made record. While both men finished with 174, Hellevang took one fewer attempt throughout his career than Glass.

SINGLE-SEASON PUNTS


(All games)

1.	Connor Bolduc (2014) 82
2.	John Conrad (1967)
3.	Austin Dussold (2016)
4.	Tom Biolo (1977)71
5.	Bret Bentow (2001) 70
6.	Roger Bahl (1994)
7.	Tom Biolo (1979) 67
8.	Ken Conner (1969)65
9.	Brett Cameron (2010) 64
10.	Brent Halfmann (2004)
	Darcy Dahlem (1993) 63
	Cory Solberg (1989)

SINGLE-SEASON PUNTING AVERAGE

AII	games)
١.	Mitch Meindel (2015)
2.	Tom Biolo (1978)
3.	Glen Kucera (1983) 43.4
1.	Brandon Hellevang (2009) 42.6
5.	Tom Biolo (1980)
5.	Austin Dussold (2016)42.1
7.	Mitch Meindel (2013)
3.	John Conrad (1967)
9.	Brandon Hellevang (2008) 41.1
	Tom Biolo (1979) 41.1
10.	John Conrad (1966)

All top 10 lists on this page include both regular season and postseason games. All records date back to 1954 unless noted.



Tom Biolo (1977-80) is UND's leading overall punter with 226 attempts during his four-year career. His 43.7 yard punting average in 1978 is the second best single-season effort by a UND punter.

RUSHING:: INDIVIDUAL SINGLE-GAME RI	ECORDS
Best rush avg. (Min. 10 att.):	
	97, Bill Deutsch vs. Morningside (9/28/74)
PASSING :: INDIVIDUAL SINGLE-GAME RE	CORDS
Most passes completed:	42, Braden Hanson vs. Montana (10/20/2012)
	vs. Portland State (9/8/2012); Kelby Klosterman vs. Winona State, (NCAA Playoff 11/17/2001) and Corey Colehour vs. Morningside (11/12/66)
Most interceptions thrown:	2x), last Kurt Otto vs. South Dakota State (10/31/87); Kurt Otto vs. Texas A&M-Kingsville (9/13/86)
RECEIVING :: INDIVIDUAL SINGLE-GAME	
Most touchdown receptions:	olladay at Northern Arizona (11/2/2013); Jesse Smith vs. Winona State (NCAA Playoff 11/17/2001)
Most touchdown receptions regular season:	
MISCELLANEOUS INDIVIDUAL SINGLE-SE	
most touchdowns scored.	
KICKING :: INDIVIDUAL SINGLE-GAME RE	CORDS 9 (3x), last Brandon Hellevang at Western Wash. (9/22/07);
Wost PAIs made:	Jeff Glas vs. Mesa State (9/14/02);
	Jamie Gronowski vs. Morningside (10/7/72)
	on Peterka vs. Pittsburg State (NCAA Playoff 11/24/01); Cameron Peterka at St. Cloud State (11/4/00)
	8, Tony Shahbarat vs. Northern lowa (10/30/71)
Most field goals made:	
	Jeff Glas vs. UM-Crookston (8/29/2002)
Best punting average:	
DEFENSE:: INDIVIDUAL SINGLE-GAME RE	
wost interceptions:	last Joel Schwenzfeier at Texas Tech (9/5/2009)
Most blocked kicks:	
	Eric Schmidt vs. New Haven (9/21/2001);
	Mike Skadeland at South Dakota State (9/22/84); Mark Turgeon vs. Portland State (9/5/81)
MISCELLANEOUS INDIVIDUAL SINGLE-SE	ASON RECORDS
Total offense (regular season):	
Most yards rushing by FR or RFR (all games):	
MISCELLANEOUS INDIVIDUAL CAREER M Total offense:	ARKS
Most Consecutive Games Scaving a toyohdayan	(Last nine games of 1991, first six games of 1992, snapped Oct. 24, 1992 by MSU, Mankato)
wiosi Consecutive Games, Scoring a touchdown:	

TEAM SINGLE-GAME RECORDS	
Most first downs rushing:	
Most first downs passing:	
Most first downs penalty: Most total first downs:	
Most offensive plays:	
Most rushing attempts:	
Most yards gained rushing:	
Most yards gained passing:	
Most passes attempted:	
Most passes completed:	
Most passes intercepted:	
Most penalties:	nesota Duiutn (10/15/2005); vs. North Dakota State (10/21/78) 153 vs. Northern Colorado (10/1/83)
Most fumbles committed:	
Most fumbles lost:	
Most fumbles recovered: Most total points:	
Most touchdown passes:	7 vs. Humboldt State (8/23/07): vs. Morningside (11/12/66)
Most touchdowns rushing:	8 vs. Moorhead State (1950); vs. Bemidji State (9/9/95)
Most touchdowns total:	14 vs. Fargo College (1904)
Most total offensive yardage, both teams, at UND: Most points allowed by UND at UND:	
Most points scored by both teams at UND:	
Most points scored by both teams on road:	105 at Western Washington (8/23/2007)
Fewest yards allowed rushing:	Minus 76 vs. N.D. State (10/16/71)
Most yards allowed rushing:	
Most yards passing allowed:	
Most sacks (records since '77):	
Most sacks by opponent (records since 1977): Most blocked kicks:	
Fewest total points allowed:	
Most total points allowed:	
TEAM SINGLE-SEASON RECORDS	14 (2001)
Most wins: Longest winning streak:	
Longest winning streak:	
Most first downs rushing:	
Most first downs passing:	All games –139 (2006) Regular season–127 (2003)
Most first downs by penalty:	
Most total first downs:	All games–299 (2007)
Most offensive plays:	Regular season–260 (2007)
Most offensive plays:	Regular season–822 (1972)
Most rushing attempts:	All games–645 (1972)
	Regular season –620 (1974)
Most yards rushing:	All games–3,401 (1975) Regular season–3,100 (1975)
Most passing yards:	All games–3,268 (2012)
, -,	Regular season-3,268 (2012)
Most total yards:	
Most passes attempted:	Regular season – 5,162 (2007)
Most passes completed:	All games–261 (2001)
AND ALL OF THE STATE OF THE STA	Regular season–257 (2013)
Most interceptions thrown: Most penalties:	
Most penalties.	Regular season–91 (200a)
Most penalty yards:	
Most fumbles:	Regular season–798 (2005)
Most fumbles lost:	, ,
Most fumbles recovered:	
Most total points:	All games–475 (2001)
Most touchdown passes thrown:	Regular season–407 (2007)
most touchuown passes thrown.	Regular season–30 (2011)
Most rushing touchdowns:	
Most total touchdowns:	
Fewest yards rushing allowed: Most yards rushing allowed:	
Fewest yards passing allowed:	
Most yards passing allowed:	All games–3,023 (2014)
Fewest points allowed:	Regular season–3,023 (2014)
Most points allowed:	
Most blocked kicks:	
MOST DIOCREU RICKS	



09/15/07, Ryan Chappell 28-38 266 Central Washingtons (1970) (197	150-YARD RUSHING GAMES	11/02/74 Dale Kasowski 18-166 Minn. State, Mankato
09/10/17		11/13/76 Bill Deutsch36-165 Morningside
11/20/98		
10/14/19		
1/09/29/07 Mich Sutton 23-162 Sacramento State 09/29/07 Mich Sutton 23-162 Southern Utaba 1/08/87 Dale Kasowski 36-254 Sc. Cloud State 10/01/11 Jahre Miller 32-161 Nebraska-Omaha 09/14/91 Sahanone Burnell 37-138 South Dakota 11/18/97 Phillip Moore 37-242 Minns State Mankato 01/14/97 Phillip Moore 37-242 Minns State 01/14/97 Phillip Moore 37-242 Minns State 01/14/97 Phillip Moore 32-233 Month Dakota 11/18/97 Phillip Moore 32-233 Month Dakota 11/18/97 Phillip Moore 32-234 Month Dakota 11/18/97 Phillip Moore 33-220 Monthana State 10/18/97 Phillip Moore 33-220 Sc. Cloud State 09/20/97 Phillip Moore 33-220 Sc. Cloud State 09/20/97 Phillip Moore 32-244 Monthangato 09/20/97 Phillip Moore 33-220 Sc. Cloud State 09/20/97 Phillip Moore 32-244 Monthangato 09/20/97 Phillip Moore 33-220 Sc. Cloud State 09/20/97 Phillip		
10/18/75 Disk Assowski 36-254 Suc Cloud State 11/13/99 Sahanon Burnell 36-255 Moorhead State 11/13/94 Shanon Burnell 36-255 Moorhead State 11/13/94 Shanon Burnell 37-242 Minn State Manks 11/13/95 Chris Beatty 36-158 Minnesota Duluth 11/13/95 Chris Beatty 36-158 Minnes		
1/18/75 Dale Kasowski 36-254 St. Cloud State 10/13/95 Chris Beatty 36-158 Northera Action 10/14/97 Phillip More 37-242 Minn State Mankato 10/14/96 Milkin Jones 24-233 North Dakots 10/14/75 Albin Santago 25-157 Montana 10/14/96 Milkin Jones 24-233 North Dakots 10/14/75 Albin Santago 24-155 Montana 10/14/75 Albin Montana 10/14/75 Albin Santago 24-155 Montana 10/14/75 Albin Santago 24-156 Montana 10/14/75 Albin Santago 10/14/75		
10/11/97 Shannon Burnell 36-252 Moorhead State 10/11/97 Shannon Burnell 37-284 Minn State Mankal 9/28/91 Shannon Burnell 37-158 South Dakots State 10/18/95 Shannon Burnell 37-158 Morthan State 10/18/95 Shannon Burnell 37-158 South Dakots State 10/18/95 Shannon Burnell 37-158 Morthan State 10/18/95 Shannon Burnell 38-251 Morthan State 10/18/95 Morthan State 10/18		
10/11/15/14 Jack Garman 37-242 Minn State (P) 0/17/15 Mins Antiago 27-157 Montana 10/17/15 Mins Antiago 27-155 Montana 10/17/15		
11/15/14 Jer Garman		
11/18/105 Flyan Chappell 16-235		
100/44/8		
1/10/274, Bill Deutsch. 27-233. Minn. State, Mankato 10/31/15. John Santiago 24-155. Northern Colorado (P) 09/20/75. Bill Deutsch. 25-226. Augustana 09/28/96. Phillip Moore 33-220. St. Cloud State 09/20/79. Phillip Moore 33-220. St. Cloud State 09/16/97. Phillip Moore 33-220. St. Cloud State 09/16/97. Phillip Moore 33-220. St. Cloud State 09/16/97. Phillip Moore 33-220. Morningside 09/16/76. Gary Pietrussewisk. 13-153. Eastern Montana 09/16/97. Phillip Moore 34-216. Nebrask-Omaha 10/08/11. Jake Miller 20-152. Montana Western 09/22/07. Ryan Chappell 24-214. Western Washington 10/07/97. St. Cloud State 09/16/97. Phillip Moore 35-205. North Dakota State 10/17/98. Phillip Moore 35-205. North Dakota State 10/16/96. Phillip Moore 28-204. Scuth Dakota State 10/16/96. Phillip Moore 28-204. Scuth Dakota State 10/16/96. Phillip Moore 23-204. Liabo State 09/14/97. Bill Deutsch. 23-204. Liabo State 09/14/97. Phillip Moore 23-204. Minnesota Dublato 10/03/18. Phillip Moore 23		
10/31/15 John Santiago 30-230 Montana State 10/21/98 Phillip Moore 25-155 Northern Colorado (P) 97/2075 Bill Deutsch 25-226 Augustana 97/28/96 Phillip Moore 40-225 Augustana 97/28/96 Phillip Moore 33-220 St. Cloud State 97/27/9 Milke Deutsch 24-219 Morningside 97/27/9 Milke Deutsch 24-219 Morningside 97/27/9 Milke Deutsch 24-219 Morningside 97/27/9 Phillip Moore 33-216 Nebraska-Omaha 97/22/97 Phillip Moore 33-216 Nebraska-Omaha 97/22/97 Phillip Moore 33-216 Nebraska-Omaha 97/22/97 Phillip Moore 33-214 Central Washington 10/23/93 Shamon Burnell 32-213 North Dakota State 10/20/18 James Johannesson 114-213 North Dakota State 10/20/18 James Johannesson 114-213 Sacamento State 10/17/98 Phillip Moore 35-205 North Dakota State 10/17/99 Phillip Moore 28-204 South Dakota State 10/17/99 Phillip Moore 28-204 South Dakota State 10/17/99 Phillip Moore 28-204 South Dakota State 99/14/63 Davo Coborn 12-200 Minnesota Dakota State 99/14/63 Davo Coborn 12-200 Minnesota Dakota State 10/17/98 Phillip Moore 30-192 South Dakota State 10/17/99 Phillip Moore 30-192 South Dako		10/10/15 John Santiago
99/18/96 Phillip Moore 40-225 Augustana 10/25/97 Phillip Moore 33-220 St. Cloud State 10/26/97 Phillip Moore 33-220 St. Cloud State 10/26/97 Phillip Moore 34-216 Morningside 10/18/98 Morningside 10/18/98 Morningside 10/18/98 Morningside 10/26/97 Morningside Mornings		
10/24/79 Millip Moore 3.3 + 2.20 Morningside 09/16/84 Anthony Mazzu 24-154 Augustana 01/18/98 Josh Murray 26-219 Mestern Washington 09/16/80 Josh Murray 26-219 Western Washington 09/16/80 Josh Murray 26-219 Western Washington 09/16/80 Josh Murray 26-219 Western Washington 09/16/80 Josh Murray 25-214 Central Washington 09/16/80 Josh Murray 25-214 Central Washington 09/16/80 Josh Murray 25-214 Central Washington 09/16/80 Josh Murray 25-204 Northern Colorado 09/26/70 Morningside 09/2		
00/14/70		09/18/93 Shannon Burnell
10/18/19		
10/04/97 Phillip Moore 34-216 Nebraska-Omaha 09/02/07 Ryan Chappell 24-214 Neter Mishington 09/02/07 Ryan Chappell 24-214 Neter Mishington 10/30/93 Shannon Burnell 32-213 North Dakota State 10/20/18 James Johannesson 114-213 Sacramento State 10/20/18 James Johannesson 114-213 Sacramento State 10/17/98 Phillip Moore 35-205 North Dakota State 09/20/97 Phillip Moore 28-204 South Dakota State 09/20/97 Phillip Moore 27-204 Morther Colorado 09/20/97 Phillip Moore 27-204 Sci Cloud State 09/14/63 Dave Osborn 12-200 Minnesota Duluth 10/21/00 Jed Perkerewicz 37-197 South Dakota State 09/14/95 Dave Osborn 12-200 Minnesota Duluth 10/21/00 Jed Perkerewicz 37-197 South Dakota State 11/07/87 Tom DeMars 24-196 South Dakota State 11/07/87 Tom DeMars 24-196 South Dakota State 11/09/02 Riza Mahmoud 44-192 Minn State, Mankato 10/31/98 Phillip Moore 30-192 South Dakota State 10/20/31 Rarcus Hendrickson 27-50-434 San Diego State 10/30/30 Mitch Sutton 29-190 South Dakota State 11/09/92 John Bowenkamp, 36-54-515 Augustana 11/09/91 Shannon Burnell 32-189 Pittsburg State 11/06/94 Chris Belmore 28-39-404 South Dakota 11/09/91 Shannon Burnell 32-189 Nebraska-Omaha 10/21/37 Rarden Hanson 34-48-382 Northern Colorado 10/31/38 Rardy Oliveira 22-181 Black Hills State 11/06/93 Clay Wagner 52-4378 South Dakota 11/04/37 Damps Freund 22-38-384 Morthern Colorado 10/34/39 Dah Santiago 31-180 Northern Colorado 10/48/39 Tod Kovash 22-43-44 Morthern Colorado 10/49/39 Shannon Burnell 31-189 Nebraska-Omaha 10/20/13 Rarden Hanson 34-48-382 Northern Colorado 10/49/39 Shannon Burnell 31-180 Northern Colorado 10/49/39 Shannon Burnel		
09/22/07 Ryan Chappell 24-214 Western Washington 09/02/00 Jed Perkerewicz 35-214 Central Washington 09/02/00 Jed Perkerewicz 35-214 Central Washington 09/02/07 Ryan Chappell 24-151 Nebraska-Omaha 09/02/07 Ryan Chappell 24-151 Nebraska-Omaha 09/02/07 Phillip Moore 35-205 North Dakota State 09/24/88 Oman Mickens S-150 Morningside 09/24/98 Oman Mickens S-150 Morningside 09/22/98 Anthony Mazzu 25-150 South Dakota State 09/24/98 Oman Mickens S-150 South Dakota State 09/14/96 Phillip Moore 27-204 S-164 S-150 South Dakota State 09/14/96 Phillip Moore 27-204 S-164 S-150 South Dakota State 09/14/96 Phillip Moore 27-204 S-164 S-150 South Dakota State 09/14/96 Phillip Moore 27-197 South Dakota State 09/14/96 Phillip Moore 27-197 South Dakota State 09/14/98 Phillip Moore 27-197 South Dakota State 09/14/98 Phillip Moore 27-198 South Dakota State 09/14/98 Phillip Moore 27-199		
19/02/00 Jed Perkerewicz. 35-214 Central Washington 10/30/93 Shannon Burnell 32-213 North Dakota State 10/20/18 James Johannesson 114-213 Sacramento State 10/17/98 Phillip Moore 35-205 North Dakota State 10/17/98 Phillip Moore 35-205 North Dakota State 10/17/98 Phillip Moore 27-204 Northern Colorado 10/16/96 Phillip Moore 27-204 St. Cloud State 10/16/96 Phillip Moore 27-204 St. Cloud State 10/16/96 Phillip Moore 27-204 St. Cloud State 10/17/96 Phillip Moore 12-200 Minnesota-Duluth 10/21/00 Jed Perkerewicz. 37-197 South Dakota State 10/10/98 Phillip Moore 19-197 Moorhead State 10/10/98 Phillip Moore 19-197 Moorhead State 10/20/12 Braden Hanson 42-61-6600 Montana^1 11/02/02 Riza Mahmoud 44-192 Minn. State, Mankato 10/31/98 Phillip Moore 30-192 South Dakota State 10/20/13 Brado Hanson 36-94-515 Augustana 11/20/93 Shannon Burnell 32-189 Nebraska-Omaha 11/20/93 Shannon Burnell 32-189 Nebraska-Omaha 11/09/91 John Bowenkamp 34-838 South Dakota	10/04/97 . Phillip Moore	
10/30/93 Shannon Burnell 32-213 North Dakota State 10/20/18 James Johannesson 11A-213 Sacramento State 10/20/18 James Johannesson 11A-213 Sacramento State 10/30/18 John Santiago 19-204 Northern Colorado 10/20/16 John Santiago 19-204 Northern Colorado 10/20/16 John Santiago 19-204 Northern Colorado 10/20/16 John Santiago 19-204 South Dakota State 10/30/81 Millson Jones 18-150 South Dakota State 10/30/81 Millson Jones 18-150 South Dakota State 10/31/98 John Murray 23-204 Idaho State 10/31/98 Dave Osborn 12-200 Minnesota-Duluth 10/21/00 Jed Perkerewicz 37-197 South Dakota State 10/07/97 Tom DeMars 24-196 South Dakota State 10/31/98 Phillip Moore 30-192 South Dakota State 10/31/98 Phillip Moore 30-192 South Dakota State 10/31/98 Phillip Moore 30-192 South Dakota State 10/30/18 Milson Jones 30-194 Minn. State Individual State 10/31/98 Phillip Moore 30-192 South Dakota State 10/31/98 Phillip Moore 30-192 South Dakota State 10/30/18 Milson Jones 30-194 Minn. State Individual State 10/30/18 Milson Jones 30-194 Minn. St	09/22/07	
10/20/18 James Johannesson 114-213 Sacramento State 10/17/98 Philip Moore 33-205 North Dakota State 10/17/98 Philip Moore 28-204 Northern Colorado 10/20/97 Philip Moore 28-204 South Dakota State 10/18/96 Philip Moore 27-204 St. Cloud State 10/18/97 Philip Moore 27-204 St. Cloud State 10/18/96 Philip Moore 27-204 St. Cloud State 10/18/96 Philip Moore 12-200 Minnesta-Duluth 10/21/00 Jed Perkerewicz 37-197 South Dakota State 10/20/49 Philip Moore 19-197 Moorhead State 11/09/02 Dakota State 10/20/49 Philip Moore 30-192 South Dakota State 11/09/02 Dahn Bowerkama 11/09/03 Dahn Bowerkama 11/09/04 Dahn Bowerka		
10/17/98 Phillip Moore 35-205 North Dakota State 11/05/16 John Santiago 19-204 Northern Colorado 19/22/84 Anthony Mazzu 25-150 South Dakota State 11/16/96 Phillip Moore 28-204 South Dakota State 10/03/81 Milson Jones 18-150 South Dakota State 11/16/96 Phillip Moore 27-204 St. Cloud State 10/17/80 Dakota State 11/16/96 Phillip Moore 27-204 St. Cloud State 10/17/80 Dakota State 10/17/80 Dakota State 10/17/80 Dakota State 10/17/80 Dakota State 10/21/00 Jed Perkerewicz 37-197 South Dakota State 11/02/02 Braden Hanson 42-61-660^ Montana' 11/02/03 Braden Hanson 42-61-660 Montana' 11/02/02 Braden Hanson 42-61-660^ Montana' 11/02/03 Braden Hanson 42-61-660 Montana' 11/02/04 Braden Hanson 42-61-660 Braden Hanson 42-61-66		
11/5/16 John Santiago 19-204 Northern Colorado O9/20/97 Phillip Moore 28-204 South Dakota State 10/03/81 Milson Jones 18-150 South Dakota State O9/18/98 Josh Murray 23-204 Idaho State O9/18/98 Josh Murray 23-204 Idaho State O9/18/96 Phillip Moore 23-200 Minnesota-Duluth O9/18/96 Phillip Moore 19-197 Moorhead State O9/18/96 Phillip Moore 19-197 Moorhead State O9/18/96 Phillip Moore 19-197 Moorhead State O9/18/96 Phillip Moore 30-192 South Dakota O7/20/12 Braden Hanson 42-61-660 Montanan O7/20/20 Riza Mahmoud 44-192 Minn. State, Mankato O7/31/98 Phillip Moore 30-192 South Dakota O7/31/98 Brady Oliveira 28-190 Mortingside O7/31/98 Brady Oliveira 28-190 Mortingside O7/27/97 Phillip Moore 35-188 Morningside O7/27/97 Phillip Moore 35-188 Morthern Colorado O7/37/3 Dale Kasowski 34-182 South Dakota O7/27/97 Phillip Moore 35-188 Morthern Colorado O7/37/3 Dale Kasowski 34-182 South Dakota O7/27/97 Phillip Moore 35-188 Morthern Colorado O7/27/97 Phillip Moore 35-188 Morthern Colorado O7/27/97 Phillip Moore 34-18 South Dakota State O7/27/97 O7/27/97 Phillip Moore 35-188 Morthern Colorado O7/27/97 Phillip Moore 34-18 South Dakota State O7/27/97 O7/27/		
19/20/97 Phillip Moore 28-204 South Dakota State 10/11/69 Phillip Moore 27-204 St. Cloud State 10/11/75 Dale Kasowski 15-150 South Dakota State 10/11/63 Dale Osborn 12-200 Minnesota-Duluth 10/21/07 Del Perkerewicz 37-197 South Dakota State 10/11/69 Phillip Moore 19-197 Moorhead State 10/10/46 Phillip Moore 19-197 Moorhead State 10/20/12 Braden Hanson 42-61-660^ Montana^ 11/02/02 Riza Mahmoud 44-192 Minn. State, Mankato 10/10/64 Dave Osborn 17-192 South Dakota State 10/10/64 Dave Osborn 17-192 South Dakota State 11/02/03 Shannon Burnell 32-191 Pittsburg State (P) 11/02/66 Corey Colehour 29-33-397 Morningside 11/03/18 Brady Oliveira 28-190 South Dakota State 11/03/91 Shannon Burnell 32-189 Morbingside 10/13/97 Dale Kasowski 34-182 South Dakota State 10/37/37 Dale Kasowski 34-182 South Dakota State 10/13/93 Dale Kasowski 34-183 South Dakota State 10/13/93 Dale Kasowski 34-183 South Dakota State 10/13/94 Ross Almile 22-181 Morthern Colorado 10/24/15 John Santiago 21-178 Morthern Colorado 10/24/15 John Santiago 21-178 South Dakota State 10/26/68 Dale Kasowski 34-184 South Dakota State 10/26/66 Phillip Moore 34-168 South Dakota State 10/26/66 Phillip Moore		
11/16/96		
300-YARD PASSING GAMES 300-YARD PASSING GAMES 37-197	11/16/96 Phillip Moore St. Cloud State	10/11/75 Dale Kasowski15-150 South Dakota State
10/21/100 Jed Perkerewicz. 37-197 South Dakota State 09/14/96 Phillip Moore 19-197 Moorhead State 10/20/12 Braden Hanson 42'\cdot -660\(^\) Montanan 11/09/02 Riza Mahmoud 44-192 Minn. State, Mankato 11/09/02 John Bowenkamp 36-54-515 Augustana 11/09/02 Phillip Moore 30-192 South Dakota 11/09/02 John Bowenkamp 36-54-515 Augustana 10/20/14 Dave Osborn 17-192 South Dakota 11/09/02 John Bowenkamp 36-54-515 Augustana 10/20/14 Dave Osborn 17-192 South Dakota 11/06/04 Dave Osborn 17-192 South Dakota 11/06/04 Dave Osborn 17-192 South Dakota 11/06/04 Carey Colehour 20-33-397 Morningside 11/03/18 Brady Oliveira 28-190 Idaho 11/09/91 Shannon Burnell 32-189 Nebraska-Omaha 09/28/74 Bill Deutsch 19-189 Morningside 09/15/01 Jed Perkerewicz 30-186 Northern Colorado 11/09/73 Dale Kasowski 34-182 South Dakota 10/07/89 Todd Kovash 22-42-349 Nebrasko-Omaha 09/24/11 Jake Miller 22-181 Black Hills State 10/26/68 Dick Kampa 22-33-346 Minnesota State 09/13/08 Josh Murray 23-180 Northern Colorado 10/24/15 John Santiago 13-174 Northern Colorado 11/19/14 Per Garman 34-175 Northern Colorado 11/19/14 Per Garman 34-175 Northern Colorado 11/19/94 Ross Almlie 27-174 Northeast Missouri State 09/21/19 Shannon Burnell 27-174 Northeast Missouri State 09/21/19 Shannon Burnell 27-174 Northeast Missouri State 09/21/19 Shannon Burnell 26-168 South Dakota State 10/07/97 Bill Deutsch 23-167 Minn. State M		
Oy1/4/96 Phillip Moore 19-197 Moorhead State 10/20/12 Braden Hanson .42^-61-660^ Montana^ 11/07/87 Tom DeMars .24-196 South Dakota .24-196 South Dakota .24-196 South Dakota .24-196 Minn. State, Mankato .24-196 Minn. State, Mankato .24-196 Minn. State, Mankato .24-196 Minn. State, Mankato .24-191 Minn. State, M		
11/07/87. Tom DeMars .24-196 South Dakota 11/02/02. Riza Mahmoud .44-192 .Minn. State, Mankato .09/15/21. Marcus Hendrickson 27-50-434 .San Diego State 10/31/98. Phillip Moore .30-192 .South Dakota .09/15/36. Kurt Otto .41-72-431 .Texas R&M-Kingsville 11/20/93. Shannon Burnell .32-191 .Pittsburg State (P) .11/10/66. Corey Colehour .20-33-397 .Morningside 11/03/18. Brady Oliveira. .28-190 .Joaho .11/10/16 .28-190 .Joaho .11/10/17/12 .Brade Hanson .34-48-382 .Northern Colorado 09/12/97. Phillip Moore .35-188 .Morningside .10/20/38 .11/02/73 .8yan Bartels .39-59-367 .Northern Arizona 09/27/97. Phillip Moore .35-188 .Morningside .00/13/07 .01/30/7 Danny Freund .27-45-366 .Nebraska-Omaha 09/24/11. Jake Miller .22-181 .Black Hills State .01/14/18 .01/14/18 .01/14/18 .01/14/18 .04 Kovash .22-42-349 .24-349 Nebraska-Omaha 09/12/15. John Santiago .13-180 .Northern Colorado		DATEPLAYERCMP-ATT-YDSOPPONENT
11/02/02 Riza Mahmoud .44-192 .Minn. State, Mankato .09/15/12 Marcus Hendrickson 27-50-434 .San Diego State .00/13/98 .Phillip Moore .30-192 .South Dakota .10/10/64 .Dave Osborn .17-192 .South Dakota .11/20/93 .Shannon Burnell .32-191 .Pittsburg State (P) .11/20/63 .Shannon Burnell .32-191 .Pittsburg State (P) .11/20/63 .Shannon Burnell .32-190 .South Dakota .11/20/63 .Shannon Burnell .32-180 .South Dakota .11/20/63 .Shannon Burnell .32-189 .Mebraska-Omaha .11/20/73 .Shannon Burnell .32-189 .Mebraska-Omaha .11/20/74 .Shannon Burnell .32-189 .Mebraska-Omaha .11/20/74 .Shannon Burnell .32-189 .Mebraska-Omaha .11/20/74 .Shannon Burnell .32-180 .Morthern Colorado .10/20/74 .Shannon Burnell .33-188 .Morringside .00/13/75 .Dale Kasowski .34-182 .South Dakota .10/13/75 .Dale Kasowski .34-182 .South Dakota .00/24/11 .Jake Miller .22-181 .Black Hills State .00/14/15 .John Santiago .13-180 .Northern Colorado .00/24/15 .John Santiago .13-180 .Northern Colorado .00/24/15 .John Santiago .22-178 .Montana .00/26/68 .Dick Kampa .22-38-348 .Mugustana .00/26/68 .Dick Kampa .22-38-344 .Northern Colorado .00/26/68 .Dick Kampa .22-32-346 .Minnestats .11/20/70 .Shannon Burnell .31-174 .Nebraska-Omaha .11/20/70 .Shannon Burnell .32-170 .Nebraska-Omaha .11/20/70 .Shannon Burnell .26-168 .South Dakota .South Da		
10/31/98 Phillip Moore 30-192 South Dakota 10/10/64 Dave Osborn 17-192 South Dakota 11/10/64 Dave Osborn 17-192 South Dakota 11/10/64 Chris Belmore 28-39-404 South Dakota 11/20/93 Shannon Burnell 32-191 Pittsburg State (P) 11/12/66 Corey Colehour 20-33-397 Morningside 11/10/31/8 Brady Oliveira 28-190 Idaho 11/10/31/8 Brady Oliveira 28-190 Idaho 11/10/31/8 Brady Oliveira 28-190 Idaho 11/06/91 Shannon Burnell 32-189 Nebraska-Omaha 11/06/91 Shannon Burnell 32-189 Nebraska-Omaha 11/02/13 Ryan Bartels 39-59-367 Northern Colorado 11/03/77 Danny Freund 27-45-366 Nebraska-Omaha 10/13/07 Danny Freund 27-45-366 Nebraska-Omaha 10/13/07 Danny Freund 27-45-366 Nebraska-Omaha 10/13/07 Danny Freund 27-47-350 Augustana 10/14/89 Todd Kovash 22-24-349 Nebraska-Omaha 10/26/68 Dick Kampa 22-38-348 Augustana 10/26/68 Dick Kampa 22-33-344 Northern Colorado 10/24/15 John Santiago 13-180 Northern Colorado 10/24/15 John Santiago 22-178 Montana 10/26/68 Dick Kampa 22-33-348 Augustana 10/14/80 John Santiago 22-178 Montana 11/22/14 Syan Bartels 31-47-344 Northern Colorado 11/10/790 Ryan Chappell 19-176 Winona State (P) 11/20/13 Ryan Bartels 31-47-344 Northern Colorado 11/10/69 Todd Kovash 22-32-346 Minnesota State (P) 11/20/13 Ryan Bartels 31-47-345 South Dakota 11/22/14 Syan Bartels 31-47-350 Morthern Colorado 10/26/96 Pitlilip Moore 43-168 South Dakota 11/22/14 Syan Bartels 31-47-350 Morthern Colorado 10/26/96 Pitlilip Moore 43-168 South Dakota 11/22/18 Todd Kovash 12-2307 Nebraska-Omaha 11/22/19 Shannon Burnell 25-170 Augustana 11/22/208 Danny Freund 27-36-310 Southern Illinois 11/22/208 Da	09/14/96 . Phillip Moore	
10/10/64 Dave Osborn 17-192 South Dakota State 11/20/93 Shannon Burnell 32-191 Pittsburg State (P) 11/12/66 Corey Colehour 20-33-397 Morningside 11/12/12 Braden Hanson 34-8-382 Northern Colorado 11/06/93 Clay Wagner 15-24-378 South Dakota 11/06/93 Clay Wagner 15-24-378 South Dakota 11/06/93 Clay Wagner 15-24-378 South Dakota 11/02/13 Ryan Bartels 39-9-367 Northern Arizona 11/03/73 Dale Kasowski 34-182 South Dakota 10/19/02 John Bowenkamp 33-47-363 St. Cloud State 10/19/04 Danny Freund 22-32-346 Minnesota State 10/19/04 Danny Freund 22-32-346 Minnesota State 11/02/14 Jer Garman 34-175 Northern Colorado 11/101/80 Milson Jones 19-175 South Dakota State 11/02/14 Jer Garman 34-175 Northern Colorado 11/19/94 Ross Almlie 27-174 Northeast Missouri State 11/09/64 Corey Colehour 26-48-319 Southeastern Louisiana 10/26/66 Phillip Moore 43-168 South Dakota State 11/09/98 Todd Kovash 16-26-311 South Dakota State 11/09/14 Braden Hanson 34-48-382 Northern Colorado 10/19/19/19 Danny Freund 27-3-36-310 Southern 27-32-341 Minona State (P) 10/26/68 Danny Freund 29-46-319 Southeastern Louisiana 10/026/96 Phillip Moore 43-168 South Dakota 11/09/99 South Ranch 11/09/99 Ross Almlie 27-174 Northeast Missouri State 11/09/99 Southeastern Louisiana 11/09/99 Southeastern Louisiana 11/09/9	11/07/87Tom DeMars24-196South Dakota	11/09/02 John Bowenkamp 36-54-515 Augustana
11/20/93 Shannon Burnell 32-191 Pittsburg State (P) 11/12/66 Corey Colehour 20-33-397 Morningside 10/03/09 Mitch Sutton 29-190 South Dakota 11/17/12 Braden Hanson 34-48-382 Northern Colorado 11/09/91 Shannon Burnell 32-189 Nebraska-Omaha 11/06/93 Clay Wagner 15-24-378 South Dakota 11/09/91 Shannon Burnell 32-189 Nebraska-Omaha 11/02/13 Ryan Bartels 39-59-367 Northern Arizona 09/28/74 Bill Deutsch 19-189 Morningside 10/13/07 Danny Freund 27-45-366 Nebraska-Omaha 10/23/73 Dale Kasowski 34-182 South Dakota 10/19/02 John Bowenkamp 33-47-363 St. Cloud State 10/03/73 Dale Kasowski 34-182 South Dakota 10/26/68 Dick Kampa 22-38-348 Augustana 10/26/68 Dick Kampa 22-38-348 Minnesota State 09/31/08 Josh Murray 23-180 Wisconsin-LaCrosse 11/02/13 Ryan Bartels 31-47-344 Northern Colorado 10/24/15 John Santiago 13-180 Northern Colorado 10/26/60 Dick Kampa 22-32-346 Minnesota State 09/34/15 Jake Miller 12-178 S.D. Mines 11/02/13 Ryan Bartels 31-47-344 Northern Colorado 10/26/60 Dick Kampa 23-347 Minnesota State 09/36/04 Adam Roland 30-178 Delta State 11/02/13 Ryan Bartels 31-47-344 Northern Colorado 10/26/60 Reed Manke 29-51-328 Grand Valley State (P) 11/17/07 Ryan Chappell 19-176 Winona State (P) 11/26/60 Reed Manke 29-51-328 Grand Valley State (P) 11/26/60 Tony DelDotto 26-173 St. Cloud State 09/22/07 Danny Freund 17-22-319 Western Washington 10/23/93 Shannon Burnell 31-174 Nebraska-Omaha 11/06/60 Phillip Moore 43-168 South Dakota 11/06/60 Danny Freund 27-36-310 Southeastern Louisiana 11/06/60 Phillip Moore 43-168 South Dakota 11/06/65 Corey Colehour 30-37-305 South Dakota 11/06/65 Corey Colehour 30-37-305 South Dakota 11/06/65 Corey Colehour 31-32-300 Northwestern State 09/25/70 Jake Landry 13-21-300 Northwestern State 09/25/70 J	11/07/87 Tom DeMars24-196South Dakota 11/02/02 Riza Mahmoud44-192Minn. State, Mankato	11/09/02 John Bowenkamp 36-54-515
10/03/09 . Mitch Sutton	11/07/87 Tom DeMars	11/09/02 John Bowenkamp 36-54-515 Augustana 09/15/12 Marcus Hendrickson 27-50-434
11/03/18 Brady Oliveira .28-190 Idaho 11/09/91 Shannon Burnell .32-189 Nerbaska-Omaha 09/28/74 Bill Deutsch 19-189 Morningside 09/27/97 Phillip Moore 35-188 Morningside 09/27/97 Phillip Moore 35-188 Morningside 10/15/01 Jed Perkerewicz 30-186 Northern Colorado 11/03/73 Dale Kasowski 34-182 Sout h Dakota 10/37/31 Jake Miller Z-181 Black Hills State 11/14/15 John Santiago 13-180 Northern Colorado 09/13/08 Josh Murray 23-180 Monthan 09/30/12 Jake Miller 2178 S.D. Mines 08/30/12 Jake Miller 21-178 S.D. Mines 08/38/04 Adam Roland 30-178 Delta State 11/17/07 Ryan Chappell 19-176 Winona State 11/01/80 Milson Jones 19-175 South Dakota St	11/07/87 Tom DeMars	11/09/02 John Bowenkamp 36-54-515
11/09/91 Shannon Burnell 32-189 Nebraska-Omaha 10/28/74 Bill Deutsch 19-189 Morningside 10/13/07 Danny Freund 27-45-366 Nebraska-Omaha 10/13/73 Dale Kasowski 34-182 South Dakota 10/13/73 Dale Kasowski 34-182 South Dakota 10/14/89 Todd Kovash 22-42-349 Nebraska-Omaha 10/24/15 John Santiago 13-180 Northern Colorado 10/24/15 John Santiago 13-180 Northern Colorado 10/24/15 John Santiago 22-178 Montana 10/26/68 Dick Kampa 22-32-346 Minnesota State 10/26/68 Dick Kampa 22-32-346 Minnesota State 10/24/15 John Santiago 22-178 Montana 11/17/01 Kelby Klosterman 27-32-341 Winona State (P) 11/17/07 Ryan Chappell 19-176 Winona State 11/02/13 Ryan Bartels 39-59-367 Northern Arizona 10/13/07 Danny Freund 27-43-366 Nebraska-Omaha 10/13/07 Danny Freund 27-47-350 Augustana 10/26/68 Dick Kampa 22-38-348 Augustana 10/26/68 Dick Kampa 22-38-348 Augustana 10/26/68 Dick Kampa 22-32-346 Minnesota State 11/02/13 Ryan Bartels 39-59-367 Nebraska-Omaha 10/13/07 Danny Freund 27-47-360 Nebraska-Omaha 10/13/07 Danny Freund 22-42-349 Nebraska-Omaha 10/26/68 Dick Kampa 22-38-348 Augustana 10/26/68 Dick Kampa 22-38-348 Augustana 11/22/13 Ryan Bartels 31-47-344 Northern Colorado 11/22/13 Ryan Bartels 31-47-363 St. Cloud State 11/22/13 Ryan Bartels 31-47-363 St. Cloud State 11/22/14 Ryan Bartels 31-47-344 Northern Colorado 11/22/15 Dahn Santiago 22-178 Montana 11/22/14 Jer Garman 34-175 Northern Colorado 11/13/99 Tony Stein 26-48-324 Augustana 11/22/14 Jer Garman 34-175 Northern Colorado 11/29/14 Dahn Santiago 22-174 Northeast Missouri State 11/05/66 Corey Colehour 26-48-324 Augustana 11/29/41 Dahn Santiago 31-174 Nebraska-Omaha 11/13/99 Tony Stein 26-46-318 Nebraska-Omaha 11/16/96 Brady Oliveira 22-171 Montana State 11/06/95 Northern 11/06/	11/07/87 Tom DeMars	11/09/02 John Bowenkamp 36-54-515
09/27/97 . Phillip Moore .35-188 .Morningside 10/19/02 . John Bowenkamp .33-47-363 St. Cloud State 09/15/01 . Jed Perkerewicz .30-186 .Northern Colorado 10/07/89 Todd Kovash .27-47-350 .Augustana 09/24/11 . Jake Miller .22-181 .Black Hills State 10/14/89 Todd Kovash .22-42-349 .Nebraska-Omaha 09/13/08 . Josh Murray .23-180 .Northern Colorado 10/06/68 Dick Kampa .22-32-346 Minnesota State 09/33/012 . Jake Miller .22-178 .Montana 11/07/01 Kelby Klosterman .27-32-341 .Northern Colorado 08/28/04 . Adam Roland .30-178 .Delta State 11/05/05 .Reed Manke .28-44-335 .South Dakota 11/12/17/07 . Ryan Chappell .19-175 .South Dakota State 11/02/06/6 Reed Manke .29-51-328 Grand Valley State (P) 11/19/94 . Ross Almlie .27-174 .Northern Colorado 11/16/96 Corey Colehour .29-46-319 .Southeastern Louisiana 11/16/96 . Tony DelDotto .26-173 .St. Cloud State 10/29/88 Todd Kovas	11/07/87 Tom DeMars	11/09/02 John Bowenkamp 36-54-515
09/15/01 . Jed Perkerewicz . 30-186 Northern Colorado 11/03/73 . Dale Kasowski . 34-182 Sout h Dakota 09/24/11 . Jake Miller	11/07/87. Tom DeMars. 24-196 South Dakota 11/02/02. Riza Mahmoud .44-192 .Minn. State, Mankato 10/31/98. Phillip Moore .30-192 .South Dakota 10/10/64. Dave Osborn .17-192 .South Dakota State 11/20/93. Shannon Burnell .32-191 .Pittsburg State (P) 10/03/09. Mitch Sutton .29-190 .South Dakota 11/03/18. Brady Oliveira .28-190 .Idaho 11/09/91. Shannon Burnell .32-189 .Nebraska-Omaha	11/09/02 John Bowenkamp 36-54-515 Augustana 09/15/12 Marcus Hendrickson 27-50-434 San Diego State 09/13/86 Kurt Otto 41-72^-431 Texas A&M-Kingsville 11/06/04 Chris Belmore 28-39-404 South Dakota 11/12/66 Corey Colehour 20-33-397 Morningside 11/17/12 Braden Hanson 34-48-382 Northern Colorado 11/06/93 Clay Wagner 15-24-378 South Dakota
11/03/73 . Dale Kasowski34-182	11/07/87 . Tom DeMars 24-196 South Dakota 11/02/02 . Riza Mahmoud .44-192 .Minn. State, Mankato 10/31/98 . Phillip Moore .30-192 .South Dakota 10/10/64 . Dave Osborn .17-192 .South Dakota State 11/20/93 . Shannon Burnell .32-191 .Pittsburg State (P) 10/03/09 . Mitch Sutton .29-190 .South Dakota 11/03/18 . Brady Oliveira .28-190 .Idaho 11/09/91 . Shannon Burnell .32-189 .Nebraska-Omaha 09/28/74 . Bill Deutsch .19-189 .Morningside	11/09/02 John Bowenkamp 36-54-515 Augustana 09/15/12 Marcus Hendrickson 27-50-434 San Diego State 09/13/86 Kurt Otto 41-72^-431 Texas A&M-Kingsville 11/06/04 Chris Belmore 28-39-404 South Dakota 11/12/66 Corey Colehour 20-33-397 Morningside 11/17/12 Braden Hanson 34-48-382 Northern Colorado 11/06/93 Clay Wagner 15-24-378 South Dakota 11/02/13 Ryan Bartels 39-59-367 Northern Arizona 10/13/07 Danny Freund 27-45-366 Nebraska-Omaha
09/24/11. Jake Miller. 22-181 Black Hills State 10/26/68. Dick Kampa. 22-38-348 Augustana 11/14/15. John Santiago 13-180. Northern Colorado 10/06/07. Danny Freund 22-32-346 Minnesota State 09/13/08. Josh Murray 23-180. Wisconsin-LaCrosse 11/02/07 11/02/13. Ryan Bartels 31-47-344 Northern Colorado 10/24/15. John Santiago 22-178. Montana 11/10/18 Miller. 12-178 S.D. Mines 08/28/04. Adam Roland 30-178. Delta State 11/05/05. Reed Manke 28-44-335 South Dakota 11/10/180. Milson Jones. 19-176. Winona State (P) 11/05/06. Reed Manke 29-51-328 Morthern Louisana 11/12/14. Jer Garman 34-175. Northern Colorado 09/27/08. Danny Freund 29-46-319 Southeastern Louisiana 11/19/94. Ross Almlie 27-174. Northeast Missouri State 09/22/07. Danny Freund 17-22-319 Western Washington 10/23/93. Shannon Burnell 31-174. Nebraska-Omaha 11/10/99. Tony Stein 29-46-319 Southeastern Louisiana 09/24/16. Brady Oliveira 22-171. Montana State 10/29/88. Todd Kovash 16-26-311 South Dakota	11/07/87 . Tom DeMars 24-196 South Dakota 11/02/02 . Riza Mahmoud .44-192 .Minn. State, Mankato 10/31/98 . Phillip Moore .30-192 .South Dakota 10/10/64 . Dave Osborn .17-192 .South Dakota State 11/20/93 . Shannon Burnell .32-191 .Pittsburg State (P) 10/03/09 . Mitch Sutton .29-190 .South Dakota 11/03/18 . Brady Oliveira .28-190 .Idaho 11/09/91 . Shannon Burnell .32-189 .Nebraska-Omaha 09/28/74 . Bill Deutsch .19-189 .Morningside 09/27/97 . Phillip Moore .35-188 .Morningside	11/09/02 . John Bowenkamp. 36-54-515
11/14/15 John Santiago 13-180 Northern Colorado 09/13/08 Josh Murray .23-180 Wisconsin-LaCrosse 10/24/15 John Santiago .22-178 Montana 08/30/12 Jake Miller .12-178 D. Mines 08/28/04 Adam Roland .30-178 Delta State 11/17/07 Ryan Chappell .19-176 Winona State (P) 11/10/80 Milson Jones .19-175 South Dakota State 11/19/94 Ross Almlie .27-174 Northern Colorado 11/16/96 Tony DelDotto .26-173 St. Cloud State 09/24/16 Brady Oliveira .22-171 Montana State 09/30/17 John Santiago .22-171 Montana State 09/30/17 John Santiago .22-170 Delta State 11/10/96 Pat Juhl .25-170 Delta State 09/21/191 Delta State Delta State 11/10/974 Delta State Delta State 11/10/980 Delta State Delta State	11/07/87 . Tom DeMars 24-196 South Dakota 11/02/02 . Riza Mahmoud .44-192 .Minn. State, Mankato 10/31/98 . Phillip Moore .30-192 .South Dakota 10/10/64 . Dave Osborn .17-192 .South Dakota State 11/20/93 . Shannon Burnell .32-191 .Pittsburg State (P) 10/03/09 . Mitch Sutton .29-190 .South Dakota 11/03/18 . Brady Oliveira .28-190 .Idaho 11/09/91 . Shannon Burnell .32-189 .Nebraska-Omaha 09/28/74 . Bill Deutsch .19-189 .Morningside 09/27/97 . Phillip Moore .35-188 .Morningside 09/15/01 . Jed Perkerewicz .30-186 .Northern Colorado	11/09/02 . John Bowenkamp 36-54-515 Augustana 09/15/12 . Marcus Hendrickson 27-50-434 San Diego State 09/13/86 . Kurt Otto 41-72^-431 Texas A&M-Kingsville 11/06/04 . Chris Belmore 28-39-404 South Dakota 11/12/66 . Corey Colehour 20-33-397 Morningside 11/17/12 . Braden Hanson 34-48-382 Northern Colorado 11/06/93 . Clay Wagner 15-24-378 South Dakota 11/02/13 . Ryan Bartels 39-59-367 Northern Arizona 10/13/07 . Danny Freund 27-45-366 Nebraska-Omaha 10/19/02 . John Bowenkamp 33-47-363 St. Cloud State 10/07/89 . Todd Kovash 27-47-350 Augustana
09/13/08 Josh Murray 23-180 Wisconsin-LaCrosse 11/02/13 Ryan Bartels 31-47-344 Northern Colorado 10/24/15 John Santiago 22-178 Montana 11/17/01 Kelby Klosterman 27-32-341 Winona State (P) 08/28/04 Adam Roland 30-178 Delta State 11/05/05 Reed Manke 28-44-335 South Dakota 11/17/07 Ryan Chappell 19-176 Winona State (P) 11/02/06 Reed Manke 29-51-328 Grand Valley State (P) 11/10/180 Milson Jones 19-175 South Dakota State 11/05/66 Corey Colehour 26-48-328 Northern lowa 11/19/94 Ross Almlie 27-174 Northern Colorado 09/22/08 Danny Freund 29-46-319 Southeastern Louisiana 11/16/96 Tony DelDotto 26-173 St. Cloud State 09/22/07 Danny Freund 17-22-319 Western Washington 10/28/73 John Santiago 12-170 Delta State 11/06/99 10/07 Stein 26-46-318 Nebraska-Omaha 11/16/96	11/07/87 . Tom DeMars 24-196 South Dakota 11/02/02 . Riza Mahmoud .44-192 .Minn. State, Mankato 10/31/98 . Phillip Moore .30-192 .South Dakota 10/10/64 . Dave Osborn .17-192 .South Dakota State 11/20/93 . Shannon Burnell .32-191 .Pittsburg State (P) 10/03/09 . Mitch Sutton .29-190 .South Dakota 11/03/18 . Brady Oliveira .28-190 .Idaho 11/09/91 . Shannon Burnell .32-189 .Nebraska-Omaha 09/28/74 . Bill Deutsch .19-189 .Morningside 09/27/97 . Phillip Moore .35-188 .Morningside 09/15/01 . Jed Perkerewicz .30-186 .Northern Colorado 11/03/73 . Dale Kasowski .34-182 .Sout h Dakota	11/09/02 . John Bowenkamp. 36-54-515 Augustana 09/15/12 . Marcus Hendrickson 27-50-434 San Diego State 09/13/86 . Kurt Otto 41-72^-431 Texas A&M-Kingsville 11/06/04 . Chris Belmore. 28-39-404 South Dakota 11/12/66 . Corey Colehour 20-33-397 Morningside 11/17/12 . Braden Hanson 34-48-382 Northern Colorado 11/06/93 . Clay Wagner 15-24-378 South Dakota 11/02/13 . Ryan Bartels 39-59-367 Northern Arizona 10/13/07 . Danny Freund 27-45-366 Nebraska-Omaha 10/19/02 . John Bowenkamp 33-47-363 St. Cloud State 10/07/89 . Todd Kovash 27-47-350 Augustana 10/14/89 . Todd Kovash 22-42-349 Nebraska-Omaha
10/24/15 . John Santiago 22-178	11/07/87 . Tom DeMars 24-196 South Dakota 11/02/02 . Riza Mahmoud .44-192 .Minn. State, Mankato 10/31/98 . Phillip Moore .30-192 .South Dakota 10/10/64 . Dave Osborn .17-192 .South Dakota State 11/20/93 . Shannon Burnell .32-191 .Pittsburg State (P) 10/03/09 . Mitch Sutton .29-190 .South Dakota 11/03/18 . Brady Oliveira .28-190 .Idaho 11/09/91 . Shannon Burnell .32-189 .Nebraska-Omaha 09/28/74 . Bill Deutsch .19-189 .Morningside 09/27/97 . Phillip Moore .35-188 .Morningside 09/15/01 . Jed Perkerewicz .30-186 .Northern Colorado 11/03/73 . Dale Kasowski .34-182 .Sout h Dakota 09/24/11 . Jake Miller .22-181 .Black Hills State	11/09/02 John Bowenkamp 36-54-515 Augustana 09/15/12 Marcus Hendrickson 27-50-434 San Diego State 09/13/86 Kurt Otto 41-72^-431 Texas A&M-Kingsville 11/06/04 Chris Belmore 28-39-404 South Dakota 11/12/66 Corey Colehour 20-33-397 Morningside 11/17/12 Braden Hanson 34-48-382 Northern Colorado 11/06/93 Clay Wagner 15-24-378 South Dakota 11/02/13 Ryan Bartels 39-59-367 Northern Arizona 10/13/07 Danny Freund 27-45-366 Nebraska-Omaha 10/19/02 John Bowenkamp 33-47-363 St. Cloud State 10/07/89 Todd Kovash 27-47-350 Augustana 10/14/89 Todd Kovash 22-42-349 Nebraska-Omaha 10/26/68 Dick Kampa 22-38-348 Augustana
08/30/12	11/07/87 . Tom DeMars 24-196 South Dakota 11/02/02 . Riza Mahmoud .44-192 .Minn. State, Mankato 10/31/98 . Phillip Moore .30-192 .South Dakota 10/10/64 . Dave Osborn .17-192 .South Dakota State 11/20/93 . Shannon Burnell .32-191 .Pittsburg State (P) 10/03/09 . Mitch Sutton .29-190 .South Dakota 11/03/18 . Brady Oliveira .28-190 .Idaho 11/09/91 . Shannon Burnell .32-189 .Nebraska-Omaha 09/28/74 . Bill Deutsch .19-189 .Morningside 09/27/97 . Phillip Moore .35-188 .Morningside 09/15/01 . Jed Perkerewicz .30-186 .Northern Colorado 11/03/73 . Dale Kasowski .34-182 .Sout h Dakota 09/24/11 . Jake Miller .22-181 .Black Hills State 11/14/15 . John Santiago .13-180 .Northern Colorado	11/09/02 . John Bowenkamp. 36-54-515 Augustana 09/15/12 . Marcus Hendrickson 27-50-434 San Diego State 09/13/86 . Kurt Otto 41-72^-431 Texas A&M-Kingsville 11/06/04 . Chris Belmore. 28-39-404 South Dakota 11/12/66 . Corey Colehour 20-33-397 Morningside 11/17/12 . Braden Hanson 34-48-382 Northern Colorado 11/06/93 . Clay Wagner 15-24-378 South Dakota 11/02/13 . Ryan Bartels 39-59-367 Northern Arizona 10/13/07 . Danny Freund 27-45-366 Nebraska-Omaha 10/19/02 . John Bowenkamp 33-47-363 St. Cloud State 10/07/89 . Todd Kovash 27-47-350 Augustana 10/14/89 . Todd Kovash 22-42-349 Nebraska-Omaha 10/26/68 . Dick Kampa 22-38-348 Augustana 10/06/07 . Danny Freund 22-32-346 Minnesota State
08/28/04 . Adam Roland	11/07/87 . Tom DeMars 24-196 South Dakota 11/02/02 . Riza Mahmoud .44-192 .Minn. State, Mankato 10/31/98 . Phillip Moore .30-192 .South Dakota 10/10/64 . Dave Osborn .17-192 .South Dakota State 11/20/93 . Shannon Burnell .32-191 .Pittsburg State (P) 10/03/09 . Mitch Sutton .29-190 .South Dakota 11/03/18 . Brady Oliveira .28-190 .Idaho 11/09/91 . Shannon Burnell .32-189 .Nebraska-Omaha 09/28/74 . Bill Deutsch .19-189 .Morningside 09/27/97 . Phillip Moore .35-188 .Morningside 09/15/01 . Jed Perkerewicz .30-186 .Northern Colorado 11/03/73 . Dale Kasowski .34-182 .South Dakota 09/24/11 . Jake Miller .22-181 .Black Hills State 11/14/15 . John Santiago .13-180 .Northern Colorado 09/13/08 . Josh Murray .23-180 .Wisconsin-LaCrosse	11/09/02 . John Bowenkamp. 36-54-515 Augustana 09/15/12 . Marcus Hendrickson 27-50-434 San Diego State 09/13/86 . Kurt Otto 41-72^-431 Texas A&M-Kingsville 11/06/04 . Chris Belmore. 28-39-404 South Dakota 11/12/66 . Corey Colehour 20-33-397 Morningside 11/17/12 . Braden Hanson 34-48-382 Northern Colorado 11/06/93 . Clay Wagner 15-24-378 South Dakota 11/02/13 . Ryan Bartels 39-59-367 Northern Arizona 10/13/07 . Danny Freund 27-45-366 Nebraska-Omaha 10/19/02 . John Bowenkamp 33-47-363 St. Cloud State 10/07/89 . Todd Kovash 27-47-350 Augustana 10/14/89 . Todd Kovash 22-42-349 Nebraska-Omaha 10/26/68 . Dick Kampa 22-38-348 Augustana 10/06/07 . Danny Freund 22-32-346 Minnesota State 11/02/13 . Ryan Bartels 31-47-344 Northern Colorado
11/17/07 . Ryan Chappell	11/07/87 . Tom DeMars 24-196 South Dakota 11/02/02 . Riza Mahmoud 44-192 Minn. State, Mankato 10/31/98 . Phillip Moore 30-192 South Dakota 10/10/64 . Dave Osborn 17-192 South Dakota State 11/20/93 . Shannon Burnell 32-191 Pittsburg State (P) 10/03/09 . Mitch Sutton 29-190 South Dakota 11/03/18 . Brady Oliveira 28-190 Idaho 11/09/91 . Shannon Burnell 32-189 Nebraska-Omaha 09/28/74 . Bill Deutsch 19-189 Morningside 09/27/97 . Phillip Moore 35-188 Morningside 09/15/01 . Jed Perkerewicz 30-186 Northern Colorado 11/03/73 . Dale Kasowski 34-182 Sout h Dakota 09/24/11 . Jake Miller 22-181 Black Hills State 11/14/15 . John Santiago 13-180 Northern Colorado 09/13/08 . Josh Murray 23-180 Wisconsin-LaCrosse 10/24/15 . John Santiago 22-178 Montana	11/09/02 . John Bowenkamp. 36-54-515 Augustana 09/15/12 . Marcus Hendrickson 27-50-434 San Diego State 09/13/86 . Kurt Otto 41-72^-431 Texas A&M-Kingsville 11/06/04 . Chris Belmore. 28-39-404 South Dakota 11/12/66 . Corey Colehour 20-33-397 Morningside 11/17/12 . Braden Hanson 34-48-382 Northern Colorado 11/06/93 . Clay Wagner 15-24-378 South Dakota 11/02/13 . Ryan Bartels 39-59-367 Northern Arizona 10/13/07 . Danny Freund 27-45-366 Nebraska-Omaha 10/19/02 . John Bowenkamp 33-47-363 St. Cloud State 10/07/89 . Todd Kovash 27-47-350 Augustana 10/14/89 . Todd Kovash 22-42-349 Nebraska-Omaha 10/26/68 . Dick Kampa 22-38-348 Augustana 10/06/07 . Danny Freund 22-32-346 Minnesota State 11/02/13 . Ryan Bartels 31-47-344 Northern Colorado 11/17/01 . Kelby Klosterman 27-32-341 Winona State (P)
11/01/80 . Milson Jones. 19-175 . South Dakota State 11/05/66 . Corey Colehour . 26-48-324	11/07/87 . Tom DeMars 24-196 South Dakota 11/02/02 . Riza Mahmoud .44-192 .Minn. State, Mankato 10/31/98 . Phillip Moore .30-192 .South Dakota 10/10/64 . Dave Osborn .17-192 .South Dakota State 11/20/93 . Shannon Burnell .32-191 .Pittsburg State (P) 10/03/09 . Mitch Sutton .29-190 .South Dakota 11/03/18 . Brady Oliveira .28-190 .Idaho 11/09/91 . Shannon Burnell .32-189 .Nebraska-Omaha 09/28/74 . Bill Deutsch .19-189 .Morningside 09/27/97 . Phillip Moore .35-188 .Morningside 09/15/01 . Jed Perkerewicz .30-186 .Northern Colorado 11/03/73 . Dale Kasowski .34-182 .Sout h Dakota 09/24/11 . Jake Miller .22-181 .Black Hills State 11/14/15 . John Santiago .13-180 .Northern Colorado 09/13/08 . Josh Murray .23-180 .Wisconsin-LaCrosse 10/24/15 . John Santiago .22-178 Montana 08/30/12 . Jake Miller .12-178 .S.D. Mines	11/09/02 . John Bowenkamp. 36-54-515 Augustana 09/15/12 . Marcus Hendrickson 27-50-434 San Diego State 09/13/86 . Kurt Otto 41-72^-431 Texas A&M-Kingsville 11/06/04 . Chris Belmore. 28-39-404 South Dakota 11/12/66 . Corey Colehour 20-33-397 Morningside 11/17/12 . Braden Hanson 34-48-382 Northern Colorado 11/06/93 . Clay Wagner 15-24-378 South Dakota 11/02/13 . Ryan Bartels 39-59-367 Northern Arizona 10/13/07 . Danny Freund 27-45-366 Nebraska-Omaha 10/19/02 . John Bowenkamp 33-47-363 St. Cloud State 10/07/89 . Todd Kovash 27-47-350 Augustana 10/14/89 . Todd Kovash 22-42-349 Nebraska-Omaha 10/26/68 . Dick Kampa 22-38-348 Augustana 10/06/07 . Danny Freund 22-32-346 Minnesota State 11/02/13 . Ryan Bartels 31-47-344 Northern Colorado 11/17/01 . Kelby Klosterman 27-32-341 Winona State (P) 11/05/05 . Reed Manke 28-44-335 South Dakota
11/19/94 Ross Almlie	11/07/87 . Tom DeMars 24-196 South Dakota 11/02/02 . Riza Mahmoud 44-192 Minn. State, Mankato 10/31/98 . Phillip Moore 30-192 South Dakota 10/10/64 . Dave Osborn 17-192 South Dakota State 11/20/93 . Shannon Burnell 32-191 Pittsburg State (P) 10/03/09 . Mitch Sutton 29-190 South Dakota 11/03/18 . Brady Oliveira 28-190 Idaho 11/09/91 . Shannon Burnell 32-189 Nebraska-Omaha 09/28/74 . Bill Deutsch 19-189 Morningside 09/27/97 . Phillip Moore 35-188 Morningside 09/15/01 . Jed Perkerewicz 30-186 Northern Colorado 11/03/73 . Dale Kasowski 34-182 Sout h Dakota 09/24/11 . Jake Miller 22-181 Black Hills State 11/14/15 . John Santiago 13-180 Northern Colorado 09/13/08 . Josh Murray 23-180 Wisconsin-LaCrosse 10/24/15 . John Santiago 22-178 Montana 08/30/12 . Jake Miller 12-178 S.D. Mines 08/28/04 . Adam Roland 30-178 Delta State	11/09/02 . John Bowenkamp. 36-54-515 Augustana 09/15/12 . Marcus Hendrickson 27-50-434 San Diego State 09/13/86 . Kurt Otto 41-72^-431 Texas A&M-Kingsville 11/06/04 . Chris Belmore. 28-39-404 South Dakota 11/12/66 . Corey Colehour 20-33-397 Morningside 11/17/12 . Braden Hanson 34-48-382 Northern Colorado 11/06/93 . Clay Wagner 15-24-378 South Dakota 11/02/13 . Ryan Bartels 39-59-367 Northern Arizona 10/13/07 . Danny Freund 27-45-366 Nebraska-Omaha 10/19/02 . John Bowenkamp 33-47-363 St. Cloud State 10/07/89 . Todd Kovash 27-47-350 Augustana 10/14/89 . Todd Kovash 22-42-349 Nebraska-Omaha 10/26/68 . Dick Kampa 22-38-348 Augustana 10/06/07 . Danny Freund 22-32-346 Minnesota State 11/02/13 . Ryan Bartels 31-47-344 Northern Colorado 11/17/01 . Kelby Klosterman 27-32-341 Winona State (P) 11/05/05 . Reed Manke 28-44-335 South Dakota 12/02/06 . Reed Manke 29-51-328 Grand Valley State (P) <
10/23/93 . Shannon Burnell 31-174 Nebraska-Omaha 11/16/96 . Tony DelDotto 26-173 St. Cloud State 09/24/16 . Brady Oliveira 22-171 Montana State 09/30/17 . John Santiago 12-170 .UC-Davis 09/17/83 . Pat Juhl 25-170 Augustana 10/26/96 . Phillip Moore 43-168 South Dakota 09/21/91 . Shannon Burnell 26-168 South Dakota State 11/09/74 . Bill Deutsch 35-168 Augustana 09/26/70 . Mike Deutsch 23-167 Minn. State, Mankato 11/13/99 . Tony Stein 26-46-318 Nebraska-Omaha 11/06/99 . Tony Stein 21-31-314 St. Cloud State 10/29/88 . Todd Kovash 16-26-311 South Dakota State 11/01/08 . Danny Freund 27-36-310 Southern Illinois 10/07/95 . Kevin Klancher 15-24-307 Nebraska-Omaha 11/09/74 . Bill Deutsch 35-168 Augustana 11/06/65 . Corey Colehour 19-32-305 Idaho State 09/25/10 . Jake Landry 13-21-300 Northwestern State	11/07/87 . Tom DeMars 24-196 South Dakota 11/02/02 . Riza Mahmoud 44-192 Minn. State, Mankato 10/31/98 . Phillip Moore 30-192 South Dakota 10/10/64 . Dave Osborn 17-192 South Dakota State 11/20/93 . Shannon Burnell 32-191 Pittsburg State (P) 10/03/09 . Mitch Sutton 29-190 South Dakota 11/03/18 . Brady Oliveira 28-190 Idaho 11/09/91 . Shannon Burnell 32-189 Nebraska-Omaha 09/28/74 . Bill Deutsch 19-189 Morningside 09/27/97 . Phillip Moore 35-188 Morningside 09/15/01 . Jed Perkerewicz 30-186 Northern Colorado 11/03/73 . Dale Kasowski 34-182 Sout h Dakota 09/24/11 . Jake Miller 22-181 Black Hills State 11/14/15 . John Santiago 13-180 Northern Colorado 09/13/08 . Josh Murray 23-180 Wisconsin-LaCrosse 10/24/15 . John Santiago 22-178 Montana 08/28/04 . Adam Roland 30-178 Delta State 11/17/07 . Ryan Chappell 19-176 Winona State (P) 11/01/80 . Milson Jo	11/09/02 . John Bowenkamp. 36-54-515 Augustana 09/15/12 . Marcus Hendrickson 27-50-434 San Diego State 09/13/86 . Kurt Otto 41-72^-431 Texas A&M-Kingsville 11/06/04 . Chris Belmore. 28-39-404 South Dakota 11/12/66 . Corey Colehour 20-33-397 Morningside 11/17/12 . Braden Hanson 34-48-382 Northern Colorado 11/06/93 . Clay Wagner 15-24-378 South Dakota 11/02/13 . Ryan Bartels 39-59-367 Northern Arizona 10/13/07 . Danny Freund 27-45-366 Nebraska-Omaha 10/19/02 . John Bowenkamp 33-47-363 St. Cloud State 10/07/89 . Todd Kovash 27-47-350 Augustana 10/14/89 . Todd Kovash 22-42-349 Nebraska-Omaha 10/26/68 . Dick Kampa 22-38-348 Augustana 10/06/07 . Danny Freund 22-32-346 Minnesota State 11/02/13 . Ryan Bartels 31-47-344 Northern Colorado 11/17/01 . Kelby Klosterman 27-32-341 Winona State (P) 11/05/05 . Reed Manke 28-44-335 South Dakota 12/02/06 . Reed Manke 29-51-328 Grand Valley State (P)
11/16/96 Tony DelDotto 26-173 St. Cloud State 09/24/16 Brady Oliveira 22-171 Montana State 09/30/17 John Santiago 12-170 UC-Davis 09/17/83 Pat Juhl 25-170 Augustana 10/26/96 Phillip Moore 43-168 South Dakota 09/21/91 Shannon Burnell 26-168 South Dakota State 11/09/74 Bill Deutsch 35-168 Augustana 09/26/70 Mike Deutsch 23-167 Minn. State, Mankato	11/07/87 . Tom DeMars 24-196 South Dakota 11/02/02 . Riza Mahmoud 44-192 Minn. State, Mankato 10/31/98 . Phillip Moore 30-192 South Dakota 10/10/64 . Dave Osborn 17-192 South Dakota State 11/20/93 . Shannon Burnell 32-191 Pittsburg State (P) 10/03/09 . Mitch Sutton 29-190 South Dakota 11/03/18 . Brady Oliveira 28-190 Idaho 11/09/91 . Shannon Burnell 32-189 Nebraska-Omaha 09/28/74 . Bill Deutsch 19-189 Morningside 09/27/97 . Phillip Moore 35-188 Morningside 09/15/01 . Jed Perkerewicz 30-186 Northern Colorado 11/03/73 . Dale Kasowski 34-182 Sout h Dakota 09/24/11 . Jake Miller 22-181 Black Hills State 11/14/15 . John Santiago 13-180 Northern Colorado 09/13/08 . Josh Murray 23-180 Wisconsin-LaCrosse 10/24/15 . John Santiago 22-178 Montana 08/28/04 . Adam Roland 30-178 Delta State 11/17/07 . Ryan Chappell 19-176 Winona State (P) 11/01/80 . Milson Jo	11/09/02 . John Bowenkamp. 36-54-515 Augustana 09/15/12 . Marcus Hendrickson 27-50-434 San Diego State 09/13/86 . Kurt Otto 41-72^-431 Texas A&M-Kingsville 11/06/04 . Chris Belmore. 28-39-404 South Dakota 11/12/66 . Corey Colehour 20-33-397 Morningside 11/17/12 . Braden Hanson 34-48-382 Northern Colorado 11/06/93 . Clay Wagner 15-24-378 South Dakota 11/02/13 . Ryan Bartels 39-59-367 Northern Arizona 10/13/07 . Danny Freund 27-45-366 Nebraska-Omaha 10/19/02 . John Bowenkamp 33-47-363 St. Cloud State 10/07/89 . Todd Kovash 27-47-350 Augustana 10/14/89 . Todd Kovash 22-42-349 Nebraska-Omaha 10/26/68 . Dick Kampa 22-38-348 Augustana 10/06/07 . Danny Freund 22-32-346 Minnesota State 11/02/13 . Ryan Bartels 31-47-344 Northern Colorado 11/17/01 . Kelby Klosterman 27-32-341 Winona State (P) 11/05/05 . Reed Manke 28-44-335 South Dakota 12/02/06 . Reed Manke 29-51-328 Grand Valley State (P)
09/24/16 Brady Oliveira. 22-171 Montana State 10/29/88 Todd Kovash. 16-26-311 South Dakota State 09/30/17 John Santiago 12-170 UC-Davis 11/01/08 Danny Freund 27-36-310 Southern Illinois 09/17/83 Pat Juhl. 25-170 Augustana 10/07/95 Kevin Klancher 15-24-307 Nebraska-Omaha 10/26/96 Phillip Moore 43-168 South Dakota 11/07/92 Kory Wahl 14-22-307 Nebraska-Omaha 09/21/91 Shannon Burnell 26-168 South Dakota State South Dakota State South Dakota South	11/07/87 . Tom DeMars 24-196 South Dakota 11/02/02 . Riza Mahmoud 44-192 Minn. State, Mankato 10/31/98 . Phillip Moore 30-192 South Dakota 10/10/64 . Dave Osborn 17-192 South Dakota State 11/20/93 . Shannon Burnell 32-191 Pittsburg State (P) 10/03/09 . Mitch Sutton 29-190 South Dakota 11/03/18 . Brady Oliveira 28-190 Idaho 11/09/91 . Shannon Burnell 32-189 Nebraska-Omaha 09/28/74 . Bill Deutsch 19-189 Morningside 09/27/97 . Phillip Moore 35-188 Morningside 09/15/01 . Jed Perkerewicz 30-186 Northern Colorado 11/03/73 . Dale Kasowski 34-182 Sout h Dakota 09/24/11 . Jake Miller 22-181 Black Hills State 11/14/15 . John Santiago 13-180 Northern Colorado 09/13/08 . Josh Murray 23-180 Wisconsin-LaCrosse 10/24/15 . John Santiago 22-178 Montana 08/28/04 . Adam Roland 30-178 Delta State 11/17/07 . Ryan Chappell 19-176 Winona State (P) 11/101/80 . Milson J	11/09/02 . John Bowenkamp. 36-54-515 Augustana 09/15/12 . Marcus Hendrickson 27-50-434 San Diego State 09/13/86 . Kurt Otto 41-72^-431 Texas A&M-Kingsville 11/06/04 . Chris Belmore. 28-39-404 South Dakota 11/12/66 . Corey Colehour 20-33-397 Morningside 11/17/12 . Braden Hanson 34-48-382 Northern Colorado 11/06/93 . Clay Wagner 15-24-378 South Dakota 11/02/13 . Ryan Bartels 39-59-367 Northern Arizona 10/13/07 . Danny Freund 27-45-366 Nebraska-Omaha 10/19/02 . John Bowenkamp 33-47-363 St. Cloud State 10/07/89 . Todd Kovash 27-47-350 Augustana 10/14/89 . Todd Kovash 22-42-349 Nebraska-Omaha 10/26/68 . Dick Kampa 22-38-348 Augustana 10/06/07 . Danny Freund 22-32-346 Minnesota State 11/02/13 . Ryan Bartels 31-47-344 Northern Colorado 11/17/01 . Kelby Klosterman 27-32-341 Winona State (P) 11/05/05 . Reed Manke 28-44-335 South Dakota 12/02/06 . Reed Manke 29-51-328 Grand Valley State (P)
09/30/17 . John Santiago 12-170 .UC-Davis 11/01/08 . Danny Freund 27-36-310 .Southern Illinois 09/17/83 . Pat Juhl 25-170 .Augustana 10/07/95 . Kevin Klancher 15-24-307 .Nebraska-Omaha 10/26/96 . Phillip Moore .43-168 .South Dakota 11/07/92 . Kory Wahl .14-22-307 .Nebraska-Omaha 09/21/91 . Shannon Burnell .26-168 .South Dakota 11/22/08 . Danny Freund .30-37-305 .South Dakota 11/09/74 . Bill Deutsch .35-168 .Augustana 11/06/65 . Corey Colehour .19-32-305 .Idaho State 09/26/70 . Mike Deutsch .23-167 .Minn. State, Mankato .Minn. State, Mankato .9/25/10 . Jake Landry .13-21-300 .Northwestern State	11/07/87 . Tom DeMars 24-196 South Dakota 11/02/02 . Riza Mahmoud 44-192 Minn. State, Mankato 10/31/98 . Phillip Moore 30-192 South Dakota 10/10/64 . Dave Osborn 17-192 South Dakota State 11/20/93 . Shannon Burnell 32-191 Pittsburg State (P) 10/03/09 . Mitch Sutton 29-190 South Dakota 11/03/18 . Brady Oliveira 28-190 Idaho 11/09/91 . Shannon Burnell 32-189 Nebraska-Omaha 09/28/74 . Bill Deutsch 19-189 Morningside 09/27/97 . Phillip Moore 35-188 Morningside 09/27/97 . Phillip Moore 35-188 Morningside 09/15/01 . Jed Perkerewicz 30-186 Northern Colorado 11/03/73 . Dale Kasowski 34-182 Sout h Dakota 09/24/11 . Jake Miller 22-181 Black Hills State 11/14/15 . John Santiago 13-180 Northern Colorado 09/13/08 . Josh Murray 23-180 Wisconsin-LaCrosse 10/24/15 . John Santiago 22-178 Montana 08/28/04 . Adam Roland 30-178 Delta State 11/17/07 . Ryan Chappell<	11/09/02 . John Bowenkamp. 36-54-515 Augustana 09/15/12 . Marcus Hendrickson 27-50-434 San Diego State 09/13/86 . Kurt Otto 41-72^-431 Texas A&M-Kingsville 11/06/04 . Chris Belmore. 28-39-404 South Dakota 11/12/66 . Corey Colehour 20-33-397 Morningside 11/17/12 . Braden Hanson 34-48-382 Northern Colorado 11/06/93 . Clay Wagner 15-24-378 South Dakota 11/02/13 . Ryan Bartels 39-59-367 Northern Arizona 10/13/07 . Danny Freund 27-45-366 Nebraska-Omaha 10/19/02 . John Bowenkamp 33-47-363 St. Cloud State 10/07/89 . Todd Kovash 27-47-350 Augustana 10/14/89 . Todd Kovash 22-42-349 Nebraska-Omaha 10/26/68 . Dick Kampa 22-38-348 Augustana 10/06/07 . Danny Freund 22-32-346 Minnesota State 11/02/13 . Ryan Bartels 31-47-344 Northern Colorado 11/17/01 . Kelby Klosterman 27-32-341 Winona State (P) 11/05/05 . Reed Manke 28-44-335 South Dakota 12/02/06 . Reed Manke 29-51-328 Grand Valley State (P)
09/17/83 . Pat Juhl	11/07/87 . Tom DeMars	11/09/02 . John Bowenkamp. 36-54-515 Augustana 09/15/12 . Marcus Hendrickson 27-50-434 San Diego State 09/13/86 . Kurt Otto 41-72^-431 Texas A&M-Kingsville 11/06/04 . Chris Belmore. 28-39-404 South Dakota 11/12/66 . Corey Colehour 20-33-397 Morningside 11/17/12 . Braden Hanson 34-48-382 Northern Colorado 11/06/93 . Clay Wagner 15-24-378 South Dakota 11/02/13 . Ryan Bartels 39-59-367 Northern Arizona 10/13/07 . Danny Freund 27-45-366 Nebraska-Omaha 10/19/02 . John Bowenkamp 33-47-363 St. Cloud State 10/07/89 . Todd Kovash 27-47-350 Augustana 10/14/89 . Todd Kovash 22-42-349 Nebraska-Omaha 10/26/68 . Dick Kampa 22-38-348 Augustana 10/06/07 . Danny Freund 22-32-346 Minnesota State 11/02/13 . Ryan Bartels 31-47-344 Northern Colorado 11/17/01 . Kelby Klosterman 27-32-341 Winona State (P) 11/05/05 . Reed Manke 28-44-335 South Dakota 12/02/06 . Reed Manke 29-51-328 Grand Valley State (P)
10/26/96 . Phillip Moore	11/07/87 . Tom DeMars 24-196 South Dakota 11/02/02 . Riza Mahmoud 44-192 Minn. State, Mankato 10/31/98 . Phillip Moore 30-192 South Dakota 10/10/64 . Dave Osborn 17-192 South Dakota State 11/20/93 . Shannon Burnell 32-191 Pittsburg State (P) 10/03/09 . Mitch Sutton 29-190 South Dakota 11/03/18 . Brady Oliveira 28-190 Idaho 11/09/91 . Shannon Burnell 32-189 Nebraska-Omaha 09/28/74 . Bill Deutsch 19-189 Morningside 09/27/97 . Phillip Moore 35-188 Morningside 09/27/97 . Phillip Moore 35-188 Morningside 09/15/01 . Jed Perkerewicz 30-186 Northern Colorado 11/03/73 . Dale Kasowski 34-182 Sout h Dakota 09/24/11 . Jake Miller 22-181 Black Hills State 11/14/15 . John Santiago 13-180 Northern Colorado 09/13/08 . Josh Murray 23-180 Wisconsin-LaCrosse 10/24/15 . John Santiago 22-178 Montana 08/28/04 . Adam Roland 30-178 Delta State 11/17/07 . Ryan Chappell<	11/09/02 . John Bowenkamp. 36-54-515 Augustana 09/15/12 . Marcus Hendrickson 27-50-434 San Diego State 09/13/86 . Kurt Otto 41-72^-431 Texas A&M-Kingsville 11/06/04 . Chris Belmore. 28-39-404 South Dakota 11/12/66 . Corey Colehour 20-33-397 Morningside 11/17/12 . Braden Hanson 34-48-382 Northern Colorado 11/06/93 . Clay Wagner 15-24-378 South Dakota 11/02/13 . Ryan Bartels 39-59-367 Northern Arizona 10/13/07 . Danny Freund 27-45-366 Nebraska-Omaha 10/19/02 . John Bowenkamp 33-47-363 St. Cloud State 10/07/89 . Todd Kovash 27-47-350 Augustana 10/14/89 . Todd Kovash 22-42-349 Nebraska-Omaha 10/26/68 . Dick Kampa 22-38-348 Augustana 10/06/07 . Danny Freund 22-32-346 Minnesota State 11/02/13 . Ryan Bartels 31-47-344 Northern Colorado 11/17/01 . Kelby Klosterman 27-32-341 Winona State (P) 11/05/05 . Reed Manke 28-44-335 South Dakota 12/02/06 . Reed Manke 29-51-328 Grand Valley State (P)
09/21/91 Shannon Burnell	11/07/87 . Tom DeMars 24-196 South Dakota 11/02/02 . Riza Mahmoud 44-192 Minn. State, Mankato 10/31/98 . Phillip Moore 30-192 South Dakota 10/10/64 . Dave Osborn 17-192 South Dakota State 11/20/93 . Shannon Burnell 32-191 Pittsburg State (P) 10/03/09 . Mitch Sutton 29-190 South Dakota 11/03/18 . Brady Oliveira 28-190 Idaho 11/09/91 . Shannon Burnell 32-189 Nebraska-Omaha 09/28/74 . Bill Deutsch 19-189 Morningside 09/27/97 . Phillip Moore 35-188 Morningside 09/27/97 . Phillip Moore 35-188 Morningside 09/15/01 . Jed Perkerewicz 30-186 Northern Colorado 11/03/73 . Dale Kasowski 34-182 South Dakota 09/24/11 . Jake Miller 22-181 Black Hills State 11/14/15 . John Santiago 13-180 Northern Colorado 09/13/08 . Josh Murray 23-180 Wisconsin-LaCrosse 10/24/15 . John Santiago 22-178 Montana 08/28/04 . Adam Roland 30-178 Delta State 11/17/07 . Ryan Chappell	11/09/02 John Bowenkamp 36-54-515 Augustana 09/15/12 Marcus Hendrickson 27-50-434 San Diego State 09/13/86 Kurt Otto 41-72^-431 Texas A&M-Kingsville 11/06/04 Chris Belmore 28-39-404 South Dakota 11/12/66 Corey Colehour 20-33-397 Morningside 11/17/12 Braden Hanson 34-48-382 Northern Colorado 11/06/93 Clay Wagner 15-24-378 South Dakota 11/06/93 Clay Wagner 15-24-378 South Dakota 11/02/13 Ryan Bartels 39-59-367 Northern Arizona 10/13/07 Danny Freund 27-45-366 Nebraska-Omaha 10/19/02 John Bowenkamp 33-47-363 St. Cloud State 10/07/89 Todd Kovash 27-47-350 Augustana 10/14/89 Todd Kovash 22-42-349 Nebraska-Omaha 10/26/68 Dick Kampa 22-38-348 Augustana 10/06/07 Danny Freund 22-32-346 Minnesota State 11/02/13 Ryan Bartels 31-47-344 Northern Colorado
11/09/74 Bill Deutsch35-168	11/07/87 . Tom DeMars 24-196 South Dakota 11/02/02 . Riza Mahmoud .44-192 .Minn. State, Mankato 10/31/98 . Phillip Moore .30-192 .South Dakota 10/10/64 . Dave Osborn .17-192 .South Dakota State 11/20/93 . Shannon Burnell .32-191 .Pittsburg State (P) 10/03/09 . Mitch Sutton .29-190 .South Dakota 11/03/18 . Brady Oliveira .28-190 .Idaho 11/09/91 . Shannon Burnell .32-189 .Nebraska-Omaha 09/28/74 . Bill Deutsch .19-189 .Morningside 09/27/97 . Phillip Moore .35-188 .Morningside 09/15/01 . Jed Perkerewicz .30-186 .Northern Colorado 11/03/73 . Dale Kasowski .34-182 .South Dakota 09/24/11 . Jake Miller .22-181 .Black Hills State 11/14/15 . John Santiago .13-180 .Northern Colorado 09/13/08 . Josh Murray .23-180 .Wisconsin-LaCrosse 10/24/15 . John Santiago .22-178 .Montana 08/28/04 . Adam Roland .30-178 .Delta State 11/17/07 . Ryan Chappell .19-176 .Winona State (P)	11/09/02 John Bowenkamp 36-54-515 Augustana 09/15/12 Marcus Hendrickson 27-50-434 San Diego State 09/13/86 Kurt Otto 41-72^-431 Texas A&M-Kingsville 11/06/04 Chris Belmore 28-39-404 South Dakota 11/12/66 Corey Colehour 20-33-397 Morningside 11/17/12 Braden Hanson 34-48-382 Northern Colorado 11/06/93 Clay Wagner 15-24-378 South Dakota 11/02/13 Ryan Bartels 39-59-367 Northern Arizona 10/13/07 Danny Freund 27-45-366 Nebraska-Omaha 10/19/02 John Bowenkamp 33-47-363 St. Cloud State 10/07/89 Todd Kovash 27-47-350 Augustana 10/14/89 Todd Kovash 22-42-349 Nebraska-Omaha 10/26/68 Dick Kampa 22-32-346 Minnesota State 11/02/13 Ryan Bartels 31-47-344 Northern Colorado 11/17/01 Kelby Klosterman 27-32-341 Winona State (P) 11/05/05 Reed Manke 28-44-335 South Dakota
09/26/70 . Mike Deutsch	11/07/87 Tom DeMars 24-196 South Dakota 11/02/02 Riza Mahmoud .44-192 .44n Minn. State, Mankato 10/31/98 Phillip Moore .30-192 .5outh Dakota 10/10/64 Dave Osborn .17-192 .5outh Dakota State 11/20/93 Shannon Burnell .32-191 .Pittsburg State (P) 10/03/09 Mitch Sutton .29-190 .5outh Dakota 11/03/18 Brady Oliveira .28-190	11/09/02 John Bowenkamp 36-54-515 Augustana 09/15/12 Marcus Hendrickson 27-50-434 San Diego State 09/13/86 Kurt Otto 41-72^-431 Texas A&M-Kingsville 11/06/04 Chris Belmore 28-39-404 South Dakota 11/12/66 Corey Colehour 20-33-397 Morningside 11/17/12 Braden Hanson 34-48-382 Northern Colorado 11/06/93 Clay Wagner 15-24-378 South Dakota 11/02/13 Ryan Bartels 39-59-367 Northern Arizona 10/13/07 Danny Freund 27-45-366 Nebraska-Omaha 10/19/02 John Bowenkamp 33-47-363 St. Cloud State 10/07/89 Todd Kovash 27-47-350 Augustana 10/14/89 Todd Kovash 22-42-349 Nebraska-Omaha 10/26/68 Dick Kampa 22-38-348 Augustana 10/06/07 Danny Freund 22-32-346 Minnesota State 11/02/13 Ryan Bartels 31-47-344 Northern Colorado 11/17/01 Kelby Klosterman 27-32-341 Winona State (P)
09/27/03 Adam Roland	11/07/87 Tom DeMars .24-196 .South Dakota 11/02/02 Riza Mahmoud .44-192 .Minn. State, Mankato 10/31/98 Phillip Moore .30-192 .South Dakota 10/10/64 Dave Osborn .17-192 .South Dakota State 11/20/93 Shannon Burnell .32-191 .Pittsburg State (P) 10/03/09 Mitch Sutton .29-190 .South Dakota 11/03/18 Brady Oliveira .28-190 .Idaho 11/09/91 Shannon Burnell .32-189 .Nebraska-Omaha 09/28/74 Bill Deutsch .19-189 .Morningside 09/27/97 Phillip Moore .35-188 .Morningside 09/15/01 Jed Perkerewicz .30-186 .Northern Colorado 11/03/73 Dale Kasowski .34-182 .South Dakota 09/24/11 Jake Miller .22-181 .Black Hills State 11/14/15 John Santiago .13-180 .Northern Colorado 09/13/08 Josh Murray .23-180 .Wisconsin-LaCrosse 10/24/15	11/09/02 John Bowenkamp 36-54-515 Augustana 09/15/12 Marcus Hendrickson 27-50-434 San Diego State 09/13/86 Kurt Otto 41-72^-431 Texas A&M-Kingsville 11/06/04 Chris Belmore 28-39-404 South Dakota 11/12/66 Corey Colehour 20-33-397 Morningside 11/17/12 Braden Hanson 34-48-382 Northern Colorado 11/06/93 Clay Wagner 15-24-378 South Dakota 11/02/13 Ryan Bartels 39-59-367 Northern Arizona 10/13/07 Danny Freund 27-45-366 Nebraska-Omaha 10/19/02 John Bowenkamp 33-47-363 St. Cloud State 10/07/89 Todd Kovash 27-47-350 Augustana 10/14/89 Todd Kovash 22-42-349 Nebraska-Omaha 10/26/68 Dick Kampa 22-38-348 Augustana 10/06/07 Danny Freund 22-32-346 Minnesota State 11/17/01 Kelby Klosterman 27-32-341 Winona State (P) 11/05/05 Reed Manke 28-43-35 South Dakota <td< td=""></td<>
	11/07/87 . Tom DeMars . 24-196 . South Dakota 11/02/02 . Riza Mahmoud . 44-192 . Minn. State, Mankato 10/31/98 . Phillip Moore . 30-192 . South Dakota 10/10/64 . Dave Osborn . 17-192 . South Dakota State 11/20/93 . Shannon Burnell . 32-191 . Pittsburg State (P) 10/03/09 . Mitch Sutton . 29-190 . South Dakota 11/03/18 . Brady Oliveira . 28-190 . Idaho 11/09/91 . Shannon Burnell . 32-189 . Nebraska-Omaha 09/28/74 . Bill Deutsch . 19-189 . Morningside 09/27/97 . Phillip Moore . 35-188 . Morningside 09/15/01 . Jed Perkerewicz . 30-186 . Northern Colorado 11/03/73 . Dale Kasowski . 34-182 . Sout h Dakota 09/24/11 . Jake Miller . 22-181 . Black Hills State 11/14/15 . John Santiago . 13-180 . Northern Colorado 09/13/08 . Josh Murray . 23-180 . Wisconsin-LaCrosse 10/24/15 . John Santiago . 22-178 . Montana 08/28/04 . Adam Roland . 30-178 . Delta State <td>11/09/02 . John Bowenkamp. 36-54-515 </td>	11/09/02 . John Bowenkamp. 36-54-515



125-YARD RECEIVING GAMES

125-YARD RECEIVING	GAMES
DATE PLAYER	.RECYARDSOPPONENT
10/20/12 Greg Hardin	12-333^ Montana^
11/09/02 Jesse Smith	12-232Augustana
10/26/68 Pat Kenney	10-209Augustana
09/07/13 Greg Hardin	7-207 South Dakota State
10/19/02 Jesse Smith	13-203 St. Cloud State
10/07/95 Jeff McElroy	7-202 Nebraska Omaha
09/27/08 Brady Trenbeath	13-201 Southeastern Louisiana
	11-192 Nebraska Omaha
	6-190 Portland State
	9-183Northern Colorado
	11-181 South Dakota
	11-179UC Davis
	15-179 South Dakota State
	10-178Minn. State, Mankato
	6-177 Northwestern State
	6-177 South Dakota State
	6-174Minnesota Duluth
	8-173 Central Washington
	6-171 Northern Illinois
	9-171 Texas A&MKingsville
	8-169North Dakota State
	7-165 Western Washington
	6-165North Dakota State
	5-163 Valparaiso
	8-162 South Dakota
	9-161MSU Mankato
	10-161 St. Cloud State
	15-159NebraskaOmaha
	8-156Minn. State, Mankato
10/06/07 Ryan Chappell	4-154 Minnesota State
	13-152Montana
	8-152 Augustana
	9-151 Montana State
	9-150Augustana
	9-150 South Dakota
	10-148 South Dakota
	11-148Morningside
	5-148 South Dakota State
	7-147 Northern Arizona
	6-147 Minnesota
	6-146 Augustana
	6-145Northern Colorado
	4-144 St. Cloud State
	13-144 Nebraska Omaha
	8-143 South Dakota
10/08/66 Bill Predovich	15-143 South Dakota
09/15/12 Greg Hardin	8-142San Diego State
11/21/15 Clive Georges	5-141Cal Poly
10/09/99 Luke Schleusner	5-141 Morningside
10/03/09 Ismael Bamba	6-141 South Dakota
09/01/06 Weston Dressler	10-141 Central Washington
	10-141 South Dakota
09/05/87 Mark Poolman	11-141Southwest Missouri State
09/24/05 Dan Grossman	7-140Augustana
	11-138South Dakota
	8-137 Montana State
	6-136Cal Poly
	8-136Augustana
	5-135NebraskaOmaha
	8-135 Minnesota State
	6-133 Winona State (P)
	7-132North Dakota State
	7-132Nevada-Las Vegas
	9-132 South Dakota State
	5

10/06/73 Ron Gustafson 8-131 Morningside
11/06/99 . Mike Juhasz St. Cloud State
10/28/72Sheldon Joppru 7-130 Northern Iowa
11/05/66 Pete Porinsh 8-130 Augustana
10/14/00 Jesse Smith Northern Colorado
11/02/92 Tim Gelinske 9-129Pittsburg State
12/04/04 Caleb Johnson10-129Pittsburg State (P)
10/26/13 Greg Hardin 7-128 Portland State
09/08/01 Dan Graf 6-128MinnesotaCrookston
11/09/02 Caleb Johnson 8-128 Augustana
10/29/88 Mark Poolman 6-127 South Dakota State
10/05/13 Greg Hardin 8-126 Idaho State
10/12/13 Kenny Golladay 9-125 Eastern Washington
10/28/78 Pat Wacker
10/19/96 Kirby Garry 6-125 Minn. State, Mankato
11/25/06 Brady Trenbeath 7-125 Nebraska Omaha (P)
10/25/86 Tracy Martin St. Cloud State
11/29/03 Willis Stattelman 12-125 Winona State (P)
^ Indicates school record
(P) Indicates playoff game
Records date back to 1963



Greg Hardin (2010-13) put together 10 games during his career with at least 125 receiving yards and his 333-yard receiving effort against Montana in 2013 is a UND and Big Sky Conference singlegame record.



 $\textbf{UND statistics include} \, \underline{\textbf{regular season}} \, \underline{\textbf{games only.}} \, \textbf{Bolded numbers represent single-season overall records, italicized are DI records.}$

Divisio	on I Er	a													
				RUS	HING		F	PASSIN	G			AL OFFI		FUM	PENALTY
Year	G	FD	Att	Yds	Avg-G	TD	Att-Com-Int	Yds	Avg-G	TD	Plays	Yds	Avg-G	No-L	No-Yds
2018	11	225	489	2502	227.5	20	293-159-11	1846	167.8	16	782	4368	395.3	7-5	68-618
2017	11	204	386	1895	172.3	17	327-184-13	2352	213.8	12	713	4247	386.1	11-10	68-578
2016	11	210	509	2388	217.1	21	267-151-3	1922	174.7	15 15	776	4310	391.8	16-9	68-612
2015 2014	11 12	199 155	<i>510</i> 443	<i>2645</i> 1397	<i>240.5</i> 116.4	<i>23</i> 10	217-123-5 290-142-13	1550 1655	140.9 137.9	15 6	727 733	4195 3052	381.4 254.3	<i>24-12</i> 16-8	63-550 71-604
2014	11	220	319	891	81.0	14	431-257 -19	3125	284.1	15	750	4016	365.1	15-10	76-664
2012	11	233	349	1467	133.4	17	396-250-11	3268	297.1	30	745	4735	430.5	16-7	72-575
2011	11	201	430	1627	147.9	19	302-169-8	1790	162.7	12	732	3417	310.6	11-4	56-480
2010	11	187	386	1657	150.6	14	304-166-10	1897	172.5	13	690	3554	323.1	14-12	62-684
2009	11	175	354	1324	120.4	11	325-191-9	2098	190.7	15	679	3422	311.1	16-11	78-671
2008	10	216	347	1458	145.8	19	307-220-7	2456	245.6	24	654	3914	245.6	13-6	<u>42-368</u>
Divisio	on II E	ra		DIIC	LUNG			A CCINI	_		TOT		ENCE	FILM	DENIALTY
Year	G	FD	Att	Yds	HING Avg-G	TD	Att-Com-Int	PASSIN Yds	G Avg-G	TD	Plays	AL OFFI Yds	ENSE Avg-G	FUM No-L	PENALTY No-Yds
2007	10	260	470	2544	254.4	25	280-188-6	2638	263.8	26	750	5182	518.2	11-8	43-425
2006	10	185	331	1464	146.4	17	277-184-6	2263	226.3	21	608	3727	372.7	9-6	58-540
2005	11	225	446	1683	153.0	18	313-203-11	2527	229.7	23	759	4210	382.7	26-10	88- 798
2004	10	197	403	1655	165.5	13	289-165-11	1938	193.8	21	693	3593	359.3	15-9	59-544
2003	10	212	361	1413	141.3	16	345-229-5	2741	274.1	24	706	4154	415.4	15-10	68-572
2002	11	205	419	1537	139.7	16	348-208-12	2350	213.6	12	767	3887	353.4	21-14	66-606
2001	11	197	434	1687	153.4	18	309-198-6	2299	209.0	23	743	3986	362.4	19-11	73-676
2000	11	192	473	1771	161.0	24	252-136-6	2091	190.1	21	725	3862	351.1	19-11	91-767
1999	10	173	345	1188	118.8	10	289-177-11	2245	224.5	19	634	3433	343.3	16-8	65-465
1998 1997	10 10	180 184	423 453	2025 2320	202.5 232.0	24 20	259-126-13 175-96- 4	1908	190.8 123.6	13	682 628	3933	393.3 355.6	12-5	74-675 48-429
1997	10	171	455 466	2048	204.8	13	207-111-6	1236 1356	135.6	16 15	673	3556 3404	340.4	12-10 11-7	48-429 48-426
1995	10	182	456	1643	164.3	20	221-132-9	1766	176.6	18	677	3409	340.4	18-8	49-384
1994	10	148	363	1182	118.2	9	260-147-7	1941	194.1	20	623	3123	312.3	16-8	52-452
1993	10	165	459	1829	182.9	21	227-111-8	1509	150.9	8	686	3338	333.8	18-6	42-380
1992	10	179	444	1578	157.8	17	254-148-9	1921	192.1	15	698	3499	349.9	14-5	52-453
1991	9	173	426	1995	221.7	20	181-102-8	1157	128.6	11	607	3152	350.2	4-2	49-410
1990	10	184	374	1605	160.5	19	266-149-6	1910	191.0	16	640	3515	351.5	12-9	58-526
1989	11	171	370	1135	303.2	10	364-193-15	2112	192.0	11	734	3247	295.2	17-9	51-433
1988	11	192	413	1642	149.3	19	324-188-13	2318	210.7	13	737	3960	360.0	21-9	72-548
1987 1986	10 11	180 224	343 363	1182 1270	118.2 115.5	15 12	340-188-12	1854 2364	185.4 214.9	13 16	683 796	3036 3634	303.6	18-10	48-442 56-508
1985	11	165	489	1876	170.5	12 11	433 -221-16 215-86-12	1277	116.1	10	796 704	3153	330.4 286.6	31-20 27-17	71-622
1984	11	172	540	2471	224.6	25	164-67-14	902	82.0	12	704	3373	306.6	24-13	53-480
1983	11	182	526	2164	196.7	19	243-133-8	1649	149.9	16	769	3813	346.6	16-13	65-687
1982	10	149	406	1394	139.4	16	263-124-15	1547	154.7	9	669	2941	294.1	20-13	62-567
1981	10	162	465	1882	188.2	14	215-101-9	1099	109.9	7	680	2981	298.1	32-15	59-521
1980	10	159	542	2471	247.1	31	123-53-9	630	63.0	4	665	3101	310.1	26-13	50-533
<u>1979</u>	11	180	527	2232	202.9	24	212-84-10	1213	110.3	6	739	3445	313.2	24-10	55-604
1978	10	173	496	2373	237.3	23	200-74-15	1180	118.0	10	696	3553	355.3	21-14	68-684
1977	11	166	532	1793	163.0	10	236-94-11	1104	100.4	12	768	2897	263.4	32-16	49-454
1976	9	142	447 574	1415	157.2	9	196-73-16 87-30-6	1200	133.3	7	643	2615	290.6	40-21	48-491
1975 1974	9 10	168 212	620	3100 2919	344.4 291.9	33 32	155-70-12	722 1121	80.2 112.1	6 8	661 775	3822 4040	424.7 404.0	22-11 34-17	51-553 <u>67-617</u>
1973	10	204	503	1770	177.0	24	269-127-20	2051	205.1	16	772	3821	382.1	29-12	62-613
1972	10	208	575	2159	215.9	35	247-131-11	1869	186.9	17	822	4028	408.8	n-a-10	70-738
1971	10	166	558	1814	181.4	15	243-111-14	1398	139.8	12	801	3212	321.2	n-a-19	59-605
1970	9	146	492	1589	176.6	15	236-101-12	1335	148.3	6	728	2924	324.9	n-a-13	66-627
1969	9	141	371	1045	116.1	12	283-114-13	1557	173.0	11	654	2602	289.1	18-13	<u>56-592</u>
1968	8	130	320	769	96.1	12	238-128-13	1639	204.9	6	558	2408	301.0	24-13	53-543
1967	10	111	441	1171	117.1	8	186-74-8	851	85.1	5	627	2022	202.2	26-19	51-470
1966	9	172	343	952	105.8	13 16	310-164-11 258-134-19	2298	255.3	20	653	3250	361.1	21-11	40-371
1965	9	154	350 404	1123	124.8	16	258-134-19 91-42-11	1892	210.2 92.7	10	608	3015	335.0	20-14	43-413 34-340
<u>1964</u> 1963	<u>9</u> 9	119 110	404	1658 2035	184.2 226.1	<u>16</u> 17	82-27-10	834 383	42.6	<u>10</u> 6	<u>495</u> 521	2492 2418	276.9 268.7	<u>21-8</u> 26-14	<u>34-340</u> 29-256
1962	9	117	436	1576	175.1	11	113-39-9	496	55.1	5	549	2072	230.2	24-15	37-337
1961	9	121	367	1478	164.2	17	120-55-6	836	92.9	11	487	2314	257.1	21-7	40-366
1960	8	120	387	1569	196.1	16	76-37-5	496	62.0	5	463	2065	258.1	23-13	39-344
1959	8	91	335	1024	128.0	12	106-43-8	672	84.0	4	441	1696	212.0	26-16	31-260
1958	8	119	359	1723	215.4	n-a	105-43-16	596	74.5	6	464	2319	289.9	19-9	38-370
1957	8	n-a	323	1416	177.0	n-a	178-74-16	1192	149.0	11	501	2608	326.0	n-a-n-a	n-a
1956	8	116	368	1619	202.4	10	96-39-9	572	71.5	6	464	2191	273.9	27-17	48-347
1955	9	109	410	2133	237.0	n-a	72-32-7	451	50.1	4	482	2584	287.1	25-17	51-401
<u>1954</u>	9	106	336	1493	165.9	n-a	<u> 166-80-n-a</u>	1415	157.2	11	502	2908	323.1	n-a-n-a	n-a



 $Opp.\ statistics\ include\ \underline{regular\ season}\ games\ only.\ Bolded\ numbers\ represent\ single-season\ overall\ records,\ italicized\ are\ DI\ records.$

Divisio	n I Era														
				RUSI				PASSIN	G			TAL OFF		FUM	PENALTY
Year	G	FD	Att	Yds	Avg-G	TD	Att-Com-Int	Yds	Avg-G	TD	Plays	Yds	Avg-G	No-L	No-Yds
2018	11	213	378	1494	135.8	14	382-218-8	2631	239.2	14	760	4125	375.0	13-11	62-558
2017	11	261	469	2067	187.9	27	342-227-10	2917	265.2	21	811	4984	453.1	10-6	63-615
2016	11	197	337	1007	91.5	6	430-238-20	2878	261.6	23	767	3885	353.2	13-9	71-622
2015	11	200	369	1101	100.1	9	349-218-6	2858	259.8	28	718	3959	359.9	22-10	56-518
2014	12	215	461	1230	102.5	12	357-227-7	3023	251.9	23	818	4253	354.4	22-15	71-645
2013	11	241	439	2069	188.1	26	336-206-5	2623	238.5	21	775	4692	426.5	12-4	68-653
2012 2011	11 11	266 191	457 341	2588 <i>887</i>	235.3 <i>80.6</i>	22 9	342-217-8 355-215-7	2692 2707	244.7 246.1	<i>28</i> 20	799 696	<i>5280</i> 3594	480.0 326.7	12-7 20-13	75-720 71-626
2011	11	217	428	1658	150.7	16	366-215-11	2638	239.8	19	794	4296	390.5	9-1	92-837
2009	11	222	367	1485	135.0	12	404-258-13	2987	239.6 271.5	27	771	4472	406.5	20-8	88-832
2009	10	193	315	1132	113.0	13	344-203-10	2675	267.5	21	659	3807	380.7	10-6	56-514
Divisio		175	313	1132	113.2		344 203 10	2075	207.5		037	3007	300.7	100	30 314
				RUSI	HING			PASSIN	G			TAL OFF	ENSE	FUM	PENALTY
Year	G	FD	Att	Yds	Avg-G	TD	Att-Com-Int	Yds	Avg-G	TD	Plays	Yds	Avg-G	No-L	No-Yds
2007	10	157	333	1378	137.8	18	298-158-7	1823	182.3	9	631	3201	320.1	17-10	61-558
2006	10	169	307	830	83.0	7	336-187-12	2308	230.8	11	643	3138	313.8	8-2	52-357
2005	11	164	317	752	68.4	2	395-204-21	2134	194.0	15	712	2886	262.4	24-11	91-692
2004	10	144	341	880	88.0	9	331-161-14	1626	162.6	4	672	2506	250.6	17-8	64-472
2003	10	193	345	888	88.8	7	280-164-8	2149	214.9	17	625	3037	303.7	10-7	51-455
2002	11	155	359	1013	92.1	14	304-163-10	2021	183.7	12	663	3034	275.8	18-7	63-557
2001	11	128	343	553	50.3	2	327-145-25	1552	141.1	13	670	2105	191.4	22-12	68-549
2000	11	129	351	772	70.2	4	323-148-16	1617	147.0	11 8	674	2389	217.2	25-11	71-532
<u>1999</u> 1998	10 10	148 159	409 352	1321 1003	132.1 100.3	<u>6</u> 9	271-125-10 330-166-8	1518 2044	151.8 204.4	<u>8</u>	680 682	2839 3047	283.9 304.7	21-11 16-10	54-448 61-452
1997	10	165	403	1305	130.5	14	264-139-11	1526	152.6	10	667	2831	283.1	17-10	59-464
1997	10	136	355	1071	107.1	13	262-117-9	1474	147.4	10	617	2545	254.5	19-11	46-389
1995	10	144	371	1016	107.1	8	301-147-9	1639	163.9	13	672	2655	265.5	26-15	49-373
1994	10	152	402	1168	116.8	10	300-134-20	1512	151.2	4	702	2680	268.0	20-10	56-480
1993	10	148	385	1176	117.6	8	279-135-15	1599	159.9	7	664	2775	277.5	20-10	55-433
1992	10	147	392	1086	108.6	9	229-120-16	1753	175.3	8	621	2839	283.9	20-9	61-557
1991	9	146	349	1295	143.9	12	218-108-9	1264	140.4	6	567	2559	284.3	19-7	104-454
1990	10	194	484	1861	186.1	17	273-138-15	1733	173.3	9	757	3594	359.4	18-9	66-577
1989	11	201	531	2262	205.6	13	277-153-6	1918	174.4	16	808	4180	380.0	25-10	61-519
1988	11	228	502	1810	164.5	17	251-143-11	1730	157.3	14	753	3540	321.8	24-10	58-549
1987	10	169	501	1904	190.4	19	189-92-9	1147	114.7	7	690	3051	305.1	23-16	80-740
1986	11	253	580	3336	303.3	36	226-123-13	1600	145.5	14	806	4936	448.7	33-15	90-811
1985	11	230	549	2496	226.9	27	283-156-8	1980	180.0	13	832	4476	409.9	32-20	77-717
1984	11	180	471	1288	117.1	8	309-167-22	1958	178.0	7	780	3246	295.1	30-21	67-578
1983	11	192	434	1341	121.9	19	346-157-12	2093	190.3	9	780	3434	312.2	20-10	64-646
1982	10	156	400	1061	106.1	9	312-141-16	1646	164.6	7	712	2707	270.7	30-17	65-561
1981	10	156	431	1363	136.3	14	255-129-15	1494	149.4	3	686	2857	285.7	28-12	62-593
1980	10	138	477	1342	134.2	16	216-117-17	1525	152.5	6	693	2867	286.7	28-18	64-673
<u>1979</u>	11	165	513	1524	138.5	10	229-106-13	1298	118.0	4	742	2822	256.5	21-13	50-501
1978	10	169	521	1898	189.8	19	177-82-16	1143	114.3	7	698	3041	304.1	26-18	53-492
1977	11	208	552	2295	208.6	18	266-126-23	1611	146.5	7	818	3906	355.1	36-17	74-624
1976 1975	9 9	170 158	531 431	2438	270.9	26 10	144-65-11 247-129-9	835 1608	92.8 178.7	5	675 678	3273 3024	363.7	34-16	51-520 36-407
1973	10	186	495	1416 2212	157.3 221.2	26	181-82-12	1486	148.6	12 15	676	3698	336.0 369.8	21-14 29-16	49-471
1973	10	175	573	1943	194.3	17	204-83-24	1205	120.5	8	777	3148	314.8	35-16	57-682
1972	10	123	435	1069	106.9	14	226-72-18	999	99.9	4	661	2068	206.8	n-a-23	54-530
1971	10	91	435	922	92.2	9	194-58-16	866	86.6	5	629	1788	178.8	n-a-22	46-438
1970	9	109	389	942	104.7	n-a	218-73-20	1126	125.1	10	607	2068	229.8	n-a-16	47-447
1969	9	172	491	1903	211.4	n-a	226-103-21	1509	167.7	9	717	3412	379.1	33-17	53-520
1968	8	134	421	1602	200.3	n-a	178-72-11	914	114.3	4	599	2516	314.5	22-10	47-482
1967	10	142	485	1716	171.6	15	206-85-13	995	99.5	6	691	2711	271.1	25-15	49-495
1966	9	120	390	1290	143.3	8	218-84-16	919	102.1	8	608	2209	245.4	27-16	37-323
1965	9	107	336	708	78.7	n-a	235-94-19	1116	124.0	4	571	1824	202.7	26-13	41-378
1964	9	132	421	1180	131.1	n-a	154-76-11	925	102.8	9	575	2105	233.9	30-22	26-250
1963	9	99	406	1187	131.9	n-a	129-61-13	687	76.3	3	535	1874	208.2	30-21	26-206
1962	9	105	422	1445	160.6	n-a	107-41-12	574	63.8	n-a	529	1798	199.8	35-18	36-270
1961	9	146	n-a	1529	169.9	n-a	144-78-14	972	108.0	n-a	n-a	2501	277.9	29-19	33-257
1960	8	123	n-a	1311	163.9	n-a	122-58-5	603	75.4	n-a	n-a	1914	239.2	30-14	40-300
1959	8	123	n-a	1628	203.5	n-a	86-46-6	781	97.6	n-a	n-a	2409	301.1	28-19	39-325
1958	8	103	n-a	1380	172.5	n-a	130-42-15	587	73.4	n-a	n-a	1967	245.9	20-11	33-289
1957	8	n-a	n-a	n-a	n-a	n-a	n-a	n-a	n-a	n-a	n-a	n-a	n-a	n-a	n-a
1956	8	121	407	1810	226.3	n-a	71-25-11	344	43.0	n-a	478	2154	269.3	20-10	29-291



- 1		
		KEY TO ABBREVIATIONS
	1 First Tea	am 2 Second Team 3 Third Team H Honorable
	AAC	All-America Classic
	ADA	Athletics Directors Association
	AFCA	American Football Coaches Association
	AFQ	American Football Quarterly
	AP	Associated Press Little All-America
	BSN	Beyond Sports Network
	CMF	C.M. Frank
	COL	Collier's Little All-America (by Grantland Rice)
	CSR	CollegeSportsReport.com
	D2F	D2Football.com
	DAK	Daktronics, Inc.
	FBG	Don Hansen's Football Gazette
	FBN	Football News
	GNS	Gannett News Service
	HSN	Hero Sports Network
	NEA	Newspaper Enterprise Associaton
	NYN	New York News
	P-M	Pepsi-Mizlou
	SI	Sports Illustrated
	STAT	The Sports Network/STATS Inc.
	UP	United Press
	USA	USA Football (Sophomore All-America Team)
	WC	Walter Camp
	WIL	Williamson
	1930	AP UP NYN NEA
	Glenn Jarr	rett, HB H H 1 H

1730		<u> </u>	14114	INEA	
Glenn Jarrett, HB	Н	Н	1	Н	
1931	AP	UP	NYN	NEA	
Fred Felber, E	3				
,					
1933	AP	UP	NYN	NEA	COL
Ted Meinhover, T					Н
Ralph Pierce, HB					Н
1934	AP	UP	NYN	NEA	
Jack Charbonneau, QB	H				
, 2					
1937	AP	UP	NYN	NEA	COL
Chuck Gainor, E					2
1938	AP	UP	NYN	NEA	COL
Fritz Pollard, HB					1
1939	AP	UP	NYN	NEA	COL
Evan Lips, QB					H
• • •					
1952	AP	UP	NYN	NEA	WIL
Richard Ryan, E					2
1053	4.0	ш	NIVAL	NIT A	14/11
1953 Richard Ryan, E	AP	UP	NYN	NEA	WIL 1
niciiaiu nyaii, E					1
1954	AP	UP	NYN	NEA	WIL
Ron Kubesh, G/LB					1
,					
1955	AP	UP	NYN	NEA	WIL
Ronald Kavadas, OL	Н				
Donald Miller, HB	Н				
Steve Myhra, T	1				1
1956	AP	SI	NYN	NEA	WIL
Steve Myhra, T		1			1
, .					
1958	AP	SI	NYN	NEA	WIL
Jim Jarrett, HB	Н				

	1959	AP	SI	NVN	NEA	WIL
	Jim Jarrett, HB	Н		INTIN	NLA	WIL
	1960	AP	SI	NYN	NEA	WIL
	Don Kaczmarek, T	Н				1
	1963	AP	SI	NYN	NEA	WIL
	Neil Reuter, DT	1	<u> </u>		142/1	*****
		-				
	1964	AP	SI	NYN	NEA	WIL
	Jerry Jacobs, DT	2				
	,					
	1965	AP	SI	NYN	NEA	WIL
	Corey Colehour, QB	Н				
	Dave (Butch) Lince, DE	1				
	1966	AP	SI	NYN	NEA	WIL
	Corey Colehour, QB	Н				
	Roger Bonk, LB	1				
	1968	AP	SI	NYN	NEA	WIL
	Bill Predovich, E	Н				
	1050	4.0	61	NIV/NI		14/11
	1969	AP_	SI	NYN	NEA	WIL
	Bruce Smith, OL	Н				
	1970	AP	SI	NYN	NEA	WIL
ı	Dan Martinsen, DB	H	31	INTIN	INEA	VVIL
	Don McLean, LB	2				
	Greg Schneider, DB	H				
	lerry Skogmo, DE	H				
-	erry skogmo, DE	•••				
	1971	AP	AFCA	NYN	NEA	WIL
]	lim LeClair, LB	1	1			
	Dan Martinsen, DB	2	1			
_	1972	AP	AFCA	NYN	NEA	WIL
I	Mike Deutsch, RB	1	1			
_	1973	AP	AFCA	NYN	NEA	WIL
ł	Ron Gustafson, FL	Н				
	1074	ΔD	A F.C.A	NIVAL	NIFA	VAZII
_	1974 Ron Gustafson, FL	AP 1	AFCA	NYN	NEA	WIL
1	ROH Gustaison, FL	'				
	1975	AP	AFCA	NYN	NEA	WIL
_	Bill Deutsch, FB	1	AI CA		HEA	VVIL
	Bryan Klipfel, OL	3				
•	, a					
	1979	AP	AFCA	P-M	NEA	WIL
	loe Friederichs, DE	Н				
	Dale Markham, DT			1		
	Paul Muckenhirn, TE	1				
I	Mike Voelker, FS	1				
_	1980	AP	AFCA	P-M	NEA	WIL
	Andy Dahlen, LB	Н				
	Milson Jones, RB	Н				
1	Todd Thomas, OT	1				
	1001		A F.C.	D **	NIE 4	14/11
	1981	<u>AP</u>	AFCA	P-M	NEA	WIL
I	Milson Jones, RB	1				
	1984	AP	AFCA	D_M	FBN	WIL
		AP	AFCA	F-IVI		VVIL
	Randy Harles NG				1	
Ī	Randy Harles, NG Fom Hedberg, LB				1 1	

AP AFCA P-M FBN WIL

1988 Pat Beaty, K

2019 MEDIA GUIDE

1989	AP	AFCA	P-M	FBN	WIL	
Cory Solberg, K				1		
1990	ΛD	AFCA	A A C	FBN	WIL	
Dean Witkowski, LB	AF	AFCA	1	FDIN	VVIL	
Deart Withowski, ED			•			
1991	AP	AFCA	AAC	FBN	FBG	
Jason Childs, OL					Н	
Tim Gelinske, WR					Н	
Bill Riviere, OL					3	
Monte Shaide, NG					Н	
1992	AP	AFCA	CMF	FBN	FBG	
Shannon Burnell, RB	Л	AI CA	Civii	I DIV	3	
Tim Gelinske, WR			1	2	2	
Monte Shaide, NG			3		3	
Kory Wahl, QB					Н	
Shannon Purnall DP	AP	AFCA 1	CMF 1	COS	FBG 1	
Shannon Burnell, RB Brent Johnson, CB		1	1	2	1 3	
Mike Kuntz, LB					Н	
Mike Mooney, LB					3	
Kevin Robson, OL					1	
·						
1994	AP	AFCA	CMF	COS	FBG	
Ross Almlie, RB	2			2	Н	
Mark Callahan, NG James Cheatham, DB	2			3	3 3	
Jeff McElroy, WR					э Н	
Mike Mooney, LB			2	1	3	
- · · · - // =-			_		-	
1995	AP	AFCA	AFQ	cos	FBG	
Mark Callahan, NG	_		1	3	2	
David Hillesheim, DL	2		1	1	2	
Jeff McElroy, WR				2	2	
Tim Tibesar, LB					3	
1996	AP	AFCA	AFQ	cos	FBG	
David Borowicz, LB					Н	
Mark Callahan, NG	1			1	1	
James Cheatham, DB	_			1	2	
Juan Gomez-Tagle, K	2			1	1	
Jim Kleinsasser, TE					Н	
Phillip Moore, RB Tim Prinsen, OL				2	H 3	
Tim Tibesar, LB	1	1		1	3 1	
1100001, 20	•	•		'		
1997	AP	AFCA	AFQ	DAK	FBG	
Jim Kleinsasser, TE				1	1	
Marcus McKenzie, OL					Н	
Jason Mitchell, LB		1	1	2	H	
Phillip Moore, RB		1	1	2	1	
1998	AP	AFCA	GNS	DAK	FBG	
Kelly Howe, FS			2.15	2,111	3	
Jim Kleinsasser, TE			1	1	1	
Greg Lotysz, OL					2	
Mike Mannausau, LB					Н	
Marcus McKenzie, OL	2			2	H	
Phillip Moore, RB	2			2	1	
1999	AP	AFCA	GNS	DAK	FBG	USA
Kelly Howe, DB	1	1	J.13	1	1	JJ11
Mike Juhasz, WR	3	•		2	2	
Glen Matthews, DL					1	
Travis O'Neel, LB						2
Cameron Peterka, K						2

2000	ΔD	AFCA	D2F	DAK	EDC	
2000 Ryan Goven, LB	AP	AFCA	DZF	2	FBG 2	
Cameron Peterka, K	1		1	1	1	
Scott Schultz, DL	3		2	'	'	
Brad Wagner, DB	5		2		Н	
brad Wagner, Db					• • • • • • • • • • • • • • • • • • • •	
2001	AP	AFCA	D2F	DAK	FBG	
Ben Dixon, DL	3	AI CA	<u>Б21</u> Н	1	H	
Dan Graf, WR/Util.	5		Η	1	1	
Kelby Klosterman, QB				'	H	
Travis O'Neel, LB	2		1	1	1	
Cameron Peterka, K	1	1	1	1	1	
Craig Riendeau, DB	•	•	2	1	3	
Eric Schmidt, LB			2	•	3	
2.10 3 6.11.11 4.4 2.5			_			
2003	AP	AFCA	D2F	DAK	FBG	CSR
Digger Anderson, LB	3		1	1	2	Н
Jeff Glas, K					Н	
Travis Lueck, Ret.			Н			1
Ben Olson, OL	1	1	1	1	2	2
,						
2004	AP	AFCA	D2F	DAK	FBG	CSR
Digger Anderson, LB	3	1	1		3	1
Josh Brandsted, DB						Н
Weston Dressler, Ret.			Н		Н	
Danny Gagner, DB	2		2		Н	1
Jeff Glas, K	_				3	_
Chris Kuper, OL	2		1		2	2
2005	ΔD	A F.C.A	D2F	DAK	FBG	CSR
2005 Digger Anderson, LB	<u>AP</u> 1	AFCA 1	<u> </u>	1	<u>гви</u> 1	2
Weston Dressler, WR	'	'	H	'	1	2
Danny Gagner, DB			2	2	H	2
Jeff Glas, K	1		1	1	1	2
Dan Grossman, WR			'	'	H	2
Chris Kuper, OL	1		1	2	2	1
Ciris Rapel, 02			•	_	_	•
2006	AP	AFCA	D2F	DAK	FBG	CSR
Mitch Braegelmann, OL					Н	
Steve Brennan, LB					2	
Ryan Chappell, RB					Н	
Weston Dressler, WR	1	1	1	1	1	1
Adam Wolff, DL	2		2	2	1	2
				D. 4.17		
2007	AP	AFCA	D2F	DAK	<u>FBG</u>	CSR
Mitch Braegelmann, OL			2	1	2	
Ryan Chappell, RB	1	1	2	1	2	1
Weston Dressler, WR	1	1	1	1	3	1
Brandon Hellevang, K				2		
2012	TSN					
Greg Hardin, WR	3					
2013	AP	TSN	BSN			
Greg Hardin, AP	3	3				
Greg Hardin, WR			2			
2015			c=			
2015	AP	AFCA	STAT			
John Santiago, AP	2		2			
Sean Meehan, OL		1				
2016	V D V	ΛD	۸۵۲۸	LICN	СТЛТ	wc
2016 Michael Coe Ol	ADA	AP	AFCA 2	HSN	SIAI	WC
Michael Coe, OL Deion Harris, DB		2	2	2		
John Santiago, RS		2	_	3 2	2	
Cole Reyes, DB	1	1	2	2	1	1
COIC NCyCo, DD		1	_	_	'	'
1						
2017	ADA	AP	AFCA	HSN	STAT	<u>w</u> c
2017 John Santiago, AP	ADA	AP	AFCA	HSN	STAT	WC





ALL-CONFERENCE

FIRST-TEAM SELECTIONS ONLY

- 1922 Walter (Baldy) Burkman, HB
- 1923 Alfred (Gummy) Thorwaldson, E
- 1925 Mike Geston, E
- 1926 Ernest Gustafson, T
- 1928 Stuart MacMillan, C Willis Shepard, E Eddie Showers, T
- 1929 Orrion Berg, E Glenn (Red) Jarrett, HB Stuart MacMillan, C William Mjogdalen, G Austin Smith. T
- 1930 John Burma, FB
 Gordon Dablow, G
 Fred (Nip) Felber, E
 Glen (Red) Jarrett, HB
 William Mjogdalen, G
 Curtis Schave, QB
 Austin Smith, T
 Claude Urevig, T
- 1931 Joseph Bourne, C John Burma, FB Gordon Dablow, G Fred (Nip) Felber, E Darrell Long, T Arthur Malo, G Ralph Pierce, HB
- 1932 Gordon Dablow, E Larry Knauf, HB Arthur Malo, G Ted Meinhover, T Ralph Pierce, HB

Lloyde Richmond, HB

- 1933 Jack Charbonneau, QB Maurice Gehrke, G Ted Meinhover, G Ralph Pierce, HB
- 1934 Jack Charbonneau, QB Fritz Falgren, E Maurice Gehrke, G
- 1935 Fritz Falgren, E Martin Gainor, T Jack Charbonneau, QB
- 1936 Lloyd Amick, G
 Robert Campbell, HB
 Charles Gainor, E
 Martin Gainor, T
 Marvin Jacobson, T
 Jack Mackenroth, G
 Frederick (Fritz) Pollard, HB
- 1937 Lloyd Amrick, G John Devich, QB Charles Gainor, E Evan Lips, QB Jack Mackenroth, T Frederick (Fritz) Pollard, HB Jack West, Jr., C


- 1938 Michael Brenkus, HB Charles Gainor, E Evan Lips, QB Frederick (Fritz) Pollard, HB Jack West, Jr., C
- 1939 Michael Brenkus, HB Norman Leafe, E Evan Lips, QB William Richards, T
- 1940 William Brown, T Walter Dobler, HB Norman Leafe, E Edward Rossmiller, G
- 1941 Rob Ballinger, HB
 Walt Dobler, HB
 Gene Freeze, G
 Jack Whillans, T
 Wallace Olson, HB
 Al Simpson, E
- 1942 Don Loepp, C Tom Nelson, T Wallace Olson, HB
- 1946 Raymond Bostrom, T Dennis (Red) Huntley, HB
- 1947 Raymond Bostrom, T Donald Loepp, C
- 1948 Mark Foss, E DeWayne (Dewey) King, C
- 1949 Herbert LeMoine, HB Ralph Neinas, G Alton Thogersen, E
- 1950 Cyril DuCharme, HB Mark Foss, E Thomas Gilman, T Lloyd (Boom) Hallada, FB Ralph Neinas, G
- 1951 Francis Breidenbach, G Loren (Larry) Devine, T Lloyd (Boom) Hallada, FB Richard (Rocket) Ryan, HB Larry Stone, T
- 1952 Richard Koppenhaver, QB Richard (Rocket) Ryan, E
- 1953 Michael Bothum, E

Ronald Kubesh, G Richard (Rocket) Ryan, HB 1954 Ronald Kavadas, C Ronald Kubesh, G

Calvin Hallada, AB

- Richard (Rocket) Ryan, E 1955 Ronald Kavadas, C Richard McBride, HB Donald Miller, HB
- Steve Myhra, T 1956 Steve Myhra, T Gerald Ryan, E
- 1957 Robert Herrick, E Steven Piasecki, QB Donald Stueve, FB
- 1958 Robert Falos, QB John Hennen, G Robert Herrick, E James Jarrett, HB Donald Stueve, FB
- 1959 James Jarrett, HB Daniel Schafer, C
- 1960 L.C. Hester, HB Donald Kaczmarek, T
- 1961 Eugene Tetrault, E
- 1962 Robert Enebak, G Maurice Paulsen, T
- 1963 Donald Gulseth, G Neil Reuter, T
- 1964 Thomas Felix, G Donald Gulseth, T David Osborn, HB
- 1965 Roger Bonk, LB Corey Colehour, QB David (Butch) Lince, E John McNally, HB Ralph Soltis, C David (Stan) Wright, HB
- 1966 Roger Bonk, LB Corey Colehour, QB Michael Gerlach, G Peter Porinsh, HB David Sagness, C Robert Toftey, HB

- Wayne Welter, T
 1967 Charles Bosch, T
 Thomas Langseth, E
 Robert LaVoie, G
 William Predovich, E
 Robert Toftey, DB
 Raymond Tomberlin, C
- 1968 Charles Bosch, T
 Peter Gilbert, DB
 Thomas Langseth, E
 William Predovich, E
 Spencer (Coy) Tatum, G
- 1969 Daniel Martinsen, DB Gregory Schneider, E Bruce Smith, C
- 1970 Gary Fredrickson, E Jim LeClair, LB Daniel Martinsen, DB Donald McLean, LB Gregory Schneider, T Jerry Skogmo, E
- 1971 Bill Blake, C John Gist, G Terry Kremeier, T Frank Landy, T James LeClair, LB Daniel Martinsen, DB Doug Schindler, MG Jerry Skogmo, E
- 1972 Bill Blake, OC Randy Bottelson, DB Bill Cook, OG Mike Deutsch, RB Jay Gustafson, QB Sheldon Joppru, SE Frank Landy, DT John Miklesh, DE
- 1973 Ron Gustafson, Flk
 Jay Gustafson, QB
 Lawrie Skolrood, TE
 Brad Katzung, OT
 Bill Cook, OG
 Dave Fennell, DT
- 1974 Brian Klipfel, OC Bill Deutsch, RB Dale Kasowski, RB Ron Gustafson, Flk
- 1975 Bill Deutsch, FB Bryan Klipfel, OC Dale Kasowski, RB Scott Lovell, OT Marty LeClair, LB John Woleske, DB Tom Klabo, DE
- 1976 Bill Deutsch, FB Scott Martin, OG Mick Lucia, DE
- 1977 Pat Wacker, WR Mike Voelker, DB
- 1978 Steve Sybeldon, OT Joe Friederichs, DE Mike Voelker, DB 1979 Tom Biolo, P



Frederick "Fritz" Pollard is one of a select few three-time all-conference selections.





Andy Dahlen, LB Joe Friederichs, DE Doug Moen, OC Paul Muckenhirn, TE Mark Soderquist, OG Todd Thomas, OT Mike Voel

1980 Tom Biolo, P Jeff Compton, DB Andy Dahlen, LB Milson Jones, RB Doug Moen, OC Todd Thomas, OT

1981 Jeff Compton, DB Jay Hilbert, OT Milson Jones, RB

1982 Pat Juhl, RB Bruce Larson, DB Jerry Olson, OT Mark Turgeon, DE

1983 Glen Kucera, TE Mark Turgeon, DE Randy Harles, NG

1984 Tony Mazzu, FB Randy Harles, NG Doug Johnson, SS Tom Hedberg, LB

1986 Tracy Martin, WR

1987 Tom Demars, TB Kurt Otto, QB Monte Smith, OG Jon Wrzesinski, WR

1988 Monte Smith, OL Rusty Ekness, TE Mark Poolman, WR Matt Gulseth, DB Pat Beaty, PK

1989 Cory Solberg, PK-P

1990 Todd Kovash, QB Dean Witkowski, LB Bill Riviere, OC Mike Schmaltz, WR Omar Mickens, RB Cory Solberg, PK-P

1991 Shannon Burnell, RB Jason Childs, OL Tim Gelinske, WR Bill Riviere, OL Monte Shaide, DL

1992 Shannon Burnell, RB Tim Gelinske, WR Blaine O'Gorman, DB John Schumacher, TE Monte Shaide, DL Jeff Tatur, LB Kory Wahl, QB

1993 Shannon Burnell, RB Kevin Robson, OL Brent Johnson, DB Mike Mooney, LB Mike Kuntz, LB

1994 Ross Almlie, RB Mark Callahan, NG James Cheatham, FS David Hillesheim, DE



Wide receiver Greg Hardin was the first North Dakota football player to earn All-Big Sky first team honors, doing so in both of his seaasons (2012 and 2013) in the league.

Brent Johnson, CB Jeff McElroy, WR Mike Mooney, LB

1995 Jeff McElroy, WR
Tim Prinsen, OL
Mark Callahan, DL
David Hillesheim, DL
Tim Tibesar, LB
David Borowicz, LB
Chad Emond, DB
James Cheatham, DB

1996 David Borowicz, LB
Mark Callahan, DL
James Cheatham, DB
Dwayne Ell, DL
Juan Gomez-Tagle, PK
Jim Kleinsasser, TE
Phillip Moore, RB
Tim Prinsen, OL
Tim Tibesar, LB

1997 Kelly Howe, FS Jim Kleinsasser, TE Marcus McKenzie, OL Jason Mitchell, LB Phillip Moore, RB

1998 Kelly Howe, FS
Jim Kleinsasser, TE
Greg Lotysz, OL
Mike Mannausau, LB
Marcus McKenzie, OL
Phillip Moore, RB

1999 Wes Atkinson, LB Kelly Howe, FS Mike Juhasz, WR Glen Matthews, DL Travis O'Neel, LB Scott Schultz, DL

2000 Mike Bryant, OL Ryan Goven, OLB Dan Graf, WR & Ret. Travis O'Neel, LB Jed Perkerewicz, RB Cameron Peterka, K Craig Riendeau, DB Scott Schultz, DL

2001 Mike Bryant, OL
Dave Butler, OL
Kelby Klosterman, QB
Ben Dixon, DL
Craig Riendeau, DB
Travis O'Neel, LB
Eric Schmidt, LB
Cameron Peterka, K
Dan Graf WR & KR

2002 Ben Olson, OL Jesse Smith, WR Dustin Thornburg, DB Ethan Marquis, LB

2003 Digger Anderson, LB Tyler Dahlen, LB Danny Gagner, DB Jeff Glas, K Travis Lueck, Util. Jeff Momerak, DL Ben Olson, OL

2004 Digger Anderson, LB Weston Dressler, Util. Danny Gagner, DB Jeff Glas, K Tony Hermes, LB Chris Kuper, OL Ryan Manke, DB

2005 Digger Anderson, LB
Josh Brandsted, DB
Ross Brennan, DL
Tyler Dahlen, LB
Weston Dressler, KR/PR
Danny Gagner, DB
Jeff Glas, K
Dan Grossman, WR
Brent Halfmann, P
Chris Kuper, OL
Jason Peterson, DL

2006 Mitch Braegelmann, OL Steve Brennan, OLB Ryan Chappell, RB Weston Dressler, WR & Ret. Jared Enger, DL Jason Hoffschneider, DB Dan Ullsperger, ILB Adam Wolff, DL

2007 Donovan Alexander, DB
Mitch Braegelmann, OL
Alex Cadwell, DL
Ryan Chappell, RB
Weston Dressler, WR/Ret/Util
Brent Halfmann, P
Robbie Meek, ILB



FIRST-TEAM SELECTIONS ONLY

2008 Blair Grover, TE Josh Murray, RB Brian Troen, OL

2009 Ryan Kasowski, LB Mitch Sutton, RB

2010 Ryan Kasowksi, LB (Coaches) Joel Schwenzfeier, DB (Media)

2011 Greg Hardin, WR (Coaches and Media) Jake Miller, RB (Coaches and Media) Dan Hendrickson, LB (Coaches)



2012 Greg Hardin, WR

2013 Greg Hardin, WR2014 Alex Tillman, PR

2015 Sean Meehan, OL Will Ratelle, LB John Santiago, RB

2016 Michael Coe, OL Deion Harris, DB Cole Reyes, DB John Santiago, RB/RS

2017 John Santiago, RB



All-Time UND

Football Captains

- 1894 F.R. Bechdolt Clarence Fairchild 1895 1896 Benjamin Wright Benjamin Wright 1897
- J. Ellsworth Davis 1898
- 1899 Lynn J. Frazier
- 1900 Lynn J. Frazier 1901 Lynn J. Frazier
- William Lemke
- 1902 Victor Wardrope
- 1903 Victor Wardrope
- 1904 Victor Wardrope
- 1905 John E. Williams
- Olger B. Burtness 1906
- **Anthony Bell** 1907
- **Edward Conmy** 1908
- 1909 Clarence Bonzer
- **Paul Barnes** 1910
- Oscar Gullickson 1911
- 1912 John McKnight
- 1913 John Harris
- 1914 Walter H. Schlosser
- 1915 Ralph Lynch
- George Fingarson 1916
- 1917 Lyle Helmkay
- 1918 No Team (WWI, Influenza)

1955

1956

1957

1958

1959

William Bolonchuk

Ronald Kavadas

Garvin Stevens

Rudy Hausauer

Steve Piasecki

Jerome Fox

James Jarrett

John Hennen

Richard McBride

Howard Grumbo

- 1919 Melvin Johnson
- John T. Hanson 1920
- Edgar T. Houser 1921
- Cameron McKay 1922
- Walter Burkman 1923
- **Noves Currie** 1924
- **Edmund Boe** 1925
- 1926 **Ernest Gustafson**
- not available 1927
- Willis Shepard 1928
- 1929 Stuart MacMillan
- 1930 Glenn L. "Red" Jarrett




L. "Red" Jarrett (1928-30) captained the UND football team in 1930.



The d Jerome Fox (1957-58).

The 195	8 football team was captained	by Steve Pias	ecki (1956-58) and Jero
1931	John Burma	1960	James Webb
1932	Gordon Dablow		Daniel Schafer
1933	Ralph Pierce	1961	Bill Leifur
1934	Leonard Sauer		Gene Tetrault
1935	Fritz Falgren	1962	Robert Enebak
1936	Martin Gainor		Eugene Murphy
	Bob Campbell		Maurice Paulsen
1937	Jack Mackenroth		Gary Sukut
	Lloyd Amick	1963	Daniel Neppel
1938	Jack West, Jr.		George Jaderston
	Charles Gainor	1964	Bill Wernecke
1939	Evan Lips		Dale Neppel
1940	Norman Leafe	1965	Stan Wright
	Albert Raschick		Ralph Soltis
1941	Walter Dobler		Ron Green
	Gordon Caldis	1966	Roger Bonk
1942	Thomas Nelson		Corey Colehour
1943	No Team (WWII)		Peter Porinsh
1944	No Team (WWII)	1967	Robert Toftey
1945	Donald Hiney		Rick Ouradnik
1946	Wallace Olson	1968	Bill Predovich
	Dewey King		Tom Langseth
1947	Donald Loepp	1969	Dick Kampa
1948	Vernon Huber		Pete Gilbert
1949	Donald Juelke	1970	Greg Schneider
	Kenneth Von Ruden		Doug Drexler
1950	Herb Claffy	1971	Dan Martinsen
	Alton Thorgersen		Terry Kremeier
1951	Cyril Ducharme	1972	Bill Blake
	Lloyd Hallada		Frank Landy
1952	Richard Koppenhaver		Doug Schindler
	Jim Norton	1973	Mike Nyberg
1953	Michael Bothun		Lawrie Skolrood
	Richard Widseth	1974	Ron Gustafson
1954	Richard Ryan		Chet Stevenson
	Calvin Hallada	1975	Brian Grover

Terry Kadrmas Dale Markham Paul Muckenhirn 1980 Andy Dahlen Terry Kadrmas Doug Moen 1981 Paul Franzmeier Jay Hilbert Milson Jones Tom Tschider 1982 John McGurran Kirk Swenson Stephen Doody 1983 Larry Kullas Dale Lennon Mark Turgeon



Former head coach of the Fighting Sioux from 1999-2007, Dale Lennon (1980, 1982-83) was named captain his final season.

1984 Glen Kuchera Wayne Pratt

1985 Thomas Hedberg Steve Johnson 1986 **Kurt Otto**

Martin Rosol

Bryan Klipfel

1976 Tom Petrik

1977

1978

Martin LeClair

John Woleske

Steve Sybeldon

Tim Scully

Fred Slone

Rod Ulland

1979 Dave Jensen

Dale Lian

2019 MEDIA GUIDE



1987 Kurt Otto Jeff Zellmer Chuck Clairmont

1988 Rusty Ekness Matt Gulseth Jeff Zellmer

1989 Todd Kovash Mark Poolman

1990 Todd Kovash Dean Witkowski

1991 Jason Childs Paul Moe Bill Riviere

1992 Tim Gelinske Craig Koller Monte Shaide Kory Wahl

1993 Brent Hanson Kevin Robson Jay Wandler Shannon Burnell

1994 Ross Almlie Mike Mooney Shane Sedin Clay Wagner

1995 Aaron Drummond Tim Tibesar David Hillesheim Jeff McElroy

1996 Kirby Garry Tim Prinsen Tim Tibesar

1997 Donovan Dawson Kevin Klancher Jason Mitchell Grant Schlosser Chris Schrantz

1998 Mike George Jim Kleinsasser Mike Mannausau Phillip Moore

1999 Wes Atkinson Kelly Howe Mike Juhasz Tony Stein

2000 David Butler
Mike George
Ryan Goven
Robbie Holmquist
Scott Schultz

2001 Dan Graf Kelby Klosterman Eric Schmidt Travis O'Neel

2002 Kelby Klosterman Ethan Marquis Mac Schneider Dustin Thornburg

2003 John Bowenkamp Tom Irvin Adam Stratton David Wisthoff



At the 2009-10 UND football award banquet, former head coach Chris Mussman (far left) presented seniors Andrew Miller and Marcus Tibesar and juniors Ryan Kasowski and Jake Landry with their respective Martinsen-Kremeier Team Captain Awards.

2004 Digger Anderson Danny Gagner Ryan Manke David Wisthoff

2005 Digger Anderson
Danny Gagner
Jeff Glas
Chris Kuper
Jason Peterson

2006 Trent Christensen Weston Dressler Reed Manke Dan Ullsperger Adam Wolff

2007 Mitch Braegelmann Weston Dressler Danny Freund Robbie Meek

2008 Mitch Braegelmann Danny Freund Rory Manke Brady Trenbeath

2009 Andrew Miller Marcus Tibesar Jake Landry Ryan Kasowski

2010 Dan Hendrickson Jake Landry Ryan Kasowski Joel Schwenzfeier Catlin Solum

2011 Ross Brenneman
Dan Hendrickson
lan McGurran
Catlin Solum

2012 Ross Brenneman
Garrison Goodman
lan McGurran
Blair Townsend
2013 Garrison Goodman

Blair Townsend
2014 Brandon Anderson
Dwayne Pecosky

Will Ratelle Alex Tillman 2015 Zach Adler

Brandon Anderson
Dayo Idowu
Will Ratelle
2016 Luke Mathewson

Connor O'Brien
Cole Reyes
Keaton Studsrud


2017 Jake Disterhaupt Cole Reyes John Santiago Keaton Studsrud

2018 Tanner Palmborg
John Santiago
Austin Cieslak
Adam Stiner
Andrew Zimmerman



Senior Ian McGurran made 44 consecutive starts at center for UND during his playing career from 2009-2012. McGurran's father, John, was also a team captain at UND in 1982.





Linebacker Roger Bonk (left), running back Pete Porinsh (center) and quarterback Corey Colehour led UND to a 37-20 Mineral Water Bowl win over Northern Illinois in 1965

A - *denotes team captain

Aakhus, Charles K., 1951-52 Abernethy, James R., 1978-80 Abernethy, Jeffrey S., 1980, 1982-83 Adams, Alan M., 1941, 1946-47 Adams, Raymond K., 1959

Adeoti, Israel, 2017-18

Adler, Zach, 2012-15
Ahlers, Jesse, 2001-03
Ahlstrom, Erik, 2003
Alexander, Donovan, 2004-07
Alkins, Jamel, 2002
Allen, James Matteson, 1938-39
Allen, James M., 1945
Allen, Shane, 1997
Alm, Logan, 2017-18
Almlie, Ross D., 1991-94*
Amick, Loyd M., 1935-37*
Anderson, Brandon, 2012-15**
Anderson, Chris, 2009-11

Anderson, Jeff, 2000 Anderson, John Alfred, 1953-54 Anderson, John T., 1964-66 Anderson, Karl K., 1949 Anderson, Kirk C., 1977-79 Anderson, Reid (Digger), 2002-05* Anderson, Wayne R., 1957-58 Andrews, Damon, 2010-12

Ankenbauer, Kris, 2007-10 Aplin, Grant, 2016-18 Arnell, Zach, 2016 Arason, Lawrence G., 1949 (Mgr)

Aretz, Harold L., 1941 Arndt, Theodore A., 1924-25 Arnegard, Ole O., 1894

Askelson, Dennis L., 1954, 1956 Atkinson, Wes, 1996-99* Augustin, Donald J., 1953-55

Autrey, Shawn, 1995-97 Avery, Marion D., 1920-21

B

Babiarz, Anthony, 1935
Babiarz, Anthony, 1935
Babington-Johnson, Zachariah 2003-06
Bachmeier, Joseph D., 1960-61
Bacon, J. Myron, 1911
Bacon, Mark T., 1984-85
Baertsch, Robert J., 1951-52
Bahl, Roger, 1994-95
Bailey, Joe, 1996-98
Baker, George E., 1901-03
Bakke, Matthew, 2009

Bakker, Dylan 2015-16 Bakkum, Julius, 1896 Ballinger, Robert O., 1941 Bamba, Ismael., 2008-09 Baptie, John L., 1897 Barnes, Paul M., 1907-10* Bartels, Ryan, 2013-16 Barton, Devin, 2012-14 Bates, David P., 1903 Battcher, Fred W., 1928 Batten, Jay C., 1912 Battle, Steven, 2008-09 Bauer, Brett, 2004-07 Baufield, Emil F., 1953 Baukol, Kay M., 1945 Bauman, Stephen A., 1965 (Mgr) Baumgarn, Kevin J., 1992-93 Beatty, Bill B., 1947-48 Beatty, Chris, 2002, 2005-06 Beaty, Patrick K., 1985-88 Bechdolt, Fred R., 1894* Beck, Danny L., 1969-70 Beck, Leroy, 1895 Behl, John W., 1953-54 Belmore, Chris, 2004-06 Belotti, Justin, 2009-10 Bell, Anthony J., 1905-07* Bell, Dan, 2015-17 Bell, E. Forrest, 1966 Bellmore, Broc, 2008-11 Bellmore, Mark A., 1969-72 Bengston, Neil M., 1962 Bennett, Mason, 2016-18 Benneweis, Jonathan, 1994 Benser, Earl W., 1925-27 Bentow, Bret, 2001-03 Bentz, Arthur, 1933 Benjamin, Devin, 2009-12 Bennett, Dominique, 2010-13 Berg, Orrion, 1928-30 Bergh, Ronald F., 1964-66 Bertagnoli, James E., 1970 Berthiaume, Robb, 1993-94 Bickel, Spencer, 2011 Bickford, E. Merle, 1896 Bickford G. Luther, 1894-97 Binek, Gary F., 1968 Biolo, Tom J., 1977-80 Bjorklund, Delbert L., 1925, 1927 Bjorklund, Leonard T., 1935-36 Bjorklund, Richard, 1942 Bjornaraa, Bjorngulv (Bud), 1960 Blackmon, Domo, 2014

Blair, Bryce, 2016-18 Blake, Thomas J., 1975 Blake, William R., 1971-72* Blanchard, Frank L. (Norty), 1972-73 Blanchette, Ben J., 1934-36 Blaske, Mark D., 1971-75 Blikre, Clair T., 1946 (Mgr.) Bliss, Jay W., 1906-07 Blubaugh, Hayden, 2017-18

Bliss, Jay W., 1906-07 **Blubaugh, Hayden, 2017-18**Blue, Casey, 2000-02

Boas, Colton, 2014-15

Bodine, Dale P., 1962-63

Bodine, Rob J., 1987

Bodoh, Matthew, 2005-08

Boe, Edmund W., 1924-25*-26

Boehland, Melvin G., 1962-64

Boehm, Frank, 1970 (Mgr.)

Bokovoy, Sam A., 1924-26

Bollant, Garrett, 2016-17

Bolduc, Connor, 2014

Boleen, Keith M., 1966-67

Bolonchuk, William W., 1952-55* Bolstad, Ole, 1895 Boltmann, Brock, 2018 Bondy, Kyle, 2007-09 Bonk, Roger F., 1964-66* Bonvino, Christopher J., 1985 Bonzer, Clarence A., 1907-09* Booty, John L., 1924-26 Borowicz, David J., 1993-96 Borowicz, Dennis M., 1987-88 Borowicz, Rodney A., 1987-90 Bosch, Charles, 1966-68 Bosch, Donald, 1984-85*-86 Bosch, Louis N., 1961-62 Bosh, Thayne, 2001 Bostrom, Raymond A., 1942, 46-47 Bothum, Myron E., 1952-53* Bottelson, Randal A., 1970-72 Bourne, Joseph L., 1930-31 Bowenkamp, John, 2002-04* Boyce, William L., 1913-16 Boyd, Joseph, 1916, 1919 Boyd, Paul B., 1926-28

Boyde, William L., 1913-16
Boyd, Joseph, 1916, 1919
Boyd, Paul B., 1926-28
Boyer, John R., 1971
Boyle, Ty, 2008-10
Bradley, Joey, 2011
Brady, Brandon, 2007-08
Braegelmann, Mitch, 2004, 2006-08
Brandner, Eugene, 1954-55 (Mgr.)
Brandsted, Josh, 2002-05
Brannon, J. Marshall, 1902-07
Braverman, Arnold, 1933-35
Breidenbach, Francis A., 1950-51
Breitling, Bruce R., 1959-61
Breitling, Duane R., 1960-62

Breitling, Eric D., 1981-84 Brenkus, Michael J., 1937-39 Brennan, George A., 1894 Brennan, James J., 1910-11 Brennan, Ross, 2002, 2005

Brennan, Steve, 2003-06 Brenneman, Ross, 2009-12 Brewer, Brian R., 1965-67 Brewer, Paul G., 1958-59

Bridgeford, Charles L., 1973-74 Bridges, Romon, 2012-13 Bridston, Don R., 1946-47 Briggs, Jeffrey A., 1986-87

Brodie, Al Leo, 1921-24 Bronson, John, 2006 Brown, Chris, 2012-14


Brown, Daryl, 2011-13 Brown, Lee A.C., 1956 (Mgr.) Brown, Mark, 1989

Brown, William Gust, 1940 Bruegger, Orville H., 1917 Brunner, Paul, 1990 Bruzzini, Mike J., 1992 Bryant, Michael, 1999-2001 Buck, Edgar H., 1952 Buckwalter, Jeff K., 1977-79 Budge, Ernest J., 1910-11 Budge, William E., 1908-11 Bugge, Charles W., 1964-66 Buisker, Matt 2004-05 Bungum, Leif, 2018 Burdick, Frank J., 1991 **Burian, Tyler, 2018** Burkman, Walter B., 1920-23

Burian, Tyler, 2018
Burkman, Walter B., 1920-23*
Burnell, Shannon W., 1990-93*
Burma, John J., 1929-31*
Burnham, Brian K., 1978-79
Burns, Arthur G., 1908
Burr, Stephen R., 1965, 1967
Burtness, Olger B., 1903-06*
Busby, Douglas R., 1966-67
Busdicker, Arthur E., 1920-23
Busdicker, Harold, 1921
Busse, James A., 1975-76
Butler, David, 1999, 2001
Butler, Javen, 2012-15
Bye, Gordon J., 1938

C

Cadreau, Dana W., 1967-69 Cadwell, Alex, 2004-07 Calder, William L.A., 1898 Caldis, Gordon J., 1939-41* Callahan, Mark, 1993-96* Cameron, Brett, 2010-12 Cameron, John A., 1936-37 Cameron, John B., 1961 Campbell, Donald William, 1938-40 Campbell, Guy E., 1939 Campbell, John B. (Soup), 1954-55 Campbell, John D., 1916 Campbell, Robert J., 1934-36* Campbell, Thomas D., 1903 Camrud, Theodore M., 1955-56 Canady, Jordan, 2017-18 Carlson, Dennis D., 1973-76 Carlson, Karl J., 1993-94 Carlson, Ronald D., 1964 Carney, Shad, 2005 Carpenter, Charles P., 1898-1900 Carr, Baylee, 2011-14 Carr, Stetson, 2016-17 Carrothers, Alec, 2013-16 Carter, Chris, 2014-15 Carter, Tyus, 2015, 2017-18 Cassell, James T., 1915-16, 1919-20



Nose guard Mark Callahan earned first team Football Gazette and A.P. Little All-America honors in 1996.



Caufield, Jake, 2005-08 Cedros, Henry J., 1950, 1952 Cerriteno, Miguel, 2014 Chappell, Ryan, 2006-07 Charboneau, Jack, 1933-35 Charles, Demetrius, 2002-05 Chatfield, Robert C., 1937 Cheatom, Marcus, 2014 Cheatham, James A., 1993-96 Childs, Jason J., 1988-91 Chipman, Mark J.C., 1982 Christian, Ben, 2018 Christensen, Trent, 2004-06 Christofferson, Josh, 2000-02

Chumich, Louis H., 1934-35 Cieslak, Austin, 2015-18* Claffy, Herbert G., 1946, 1948-50* Clairmont, Charles P., 1985-88* Clark, Alan D., 1980-83 Clift, Milton L., 1951-52

Cloyd, Alex, 2016-18 Cochran, Ross, 2008-10 Coe, Michael, 2016 Coghlan, K.J., 1994-95 Colehour, Corey A., 1964-66* Compton, Jeffrey J., 1978-81 Compton, Michael T., 1974-77 Conmy, Edward T., 1906-08* Conmy, James F.X., 1919-23 Conmy, John P. (Chick) 1903, 05-06

Conner, Kenneth M., 1967, 1969 Conrad, John C., 1965-67 Cook, Kevin P., 1981-84 Cook, Walter J., 1978-80 Cook, William O., 1971-73 Cope, Gerald A., 1932-33 Copple, Josh, 2002

Coulter, James A., 1900 Councilman, John D., 1958-60 Cox, Mat, 2015-17 Coyle, Devin, 2013

Craver, Clarence (J.R.), 1997 Craig, Russell R., 1903-04 Crewe, Percy S., 1899-1900 Crouse, Michael, 1999-2001 Croze, Deland J., 1936-37

Coyne, Tyler, 2018

Cummings, Burtland, 1986, 1988 Cummings, Spencer, 2011-14 Currie, Noyes A. (Nig), 1922-24* Currier, Charles E., 1899

D

Dablow, Darral G., 1964 Dablow, Gordon F. (Boomer), 1930-32* Dablow, Richard H. (Rip), 1931-33 Daggett, Drew, 2008-11 Dahl, Hans J., 1903 Dahl, Thorvals I., 1911 Dahlem, Darcy J., 1991-93 Dahlen, Andy O., 1977-80* Dahlen, Tyler, 2002-05 Daily, Eugene F., (Firpo), 1922-23 Daniels, Jr., Johnnie, 2010-11 Danko, Gerald A., 1966 Danner, Ronald J., 1966-67 Danovic, Stephen T., 1965-66 Darling, Ronald J., 1937 Daucsavage, Bruce L., 1973-74 Davidson, Tom M., 1988 Davis, Forest M., 1904-06 Davis, Jarrel, 2009-10 Davis, J. Ellsworth, 1895-98* Davis, Paul W., 1976-77 Dawson, Donovan, 1996-97 Day, Michael J., 1981-83 Dean, Alfred, 1904-08 DeCamp, Frank H., 1894 Dehnicke, Adam, 1998-01

DelDotto, Tony, 1995-96 Demars, Thomas W., 1985-87 DeMontigny, Ward, 2007-08 Dempsey, Mark R., 1982-84 Dempsey, Paul L., 1974-75 DeNeui, Darren, 2010-13 Dennis, Christopher B., 1974-75 Denoma, Brent M., 1991-92 Derkos, Isadore P., 1960 DeSautel, Thomas, 2003, 2005-06 DeVore, Graham, 2018 Deutsch, Michael J., 1970-72 Deutsch, William J., 1973-76 Devich, John J., 1936-37 Devine, Loren H., 1949-51 Deyak, Gregory M., 1989-91 Dew, James R., 1971-72 DeWeese, Raymond J., 1905 Dickson, Mark D., 1976-78 Dietsch, Steven W., 1974, 1976-78 Dietz, Robert O., 1946 Disterhaupt, Jake, 2014-17* Dixon, Ben, 1999-02 Dobler, Walter, 1939-41* Dockter, Steven, 1994-95 Dokken, Brian, 2002-03 Dolejs, Michael J., 1988 Dombrovski, Noah, 2006-09 Donahue, Gerald D., 1950-51 Doody, Stephen W., 1981-83* Dornack, Duane C., 1963-64 Dorso, Anthony M., 1983-86 Downey, John Edward, 1949-50 Doyle, Michael E., 1939-40 Dragge, Allen O., 1938-40 Dranka, Brandon, 2014-17 Draxton, Dudley D. (Dude), 1947 Dressen, Brad T., 1982-85 Dressler, Ryan, 2009-10 Dressler, Weston, 2004-07 Drew, Joseph M., 1924-26 Drexler, Douglas E., 1968-70* Drozda, William W., 1958-60 Drummond, Aaron, 1993-95* Dublanko, Curtis, 2007-10 Ducharme, Cyril L., 1948-51* Duchscher, Shane, 2003-05 Duggan, Frank J., 1919-20, 1922 Dulin, Tim, 2016 Dungy, Branden, 2008 Dunnell, Irwin R., 1927 Durfey, Robert O., 1963


Ε

Ebanks, Michael, 2007-08 Eckholm, Einar K., 1933 Edgar, Earl W., 1963-64 Edick, Robert, 1935 Edmonds, Oscar W., 1908-09 Edmunds, Maverick, 2014 Edwards, Mike, 2013 Effertz, Alan F., 1977-78 Egizzi, Silvio F., 1929-31 Eide, James R., 1938, 1940-41 Ekness, Rustin (Rusty) J., 1985-88* Ell, Dwayne D., 1993-96 Ellingson, Minor E., 1917 Ellis, Ray S., 1906 Ellison, William P., 1914-15 Emanuel, Roger G., 1939-40 Emond, Chad W., 1993-95 Enebak, Robert H., 1960-62* Eneback, Rex R., 1979 Engebretson, Carl A., 94 Engel, Wesley A., 1950 Engen, Joel C., 1970-72

Durnin, William G., 1928-29

Dussold, Austin, 2016-17

Duty, James H., 1899



Running back Mike Deutsch earned first team A.P. All-America Honors in 1972 and later signed a free agent contract with the Chicago Bears. He still ranks among UND's all-time rushing leaders.

Enger, Jared, 2004-06 Engwall, Carl, 2017-18 Erbes, Easton, 2018 Erickson, Jeff, 1992-95 Erson, Mark E., 1989-91 Espinoza, Humberto, 2014 Estes, Doug W., 1993-95 Evenson, Gerlas L., 1963-65 Everett, Grant, 1997-99 Everett, Tim L., 1989-91 Ewen, Mark D., 1989-92

Fabel, Gary L., 1960-61 Fairchild, Clarence A., 1894-95*-96 Falgren, Fritz O., 1933-35* Falos, Robert D., 1957-58 Farnham, Albert T., 1909 Farnsworth, (Lt) Charles S., 1894 Farstveet, Nick, 2007, 2009 Faruolo, John, 1945 Fast, Wilbur, 1951 Faul, Chad, 1997-00 Faul, Scott, 1998-99 Fawcett, Roscoe, 1904 Feavel, Chris M., 1992-94 Fech, William N., 1940 Feeney, Stephen P., 1987-88, 1990 Felber, Fred N. (Nip), 1929-31 Felix, Thomas P., 1962-64 Fellows, Don L., 1950 Feeney, Stephen P., 1987-90 Feltheim, Jeffrey R., 1989-92 Fennell, David A., 1971-73 Fettig, Ludwig F., 1967-68 Fielder, Luke, 2015-18 Fingarson, George E., 1913-16* Fink, John, 1989 Fink, Richard D., 1968 Finke, Brett, 2018 Finley, Cordero, 2010-13 Fischer, Ronald D., 1985 Fitzmaurice, Edward S., 1897 Fitzmaurice, George K, 1897-1902

Flanagan, Joseph, 1895-1901

Flasted, Martin W., 1908 Fleck, Preston, 1996-98 Flesch, Dietrich, 1996-98 Flett, Charles M., 1910 Flint, Howard R., 1912-15 Flowers, Chuck, 2016-17 Fogarty, Tim J., 1977-79 Fogelson, Daniel J., 1980 Foix, Beau, 2018 Forster, Joseph H., 1911-14 Foss, Mark B., 1948-50 Foughty, Francis E., 1941-42, 1946 Fox, Jerome P., 1957-58* Francis, Jacob, 2015 Franklin, Earl, 1916-17 Franklin, Jamaal, 2002, 2004 Franzmeier, Paul R., 1978-81* Frazier, Lynn J., 1898-99*-1900*-01* Fredrickson, Gary E., 1969-70 Frederickson, John O., 1923-25 Freese, Bernard G., 1939-41 Frendberg, Ira, 1908-09 Freund, Daniel, 2006-08* Friedrichs, Joe D., 1976-79

Gador, Bradley J., 1975-77 Gagner, Dan, 2002-05* Gahlberg, Harold O., 1925-26 Gainor, Charles E., 1936-38* Gainor, Martin (Butch), 1934-36* Gallagher, Bruce J., 1972 (Mgr.) Gallogly, Thomas A., 1974-76 Galvin, Hayden, 2018 Gardner, Lawrence A., 1972-74 Garman, Jer, 2011-14 Garry, Kirby, 1994-96* Gehrke, Maurice R., 1932-34 Gehrke, Reed, 1998 Gehrke, Wilbur J., 1937-39 Geier, Jake, 2018 Geiger, Glenn G., 1941-42 Gelinske, Timothy G., 1989-92* Gelling, Franklin, 1968-70

Frykman, Adam, 1998-00





UND wide receiver Ron Green caught 10 passes for a team-best 270 yards in 1964 and then grabbed 23 passes for 345 yards in 1965. He later spent parts of four seasons (1966-69) with three different NFL teams.


George, Mike, 1996-98*, 00* Georges, Clive, 2015 Gerdes, Lyle H., 1963 Gerlach, Michael J., 1965-66 German, Paul. 2008-10 Gerrits, Brad, 1994 Geston, Magnus (Mike), 1925-27* Gibson, Jay D., 1978-79 Giesbrecht, Wayne J., 1968-69 Giesinger, Brian, 1997 Gilbert, Peter A., 1967-69* Giles, Tyson, 2007-08 Gill, William, 1905 Gillson, Caleb, 2011-12 Gilson, Ray W., 1929, 1931 Gilman, Thomas A., 1947-50 Gilsdorf, Robert B., 1955-56 Girard, Dennis M., 1985-88 Giske, Alvin Phillip, 1951 (Mgr.) Gist, John E., 1970-71 Glas, Jeff, 2002-05 Glas, Robert E., 1961-63 Goard, Derrick, 2012-13 Goertz, Mitch, 2010 Goethal, William A., 1933-34 Golladay, Kenny, 2012-13 Gomez-Tagle, Juan, 1994-96 Goodman, Garrison, 2011-13* Goodman, Spencer, 2010 Gordon, Austin, 2016, 2018 Goska, Brent, 2009-11 Gottbeheat, Link, 2007-09 Goven, Ryan, 1997-2000*

Grabow, Robert J., 1969 Grady, Elijah, 2015 Graf, Dan, 1997, 1999-2001* Graham, Jayce L., 1971 (Mgr.) Graham, John D., (Doc), 1948-49 Grant, Ryan, 2002-03 Grant, Taylor, 2011-12 Gravos, Jason, 2000 Greely, Drew, 2014-17 Greene, Alexander W., 1991-93 Green, Ronald M., 1963-65* Greengo, Richard H., 1952-53 Greenlees, Dale B., 1983-85 Greenstein, Victor S., 1965-66

Greenwaldt, Sean, 1995-98

Greer, Steve, 2015-18

Greenwood, Michael, 2003-05



Jim Hester played three seasons of basketball and one year of football with the Sioux (1966) and then played five seasons as an NFL tight end with the New Orleans Saints and Chicago Bears.

Gresko, William E., 1966-68 Griess, Raymond J., 1945 Griffin, Howard H., 1906 Griffin, Richard, 1917, 1921 Grimes, Brant, 1996-99 Groeschl, Lee, 2003-06 Gronowski, James S., 1971-74 Gronvold, Martin N., 1924 Grossell, Stephen H., 1974-75 Grossman, Dan, 2003-05 Grover, Blair, 2005-08 Grover, Brian Jeffrey, 1973-75* Grover, Jeffrey B., 1978-80 Gruchalla, Michael, 2003-04 Grumbo, Howard O., 1954-57* Guida, Travis, 1998-99 Gullickson, Arthur E., 1916 Gullickson, Oscar S., 1908-11* Gulseth, Donald M., 1962-64 Gulseth, Matthew, J., 1985, 1987-88* Gunderson, Erik, 1995-98 Gunderson Greg G., 1976-77 Gunderson, Jurt P., 1986 Gunderson, Scott D., 1988, 1990-92 Gustafson, Arthur E., 1932 Gustafson, Ernest W., 1924-26* Gustafson, Glen A., 1964-66 Gustafson, James W., Jr., 1947 Gustafson, Jay S., 1971-73 Gustafson, Ronald R., 1971-74*

Haake, Philip H., 1942 Haas, Ray, 2017 Haberkorn, William J., 1959-61 Hagert, Tom J., 1990-93 Haggerty, Frank, 1902 Hahn, Maurice G., 1946 Halfmann, Brent, 2004-07 Hall, Chris, 2010-13 Hallada, Calvin J., 1953-54* Hallada, Lloyd D. (Boom), 1948-51* Hallen, James O., 1937-38 Hallowell, James R., 1978-80 Halpin, Arthur B., 1951-52* Halpin, Fred P., 1942, 1947 Halpin, Nace E., 1948-49 Halsted, Charles F., 1950-51 Halstenson, Eric, 2003-05 Halvorsen, Theodore M., 1925-27 Halverson, Eric, 1999-2002

Halvorson, Walter L., 1934-36 Hambrecht, Todd, 1997-2000 Hamlin, Brian B., 1992-94 Hamlin, David W., 1987-88 Hancock, John M., 1900-01 Haneward. Walter C., 1941-42 Hanley, Philip D., 1955, 1957 Hansen, Edward G., 1905 Hanson, Braden, 2012 Hanson, Brent L., 1991-93* Hanson, Jake, 2016 Hanson, John T., 1916-20* Hanson, Shawn R., 1989-92 Hardaway, Logan M., 1913 Hardin, Greg, 2010-13 Harles, Randolph J., 1981-84 Harmston, Dylan, 2015 Haroldson, Edward, 1901 Harris, Deion, 2014-18 Harris Earl J. (Doc), 1920-24 Harris, John G., 1910-13* Harris, Rumeal, 2012-13 Harris, Tank, 2015-18 Hart, Alexander, 1903 Hatterman, James L., 1982, 83, 84 Hausauer, Allen, 1942 Hausauer, Joseph A., 1975-76 Hausauer, Leroy M. (Roy), 1939-41 Hausauer, Ron C., 1977 Hausauer, Rudolph J., 1956-58 Hawkins, Dominique, 2008-11 Hawkins, Jeffry D., 1974 Hawley, Brian G., 1961 (Mgr.) Hawthorne, Warren C., 1894 Haymaker, Gerald, 1940 Headlee, Jason W., 1991 Headley, Travis, 1999-00 Haynes, Frank F., Jr., 1978 (Mgr.) Hebert, Gerald J., 1965, 1967 Hebert, Vernon E., 1960-62 Hedberg, Thomas G., 1982-85* Heder, J.A., 1907 Hedger, Robert W., 1958 Heidlebaugh, Brad, 2016-2018 Heimler, Jon, 2012 Heinzen, Lloyd P., 1939 Heiser, Tyson, 2007, 2009 Heising, Ralph A., 1948-50 Helgren, Bennett, 2018 Hellevang, Brandon, 2006-09 Hellman, Percy P., 1968-70 (Mgr.) Helman, Robert G., 1970-72 Helmaniak, Mark J., 1987 Helmer, Mark, 1981-82 (Mgr.) Helmkay, Lyle R., 1914-17 Hemp, Albert B., 1911 Hempstead, John E., 1894 Hendrickson, Andrew, 2003-04 Hendrickson, Dan, 2008-11 Hendrickson, Marcus, 2010, 2012 Henneberg, Mike, 1995-97 Hennemuth, John H., 1917 Hennen, John A., 1957-59* Hennessey, John C. (Bud), 1945 Henson, Ben, 2011-14 Hermes, Tony, 2002-04 Herrick, Robert J., 1957-58 Herstrom, Mark W., 1984-85 Hester, James C., 1966 Hester, L.C., 1958-60 Hewitt, Scott A., 1972-74 Heynes, George H., 1917 Hickel, Alex, 2012-14 Hickel, Todd L., 1980-82 Hietpas, Kyle, 2018 Hilbert, Jay T., 1979-81* Hildebrandt, Daniel, 1999-2000 Hillesheim, David, 1992-95*

Hines, Emery J., 1967 Hiney, Donald E., 1945* Hinojosa, Jordan, 2014 Hirschey, Curtis J., 1959 Hjalmerson, Magnus, 1916-17 Hocking, Samuel, 1898 Hoefs, Mike, 1997-98 Hoehn, Gary P., 1967 Hoerchner, Jacob, 2012-13 Hoff, Calvin G., 1949-50 Hoffelt, Andy, 2004, 2006-07 Hoffelt, Gregory G., 1969 Hoffelt, Harold D., 1960-62 Hoffer, Dennis D., 1969-71 Hoffman, Brian D., 1985-88 Hoffschneider, Jason, 2003-06 Hogan, Robert J., 1980-81 Holder, Chad D., 1989-92 Holinka, Brett, 2006-08 Holly, Duane E., 1945 Holm Evan, 2016-18 Holmen, Jacob, 2014-17 Holmquist, Paul A., 1982-85 Holmquist, Robert, 1998-2000* Holodnick, John A., 1939 Hoplin, Jeff P., 1974-77 Hough, Dennis W., 1966-68 (Mgr.) House, Carmen, W., 1927-29 Houska, Charles H., 1904 Houser, Edgar T. (Dutch), 1919-21* Howe, Kelly, 1996-99* Howe, Merton W., 1940-42 Hoy, Hugh J., 1941-42 Hrkal, John W., 1958-59 Hroza, Timothy A., 1979-81 Hubbard, Donald V., 1959 Huber, Steven, 1994 Huber, Vernon R., 1946-48*-49 Huddleson, Clyde R., 1933 Huffman, Gordon A., 1946, 47, 48 Hunt, Cameron, 2018 Hunt, Torrey, 2016-17 Huntley, Dennis F., (Red), 1940, 1946

Hustad, Mark A., 1976, 1978 Hutchinson, William H., 1903 Hyndman, Paul J., 1963-64 Idowu, Dayo, 2012-15

Ingram, Scott J., 1993-95 Irvin, Tom, 2001-02* Irvin-Sills, Jahmere, 2015 Isaksen, John M., 1964 (Mgr.) Isaman, Richard A., 1968 Ismir, Troy A., 1985 Iverson, Dustin, 2013-14 Ivery, Tyrhe, 2011-14

Jablonski, Myles, 2011-12 Jackson, Jameer, 2012-13 Jacobs, Jerome D., 1962-64 Jacobson, Ben M., 1928 Jacobson, Donald H., 1938-39 Jacobson, James S., 1929 Jacobson, Jeffrey A., 1972-75 Jacobson, Marvin W., 1935-36 Jacox, Willis F., 1983-86 Jaderston, George H., 1962-63* James, Herbert H., 1913-15 James, William, 2013-15 Jarrett, Glenn L. (Red), 1928-30* Jarrett, James E., 1957-59* Jarrett, John R., 1958 Jauch, Jeffrey E., 1980, 1982 Jeffryes, Curtis C., 1971-73 Jelacic, Mark J., 1982 Jennings, George J., 1899-1902 Jennings, Kenneth A., 1946, 1949

Hinders, Ross, 2018

2019 MEDIA GUIDE



Jennings, Ronald A., 1984 Jennison, John C., 1913-15 Jensen, Byron J., 1971-73 Jensen, David J., 1976-79* Jeraczek, Nick R., 1906 Jewell, Thomas, 1896, 1901 Johannesson, James, 2017-18 Johansen, Kenneth M., 1945 Johanson, Donald F., 1982-83 Johannson, Kenneth J., 1952 Johnson, Albert E., 1933, 1935 Johnson, Albert N., 1952-53 Johnson, Brent D. 1992-94 Johnson, Caleb, 2001-04 Johnson, David Michael, 1987-88 Johnson, Douglas B., 1982-84 Johnson, Freeman L., 1945 Johnson, George M., 1912, 1915-16 Johnson, Horace W., (Hoss), 1936-38 Johnson, James A., 1959-60 Johnson, Jawon, 2015-16 Johnson, Jalen, 2018 Johnson, John C., 1896-97 Johnson, Kenneth L., 1935-36 Johnson, Leslie G., 1938, 1940 Johnson, Melvin B., 1915, 1919*-20 Johnson, Mike J., 1977-79 Johnson, Nils I., 1895 Johnson, Noah, 2015-16 Johnson, Phil Q., 1977 Johnson, Richard O., 1939-40 Johnson, Ronald P., 1989-91 Johnson, Steven R., 1983-85* Johnson, Thomas G., 1907-08 Johnson, Tykeise, 2018 Johnson, William S., 1968-70 Johnston, Nathan, 2007 Jones, Conrad N., 1954-55 Jones, Keith, 1989-90 Jones, Marshall D., 1915 Jones, Milson M., 1979-81* Joppru, Sheldon D., 1970-72 Jordan, Brandon., 2008 Jordan, Henry W., Jr., 1977-80 Juckel, Daniel P., 1985 Juelke, Conrad, 1942 Juelke, Donald M., 1947-49* Juhasz, Michael, 1997-99*

K

Juhl, Patrick J., 1980-83

Kaastad, Morris, 1942 Kabanuck, Rylan., 2008 Kaczmarek, Donald L., 1958-60 Kadrmas, Terry L., 1978-80* Kahl, Cyrus P., 1928-29 Kahl, Mel K., 1936-37 Kaiser, Donny M., 1993-96 Kampa, Richard J., 1967-69* Kankel, Charles E., 1959-61 Kankel, Otto W., 1894 Karras, Joseph J., 1969-70 Kasowski, Dale J., 1972-75 Kasowski, Ryan, 2007-10 Kassis, John N., 1942, 1946-47 Katzung, Bradley T., 1971-73 Kavadas, Ronald G., 1952-55* Kawczynski, Edward A., 1975 Kelderman, Darren S., 1987 Keller, Leroy (Chuck), 1962 (Mgr.) Keller, Walter F. (Wally), 1983-84 Keller, Zach, 2008-09 Kelly, Aloysius E., 1919 Kennedy, Clordion, 2012 Kenney, Patrick B., 1968-69 Ketteringham, Nate, 2018 Keyes, Josh, 1997-98 King, DeWayne (Dewey), 1945-46*-48 Kirkness, Arnold G., 1927

Klabo, Thomas W., 1973-75 Klancher, Kevin, 1995-97* Kleason, Joe, 2010-11, 13 Klein, David William, 1984 Kleinsasser, Jim, 1995-98* Klipfel, Bryan R., 1973-75* Klipstein, Elmer W., 1931 Klosterman, Kelby, 2000-02* Klughertz, Louis J., 1950 (Mgr.) Knauf, Lawrence W., 1930-32 Knauf, Sylvester M., 1927 Kneeshaw, R. Stanley, 1910 Knudson, Clarence, 1915 Knutson, Creighton R., 1945 Knutson, James E., 1976-77 Knutson, Matt, 1999-2001 Koelln, David, 2009 Koller, Craig R., 1990-92* Konrath, Ryan, 2008-09 Koppenhaver, Richard G., 1950-52* Kotchian, Ernest H., 1926-28 Kotelnicki, Joshua, 1998-99, 2001 Kouchy, John D., 1915-16 Kovash, Todd M., 1987-89*-90* Krahn, Gary R., 1974-76 Krause, Leonard F., 1950-51 Kremeier, Terry L., 1970-71* Krouss, Joseph J., 1986-88 Kruse, Connor, 2018 Kubesh, Ronald J., 1952-54 Kucera, Glen A., 1981-84* Kudrna, Mitch, 2009, 2011 Kueber, Joseph P., 1926-27 Kuentzel, Raymond C., 1953 Kuklenski, John M., 1975-78 Kuksa, Cam, 2013 Kullas, Larry F., 1980-83* Kuntz, Mike R., 1991, 1993 Kupcinet, Irving, 1933-34 Kuper, Chris, 2002-05 Kuras, Perry K., 1970 Kusler, Will, 2003-06 Kuzma, Donald A., 1950 Kyvig, John, 1998-01

LaBat, Brian, 2014-16 LaBine, Lee E., 1986-89 LaBree, Gordon W., 1923 Lage, Bryan, 1997-98 Lamp, Kurt A., 1985-88 Landrus, John, 1998-00 Landry, Jake, 2009-10 Landry, William F., 1974-75 Landsiedel, Thomas A., 1988-91 Landy, Francis P. (Frank) 1970-72* Lang, Ralph E., 1947-48 Lange, George S., 1972-74 Langer, Thomas, 1993-96 Langseth, Thomas M., 1967-68* Lanser, John T., 1977-78 Lanser, Michael A., 1974-77 Larson, Blaise, 2000-01 Larson, Brandon, 2013 Larson, Bruce Jon, 1980, 81, 82 Larson, Chad, 1996 Larson, Lowell D., 1953 Larson, Noah, 2018 Larson, Scott D., 1987-90 Larson, Wilbert E., 1948 Lasiter, Carl W., 1954-55 Laszewski, Tony J., 1986 Lauder, Douglas S., 1945, 1948 LaVoie, Robert L., 1965, 1967 Lawrence, Jade, 2016-18 Lawson, Danny, 1997, 2000 Leach, Brady, 2018 Leach, Brian R., 1984, 1986-87

Leach, Jack D., 1955-57


Leafe, Norman E., 1938-40* LeClair, James M., 1970-71 LeClair, Martin J., 1972-75* Lee, Lewis (Lewy), 1926-28 Leidholdt, William E. (Dutch), 1932-36 Leifur, Conrad William Jr., 1960-61* Leifur, Tom, 1996 Leingang, Brad, 1995-96 Leingang, Ryan L., 1992-94 Leith, Clayton, 2008-09 Lemke, William F., 1899-1902* LeMoine, Herbert G., 1948-50 Lempe, Myron O., 1954 Lenaburg, Dean E., 1952, 1955-56 Lenarz, Bradley E., 1980-82 Lennon, Dale C., 1980, 1982-83* Lerom, Daniel R., 1980-81 Leupp, Kellen., 2008-09 Levitte, L. Zeno, 1933 Lewis, Lamarr A., 1990-91 Lewis, Will, 2012-13 Lian, Dale D., 1976-78 Liddy, Vince X., 1968 Lies, James L., 1964-65 Lince, David L. (Butch), 1963-65 Lindell, Orville J., 1928 Lindgren, Gilbert O., 1922-23 Link, Clint, 1997-98 Link, Simon F., 1940 Lipp, Robert G., 1941 Lips, Evan E., 1937-39* Lipsiea, James P., 1978 Lium, James E., 1949-51 Loegering, Thomas, 2005-06 Loepp, Donald A., 1942, 1946-47* Loerch, Roger C., 1957 (Mgr.) Long, Darrel L., 1931 Long, Donald J, 1979-80 Long, Nick, 2010 Longe, Anthony, 2005 Lord, Jason, 1994 Lorentzen, James R., 1981-82 Lotvsz, Grea, 1995-98 Lovell, Mark L., 1902 Lovell, Scott A., 1974-75

Lowe, Robert A., 1912-15

Lucia, Michael M., 1974-76 Lubarski, Nathan, 1995-97 Ludwig, Joseph L. (Lafe), 1928 Lueck, Travis, 2003 Lutgen, Charles H.K., 1947-48 Lux, Herbert (Bud), 1927-29 Lycan, Wilbur S., 1914 Lykken, Henry G., 1905 Lynch, Brian, 2004 Lynch, Emmett, 2009-12 Lynch, Jack R., 1938 Lynch, Ralph, 1912-15 Lynn, Bernard, 1940 Lynn, Harry C., 1908-09 Lysaker, Herschel A. (Pepper), 1960-61

N

Maag, Garett, 2018 Mackenroth, Jack W., 1936-37* Mackey, Chavon, 2010-13 MacMillan, Lincoln W., 1934 MacMillan, Stuart, 1927-29* Madsen, Richard G., 1958-59 Magstadt, Ethan, 2010-12 Mahmoud, Riza, 2002 Mahon, Paul M., 1980 Mahowald, Ralph E., 1931-32 Maier, Brook, 2002-05 Mainz, George, 1945 Malikowski, Douglas R., 1975-76 Malner, Derek, 2006-08 Malo, Arthur F., Sr., 1930-32 Malo, Arthur F., Jr., 1957-59 Maloney, Charles F., 1894-95 Manke, Reed, 2005-06 Manke, Rory, 2005-08* Manke, Ryan, 2001-04* Mann, Errol D., 1965-66 Mann, Fred P., 1915-16 Mannausau, Michael, 1995-98* Marek, Dennis L., 1967 Markham, Dale J., 1976-79* Marmon, L. Morgan, 1914-15 Marquis, Ethan, 1999, 2001-02 Marsh, Brennan, 2001 Marron, John E., 1961-62 Martin, Irvin (Dick), 1945



Linebacker Jim LeClair earned first team AFCA and A.P. All-America honors at UND in 1971. LeClair went on to play 12 years with the Cincinnati Bengals and was inducted into the College Football Hall of Fame in 1999.



Martin, Michael L., 1982-83 Martin, Scott P., 1974-76 Martin, Tracy A., 1984-86 Martineau, Joseph L., 1907 Martinez, James A., 1993-94 Martinsen, Daniel J., 1969-71* Mathewson, Luke, 2013-16* Matteson, Del, 1999-2000 Matthews, Glen, 1998-99 Matovu, Tibyasa (Henry), 1995-97 Maus, Tom, 2000 Mayer, Dennis M., 1946-47 Mayer, William J. (Jud), 1921-24 Mazzu, Anthony J., 1982-84 McBride, Richard R., 1951, 1954-56* McCaffery, Joseph D., 1903 McCardle, Bruce A., 1975-77 McCarthy, Donald J., 1916 McCasin, Lorne A., 1987-89 McClintock, George D., 1912, 1915 McCord, Archibald T., 1969-70 McDonald, Dennis F., 1957 McDonald, Harry L., 1902-05 McDonald, John T., 1959-60 (Mgr.) McDonald, Leslie J., 1923 McElroy, Jeff, 1994-95* McFarren, Robert D., 1949-50 McGee, Norman, 1984, 1986-88 McGill, R.J., 2010-12, 14 McGraw, William F., 1908 McGurran, lan, 2010-12 McGurran, John J., 1980-82* McHolland, James H., 1909 McIntyre, John A., 1899 McKay, Douglas C., 1913-16 McKay, Eion C. (Cam), 1919-22* McKay, Guy R., 1908 McKay, Richard C., 1971-72 McKendry, Connor, 2010-11 McKenzie, Marcus, 1995-98 McKinney, Cam, 2018 McKnight, John H., 1909-12 McLaren, James Dean, 1986 McLaren, Russel A., 1978 McLaurin, Hamish L., 1902 McLean, Donald Wayne, 1968-70 McLean, James A., 1971 McLean, John A., 1903 McLennan, Duncan J., 1902 McMahon, Harvey E., 1985-87 McMorrow, Michael J., 1971-73 McNally, John R, 1964-66 Meehan, Sean, 2013-15 Meek, Robbie, 2004-07

Meeks, Will, 1992-94

Mehus, Richard J., 1967, 1969 Mehus, Roger J., 1967-69 Meindel, Mitch, 2013, 2015 Meinhover, Ted R., 1931-33 Melland, Bernhard H., 1920 Melland, Brian, 1987-90 Mellonig, David J., 1971, 1973 Merback, William J., 1931 Mercer, De'mun, 2016-17 Mercier, Jerome V., 1988 Mersereau, Erik, 2009-12 Messner, Marvin F., 1972-74 Messner, Vernon G., 1945-46 Metzger, Ivan V., 1912 Meyers, Jack D., 1948 Micheletti, James E., 1970 Mickelson, Bernard O., 1966 Mickens, Omar K., 1988-90 Mielke, Trevor, 2003-05 Mikawos, Stan J., 1979-81 Miklesh, John D., 1970-73 Miles, James V., 1940-42 Miller, Andrew, 2006-09 Miller, Brandon, 2014, 2016 Miller, Donald Dale, 1954-55 Miller, Donald H., 1979-82 Miller, Frank J., 1954, 1956 Miller, Jake, 2010-13 Miller, Jim, 2000-03 Miller, Mike, 2000 Miller, Robert H., 1946-49 Miller, Zeb, 2010-13 Mills, Richard A., 1958 (Mgr.) Milner, Raymond G., 1948-51 Miner, Todd D., 1990 Mitchell, Jason, 1994-97* Mittelstadt, Scott D., 1988, 1990-91 Mjogdalen, William (Whitey), 1928-30 Moe, Erik, 2006-08 Moe, Michael T., 1981-82 Moe, Paul E., 1986-87, 1989-90 Moen, Doug L., 1977-80* Mollberg, Joe, 2013-16 Momerak, Jeff, 2000-03 Monico, Albert L., 1937-38 Monnes, Bernard J., 1939 Monroe, Arthur L. (Archie), 1948 (Mgr.) Monson, Gary W., 1962 Monsrud, Clifford K., 1935-36 Montague, Josiah, 2014 Montgomery, Frederick R., 1945 Montgomery, William F., 1939-40 Mooney, Mike J., 1991-94* Moore, Clarence, 1945 Moore, Ernest F., 1940



Running back Phillip Moore (1995-98) is UND's all-time leading rusher with 5,467 yards and is third all-time with 320 points scored.

Moore, George A., 1955 Moore, Gordon R., 1925-26 Moore, Phillip, 1995-98* Moran, William J., 1899, 1901 Morrison, Jalen, 2018 Morrow, Tyler, 2006 Mortel, Noah, 2017-18 Morton, Josh, 1995 Mossong, Richard H., 1980-81 Movius, Charles E., 1920-21 Muckenhirn, David J., 1980-81 Muckenhirn, Paul J., 1976-79* Muir, Jonathan W., 1913-15 Muir, Vyrn, 1995-96 Mullin, Ted, 2018 Muro, Josh, 2001, 2003 Murphy, Ben, 2001-03 Murphy, Edward J., 1899 Murphy, Eugene V., 1960-62* Murphy, Greg W., 1990 Murphy, Henry R. (Ceasar), 1913-14 Murray, Dijon, 2018 Murray, Joshua, 2007-08 Murray, Raymond, 1913-14 Murray, Taylor, 2006 Murray, William J., 1929, 1932 Murtha, John (Pat), 1989-92 Muscha, Justin, 2006-07 Mustard, Chad, 2000-01 Myzunoski, Max J., 1976 Myhra, Steven M., 1955-56

MyKlethun, Milton V., 1939

Naastad, Tanner, 2012


N

Naidl, David J., 1969-71 Nechiporenko, Rick J., 1976-79 Nelson, Alex, 2014 Nelson, Grant N. (Bub), 1923-24 Nelson, Jay, 2010-12 Nelson IV, Leonard, 2018 Nelson, Lloyd Carl, 1930-31 Nelson, Matt, 2003 Nelson, Noris H., 1903-05 Nelson, Richard J., 1960-61 Nelson, Thomas Michael, 1984-86 Nelson, Thomas W., 1940-42* Nemec, Donald A., 1924-6 Neppel, Dale M., 1962-64* Neppel, Daniel J., 1961-63* Ness, Brent R., 1988 Ness, Philip L., 1953-54 Netcher, Arthur L., 1906-07 Netcher, Thomas G., 1936-37 Neu, Steven M., 1973 Neumann, Virgil L., 1963 (Mgr.) Neuenschwander, Duane H., 1933 Nevermann, Oscar, 2017 Newhouse, Troy, 2001-04 Newton, Vernon F. (Perry), 1939 Nguon, Nate, 2017-18 Nibbe, Roger K., 1965 Nichols, Seth, 2011-12 Nicolas, Alex, 2007-08 Nieland, Lee, 1994 Nielsen, Robert E., 1985, 1988 Nienas, Ralph D., 1948-50 Nilles, Herbert G., 1912-14 Ninnemann, Steve D., 1979-82 Noble, Jerry H., 1959 Nolte, Nick, 2007, 2009 Norberg, Kyle, 2014-16 Nordby, Tucker, 2014 Nordick, Jacob, 2001-04 Nomland, Ruben, 1921 Norton, James G., 1951-52 Norton, Michael J., 1968 Norton, Patrick D., 1895-96 Nuessle, William L., 1895-99

Nunnink, Stephen, 1966-68 Nyberg, John M., 1970-73*



Obie, Gordon S., 1947-49 O'Brien, Connor, 2014-16* O'Brien, Jeffrey J., 1983 O'Connor, Edward J., 1932 Odom, Jacob, 2018 Odom, Robert J., 1978 O'Gorman, Blaine D., 1990-92 Ogwal, Chris O., 1987-89 O'Hara, James, 1894 O'Keefe, Henry (Doc), 1906-07 O'Keefe, William J., 1941 O'Neel, Travis, 1998-99 O'Neil, Michael, 1998-99 Oliveira, Brady, 2015-18 Oliver, Fred A., 1906 Ollrich, Gene A., 1987-90 Olson, Ben, 2001-03 Olson, Dennis D., 1963-64 Olson, Dennis J., 1964-65 Olson, Dillon, 2014-15 Olson, Jerry Allen, 1980-82 Olson, Donald J., 1933 Olson, Michael, 1998-99 Olson, Paul M., 1992-93 Olson, Randy James, 1980 (Mgr.) Olson, Russell T. (Rusty), 1965-67



Defensive back Dan Martinsen was a three-time first team All-NCC selection, and he earned first team AFCA All-America honors in 1971.

Olson, Wallace D., 1941-42, 1946* Olson, Winston L., 1935 O'Malley, Kevin J., 1941 O'Neel, Travis, 1998-01* O'Neil, Mike, 1998-01 Opheim, Alan I., 1945 Ordway, William O. (Bull), 1936-38 Osborn, David V., 1963-64 Ostby, Josh, 1993-95 Ostrander, Elda, E., 1919 Ott, Troy, 2005-07 Ott, Zeke, 2018 Otto, Brian, 2012-13 Otto, Drake, 2005-08* Otto, Kurt T., 1985-86*-87* Ouradnik, Richard L., 1965-67*



Paffrath, Jeff L., 1968 Page, Walter S., 1921 Palmborg, Tanner, 2015-18* Parker, Frank C., 1894 Partington, Matt J., 1983 Patton, Robert L., 1968-69 Paul, Joe L., 1975-78 Paul, LaVerne P., 1939-41 Paulsen, Maurice R., 1961-62*

Paulson, Derek, 2018


Payne, Donovan A., 1913-14 Pease, Harold T., 1901 Pease, James W., 1903 Pecosky, Dwayne, 2013-14 Pederson, Orrin N., 1942 Perkerewicz, Jedidiah, 1998-2001 Perkins, Jeffrey J., 1990-92 Perrin, Richard T., 1961-62 Perrone, Vito J., 1976 Persellin, Scott T., 1972-73 Pertile, Joseph N., 1972-73 Peskey, Robert R., 1941-42, 1946 Peterka, Cameron, 1998-2001 Peters, Ben, 2011-14

Peterson, Cade, 2018

Peterson, Harry S., 1905 Peterson, Jason, 2002-05 Petterson, Melvin L., 1917 Petrik, Tom E., 1973-76* Piasecki, Steven R., 1956-58* Pierce, Ralph L., 1931-33* Pietruszewski, Gary M., 1978-81 Pfier, Jack, 2018

Pinke, Hunter, 2017-18

Pinkham, Sherman P., 1912-13 Ploen, Douglas A., 1980-84 Pollard, Frederick D. Jr (Fritz), 1936-38 Pollow, Ryan, 2007-09 Poncius, Erik, 1996 Poolman, Mark A., 1987-89* Poppler, Philip E., 1937-38 Porinsh, Peter V., 1963-64, 1966* Porter, James B., 1958 Postovet, Alfred R., 1935-36 Powers, Martin G., 1971 Pratt, Wayne E., 1981-84* Praus, Vern G., 1967-69* Predovich, William L., 1966-68* Preiser, John E., 1964 Prendergast, Edward J., 1900 Preston, DeVere G., 1948 Prinsen, Timothy, 1993-96*



Tight end Lawrie Skolrood, a first team All-NCC choice in 1973, played 12 years in the CFL.

Proctor, Joseph M., 1968-70 Przybylski, Thomas R., 1975-76 Putchat, Nathan, 1936-37

Quall, Richard C., 1950-51 Quaderer, Jerry J., 1965-67 Queoff, Keith, 2008-10 Quesenberry, Brandon, 2009-11 Quigley, Walter E., 1910-11

Rabe, Albert H., 1925-26 Radcliffe, Samuel J., 1894 Ramey, Jeffrey S., 1982, 1984 Ranney, Myron N., 1945 Ranstrom, Bruce L., 1968 Rasch, Clifton G., 1962-63 Raschick, Albert W., 1938-40* Rasmuson, Wayne G., 1966-67 Rastas, Jake, 2017-18 Ratelle, Will, 2012-15** Ray, Robert H., 1894-96 Reed, Alex, 2016 Regan, Richard P., 1953-54 Reichart, Roger I., 1933 Reim, Thomas P., 1974-76 Reineke, Garret, 2012-14 Rendz, Len A., 1953 Repesh, Vincent J., 1970-71 Reuter, Gerald F. 1939 Reuter, Neil E., 1961-63 Revell, Eugene A., 1930-32 Reyes, Cole, 2014-16** Revnolds, Havden, 2018 Rich, Taj, 2013-16

Richards, Frank, 1917, 1919-20 Richards, William H., 1937-39 Richardson, John R. (Ross), 1967-68 Richmond, Lloyd W. Sr. (Boots), 1929-31 Richter, Jeff, 2006-08 Rickbiel, Rogert C., 1941 Ridgeway, Morse L., 1923 Riedberger, Richard A., 1962-63 Riendeau, Craig, 1998-2001 Riesland, C. Benjamin, 1897 Rigelhof, Dick M., 1977-80 Riviere, William H., 1988-91 Roaldson, Jon M., 1990-92 Robertson, Arthur D., 1919-22 Robinson, Thomas F., 1912-13 Robson, Craig, 1985-87 Robson, Kevin J., 1990-93* Robson, Paul F., 1960, 1962-63

Roddy, Emmett, 1908 Rodgers, Donnell, 2016-18 Rohwedder, John R., 1913-15 Roland, Adam, 2002-04 Roles, Mark, 1994-97

Robson, Scott A., 1984-85

Roche, John D., 1957-58

Roche, John P. 1982-84

Rolfe, Clair E., 1951 Rooney, Patric, 2016-18 Rorem, Daivd A., 1974, 1976 Rorvig, Edward C., 1935 Roseborough, Barry W., 1954-55 Rosol, Martin H., 1984-86* Rossmiller, Edward G., 1939-40 Roteliuk, Robert D., 1984 Rothfusz, Tobias G., 1976-78 Rotunno, James A., 1972-74 Rounesville, Guy K., 1895 Roush, Jeremy (Todd), 1998, 2000 Rupp, Edwin J., Jr., 1938 Russell, Roy W., 1911-12

Russo, Sean, 2018 Rutledge, Robert M., 1963-65 Ryan, Gerald E., 1955-56



Running back Dave Osborn led UND in rushing in 1963 and 1964 and then went on to play in the NFL for 12 years, 11 with the Minnesota Vikings.

Ryan, Richard R., 1951-54* Rysavy, Dallas J., 1992-93

S

Sachau, Gregory K., 1989-91 Sagness, David G., 1964-66 Samuelson, Harlow N., 1924-25 Sand, Chris, 1938-39 Sandager, John T., 1968-70 Sandlie, Bernhart P., 1907-08 Sando, Wesley, 1946 Sannes, Ross, 1997-2000 Santiago, John, 2015-18** Saporu, Delano, 2007, 2009 Satovich, Sam, 1995 Sauer, Leonard A., 1932-34* Saum, Estle, 1950 Sax, Ronald D., 1951-52 Scarlett, Neville, 1989-91 Schafer, Daniel L., 1958-60* Schave, Curtis C., 1928, 1930 Scheele, Martin E., 1917 Schellenberg, Michael G., 1975, 1978 Schill, Dan, 2001 Schindler, Douglas A., 1970-72* Schleicher, John, 1977 (Mgr.) Schleusner, Luke, 1998-2001 Schlosser, Grant, 1994-97* Schlosser, Walter H., 1911-14* Schmaltz, Marc D., 1988-91 Schmaltz, Mike D., 1988-90 Schmaltz, Monte D., 1992-93 Schmid, Edward J., 1907-08, 1910 Schmidt, Bernard J., 1928-29 Schmidt, Eric, 1998-2001* Schmidt, Grover C., 1909 Schmidt, Pedro, 2018 Schmidt, Ronald S., 1967-69 Schmit, Craig R., 1967-69 (Mgr.) Schmitz, Nick, 2015-17 Schmitz, Rolf K., 1988-90 Schmitz, Samuel, 2004-006 Schneider, Gregory A., 1968-69* Scheider, Mac, 2000-02 Schoenfelder, Carl J., 1985 Schradenbach, Francis, 1903 Schramm, Aaron J., 1992-93 Schrantz, Chris, 1994-97* Schroyer, Creighton, 2008-10 Schuler, Marvin H., 1945 Schultz, David W., 1951 Schultz, Harry L., 1915-16

Schultz, Scott, 1997-2000* Schumacher, Chad L., 1982-85 Schumacher, John A., 1989-92 Schwab, Jason, 1992-94 Schwartz, Patrick M., 1985-86 Schwartz, Sidney P., 1932-33 Schweigert, Lowell J., 1976-77 Schwenzfeier, Aaron, 2001-03 Schwenzfeier, Joel, 2007-10 Schwerdtman, Roy T., 1940 Scully, Timothy S., 1974-77* Sdao, Amerdeo (Tony), 1981-82 Searight, Gerald J., 1935 Seaworth, Thomas M., 1972-73 Sebbo, Robert N., 1936-37 Sedin, Shane, 1992-94* Sedlacek, Steve, 1996-98 Seed, Lindon, 1915-17 Seibel, Josh, 2014-16 Segal, Signey, 1965-66 (Mgr.) Seguin, Quintin, 2018 Senechal, Leonard O., 1937-39 Servi, Charles L., 1975-77 Sessions, Donald P., 1968 Sestak, Joe G., 1951 Setterlund, Gordon G., 1938-40 Severson, Terrance E., 1963 Shabsin, Edward, 1939 Shaide, Monte S., 1989-92* Shahbarat, Tony G., 1971 Shanley, Thomas J., 1902 Shannon, Ty, 2017-18 Shaugabay, Adam, 2011-14 Shaver, Craig G., 1967 Shedivy, Greg D., 1985-86 Shepard. Thomas W., 1933 Shepard, Willis B., 1926-28* Sherva, Teddy, 2018 Shore, Don J., 1960-61 Shorma, Thomas D., 1978-79 Showers, Edward G., 1926-28 Siefken, Rickey J., 1978-81 Siegel, C.J., 2018 Silovich, Joe A., 1947-48 Simensen, Kenneth L., 1940 Simons, R. Hamilton, 1929-30 Simpson, Alford K., 1939-41* Sinclair, James Henry, 1920-21 Sinclair, James L., 1919-21 Sinner, Todd, 1998 Skadeland, Michael R., 1982-84 Skibinski, Clifford, 1972 Skogmo, Jerome P., 1969-71 Skolrood, Lawrence E. (Lawrie), 1971-73* Skulason, Skuli G., 1898-19 Slone, Frederick T., 1974-77* Smart, Donovan, 1933-35 Smeltzer, Bryan D., 1984 Smit, Steven R., 1975-76 Smith, Austin R., 1928-29 Smith, Barrett J. (Barry), 2002-04 Smith, Bruce A., 1967-69 Smith, Daniel E., 1923-24 Smith, Dennis Edward, 1980-81, 1983-84 Smith, Frank J., 1929 Smith, Iwarri, 2015 Smith, James F., 1964-66 Smith, Jay P., 1968-70 Smith, Jesse, 1999-2002 Smith, Lee, 2000-03 Smith, Monte G., 1985-88 Smith, Vermon Q., 1927, 1929-30 Smith, Wilbur, 1957 Snyder, Chester L., 1937 Soderquist, Mark J., 1979-80 Solberg, Cory J., 1988-90 Solien, Robert W., 1947 Solow, Alex, 1926-27

Soltis, Ralph E., 1964-65*



Solum, Catlin, 2008-11 Sorbo, Andrew, 2005-07 Sorenson, Otto B., 1909-10 Sorenson, Steve, 1995 Sorum, Darrell L., 1940 Soutor, Dean M., 1963-64 Sowle, Al P., 1933-35 Spapperi, Joseph L., 1951 Sparks, P.J., 2013 Stablein, Don C., 1931 Stacey, Henry C., 1951 Stack, Charles F., 1909-11 Stanchik, Seth, 2011-13 Stanley, Luke, 2015-16, 2018 Starcevic, Alex, 1996-99 Stattelman, Willis, 2001-03 Stead, George A., 1899 Stebleton, Roger V., 1964 Stechman, Rupert C., 1924-25 Stee, Clarence O., 1905-08, 1910 Stee, Reuben M., 1908-10 Steenerson, Halvor, 1922-25 Steiger, Andre, 2017-18 Stein, Tony, 1997-99* Stenmo, Albert, 1896 Stevens, Eddie III, 1961-63 Stevens, Garvin L., 1954-56* Stevenson, Chester A., 1972-74* Stevning, Harold F., 1923-25 Stewart, Philip B., 1968 Stewart, Tamas, 2017 Stiles, Irwin T., 1939-40 Stiner, Adam, 2018* Stock, Neil H., 1982 Stockwell, A.J., 2014-17 Stokka, Gerald L., 1972 Stokke, Nathan V., 1984-86 Stone, Frederick, 1947-48, 1950 Stone, Lawrence J., 1950-52 Storhaug, Tyler, 2005 Storheim, Harold R., 1929-30 Strain, Richard G., 1967-68 Stratton, Adam, 2000-03* Stromberg, Dana K., 1971-72 Stromme, Roger C., 1945 Stroup, Robert, 2006-07 Strouth, Brandon, 2003-04, 2006 Studsrud, Keaton, 2014-17** Stueve, Donald H., 1957-59 Sturdevant, Glen, 1942

Sturdevant, Paul J., 1982-83

Sullivan, Harold M (Snooks), 1935-36 Sullivan, M. Leo, 1908 Sussex, Thomas L., 1953-54 Sutton, Mitch, 2009-12 Svidal, Brett, 2005 Swartwoudt, Gregg H., 1986 Swenseid, Anthony, 1905 **Swenson, Bryden, 2018** Swenson, Erik P., 1992-93 Swenson, Kirk A., 1980-82* Swenson, Ralf E., 1973-76 (Mgr.) Swenson, Rodney A., 1978-79 Swenson, Sigurd E., 1937 Sybeldon, Steven J., 1974, 1976-78*

Tait, Harold R., 1932-34 Talbott, James S., 1915 Tanaka, Abraham K., 1950-51 Tatom, Martin, 2006 Tatum, Spencer M. (Coy), 1966-68 Tatur, Jeffrey W., 1989-92 Taubenheim, Reid, 2014-17 Taylor, Demon, 2016 Taylor, Jeff, 1996-97 Taylor, Joseph B., 1959-61 Taylor, Smith, 1915 Taylor, Warren, 2018 Telle, Dale S., 1952-55 Tescher, Jeff, 2006-09 Tessler, Gene T., 1967 Tetrault, Gene R., 1959-61* Thacker, Fred R., 1923-24 Thedinga, John F., 1972-73 Thogersen, Alton J., 1948-50* Thomas, Drew, 2004 Thomas, Rodger L., 1925-27 Thomas, Todd R., 1977-80 Thompson, Adolph, 1900, 1902 Thompson, Bernard J., 1946 Thompson, Clarence T., 1909-10 Thompson, Douglas N., 1964-66 (Mgr.) Thompson, Harold J., 1962-63 Thompson, Ronald C., 1951 Thompson, Ronald Jeffrey, 1982-84 Thompson, Shane L., 1986 Thoreson, Harold P. (Buck), 1928 Thorleifson, Thomas, 1929 Thornburg, Dustin 1999-2002

Thorstenson, Shad H., 1992-95

Thralow, David B., 1958 Tibesar, Marcus, 2007-09 Tibesar, Timothy J., 1993-95*-96* Tillman, Alex, 2014 Tinius, Timothy P., 1980-83 Tobin, Ryan, 2017-18 Tofte, Edwin A., 1946-47 Toftey, Robert E., 1965-67* Toivonen, Travis, 2016-18 Tomberlin, Ray W., 1967 Topic, Lee A., 1982-85 Torgeson, Theodore A., 1907-08 Townsend, Blair, 2011-13* Trenbeath, Brady, 2006-08* Trnka, Lester J., 1960 Troen, Brian, 2005-08* Trotter, Jerry J., 1987-88 Tschider, Thomas B., 1978-81* Tupa, Mitchell O., 1987-88 Turgeon, Mark J., 1980-83* Turner, Jaxson, 2017-18 Tvedten, Halvor A., 1928-29 Tweet, Michael J., 1984



Ulland, Rodney R., 1975, 1977-78* Ullsperger, Dan, 2003-06 Ulmer, John E., 1982-84 Upton, Eric J., 1991 Urevig, Claude T., 1930



Vanderpan, Matt, 2000, 2002-03 VanOverbeke, Kenneth A., 1983-86 Vanyo, Raymond J., 1957-59 Varberg, Bernard M., 1954 Varner, Kodee, 2013 Vaughn-Jones, Marcus, 2018 Veigel, Lester P., 1925 Veith, Tony E., 1977

Vaugnn-Jones, Marcus, 2018
Veigel, Lester P., 1925
Veith, Tony E., 1977
Veldman, Mark J., 1984-86
Veldman, Steve A., 1980-83
Venable, Thomas M., 1980
Versich, Collin L., 1964
Vidruk, Edward H., 1957, 1959
Vigness, Lester V., 1947
Voelker, Michael W., 1976-79
Von Rueden, John E., 1953-54
Vorachek, Frank L., 1913
Vossler, John J., 1925

W

Vrede, Tyron, 2018

Wacker, Patrick R., 1975-78

Wagner, Brad, 1997-2000

Wagner, Clay W., 1991-94* Wagner, Jason, 1995-98 Wahl, Kory A., 1991-92* Waldren, Henry M., 1945 Waletzko, Matt, 2018 Walker, Brandon, 2014 Walker, David N., 1959-61 Walker, Mark A., 1969-72 Walker, Shea, 2011-13 Wandler, Jack P (Jay)., 1991-93 Wanzek, Noah, 2016-18 Ward, Innis N., 1899-1901 Wardrope, Victor, 1899-1902*-03*-04* Warner, Jason, 1993-94 Wasmuth, Bruce W., 1971-73 Watkins, Clayton N., 1925-26 Watkins, Kenny, 2008-10 Watson, Jerrod, 1990-91 Wayne, Nathan, 2006-08 Weah, Otis, 2018 Webb, James L., 1958-60* Webb, Rodney S., 1955-56

Wehe, Laureas J., 1896-98 Weigelt, Tyler, 2006-07 Welch, E.J., 2012-13 Welch, Howard C., 1969 Welder, Scott, 1989 Wells, Theodore B., 1904-05, 1907 Welsh, Myrle R. (Rabbit), 1946-48 Welter, Wayne R., 1965-66 Wenberg, Richard V., 1952-53, 1955 Wenzel, John, 1989 Wernecke, William R., 1963-64* Werre, James M., 1966-68 West, Jack N., 1936-38* Westerdahl, Harold N., 1927 Westergaard, Harold W., 1905-06 Wexler, Manuel R., 1929-31 Whillans, Jack, 1940-41 White, Andy, 2006 White, Bernard A., 1938-40 Whitney, Earl E., 1915 Whittier, Walter C., 1965 Wick, Milton L., 1931-32 Widmeyer, Robert, 1896 Widseth, Richard A., 1951-53* Wiedmann, James B., 1968-70 Wilcox, Lee L., 1899-1900 Wilhelmi, Brian, 2002 Wilkening, Ronald L., 1963 Wilkie, Richard L., 1987 Wilkinson, William A., 1896-97 Williams, John E., 1902-05* Williamson, David J., 1968-69 Williams, Everett, 2018 Willman, Jon E., 1973-75 Wilson, Andrew, 1902 Wilson, Carter, 2016-17 Wilson, Joe, 2003 Wilson, John F., 1954-55 Wineman, Ansel C., 1908-09 Winkelman, Timothy J., 1979 Winslow, Harold C., 1932 Wirtz, Michael G., 1978-80 (Mgr.) Wisner, Albert T., 1929 Wisthoff, David, 2001-04* Wisthoff, Seth, 2009-12 Witbeck, Eric L., 1988-89 Witkowski, Dean G., 1987-90* Wittkoff, Elmer F., 1925-26 Wold, Albert, 1911 Wold, John F., 1968 Woleske, John E., 1973-76* Wolfe, James W., 1957-58 Wolff, Adam, 2004-06 Wood, Clyde H. (Ben), 1928 Woodcock, Martin W., 1981-84 Woodsmall, Kyle, 2013-15 Worl, Robert C., 1940-41 Worner, Clifford H., 1937 Wozney, Richard E., 1962-64 Wrzesinski, Jon W., 1986-87 Wrigley, Joseph H., 1951-52 Wright, Benjamin, 1894-96*-97* Wright, David S. (Stan), 1963-65* Wutzke, Michael F., 1974-75



Yonke, Richard E., 1965-66 Young, Casey, 2012-13

Wyatt, Eugene T., 1965

Z

Zaun, Andy, 1998-99
Zelinaki, Dennis G., 1965-66
Zellmer, Jeffrey A., 1985-88*
Ziegler, Jason, 1995
Zimmerman, Andrew, 2017-18*
Zipoy, Michael W., 1907, 1910, 1912
Zuidmulder, Kurt R., 1986-89
Zuke, William R., 1940-41



Wide receiver Brady Trenbeath (2006-08) was a captain on the 2008 squad and named to the All-Alerus Center Team in 2010.

Weber, Jeff, 2004



HONORED JERSEY



#14 Corey Colehour Quarterback

1964-66

Colehour helped lead UND to a 25-4 record and two North Central Conference championships during his three years as the Fighting Sioux starting quarterback. During Colehour's years, North Dakota played in its first two postseason games, winning both, and achieved a No. 10 UPI national ranking in 1965 and a No. 7 Associated Press national ranking in 1966.

The 1966 team averaged 34 points per game, a scoring average exceeded only one other time in UND history (38 points per game in 1972). Colehour still holds the NCC and UND record of six touchdown passes in a single game.

A team tri-captain in 1966, Colehour was All-NCC in both 1965 and 1966 and was the NCC and UND most valuable back those same years. In 1966, he was named most valuable back in the Pecan Bowl after North Dakota beat Parson 42-24.

Colehour still ranks in the top 10 of virtually every UND passing category, and is tied for most career 250-yard passing games (eight) and most touchdown passes in a single season (19).

Colehour became the first UND player to play in the postseason Senior Bowl all-star game (1967). He threw a touchdown pass in that game. Colehour was drafted by the Atlanta Falcons in the sixth round of the 1967 NFL draft and played with the Falcons in 1967 and 1968. He played with the Edmonton Eskimos of the Canadian Football League from 1968 through 1970.

Colehour is a native of Minneapolis, Minn., where he graduated from Southwest High School in 1963. He graduated from UND in 1968 with a degree in education. Colehour was inducted into the UND Hall of Fame in 1983 and was named to the UND All-Century team in 1993.

Said former UND Head Coach Marv "Whitey" Hellling about Colehour, "Corey was an exceptional quarterback on a very good team, and he was a master of taking advantage of his teammates' collective abilities."





#77 Dave
Fennell
Defensive Tackle
1971-73

A three-year starter for the Fighting Sioux, Fennell earned all-North Central Conference honors in 1973. After graduating from UND in 1974, Fennell played with the Edmonton Eskimos for 10 seasons.

He helped guide North Dakota to conference titles in 1971 and 1972. The Fighting Sioux went 10-1 in 1972 and defeated Cal Poly-San Luis Obispo 38-21 in the Camelia Bowl. During Fennell's three seasons at UND, North Dakota went 22-8-1.

A native of Edmonton, Alberta, Fennell was named the Outstanding Canadian Player as well as the Outstanding Defensive Player in the 1982 Grey Cup. He helped lead the Eskimos to five straight Grey Cup titles from 1978-1982.

Fennell was inducted into the CFL Hall of Fame in 1990 and was named one of the

CFL's Top 50 players of the modern era by TSN in 2006.

"The thing about David was that he wanted to excel," said Jerry Olson, UND's head coach from 1968-77. "He was big, strong, fast and very intelligent. He was a great player and a great competitor. I never saw him overmatched in any game we played."



'Red' JarrettRunning Back
1928-30

Glenn "Red" Jarrett enrolled at UND in 1927 after an illustrious athletic career at Grand Forks Central High School. While at UND, he excelled in football, basketball and track, earning three letters in each sport while wearing the Green & White.

Jarrett was selected as UND's first All-American football player in 1930, and was also named the "Back of the Year" in the same year by the New York Herald Tribune. He scored the only touchdown allowed by the great Army team of 1930, the eventual national championship team. Following that game, the New York press nicknamed Jarrett, the "Red Rabbit of the Prairie."

Following his eventful playing career at UND, Red served as UND's head football coach in 1942 and from 1946 to 1948. He also was the head basketball coach for UND in 1945-46 and from 1949-1951,

and served as the Athletic Director and head track coach from 1946 to 1958. As the Athletic Director, Red Jarrett was instrumental in UND's move to Division 1 collegiate hockey competition in 1947, leading to one of the finest programs in the NCAA.

Jarrett was inducted into the UND Athletic Hall of Fame in 1975. He died at the age of 53 on April 26, 1962.

HONORED JERSEY



#54 Jim LeClair Linebacker 1970-71

A first-team AFCA and AP All-America selection and the North Central Conference Most Valuable Player in 1971, Jim LeClair was one of the best linebackers ever to play at the University of North Dakota.

LeClair, who also earned All-NCC honors in 1970 and 1971, was drafted by the NFL's Cincinnati Bengals in the third round of the 1972 draft. He became a starting middle linebacker in 1974 and was named team captain in 1975, the same year he was named Bengals MVP. LeClair was named All-Pro in 1976 and also earned first alternate All-Pro states five other seasons. The Leclair-led Bengals played San Francisco in Super Bowl XVI, which is still considered one of the most exciting Super Bowls ever to be played.

The South St. Paul, Minn., native held the Bengals team captain moniker until 1983, when he began a two-year

stint with the USFL's N.J. Generals. He earned All-Pro honors in 1984 and retired from professional football in 1985.

Jerry Olson, UND head coach from 1968-77, said in 1971, "Jim is a very complete football player: one of the best I've ever coached. He is a very intelligent and dedicated athlete."





#14 Errol Mann Kicker 1965-66

A two-year letter winner at UND, Errol Mann went on to enjoy a 12-year career in the National Football League. Mann was named to the All-North Central Conference team in 1965 and 1966 and set a then-school record with 11 field goals during the 1966 North Central Conference Championship season, while scoring 70 points.

After graduating in 1967, Mann signed with Denver of the American Football League and had a part in history. His two field goals were the difference in a 13-7 win over the Detroit Lions, the first time an AFL team defeated an NFL squad.

However, a serious thigh injury suffered later that season put Mann's pro career in jeopardy. Told he would never be able to kick again, Mann was released by Denver, Cleveland and Green Bay. But he persevered and caught on with Detroit in 1969, setting franchise records for points by a kicker and field goals in the process.

Mann would spend eight seasons with Detroit and left the team in 1976 as its all-time leading scorer.

Mann signed on with the Oakland Raiders in 1976 and, in 1977, enjoyed the best season of his career. He led the NFL in scoring and became the only ex-Sioux football player to win a Super Bowl ring, as the Raiders beat Minnesota 32-14. Mann retired from football in 1979 ranked 16th on the NFL's all-time scoring list.

A native of Campbell, Minn., Errol Mann was inducted into the UND Athletic Hall of Fame in 1983, was named to UND Football's All Century team in 1994, and is a member of the 1966 team inducted into the Hall of Fame in 2002.




#77 Steve Myhra

Tackle, Linebacker, Kicker 1955-56 Known to be the only UND football player to ever grace the cover of *Life* Magazine, Steve Myhra was a consensus All-America selection as an offensive guard, linebacker and place kicker for the Fighting Sioux in 1955 and 1956.

A native of Wahpeton, N.D., Myhra led UND to wins over North Dakota State in '55 and '56 and was named the North Central Conference MVP following his senior season.

His greatest gridiron moment may have come when he kicked a field goal with just seven seconds left in regulation to send his Baltimore Colts team into overtime in the 1958 NFL championship game. The Colts went on to beat the N.Y. Giants in overtime to cap off what has been described as the best NFL game ever played. His game-tying kick was used as the cover photo of *Life* Magazine that month.

Possessed of great agility and strength, Myhra was a superb football player, widely respected by all who knew him. Following Myhra's death in 1994, his coach, Frank Zazula, said, "He was one of the greatest athletes I ever coached. He could play five or six different positions."



#41 Dave Osborn Halfback 1963-64

The only player in University of North Dakota football history to have his uniform number retired, Cando, N.D., native Dave Osborn lettered two years for the Fighting Sioux in 1963 and 1964, when he led UND to back-to-back wins over North Dakota State. He was a first-year All-North Central Conference selection in 1964.

Osborn scored four touchdowns in the first game he started for the Sioux and in the last game he played for UND. He set the Sioux record for best single-game rushing average at 16.8 yards per carry when he ran the ball 12 times for 202 yards vs. Minnesota-Duluth on Sept. 14, 1963

He scored 10 touchdowns in 1964 and led the Fighting Sioux to a share of the North Central Conference title before moving on to a stellar NFL career with the Minnesota Vikings.

While with the Vikings, Osborn set the franchise record with 972 rushing yards in 1967. He ranked sixth among active rushers in the NFC at the conclusion of the 1974 season.

Osborn concluded his illustrious professional career with a one-year stint with the Green Bay Packers in 1975.

UND FOOTBALL LEGENDS AWARD

The Football Legends Award is bestowed upon a football alumni who, throughout their lives, have represented service, achievement and loyalty.

Developed in 2010, the Football Legends Award is recognition and honor for an individual. It embodies the history and tradition of the University of North Dakota Football Program, who, in so many ways, make their lives count for the benefit of others.

Recipients of the Football Legends Award are chosen based upon the following criteria:

- 1) Unwavering commitment to the service of others
- 2) High levels of achievement throughout one's chosen career
- 3) Demonstrated leadership capability
- 4) Loyalty to one's football program through the generosity of time, talents and resources

2019 - Terry Severson and Gary Sukut

2018 - Charlie Bridgeford and Lowell Schweigert

2017 - Dave Osborn

2016 - Rob Bollinger

2015- Dale Lian and Bruce Smith

2014 - Richard "Dick" Koppenhaver

2013 - Corey Colehour, Dan Martinsen and David Williamson

2012 - Marv Helling and Gene Murphy

2011 - Don Gulseth and Paul Robson

2010 - Charlie Kankel





ALL-CENTURY FOOTBALL TEAM (1894-1994)

In 1994, more than 1,500 ballots were cast by North Dakota football fans for UND's All-Century football team, which was chosen in conjunction with UND's Football Centennial Celebration.

A total of 69 players were chosen for the team, which consisted of players who lettered for the Sioux from as early as 1928 to as recently as 1993. Following is a list of the 69 players voted to the team:

QUARTERBACKS

Jack Charboneau (1933-35) Corey Colehour (1964-66) Jay Gustafson (1971-73) Evan Lips (1937-39) Kory Wahl (1991-92)

RUNNING BACKS

Shannon Burnell (1990-93) Bill Deutsch (1973-76) Mike Deutsch (1970-72) Red Jarrett (1928-30) Dave Osborn (1963-64) Fritz Pollard (1936-38) Dick Ryan (1951-54)

RECEIVERS/ TIGHT ENDS

Rusty Ekness (1985-88)
Fritz Falgren (1933-35)
Nip Felber (1929-31)
Mark Foss (1948-50)
Charles Gainor (1936-38)
Tim Gelinske (1989-92)
Ron Gustafson (1971-74)
Tracy Martin (1984-86)
Paul Muckenhirn (1976-79)
Bill Predovich (1966-68)

OFFENSIVE LINEMEN

Ray Bostrom (1942, 1946-47)
Jason Childs (1988-91)
Gordon Dablow (1930-32)
Martin Gainor (1934-36)
Don Gulseth (1962-64)
Ron Kavadas (1952-55)
Bryan Klipfel (1973-75)
Don Loepp (1942, 1946-47)
Jack Mackenroth (1936-37)
Scott Martin (1974-76)
Ted Meinhover (1931-33)
Steve Myhra (1955-56)
Bill Riviere (1988-91)
Kevin Robson (1990-93)
Dave Sagness (1965-66)

Monte Smith (1985-88)

Todd Thomas (1977-80)

Jack West (1936-38)

DEFENSIVE LINEMEN

Charles Bosch (1966-68) Dave Fennell (1971-73) Joe Friederichs (1976-79) Randy Harles (1981-84) Frank Landy (1970-72) Dave Lince (1963-65) Neil Reuter (1961-63) Greg Schneider (1968-69) Monte Shaide (1989-92) Jerry Skogmo (1969-71) Wayne Welter (1965-66)

LINEBACKERS

Roger Bonk (1964-66) Andy Dahlen (1977-80) Ron Kubesh (1952-54) Jim LeClair (1970-71) Don McLean (1968-70) Dean Witkowski (1987-90)

DEFENSIVE BACKS


Jeff Compton (1978-81)
Matt Gulseth (1985, 1987-88)
Dan Martinsen (1969-71)
Blaine O'Gorman (1990-92)
Robert Toftey (1965-67)
Mike Voelker (1976-79)
John Woleske (1973-76)
Stan Wright (1963-65)

PUNTERS/KICKERS

Tom Biolo (1977-80) Pat Beaty (1985-88) Errol Mann (1965-66) Cory Solberg (1988-90)




Corey Colehour



Dean Witkowski



Tim Gelinske



Kicker

Jim LeClair

ALL-ALERUS CENTER TEAM (2001-2010)

On Nov. 7, 2010, the University of North Dakota finished 10 years of games in the Alerus Center. To celebrate the anniversary, UNDSports.com asked fans to submit their favorite student-athletes that have played in the building.

More than 750 ballots were cast and the votes were tallied. Here are the results of the All-Alerus Center first and second teams:

Alerus Center first and second teams:		
Position	Name (Team)	
Quarterback	Kelby Klosterman (1st)	
•	Reed Manke (2nd)	
Running back	Jed Perkerewicz (1st)	
3	Adam Roland (2nd)	
Fullback	David Wisthoff (1st)	
	Marcus Tibesar (2nd)	
Tight end	Chad Mustard (1st)	
	Blair Grover (2nd)	
Wide receiver	Weston Dressler (1st)	
	Brady Trenbeath (1st)	
	Dan Graf (2nd)	
0.66	Luke Schleusner (2nd)	
Offensive line	Mitch Braegelmann (1st)	
	Matt Knutson (1st)	
	Chris Kuper (1st)	
	Ben Olson (1st)	
	Mac Schneider (1st) Brett Bauer (2nd)	
	Kyle Bondy (2nd)	
	Andy Hoffelt (2nd)	
	Ben Murphy (2nd)	
	Brian Troen (2nd)	
Defensive line	Ross Brennan] (1st)	
Defensive inte	Jared Enger (1st)	
	Adam Wolff (1st)	
	Alex Caldwell (2nd)	
	Shane Duchscher (2nd)	
	Troy Newhouse (2nd)	
Linebacker	Digger Anderson (1st)	
	Steve Brennan (1st)	
	Travis O'Neel (1st)	
	Eric Schmidt (1st)	
	Tony Hermes (2nd)	
	Josh Kotelnicki (2nd)	
	Robbie Meek (2nd)	
Defensive back	Dan Ullsperger (2nd) Danny Gagner (1st)	
Deletisive back	Jason Hoffschneider (1st)	
	Rory Manke (1st)	
	Ryan Manke (1st)	
	Donovan Alexander (2nd)	
	Michael Greenwood (2nd)	
	Dominique Hawkins (2nd)	
	Criag Riendeau (2nd)	
Punter	Brent Halfmann (1st)	
	Brandon Hellevang (2nd)	
17: 1	1 CC CT (4 1)	

Jeff Glas (1st)

Cameron Peterka (2nd)





UND ATHLETIC HALL OF FAME

The University of North Dakota instituted an athletic Hall of Fame in 1975, with eight individuals being inducted that year. Over the past 35 years, 226 individuals and 29 teams have been inducted.

Following is a list of UND athletic hall of famers who played or coached football for the Sioux.

(* indicates deceased)

1975 Inductees *Edmund W. Boe (BB; FB; Tr 1923-27)	Spring 1981 Inductees *William J. Mjogdalen(FB 1928-31)
*Joseph J. Flanagan (FB; BB; Tr 1895-01)	
*Glenn L. "Red" Jarrett (FB; BB; Tr 1927-30)	Fall 1981 Inductees
Frederick D. "Fritz" Pollard(FB 1936-38)	*Raymond A. Bostrom(FB 1942; 1946-47; H 1946-47)
*Charles A. "Jack" West (AD; FB coach 1925-44)	*Errol D. Mann(FB 1965-66)
40761-1-4	Jerry D. Olson
1976 Inductees (FD 1027 20)	*Harold R. Tait(FB; BB 1932-35)
Evan E. Lips	*Halvor A. Tvedten(FB 1928-29)
*Henry R. "Caesar" Murphy(FB; BB 1913-17)	Coving 1002 Industria
*Steven M. Myhra (FB; Tr 1955-57)	Spring 1982 Inductees *William E. "Dutch" Leidholdt (FB 1932, 34, 36; H 1932-33; Tr
1977 Inductees	1935-37)
Donald J. Augustin (FB; BB 1952-56)	Eugene A. "Gene" Revell (FB 1930-32)
*Fred N. "Nip" Felber(FB; BB; Tr 1929-32)	Lagenerii Gene Neven
*Arthur F. Malo Sr(FB 1930-32)	Fall 1982 Inductees
*Theodore R. Meinhover (FB; BB; Tr 1930-33)	Francis A. "Fran" Breidenbach
David V. Osborn(FB; Tr 1962-64)	Lloyd D. "Boom" Hallada (FB 1948-51; Tr 1951-52;
*W. Lloyde "Boots" Richmond (FB 1929-31)	Box 1949)
Richard R. Ryan (FB; BB; Tr 1951-54)	·
,	Spring 1983 Inductees
Fall 1978 Inductees	*Michael J. Brenkus (FB 1937-39; Tr 1939-40)
*John J. Burma(FB; Tr 1929-31)	J. Gordon Caldis (FB 1939-41; BB 1940; Tr 1941)
*Charles E. Gainor(FB; Box; Tr 1936-38)	
*Stuart MacMillan(FB 1927-29)	July 15, 1983 (Sioux Rendezvous Inductees)
*Grant N. "Bub" Nelson(FB; Tr 1922-24)	Ralph L. Pierce (FB 1931-33; Tr 1932-34)
	*Frank A. Zazula(FB coach 1946-59;
Spring 1979 Inductees	Tr & CC coach 1956-82)
*Walter Dobler(FB 1939-41; Tr 1940-42; BB 1941-42)	Fell (002 by destance
Richard G. Koppenhaver(FB 1950-52; BB 1950-51)	Fall 1983 Inductees
*Curt C. Schave(FB; BB 1928-31; Tr 1929-32)	Roger F. Bonk(FB 1964-66)
Fall 1979 Inductees	Corey A. Colehour(FB 1964-66) *Martin Gainor(FB 1934-36)
*Dudley D. "Dude" Draxton (BB 1942-43, 46-48; FB 1947;	*Irv Kupcinet(FB 1933-34)
Tr 1942, 47)	*David L. "Butch" Lince(FB 1963-65; BB 1963-66;
*Horace W. (Hoss) Johnson (FB 1936-38; BB; Tr 1936-39)	Tr 1964-66)
Ronald J. Kubesh(FB 1952-54)	Ronald C. Thompson (Tr 1952-53; FB 1951)
.,	(, p, (, p)
Spring 1980 Inductees	Summer 1984 Inductees
*Vern L. DuChene (FB 1929-31; BB 1929-32; Tr 1930)	David Fennell(FB 1971-73)
	James E. Jarrett(FB 1957-59)
Fall 1980 Inductees	*Norman E. Leafe(FB, BB 1938-40)
*Loyd M. Amick (FB 1935-37)	*Wallace D. Olson (FB 1940-42, 46)
*Gordon F. "Boomer" Dablow (FB; BB 1930-33)	Alford K. Simpson(FB 1939-41)
Mark B. Foss(FB 1948-50)	
*Donald A. Loepp (FB 1942; 46-47)	Fall 1984 Inductees
	John A. Anderson (FB 1953-54; BB 1952-55)
	*Fritz O. Falgren(FB 1933-35)

2019 MEDIA GUIDE

1985 Inductees	2000 Inductees
James M. LeClair(FB 1970-71)	*Todd Thomas
*Jack D. Mackenroth (FB, Wr 1936-37)	David Williamson(FB 1968-69)
1986 Inductees	2001 Inductees
Dan Martinsen	Norm McGee(Tr 1985, 1987-89; FB 1984, 1986-88) Lawrence "Lawrie" Skolrood(FB 1971-73)
1987 Inductees	
Frank Landy(FB 1970-72)	2002 Inductees
*Nathan Putchat(FB, Wr student co 1936-37)	Ralph Nienas(FB/Tr 1948-51) 1930 Football Team
1988 Inductees	1966 Football Team
Marvin "Whitey" Helling(FB co 1957-67)	
*Jack W. West(FB 1936-38)	2003 Inductees
	Bruce Smith(FB 1967-69, Tr 1970)
1989 Inductees	1928 Football Team
Jay S. Gustafson(FB 1971-73)	1972 Football Team
Ron R. "Magic" Gustafson (FB 1971-74; Tr 1972)	
Donald W. "Jug" Juelke(FB 1947-49)	2004 Inductees
	Dean Witkowski(FB 1987-90)
1990 Inductees	1958 Football Team
Michael J. Deutsch(FB 1970-72)	
William J. Deutsch(FB 1973-76)	2005 Inductees
*Maurice R. Gehrke(FB 1932-34; Box 1934)	Bryan Klipfel(FB 1974-75)
Donald Gulseth(FB 1962-64)	1975 Football Team
*James C. Hester(BB 1965-67; FB 1966)	
Neil E. Reuter(FB 1961-63)	2006 Inductees
	Pat Beaty(FB 1985-88)
1991 Inductees (50.10.15.10)	1964 Football Team
DeWayne "Dewey" King(FB 1945-48)	
Peter V. Porinsh (FB, TR 1962-64, 66)	2007 Inductees (FD 1077 00)
1002 la decata ca	Andy Dahlen(FB 1977-80)
1992 Inductees Devoted D. Miller (FR 1054 55-Tr 1055 56: Reco 1056: RR 1055)	1979 Football Team
Donald D. Miller (FB 1954-55; Tr 1955-56; Base 1956; BB 1955)	2009 Inductees
1993 Inductees	Shannon Burnell
Jerry Jacobs(FB 1962-64)	, ,
Ron Kavadas(FB 1952-55)	1993 FOOLDAII TEATT
NOTI Navaulas(FB 1932-33)	2011 Inductees
1994 Inductees	2001 Football Team
Bill Leifur (BB, FB, Tr 1959-62)	2001 TOOLDAII TEATT
Dill Leliui (DD, 1 D, 11 1939-02)	2012 Inductees
1995 Inductees	Jim Kleinsasser(FB, 1995-98)
Don Stueve (FB, Base 1957-60)	Jiii Neilisassei(i b, 1773-70)
Doi13tacve(1 b, base 1737 00)	2014 Inductees
1996 Inductees	Roger Thomas(FB, HC 1986-98, AD 1999-2005)
Milson Jones(FB 1979-81)	1965 Football Team
1997 Inductees	2016 Inductees
Dale Kasowski(FB 1972-75)	Paul Robson
Bill Predovich	1 dar (1 d, 1900-03)
5(1.b.1700 00)	2017 Inductees
1998 Inductees	Tracy Martin (FB, 1984-86)
Don McLean(FB 1968-70)	,
25(1.0170070)	2018 Inductees
1999 Inductees	Phillip Moore
Paul Muckenhirn(FB 1976-79)	p5512
*Gene Murphy(FB 1960-6	2019 Inductees
	Robert Toftey (FB, 1965-67)



ALPHABETICAL-BY-DECADE LIST OF UND FOOTBALL HALL OF FAMERS

(Year inducted in parentheses)

	_			
189	Os.	an	d 1	900s

*Flanagan, Joseph J. ('75)...... (FB; BB; Tr 1895-01)

1910s

*Murphy, Henry R. (Caesar) ('76) ...(FB; BB 1913-17)

1920s


	J203	
1	928 Football Team ('03)	
*	Boe, Edmund W. ('75)(BB; FB; Tr	1923-27)
*	Jarrett, Glenn L. "Red" ('75) (FB; BB; Tr	1927-30
*	MacMillan, Stuart ('78) (FB	1927-29
*	Nelson, Grant N. "Bub" ('78) (FB; Tr	1922-24)
*	Tvedten, Halvor A. ('81) (FB	1928-29

1930s

1930s
1930 Football Team ('02)
*Amick, Loyd M. ('80) (FB 1935-37)
*Brenkus, Michael J. ('83) (FB 1937-39; Tr 1939-40)
*Burma, John J. ('78)(FB; Tr 1929-31)
*Dablow, Gordon F. "Boomer" ('80) (FB; BB 1930-33)
*DuChene, Vern L. ('80) (FB 1929-31; BB 1929-32;
Tr 1930)
*Falgren, Fritz O. ('84) (FB 1933-35)
*Felber, Fred N. "Nip" ('77) (FB; BB; Tr 1929-32)
*Gainor, Charles E. ('78)(FB; Box; Tr 1936-38)
*Gainor, Martin ('83) (FB 1934-36)
*Gehrke, Maurice R. ('90) (FB 1932-34; Box 1934)
*Johnson, Horace W. "Hoss" ('79) (FB 1936-38; BB;
Tr 1936-39)
*Kupcinet, Irv ('83) (FB 1933-34)
*Leafe, Norman E. ('84) (FB, BB 1938-40)
*Leidholdt, William E. "Dutch" ('82) (FB 1932, 34, 36;
H 1932-33; Tr 1935-37)
*Lips, Evan E. ('76) (FB 1937-39)
*Mackenroth, Jack D. ('85) (FB, Wr 1936-37)
*Malo, Arthur F. Sr. ('77) (FB 1930-32)
*Meinhover, Theodore R. ('77) (FB; BB; Tr 1930-33)
*Mjogdalen, William J. ('81) (FB 1928-31)
Pierce, Ralph L. ('83) (FB 1931-33; Tr 1932-34)
*Pollard, Frederick D. "Fritz" ('75) (FB 1936-38)
*Putchat, Nathan ('87)(FB, Wr student co 1936-37)
*Revell, Eugene A. "Gene" ('82) (FB 1930-32)
*Richmond, W. Lloyde "Boots" ('77) (FB 1929-31)
*Schave, Curt C. ('79) (FB; BB 1928-31; Tr 1929-32)
*Tait, Harold R. ('81)(FB; BB 1932-35)
*West, Charles A. "Jack" ('75) (AD; FB coach 1925-44) *West, Jack W. ('88) (FB 1936-38)

1940s

*Bostrom Raymond A	('81) (FB 1942; 1946-47
bostroin, naymona 7 t.	H 1946-47)
Caldis I Gordon ('83)	ر به ۱۳۶۵ ۲۰ (FB 1939-41; BB 1940)
culais, s. doldoll (05).	Tr 1941)



David "Butch" Lince (1963-65), a tri-athlete (football, baseball, and track) was inducted into the UND Hall of Fame in 1983.

*Dobler, Walter ('79) (FB 1939-41; Tr 1940-42;
BB 1941-42)
*Draxton, Dudley D. "Dude" ('79) (BB 1942-43, 46-48;
FB 1947; Tr 1942, 47)
Foss, Mark B. ('80) (FB 1948-50)
Hallada, Lloyd D. "Boom" ('82)(FB 1948-51;
Tr 1951-52; Box 1949)
Juelke, Donald W. "Jug" ('89) (FB 1947-49)
King, DeWayne "Dewey" ('91) (FB 1945-48)
*Loepp, Donald A. ('80)(FB 1942; 46-47)
*Olson, Wallace D. ('84) (FB 1940-42, 46)
Simpson, Alford K. ('84) (FB 1939-41)

1950s	
1958 Football Team ('04)	
Anderson, John A. ('84) (FB 1953-54; BB	1952-55)
Augustin, Donald J. ('77)(FB; BB	1952-56)
Breidenbach, Francis A. "Fran" ('82) (FB	1950-51)
Jarrett, James E. ('84) (FB	1957-59)
Kavadas, Ron ('93) (FB	1952-55)
Koppenhaver, Richard G. ('79) (FB	1950-52;
BB	1950-51)
Kubesh, Ronald J. ('79) (FB	1952-54)
Miller, Donald D. ('92) (FB 1954-55; Tr	1955-56;
Base 1956;	BB 1955)
*Myhra, Steven M. ('76)(FB; Tr	1955-57)
Nienas, Ralph ('02) (Football/Track	1948-51)
Ryan, Richard R. ('77) (FB; BB; Tr	1951-54)
Stueve, Don ('95)(FB, Base	1957-60)

1964 Football Team ('06)
1965 Football Team ('14)
1966 Football Team ('02)
Bonk, Roger F. ('83) (FB 1964-66)
Colehour, Corey A. ('83) (FB 1964-66)
Gulseth, Donald ('90) (FB 1962-64)
Helling, Marvin "Whitey" ('88) (FB co 1957-67)
*Hester, James C. ('90) (BB 1965-67; FB 1966)
Jacobs, Jerry ('93) (FB 1962-64)
Leifur, Bill ('94) (BB, FB, Tr 1959-62)
*Lince, David L. "Butch" ('83) (FB 1963-65)
BB 1963-66; Tr 1964-66)
Mann, Errol D. ('81) (FB 1965-66)
McLean, Don ('98) (FB 1968-70)
Murphy, Gene ('99)(FB 1960-62)
FB coach 1978-79)
Osborn, David V. ('77)(FB; Tr 1962-64)
Porinsh, Peter V. ('91) (FB, TR 1962-64, 66)
Predovich, Bill ('97) (FB 1966-68)
Robson, Paul ('16) (FB 1960-63)
Reuter, Neil E. ('90) (FB 1961-63)
Smith, Bruce ('03)(FB 1965-67, TR 1970)
Toftey, Robert ('19) (FB 1965-67)
Williamson, David ('00) (FB 1968-69)

1970s

Hallada, Lloyd D. "Boom" ('82)(FB 1948-51; Tr 1951-52; Box 1949) Juelke, Donald W. "Jug" ('89)(FB 1947-49) King, DeWayne "Dewey" ('91)(FB 1945-48) *Loepp, Donald A. ('80)(FB 1942; 46-47) *Olson, Wallace D. ('84)(FB 1940-42, 46) Simpson, Alford K. ('84)(FB 1939-41)	1972 Football Team ('03) 1975 Football Team ('05) 1979 Football Team ('07) Dahlen, Andy ('07) (FB 1977-80) Deutsch, Michael J. ('90) (FB 1970-72) Deutsch, William J. ('90) (FB 1973-76) Fennell, David ('84) (FB 1971-73) Gustafson, Jay S. ('89) (FB 1971-73)
1950s	Gustafson, Ron R. "Magic" ('89)(FB 1971-74;
1958 Football Team ('04) Anderson, John A. ('84) (FB 1953-54; BB 1952-55) Augustin, Donald J. ('77) (FB; BB 1952-56) Breidenbach, Francis A. "Fran" ('82) (FB 1950-51) Jarrett, James E. ('84) (FB 1957-59) Kavadas, Ron ('93) (FB 1952-55) Koppenhaver, Richard G. ('79) (FB 1950-52; BB 1950-51) Kubesh, Ronald J. ('79) (FB 1952-54) Miller, Donald D. ('92) (FB 1954-55; Tr 1955-56; Base 1956; BB 1955)	Tr 1972) Kasowski, Dale ('97) (FB 1972-75) Klipfel , Bryan ('05) (FB 1974-75) Landy, Frank ('87) (FB 1970-72) LeClair, James M. ('85) (FB 1970-71) Martinsen, Dan ('86) (FB 1969-71) Muckenhirn, Paul ('99) (FB 1976-79) Olson, Jerry D. ('81) (FB coach 1968-77) Skolrood, Lawrence "Lawrie" ('01) (FB 1971-73) *Thomas, Todd ('00) (FB 1977-80)
*Myhra, Steven M. ('76)(FB; Tr 1955-57) Nienas, Ralph ('02)(Football/Track 1948-51) Ryan, Richard R. ('77)(FB; BB; Tr 1951-54) Stueve, Don ('95)(FB, Base 1957-60) Thompson, Ronald C. ('83) (Tr 1952-53; FB 1951) *Zazula, Frank A. ('83)(FB coach 1946-59; Tr & CC coach 1956-82)	1980s Beaty, Pat ('06)

Beaty, Pat ('06)	(FB	1985-88)
Jones, Milson ('96)	(FB	1979-81)
Martin, Tracy ('17)	(FB,	1984-86)
McGee, Norm ('01)	(Tr 1985,	1987-89;
	FB 1984,	1986-88)
Witkowski Dean (104)	(FR	1987-90)

1990s

1993 Football Team ('09)	
Burnell, Shannon ('09)	(FB, 1990-93)
Kleinsasser, Jim ('12)	(FB, 1995-98)
Moore, Phillip ('18)	(FB, 1995-98)
Гhomas, Roger ('14)	(FB coach, 1986-98)

2000s

2001 Football Team ('11)

Candidates for the UND Hall of Fame may not be considered for nomination until at least 10 years following his or her final participation in UND athletics.



In November of 1930, the University of North Dakota football team met with President Hoover at the White House. The Sioux finished the season 9-1 and in 2002 were inducted into the UND Hall of Fame.



It is no secret that the student-athletes at the University of North Dakota put their blood, sweat, and tears into each and every contest, but what must not go unnoticed are the long hours that are put forth in order to build a foundation for personal and professional success.

In 1987, Kurt Otto became the first student-athlete named to the CoSIDA Academic All-American team. North Dakota football players have earned 15 national postgraduate scholarships, the first awarded to Paul Franzmeier in 1982. In addition, UND has received 207 (145 NCC, 49 GWC, 13 BSC) academic all-conference nods and five nationally recognized scholar-athlete awards.

At UND, administrators, faculty, and staff provide each studentathlete the means to succeed not only athletically, but academically as well.

1970s

In 1972, **Dale Lian** became the first at UND to be awarded the NCAA Walter Byers Postgraduate Scholarship. A Byers scholar is recognized as an individual who has combined the best elements of mind and body to achieve national distinction for his or her achievements, and who promises to be a future leader in his or her chosen field.

The student-athletes are chosen in recognition of outstanding academic achievement and potential for success in postgraduate study in his or her planned career.

Charlie Bridgeford, Brian Grover, and **Marvin Messner** were awarded North Dakota's first North Central Conference All-Academic honors in 1974. Over the next 10 years, 18 different players were awarded for their efforts in the classroom and **Fred Slone** became UND's first three-time NCC Academic All-Conference team selection.

1980s

In 1982, **Paul Franzmeier**, a two-time NCC Academic All-Conference selection, was awarded UND's first NCAA Postgraduate Scholarship. Three years later, three-time academic all-conference pick **Glen Kucera** joined Franzmeier on the prestigious list.

Kurt Otto made UND history in 1987 when he became the first Fighting Sioux to be named to the GTE Academic All-America first team, an award that is now known as the CoSIDA *ESPN The Magazine* Academic All-America team. A two-time academic all-conference selection ,Otto also became the third UND football player to be awarded an NCAA Postgraduate Scholarship.

The following year, **Matt Gulseth** added to UND's academic success as he was awarded an NCAA Postgraduate Scholarship and was named to the CoSIDA *ESPN The Magazine* Academic All-America first team. He was joined on the first team by **Chuck Clairmont**, and **Rusty Ekness** received a second team nod. It was the first year that multiple players were named to the All-America list.

Through the decade UND received 33 NCC Academic All-Conference accolades, including 11 repeat selections.

1990s

In 1992, **Tim Gelinske** was a first-team academic All-American, received an NCAA Postgraduate Scholarship and was the school's initial National Football Foundation and College Hall of Fame National Scholar-Athlete. That same year, **Mark Ewen** was awarded UND's first Harry S. Truman Postgraduate Scholarship and was named a first-team academic All-American.

Three years later, **Tim Tibesar** pulled off Gelinske's trifecta and in addition, became the first member of the Fighting Sioux to be named a Burger King Scholar-Athlete.

Chris Schrantz was named the school's second Burger King Scholar-Athlete in 1997 in addition to twice being named to the All-NCC Academic team.

Brant Grimes capped his senior season by being named UND's third Burger King Scholar Athlete. He was also named a 1999 National Football Foundation Scholar Athlete and was chosen to the NCC All-Academic, CoSIDA Academic All-District and CoSIDA Academic All-America teams.

2000

Four players (**Ryan Goven**, **Dan Hildebrandt**, **Travis O'Neel**, **Jed Perkerewicz** and **Scott Schultz**) were named to the NCC Academic All-Conference team. With the addition of those four, UND had already received 94 academic all-conference nods.

2001

Following an NCAA Division II national championship, the Fighting Sioux landed a UND record 12 student-athletes on the NCC Academic All-Conference list, including **Mac Schneider** who was named to the CoSIDA Academic All-American first team and was UND's second recipient of the Harry S. Truman Postgraduate Scholarship.

2002

Schneider continued on the path to academic success as he was named to the academic All-America first team and won the prestigious NCAA Walter Byers Postgraduate Scholarship. Teammate **Kelby Klosterman** became UND's fourth NFF and College Hall of Fame National Scholar-Athlete.

2003

Klosterman, a standout quarterback for the Sioux, earned the NCAA Postgraduate Scholarship. Klosterman, an exercise science and physical education major, was an Academic All-NCC selection as a junior and senior. In addition to Klosterman's honors, wide receiver **Jesse Ahlers** was named to the CoSIDA Academic All-America second team.

2004

Digger Anderson, Danny Gagner, Jeff Glas, Ryan Manke, Troy Newhouse, Jake Nordick and David Wisthoff were named academic all-conference and offensive lineman Matt Buisker received a summer research fellowship from the NASA North Dakota Space Grant Consortium.

2004

Seniors **Digger Anderson**, **Danny Gagner** and **Jeff Glas** were named to the CoSIDA *ESPN The Magazine* Academic All-America football team. Glas earned first team honors while Anderson and Gagner were named to the second team. UND was one of three teams to have as many as three student-athletes named to the team.

UND placed a region-high five student-athletes on the 2005 ESPN the Magazine Academic All-District VII College Division team, including first teamers Anderson, Gagner and Glas. Junior fullback **Trent Christensen** and junior defensive back **Michael Greenwood** earned second team honors.

UND also placed a league-high nine student-athletes on the Academic All-NCC squad and a league-high 25 student-athletes on the NCC Commissioner's Honor Roll.

Gagner was also among the seven men's student-athletes named Honor Athletes for the 2005-06 academic year by the NCC. Each conference school selected its top student-athlete on the basis of academic performance, athletic ability and performance and leadership in campus and community activities.

Additionally, freshman receiver Brady Trenbeath was named the



2006 recipient of the University of North Dakota's prestigious Thomas J. Clifford Freshman Award as the student who, during his freshman year, best exemplifies the highest academic standards and demonstrates leadership through participation in university and extra-curricular activities and/or community service.

2006

Senior defensive back **Michael Greenwood**, a biology major, was named the NCC Male Scholar-Athlete of the Year and was named to the CoSIDA *ESPN* the *Magazine* Academic All-America first team, where he was joined by teammate **Weston Dressler**. UND was the only team in Division II with two student-athletes named to the first team.

The Sioux also placed an impressive 29 student-athletes on the 2006 NCC Commissioner's Academic Honor Roll and had five representatives on the Academic All-NCC team.

2007

UND placed a nation's-best three players – senior **Weston Dressler** and juniors **Mitch Braegelmann** and **Rory Manke** – on the *CoSIDA ESPN the Magazine* Academic All-America first team. Dressler and Braegelmann earned first team honors. Dressler was also named a national semifinalist for the prestigious Draddy Trophy, the highest academic honor in NCAA football.

Additionally, UND led the NCC in academic all-conference selections (eight) and NCC Commissioner's Academic Honor Roll selections (22).

2008

A UND-record four student-athletes were named to the 2008 CoSIDA ESPN The Magazine Academic All-America football team. Seniors Mitch Braegelmann and Rory Manke, both repeat selections, were named to the first team while senior Brady Trenbeath and junior Andrew Miller were named to the second team.

In addition, Braeglemann was named one of five Laureates by Tau Beta Pi, the national engineering honor society and, along with fellow senior **Danny Freund**, was named to the 2008 Football Championship Subdivision (FCS) Academic All-Star Team.

Manke was one of 29 recipients of the 2008-09 NCAA Men's Fall Sport Postgraduate Scholarship.

A league-high 16 players received Great West Conference fall allacademic honors and seven seniors gained membership into the 2009 National Football Foundation (NFF) and College Hall of Fame Hampshire Honor Society.

2009

Seniors **Brandon Hellevang** and **Andrew Miller** were named to the Football Championship Subdivision Athletics Directors Association Academic (FCS ADA) All-Star team. Miller went on to receive one of two FCS ADA postgraduate scholarships and was also awarded the NCAA Postgraduate Scholarship. Miller's accomplishments were also recognized by the atheltics department staff and coaches as he was named UND's 2009-10 Male Scholar-Athlete of the Year. Hellevang was also named UND's 15th CoSIDA *ESPN The Magazine* Academic All-American first team member. Fellow senior **Nick Nolte** earned second team honors.

Hellevang, Miller, and Nolte were joined on the CoSIDA ESPN The Magazine Academic All-District first team by junior **Ty Boyle**. Seniors **Marcus Tibesar** and **Link Gottbeheat** were second team selections. Boyle also earned membership into UND's chapter of Phi Beta Kappa, one of the nation's oldest and most widely known academic honor societies. To close out the year, 12 players were named to the Great West Conference Fall All-Academic team and eight players were

named to the National Football Foundation (NFF) and College Hall of Fame Hampshire Honor Society.

2010

Boyle continued his success in the classroom during his final season at UND, earning a spot on the FCS ADA Academic All-Star Team as well as election into the NFF and College Hall of Fame Hampshire Honor Society. He was joined in the latter by teammates **Ryan Dressler**, **Curtis Dublanko**, **Paul German** and **Ryan Kasowski**.

Boyle, Dublanko and German also earned All-Great West academic honors and were joined in that distinction with seven other teammates.

2011

Junior **Emmett Lynch** collected *CoSIDA Capital One* Academic All-District honors and senior **Catlin Solum** earned a spot on the NFF and College Hall of Fame Hampshire Honor Society. Solum and Lynch were also two of 11 football players to earn GWC All-Academic honors.

2012

Senior **Brett Cameron** earned an NCAA Postgraduate Scholarship for his excellence both on the field and in the classroom. Cameron was also one of four UND players to earn a spot on the NFF and College Hall of Fame Hampshire Honor Society, joining **Ross Brenneman, Emmett Lynch** and **Seth Wisthoff.** That quartet was also among the 14 UND players named to the Big Sky All-Academic team in the program's first season in the league.

2013

For the second straight year, North Dakota had four representatives named to the NFF and College Hall of Fame Hampshire Honor Society. That quartet was made up of offensive lineman **Jake Hoerchner**, running back **Jake Miller**, placekicker **Zeb Miller** and linebacker **Brian Otto.** Hoerchner, Otto and Zeb Miller were also among eight players named to the All-Big Sky Academic Team.

2014

The football team broke a Division I program record by having 16 players named to the All-Big Sky Academic Team. Seniors **Baylee Carr** and **Ben Henson** were among those honored and both were also named to the NFF and College Hall of Fame Hampshire Honor Society.

2015

For the second-straight year, the football program broke a DI record by having 18 players named to the All-Big Sky Academic team. Senior **Will Ratelle** also landed on the NFF and College Hall of Fame Hampshire Honor Society and FCS ADA Academic All-Star Team. Ratelle was joined in the society by teammates **William James** and **Kyle Woodsmall.** Junior **Brian Labat** was also named to the FCS ADA Academic All-Star Team.

2016

Head coach **Bubba Schweigert's** team won a Big Sky Championship on the field in 2016, but his squad also continued its success in the classroom. For the third-straight year, the football program broke a DI record by having 19 players named to the All-Big Sky Academic Team. Senior **Brian Labat** collected CoSIDA All-District 6 Team honors and was one of four senior named to the NFF and College Hall of Fame Hampshire Honor Society. He was joined by **Dylan Bakker, Luke Mathewson and Joe Mollberg.**

2017

Despite a tough season on the field, **Bubba Schweigert's** team was honored off the field with 18 players on the All-Big Sky Academic Team, just one shy of the mark in 2016. UND placed seven on the NFF and College Football Hall of Fame Hampshire Honor Soceity.





COSIDA ESPN THE MAGAZINE ACADEMIC ALL-AMERICANS

1987 Kurt Otto, QB (1st Team) Matt Gulseth, DB (1st Team) 1988 Chuck Clairmont, OL (1st Team) Rusty Ekness, TE (2nd Team) Mark Ewen, LB (1st Team) 1992 Tim Gelinske, WR (1st Team) 1996 Tim Tibesar, LB (1st Team) 1998 Marcus McKenzie, OL (2nd Team) 1999 Brant Grimes, DB (2nd Team) Mac Schneider, OL (2nd Team) 2001 2002 Mac Schneider, OL (1st Team) 2003 Jesse Ahlers, WR (2nd Team) 2005 Jeff Glas, K (1st Team) Digger Anderson, LB (2nd Team) Danny Gagner, DB (2nd Team) Weston Dressler, WR (1st Team) 2006 Michael Greenwood, DB (1st Team) Mitch Braegelmann, OL (1st Team) 2007 Weston Dressler, WR (1st Team) Rory Manke, DB (2nd Team)

Mitch Braegelmann, OL (1st Team)

Rory Manke, S (1st Team)

Nick Nolte, DE (2nd Team)

Andrew Miller, ILB (2nd Team)

Brady Trenbeath, WR (2nd Team)

Brandon Hellevang, K (1st Team)

Nick Nolte

CoSIDA ESPN

The Magazine

All-American

(second team)

Academic

National

Football

Foundation

and College

Hall of Fame

Honor Society

Hampshire

2009



Brandon Hellevana

2009

2008

- CoSIDA ESPN
 The Magazine
 Academic All American (first
 team)
- National Football Foundation and College Hall of Fame Hampshire Honor Society
- FCS ADA Academic All-Star team



NCAA POSTGRADUATE SCHOLARSHIPS

1981 Paul Franzmeier, LB 1984 Glen Kucera, TE 1987 Kurt Otto, OB 1988 Matt Gulseth, DB 1992 Tim Gelinske, WR Tim Tibesar, LB 1996 1996 Tom Langer, RB Kelby Klosterman, QB 2003 Michael Greenwood, DB 2007 2008 Rory Manke, S Andrew Miller, LB 2009

Brett Cameron, P

WOODY HAYES NATIONAL SCHOLAR-ATHLETE AWARD

1992 Tim Gelinske

2012

HARRY S. TRUMAN POSTGRADUATE SCHOLARSHIP AWARD

1992 Mark Ewen2001 Mac Schneider

NCAA WALTER BYERS POSTGRADUATE SCHOLARSHIP

1979 Dale Lian2002 Mac Schneider

NCC

MALE SCHOLAR ATHLETE OF THE YEAR

1992-93 Tim Gelinske1995-96 Tim Tibesar2002-03 Kelby Klosterman2006-07 Michael Greenwood

GREAT WEST MALE SCHOLAR ATHLETE OF THE YEAR

2010 Brandon Hellevang, PK

GREAT WEST STUDENT-ATHLETE ADVISORY COMMITTEE SPORTSMANSHIP AWARD

2011 Nick Long, TE

AFCA ALL-STATE GOOD WORKS TEAM

2011 Justin Bellotti, DB2015 Dayo Idowu, LB



NATIONAL FOOTBALL FOUNDATION AND COLLEGE HALL OF FAME NATIONAL SCHOLAR-ATHLETE

1992 Tim Gelinske1996 Tim Tibesar1999 Brant Grimes2002 Kelby Klosterman

NATIONAL FOOTBALL FOUNDATION AND COLLEGE HALL OF FAME HAMPSHIRE HONOR SOCIETY

2008 Mitch Braegelmann, OL Danny Freund, QB Rory Manke, S Erik Moe, OL Drake Otto, CB Brady Trenbeath, WR Brian Troen, OL Link Gottbeheat, DL 2009 Tyson Heiser, DB Brandon Hellevang, K/P Clayton Leith, LB Andrew Miller, LB Nick Nolte, DL Jeff Tescher, LB Marcus Tibesar, FB 2010 Ty Boyle, DL Ryan Dressler, WR

Ryan Dressler, WR Curtis Dublanko, LB Paul German, LB Ryan Kasowski, LB 2011 Catlin Solum, FB

2012 Ross Brenneman, DL Brett Cameron, P Emmett Lynch, OL Seth Wisthoff, TE

2013 Jake Hoerchner, OL Jake Miller, RB Zeb Miller, PK Brian Otto, LB

2014 Baylee Carr, DB Ben Henson, OL

2015 William James, DB Will Ratelle, LB Kyle Woodsmall, DL

2016 Dylan Bakker, LB Brian Labat, LB Luke Mathewson, TE Joe Mollberg, TE

2017 Stetson Carr, WR
Mathew Cox, OL
Jake Disterhaupt, LB
Austin Dussold, P
Chuck Flowers, DB
Jacob Holmen, LS
Reid Taubenheim, PK

2018 Tanner Palmborg, LB



FCS ADA ACADEMIC ALL-STAR TEAM

2008 Mitch Braegelmann, OL Danny Freund, QB
 2009 Brandon Hellevang, K/P Andrew Miller, LB
 2010 Ty Boyle, DL
 2015 Brian Labat, LB Will Ratelle, LB

FCS ADA POSTGRADUATE SCHOLARSHIP

2009 Andrew Miller, LB





ACADEMIC ALL-CONFERENCE 1974 Charlie Bridgeford, DL Brian Grover, RB Marvin Messner, DL 1975 Brian Grover, RB Bryan Klipfel, OL Fred Slone, DB 1976 Dale Lian, DL Lowell Schweigert, QB Fred Slone, DB Steve Smit, DB 1977 Paul Davis, OL Brad Gador, DB Tom Gallogly, DB Fred Slone, DB Pat Wacker, WR Paul Franzmeier, DL Jim Gibson, RB Mike Johnson, LB Doug Moen, OL Gary Pietroszewski, RB Todd Thomas, OL Andy Dahlen, LB 1980 Paul Franzmeier, DL Doug Moen, OL Todd Thomas, OL Paul Franzmeier, DL 1981 John McGurran, OL Glen Kucera, WR 1982 John McGurran, OL 1983 Jim Hatterman, OL Glen Kucera, WR Tony Mazzu, RB Tim Tinius, DL Mark Turgeon, DL 1984 Dale Greenlees, LB Doug Johnson, DB Glen Kucera, WR Jim Hatterman, OL Paul Holmquist, DL John Ulmer, DL 1985 Dale Greenlees, LB Paul Holmquist, DL Doug Johnson, DB Kurt Otto, QB Scott Robson, OL Lee Topic, DL 1986 Rusty Ekness, WR Chuck Clairmont, OL 1987 Tom DeMars, RB Rusty Ekness, WR Kurt Otto, QB Chuck Clairmont, OL 1988 Rusty Ekness, WR 1989 Lee Labine, DB 1990 Rod Borowicz, DL Mark Ewen, LB Tim Gelinske, WR Bill Riviere, C Cory Solberg, K Mark Ewen, LB Tim Gelinske, WR 1991 Bill Riviere, C 1992 Brent Denoma, OL Mark Ewen, LB Tim Gelinske, WR Pat Murtha, LB Darcey Dahlem, K 1993 Brian Hamlin, LB Aaron Schramm, OL Erik Swenson, OL Tim Tibesar, LB 1994 Tim Tibesar, LB 1995 Tim Tibesar, LB 1996 Vyrn Muir, DB Tim Prinsen, OL Chris Schrantz, DB Tim Tibesar, LB

Brant Grimes, DB Kevin Klancher, QB Marcus McKenzie, OL

Chris Schrantz, DB 1998 Wes Atkinson, LB Brant Grimes, DB Greg Lotysz, OL Marcus McKenzie, OL 1999 Wes Atkinson, LB Brant Grimes, DB Glen Matthews, DL Tony Stein, QB 2000 Ryan Goven, LB Dan Hildebrandt, P Travis O'Neel, LB Jed Perkerewicz, RB Scott Schultz, DL 2001 Mike Bryant, OL Dave Butler, OL Adam Dehnicke, LB Eric Halverson, DL Kelby Klosterman, QB Josh Kotelnicki, LB Travis O'Neel, LB Mike O'Neil, DB Jed Perkerewicz, RB Luke Schleusner, WR Mac Schneider, OL Dustin Thornburg, DB Jesse Ahlers, WR Eric Halverson, DL 2002 Tom Irvin, LB Kelby Klosterman, QB Mac Schneider, OL Dustin Thorburg, DL 2003 Jesse Ahlers, WR Digger Anderson, LB Ryan Grant, OL Jeff Momerak, DL Digger Anderson, LB 2004 Danny Gagner, DB Jeff Glas, K Ryan Manke, DB Troy Newhouse, DL Jaké Nordick, LB David Wisthoff, FB 2005 Digger Anderson, LB Chris Belmore, QB Matt Buisker, OL Tyler Dahlen, LB Weston Dressler, WR Danny Gagner, DB Jeff Gĺas, K Will Kusler, OL Tyler Storhaug, OL 2006 Mitch Braegelmann, OL Trent Christensen, FB Weston Dressler, WR Michael Greenwood, DB Reed Manke, QB 2007 Donovan Alexander, DB Mitch Braegelmann, OL Weston Dressler, WR Danny Freund, QB Rory Manke, DB Andrew Miller, LB Jeff Tescher, LB Brady Trenbeath, WR

* Through the 2007 season, North Dakota was a member of the North Central Conference. Prior to the 2008 season, UND transitioned to the Division Ilevel and joined the Great West Conference. After four seasons in the GWC, the Fighting Hawks joined the Big Sky Conference in 2012.



2008

2009

2010

2011

Ty Boyle, DL Mitch Braegelmann, OL Curtis Dublanko, FB Danny Freund, QB Paul German, ILB Tyson Giles, OLB Link Gottbeheat, DL Brandon Hellevang, K/P Rory Manke, S Andrew Miller, ILB Erik Moe, OL Drake Otto, CB Jeff Tescher, OLB Marcus Tibesar, FB Brady Trenbeath, WR Brian Troen, OL Ty Boyle, DL Ćurtiś Dublanko, LB Paul German, LB Link Gottbeheat, DL Tyson Heiser, DB Brandon Hellevang, P/K Clayton Leith, LB Andrew Miller, LB Nick Nolte, DL Catlin Solum, RB Jeff Tescher, LB Marcus Tibesar, RB Spencer Bickel, RB Ty Boyle, DL Ross Brenneman, DL Brett Cameron, P Curtis Dublanko, LB Paul German, LB Emmett Lynch, OL Ethan Magstadt, RB Catlin Solum, RB Seth Wisthoff, TE Spencer Bickel, RB Ross Brenneman, DL Brett Cameron, P Spencer Cummings, DL Taylor Grant, TE Emmett Lynch, OL Ethan Magstadt, FB Jake Miller, RB Brian Otto, LB Catlin Solum, FB Seth Wisthoff, TE



2012 Ross Brenneman, DL
Brett Cameron, P
Baylee Carr, DB
Spencer Cummings, DL
Taylor Grant, LS
Jon Heimler, WR
Jake Hoerchner, OL
Emmett Lynch, OL
Ethan Magstadt, OL
Jake Miller, RB
Brian Otto, LB
Will Ratelle, LB
Seth Wisthoff, TE
Casey Young, WR

2013 Baylee Carr, DB Devin Coyle, DB Jake Hoerchner, OL William James, DB Luke Mathewson, TE Zeb Miller, PK Joe Mollberg, QB Brian Otto, LB 2014 Connor Bolduc, P Baylee Carr, DB Aléc Carrothers, DL Mat Cox, OL Brandon Dranka, DL Ben Henson, OL Jacob Holmen, LS William James, DB Brian Labat, LB Luke Mathewson, TE Joe Mollberg, QB Kyle Norberg, RB Connor O'Brien, LB Dillon Olson, DB Brandon Walker, WR Kyle Woodsmall, DL 2015 Dylan Bakker, LB Alec Carrothers, DL Mat Cox, OL Luke Fielder, TE Jacob Francis, TE Jacob Holmen, LS William James, DB Brian Labat, LB Luke Mathewson, TE Kyle Norberg, RB Connor O'Brien, LB Dillon Olson, DB Tanner Palmborg, DB Will Ratelle, LB Luke Stanley, WR Keaton Studsrud, QB Reid Taubenheim, PK Kyle Woodsmall, DL 2016 Dylan Bakker, LB Stetson Carr, WR Alec Carrothers, DL Jake Disterhaupt, LB Austin Dussold, P Luke Fielder, TE Evan Holm, DB Jacob Holmen, LS Brian Labat, LB Luke Mathewson, TE Joe Mollberg, TE Kyle Norberg, FB Connor O'Brien, LB Tanner Palmborg, DB Donnell Rodgers, LB Luke Stanley, WR Keaton Studsrud, QB Reid Taubenheim, PK Noah Wanzek, WR Logan Alm, TE Jordan Canady, DB 2017

Stetson Carr, WR Mat Cox, OL Jake Disterhaupt, LB Austin Dussold, P Luke Fielder, TE Chuck Flowers, DB Jacob Holmen, LS Noah Mortel, OL Oscar Nevermann, LB Tanner Palmborg, LB Hunter Pinke, TE Jake Rastas, LB Andre Steiger, LB Reid Taubenheim, PK Travis Toivonen, WR Noah Wanzek, WR





Verna & Loyd Amick

Loyd & Verna Amick Athletic Scholarship

This scholarship is awarded to an individual who displays high character with solid academics and is a North Dakota native. Loyd was a UND letterwinner guard for three years: 1935, 1936 and 1937. He played with other UND greats such as Fritz Pollard and Jack Mackenroth. Together, they fueled the Fighting Sioux to conference championships two of Amicks' three varsity seasons. Amick was named to All NCC team in 36 & 37 and received honorable mention in 35. Loyd was also the team captain his senior year.

2017 Noah Wanzek (So., WR)

2015 Luke Mathewson (Jr., TE)

2013 Jake Miller (Sr., RB)

2012 Seth Wisthoff (Sr., TE)

2011 Mitch Kudrna (Sr., DB)

2010 Jake Landry (Sr., QB)

2009 Zach Keller (Sr., OL)

2008 Kyle Bondy (Jr., OL)

2007 Nathan Johnston (Sr., OL)

2006 Thomas Loegering (Sr., WR)

2005 Tyler Dahlen (Sr., LB)

2004 Andy Hendrickson (Sr., C)


2003 Lee Smith (Sr., DE)



John W. Behl

John W. Behl Place Kicker Scholarship Endowment

This endowment is given annually to one or more place kickers on the Fighting Sioux football team. It was established by John W. Behl in 2006 in order to support scholarships for place kickers. Behl was a letterwinning kicker in 1953 and 1954. He graduated from UND in 1956 with a bachelor's degree in mechanical engineering.



Henry Robb Berthiaume

Robb Berthiaume Memorial Scholarship

This scholarship is presented annually to the defensive back that has demonstrated a high level of achievement on the field and in the classroom. Robb Berthiaume's caring nature, intellectual prowess and passionate enthusiasm for sports were the hallmarks of this young University of North Dakota football player. A starter at corner as a sophomore, Robb was an integral part of the 1994 conference and Midwest Region championship team. In addition to his on-field achievements, Robb excelled in the classroom. A member of the UND Honors program, Robb was a marketing and pre-law major who had a grade point average above a 3.0. But it was his smile and personality that Robb was best known for. His ever-friendly and enthusiastic attitude made him a joy to be around. Robb's promising life was tragically cut short in the fall of 1995. The Robb Berthiaume Memorial Scholarship has been established to honor Robb and the ideals he stood for.

2018 Donnell Rodgers (Jr., LB)

2015 Jawon Johnson (Jr., LB)

2014 Kyle Woodsmall (Jr., DL)

2013 Rumeal Harris (So., DB)

2012 Baylee Carr (So., DB)

2011 Dominique Hawkins (Sr., DB)

2010 Kris Ankenbauer (Sr., DB)2009 Tyson Heiser (Sr., DB)

2008 Drake Otto (Sr., CB)

2007 Donovan Alexander (Sr., CB)

2006 Tom DeSautel (Sr., S)

2005 Danny Gagner (Sr., DB)

2004 Ryan Manke (Sr., DB)

2003 Ryan Manke (Jr., DB)

2002 Danny Gagner (Fr., DB)





Corey Colehour



Dick Kampa

Corey Colehour & Dick Kampa Quarterback Scholarship

This scholarship is awarded to a current Fighting Sioux quarterback who shows the team work and determination exemplified by Corey and Dick during UND's run towards an North Central Conference title and a victory in the Pecan Bowl against Parson's College in 1966. The scholarship was created in order to give today's quarterbacks a chance at greatness on the field and in their education.

2018 Andrew Zimmerman (Sr.)2017 Andrew Zimmerman (Jr.)

2016 Andrew Zimmerman (So.)

2015 Joe Mollberg (Jr.)

2014 Joe Mollberg (So.)

2013 Joe Mollberg (RFr.)

2010 Jake Landry (Sr.)

2009 Jake Landry (Jr.)

2008 Jake Landry (So.)



Fritz Falgren

Fritz Falgren Memorial Scholarship

This scholarship is awarded to an individual who displays high character with solid academics and is either a North Dakota or Minnesota resident. Fritz Falgren was a letter-winner of the UND football team from 1933 through 1935. Fritz was an all-conference end in 1934 and 1935 and served as team captain in 1935.

2017 Nathan Nguon (So., OL) 2016 Nathan Nguon (RFr., OL) Donnell Rodgers (Fr., LB) 2013 Darren Peterson (Jr., OL) Seth Nichols (Sr., TE) 2012 Seth Wisthoff (Jr., TE) Ryan Kasowski (Sr., LB) 2010 2009 Noah Dombrovski (Sr., TE) 2008 Jeff Richter (Sr., DL) 2007 Brett Bauer (Sr., OL) 2006 John Bronson (Sr., OL) 2005 Will Kusler (Jr., OL) 2004 Troy Newhouse (Sr., DE)

Brian Dokken (Sr., OL)




Mark Foss

Mark and Peggy Foss Endowment

Mark Foss was a UND football letterwinner in 1948, 1949, and 1950 and was a North Central Conference selection in 1948 and 1950. He was also on the basketball and track teams for one year and was a student member of the Athletic Board of Control. He studied civil engineering and earned a bachelor's degree in 1951 and a master's degree in 1955. The Mark and Peggy Endowment was established in 1995 and in 2007 was amended to support football scholarships. It will be awarded for the first time in 2010.

2018 Nate Ketteringham (Jr., QB)
2017 Tank Harris (Jr., DT)
2016 Tank Harris (So., DT)
2015 Will Ratelle (Sr., LB)
2014 Will Ratelle (Jr., LB)
2013 Will Ratelle (So., LB)

2010 Emmett Lynch (Jr., OL)



Dale Greenless

Dale Greenlees Memorial Scholarship

The recipient of this scholarship

must be of high character and a strong contributor to the North Dakota football team. In 1982, Dale began his UND football career. He majored in computer science with an emphasis in mathematics. He was a walk-on who wanted to play for the love of the game. On the football team, he quickly became respected by his teammates for his hard work and perseverance and was known for his speed and strength. In 1985, Dale was named to the North Central Conference All Academic Team and received All-NCC honorable mention recognition. Dale began his professional career as an information systems specialist for Altru Health Systems in Grand Forks. He became a leader in his department for 10 years, guiding United Hospital through new technologies. In 1996, Dale accepted a position with Northwest Airlines and quickly received the reputation as a computer genius for solving problems that were previously unsolvable. He is credited for the design of a computer program that helped make air traffic control considerably safer. In honor and recognition of all that Dale Greenlees accomplished in his lifetime, athletically, academically, and professionally, family and friends established the Dale Greenlees Football Scholarship Endowment.

2018 Brock Boltmann (R-Fr., QB) Oscar Nevermann (Sr., LB) 2016 Deion Harris (Jr., DB) 2015 Deion Harris (So., DB) 2013 Ryan Cain (So., DB) Alex Hickel (Jr., LB) 2011 Jay Nelson (Jr., DL) Ryan Dressler (Sr., WR) 2010 2009 Clayton Leith (Sr., OLB) 2008 Ryan Konrath (Jr., WR) 2006 Trent Christensen (Sr., FB) 2005 Tyler Storhaug (Sr., OL) 2004 Jake Nordick (Sr., FB) Willis Stattelman (Sr., WR) 2003 2002 Josh Christofferson (Sr., LB)






John Jarrett

John & Marcia Jarrett Athletic Scholarship

Allocations from this endowment shall be used to provide scholarships to qualified student athletes on the UND football team. John Jarrett, son of Glenn "Red" Jarrett, played football at UND from 1958 to 1961. John was a member of the 1958 NCC championship team. Upon graduation from UND, John enrolled in med school and specialized in plastic surgery. After years of practice and research, John invented and perfected what is now a standard method for reconstructive breast surgery. John's accomplishments led to him to be recognized nationally and internationally in the medical field.

- 2018 Hunter Pinke (So., TE)
- 2017 James Johanneson (So., RB)
- 2016 James Johanneson (RSo., RB)
- 2015 Jacob Francis (RFr., TE)
- 2014 William James (Jr., DB)
- 2013 E.J. Welch (Sr., DL)
- 2012 Jon Heimler (Sr., WR)
- 2011 Jon Heimler (Jr., WR)
- 2010 Paul German (Sr., LB)
- Andrew Miller (Sr., ILB) 2009 2008 Andrew Miller (Jr., ILB)
- 2007 Andrew Sorbo (Sr., FB)
- 2006 Michael Greenwood (Sr., S)
- Brook Maier (Sr., LB)
- 2004 Tony Hermes (Sr., LB)
- 2003 Jim Miller (Sr., RB)



Dan Martinsen (left) and Jerry Kremeier (right) are pictured with former UND head coach Jerry Olson (center).

Dan Martinsen-Terry Kremeier Endowment

The Dan Martinsen and Terry Kremeier Football Scholarship has been established within the University of North Dakota Foundation to recognize the positive athletic and academic experience Dan and Terry enjoyed while they were student-athletes at UND and the value that experience brought to their lives. Dan and Terry have requested that the recipients of this scholarship be members of the UND football team who have been recognized by their fellow teammates for their outstanding academic and leadership achievements by being selected as captains of the team. Contributions to the Dan Martinsen and Terry Kremeier Football Scholarship Endowment can be made through the UND Foundation.

- Nathan Nguon (So., OL)
- 2017 Cole Reyes (Sr., DB)
- 2016 Cole Reves (Jr., DB)
- 2015 Alex Reed (Jr., WR)
- Brandon Anderson (Jr., OL) Dwayne Pecosky (Sr., FB)
- 2013 Garrison Goodman (Sr., LB) Blair Townsend (Sr., WR)
- 2012 Ross Brenneman (Sr., DL) Ian McGurran (Sr., OL)
- Garrison Goodman (Jr., LB) Blair Townsend (Jr., WR)
- 2011 Dan Hendrickson (Sr., LB) Catlin Solum (Sr., RB) Ross Brenneman (Jr., DL) lan McGurran (Jr., OL)
- 2010 Dan Hendrickson (Jr., LB) Ryan Kasowski (Sr., LB) Jake Landry (Sr., QB) Joel Schwenzfeier (Sr., DB) Catlin Solum (Jr. RB)
- Andrew Miller (Sr., LB) Marcus Tibesar (Sr., FB) Jake Landry (Jr., QB) Ryan Kasowski (Jr., LB)
- 2008 Danny Freund (Sr., QB) Rory Manke (Sr., S) Mitch Braegelmann (Sr., OL)

- Brady Trenbeath (Sr., WR) Mitch Braegelmann (Jr., OL) Weston Dressler (Sr., WR) Danny Freund (Jr., QB)
- Robbie Meek (Sr., LB) 2006 Trent Christensen (Sr., FB) Weston Dressler (Jr., WR) Reed Manke (Sr., QB) Dan Ullsperger (Sr., LB) Adam Wolff (Sr., DL)
- Digger Anderson (Sr., LB) Danny Gagner (Sr., DB) Chris Kuper (Sr., OL) Jason Peterson (Sr., DL) Jeff Glas (Sr., K)
- 2004 Digger Anderson (Jr., LB) Danny Gagner (Jr., DB) Ryan Manke (Sr., CB) David Wisthoff (Jr., FB)
- Tom Irvin (Sr., LB) David Wisthoff (So., FB) Adam Stratton (Sr., S) John Bowenkamp (Jr., QB)



Gene Murphy

Eugene "Gene" Murphy **Football Endowment**

If there is a story told about UND football in the 60s and 70s, chances are Eugene "Gene" Murphy is a part of it. "Murph" was a three-year letterwinner (1960, 1961, and 1962) and team captain in 1962 before starting his coaching career at UND. An assistant coach from 1963-77, he took over as head coach for Jerry Olson in 1978. His head coaching career with the Fighting Sioux only lasted two season, but he won 15 games in his short tenure. His coaching numbers do not come close to telling the whole story as coach Murphy had a huge impact on Fighting Sioux football and at Cal State Fullerton, where he continued his coaching career. "I've worked for John Robinson and Mike Holmgren. They're household names," former NFL head coach and onetime assistant for Murphy Steve Mariucci once said. "I will tell you, I learned more from Gene Murphy about coaching and how to be a head coach than both of those men put together." The Eugene "Gene" Murphy Endowment has been established by former UND players and coaches from the 1960s and 70s for football scholarships.

- 2018 Noah Wanzek (Jr., WR)
- 2017 De'mun Mercer (Sr., WR)
- 2016 De'mun Mercer (Jr., WR)
- 2015 Charles Flowers (So., DB)
- 2014 Charles Flowers (RFr., DB) 2013 Blair Townsend (Sr., WR)
- 2010 Dan Hendrickson (Jr., LB)
- 2009 Joel Schwenzfeier (Jr., DB)





William Lloyd "Boots" Richmond, Sr.

William Lloyde "Boots" Richmond Sr. Athletic Scholarship

In 1929, William "Boots" Richmond hitchhiked to Grand Forks from Watertown, S.D., to enroll at UND. He received his nickname from the Grand Forks Herald because of his abilities as a punter and kicker. Boots was a member of the NCC conference championship teams of 1929, 1930 and 1931 and earned all-conference honors all three seasons. In 1931, he received the Most Valuable Player in the NCC and led the nation in scoring. In 1971, Boots was inducted into the UND Athletic Hall of Fame.

2017 Brady Oliveira (Jr., RB) 2016 Brady Oliveira (So., RB) 2015 Kyle Norberg (So., RB) 2013 Tyrhe Ivery (Jr., WR) 2012 Brett Cameron (Sr., P) 2011 Zeb Miller (So., K) 2010 Brett Cameron (So., P) 2009 Brandon Hellevang (Sr., K) 2008 Brandon Hellevang (Jr., K) Brent Halfmann (Sr., P) 2007 2006 Chris Belmore (Sr., QB) 2005 Brent Halfmann (Sr., P) 2004 Matt Buisker (Jr., OL) 2003 Jesse Ahlers (Sr., WR)




Dewey Sundby

Dewey Sundby Memorial Scholarship

The scholarship is awarded to a defensive lineman who has demonstrated excellence in the classroom and on the field. A native of Columbus, N.D., Dewayne "Dewey" Sundby was an assistant coach at the University of North Dakota from 1959 to 1965. Prior to his time at UND, Dewey had several head coaching experiences in Minnesota high school football, and he developed the reputation of having excellent athletic teams as well as outstanding studentathletes. During his time at UND, the Fighting Sioux compiled a 31-19-2 record and won the North Central Conference title in 1964. A certified flight instructor, Dewey left coaching in the spring of 1965 to begin a successful career as a commercial airline pilot with United Airlines. Those who played for Dewey at UND remember his devotion to the game and to the players. His spirit and enthusiasm towards athletics and positively influence on student-athletes will always be remembered. The Dewayne "Dewey" Sundby Athletic Endowment has been established anonymously by a former UND football player.

2017 Drew Greely (Sr., DL) 2016 Drew Greely (Jr., DL) 2015 Mat Cox (So., OL) 2014 Alec Carrothers (Jr., DL) 2013 Spencer Cummings (Sr., DL) 2012 Devin Benjamin (Sr., DL) Broc Bellmore (Sr., DL) 2011 2010 Ty Boyle (Sr., DL) 2009 Nick Nolte (Sr., DE) 2008 Ward DeMontigny (Sr., DE) 2007 Ward DeMontigny (Jr., DE) 2006 Jared Enger (Sr., DL) 2005 Ross Brennan (Sr., DL) 2004 Shane Duchscher (Jr., DL) 2003 Jeff Momerak (Sr., DE)

2002 Eric Halverson (Sr., DL)





Todd Thomas (left) and Jay Hilbert (right)

Todd Thomas Memorial Endowment/HOG Fund


The Todd Thomas Memorial Endowment/HOG Fund was established by the UND Foundation to honor Todd, who passed away in 2000 at the age of 40, and to keep his legacy of excellence alive. Originally set up as a memorial scholarship in 2000, the award was modified in 2003 as a way to support the priority needs of the UND offensive line (the "Hogs"). Each year's support gift is chosen by the award winner, the UND offensive linemen and offensive line coach. In support of this endowment, former Sioux lineman Jay Hilbert (1977-82) has helped form a HOG Executive Committee with more than 20 members to help in enhancing this endowment. Todd Thomas left his mark at UND as an outstanding athlete and an excellent student. Todd was an all-conference offensive tackle and graduated with cum laude honors in chemical engineering. Todd was drafted in the fifth round of the 1981 NFL draft by the Kansas City Chiefs. After playing four years in the NFL and the USFL, Todd fell back on his engineering degree. Todd eventually became the holder of seven patents and was considered a worldwide expert in underbalanced drilling techniques, which helped revolutionize underground oil and gas recovery.

2012 Emmett Lynch (Sr., OL)
2011 Brandon Quesenberry (Sr., OL)
2010 Emmett Lynch (So., OL)
2009 Kyle Bondy (Sr., OL)
2008 Mitch Braegelmann (Sr., OL)
2007 Mitch Braegelmann (Jr., OL)
2006 Mitch Braegelmann (So., OL)

2005 Chris Kuper (Sr., OL)2004 Barry Smith (Sr., OL)2003 Ben Olson (Sr., OL)

2002 Ben Olson (Jr., OL)





David Williamson

David Williamson "Little Big Man" Scholarship

David and Gay Williamson have remained close to their alma mater during their many relocations, travels and busy family schedules. The Little Big Man Football Scholarship Endowment was established to give back to the team that meant so much to David and to recognize a player whose determination and attitude, not size, gave him a large presence on the team. David was the "little guy with the big heart who played BIG." This scholarship honors others with that tremendous characteristic. Contributions to this endowment may be made through the UND Foundation.

- 2018 John Santiago (Sr., RB) 2017 John Santiago (Jr., RB)
- 2016 John Santiago (So., RB)
- 2014 Jer Garman (Sr., RB)
- 2013 Greg Hardin (Sr., WR) 2012 Mitch Sutton (Sr., RB)
- 2011 Catlin Solum (Sr., RB)
- 2010 Catlin Solum (Jr., RB)
- 2009 Jeff Tescher (Sr., OLB)
- 2008 Tyson Giles (Sr., OLB)
- 2007 Tyson Giles (Jr., OLB)
- 2006 Reed Manke (Sr., QB) 2005 Weston Dressler (Sr., WR)
- 2004 Brandon Strouth (So., RB)

1972 Football Team Scholarship

First Scholarship was awarded in 2005

This scholarship was established in 2004 by the 1972 team, which won the NCC championship and Camellia Bowl. The 1972 team was inducted into the UND Athletic Hall of Fame in 2003. The endowment was set up to build support for the Fighting Sioux football program in perpetuity by developing this scholarship award and to be leaders in inspiring other UND football lettermen and teams to build support for the program.



John Miklesh



Bill Blake (1972 Captain)





Doug Schindler (1972 Captain)

IRA FRENDBERG AWARD

This award replaced the Sioux Oil Can Award. Criteria for the Frendberg Award is that it is "given to the UND football player who generates great enthusiasm among squad members, works hard day after day and is dedicated to the game of football." Ira Frendberg was born May 21, 1885 in Caledonia, N.D., and died March 10, 1979 in Grand Forks. He lettered in football in 1908 and 1909. After retiring from the ND Highway Department as a bridge engineer he returned to Grand Forks, where he became a fixture at UND games and practices. Up until age 92, he regularly took calisthenics with the football team. He willed his entire estate to UND.

- Steve Dietsch, OG-OT 1978
- 1979 Dave Jensen, FB
- 1980 Tom Biolo, QB
- 1981 Paul Franzmeier, LB
- 1982 Kirk Swenson, DB
- 1983 Steve Doody, DT
- 1984 Doug Ploen, DB
- 1986 Nate Stokke, DE
- 1987 Dennis Borowicz, RB
- 1988 Dennis Borowicz, RB
- 1989 Bill Riviere, OL
- Bill Riviere, OL 1990
- 1991 Bill Riviere, OL
- 1992 Tim Gelinske, WR
- 1993 Jay Wandler, LB
- 1994 Shane Sedin, DL 1995
- Tim Tibesar, LB 1996 David Borowicz, LB
- 1997 Chris Schrantz, WR
- 1998 Mike Mannausau, LB
- 1999 Wes Atkinson, LB
- 2000 Mike George, LB
- 2001 Dave Butler, G 2002 Mac Schneider, C
- 2003 Adam Stratton, DB
- David Wisthoff, FB 2004
- 2005 Jason Peterson, DE
- 2006 Jared Enger, DE
- 2007 Weston Dressler, WR
- 2008 Blair Grover, TE
- 2009 Ryan Konrath, WR
- 2010 Ryan Kasowski, LB
- Brent Goska, QB 2011
- 2012 Ross Brenneman, DL
- 2015 Elliott Weber, Manager
- 2016 Connor O'Brien, LB
- 2018 Tyler Coyne, FB



Frank Landy (1972 Captain)



UNIVERSITY OF NORTH DAKOTA FOUNDATION

NATIONAL ALUMNI FOOTBALL COMMITTEE FORMED IN 2002

The University of North Dakota established a National Alumni Football Committee in 2002 for the purpose of building and maintaining the strong tradition of excellence in the UND football program. Specifically, the committee was organized to:

- Improve communication between UND football lettermen and their teammates, and with the current Fighting Sioux football team and coaching staff
- Improve involvement with our UND football lettermen in the current UND program and alumni lettermen events, activities and projects.
- Improve support by our UND football lettermen for our current program through annual contributions or through endowments or planned gifts to directly support the UND football program.

Activities planned for football lettermen

Since being established, the National Alumni Football Committee has initiated a number of projects, including:

- Annual football lettermen's golf scramble at The Legends golf course in Prior Lake, Minn.
- E-mail blasts from the UND coaching staff and the committee leadership networking with each era of Fighting Sioux football alumni to develop involvement and support team reunions during Homecoming and Hall of Fame induction weekend (50 years, 25 years, etc.)

Contact information

To get more information, get involved with the UND National Alumni Football Committee, and to begin receiving email communication from UND coaches, please contact:

Steve Brekke

Associate Athletics Director/Development UND Alumni Association & Foundation 3100 University Ave Stop 8157 Grand Forks, ND 58203 (701) 777-6426 steveb@undfoundation.org

Mike Mannausau

Vice President, Development UND Alumni Association & Foundation 3100 University Ave Stop 8157 Grand Forks, ND 58203 (701) 777-4216 mikem@undfoundation.org



UND NATIONAL ALUMNI FOOTBALL COMMITTEE

"To improve the communication, involvement and support between our football lettermen and the current football program, coaches and student-athletes."

National Chairperson

Terry Kadrmas (1978-1980)

Executive Committee

Rob Bollinger (1977-78)

Charlie Bridgeford (1973-74)

Corey Colehour (1964-66)

Robert Enebak (1960-62)

Dave Fennell (1971-73)

Gary Frederickson (1969-70)

Dick Kampa (1967-69)

Kelby Klosterman (2000-02)

Terry Kremier (1970-71)

Mike Kuntz (1991, 1993)

Kurt Lamp (1985-88)

Dale Lennon (1980, 1982-83)

Dale Lian (1976-78)

Dan Martinsen (1969-71)

Craig Riendeau (1998-01)


Lowell Schweigert (1976-77)

Bruce Smith (1967-69)


Brady Trenbeath (2006-08)

David Williamson (1968-69)

For more information, visit www.undalumni.org







Football came to UND in 1892 under the leadership of Adolph Bechdolt, professor of English and Education, who had seen the game played at Lafayette. The team played only intra-squad games.

- The first "dedicated" football field was set up in 1899 with the assistance of UND benefactor William Budge. The University Athletic Association secured the plot by paying \$150 in back taxes. Football players supplied their own uniforms. Half purchased green stockings, and the other half bought red ones. Each player wore one red and one green stocking in games.
- Harry C. (Babe) Loomis became the University's first paid coach when he was hired at a salary of \$200 for six weeks in 1899. His football team won all six of its games, outscoring opponents by a total of 179-5.
- The success of the 1899 team on the field was just a hint of things to come. Captain and center Lynn Frazier became the first UND alumnus to be elected governor of North Dakota. Other members included William Nuessle, who became the chief justice of the North Dakota Supreme Court; William Lemke, who became North Dakota's attorney general and then served in Congress; and Victor Wardrope, who was to be the first alumnus appointed a University trustee.
- Football at the turn of the century was a brutal affair. Passing was illegal, so the ball was advanced through the efforts of human "battering rams." To protect the runner, offensive linemen would lock arms and attempt to mow down anyone in the way.
- Following a mediocre football season in 1907, students complained that the official colors of pink and green failed to elicit respect from UND's opponents. Before 1917, there had been some efforts to change the University's colors to black and gold, but influential alumni voiced their opposition. Green and white uniforms were worn in the 1920s. These became the official athletic colors in 1947.

1953 North Dakota football team

- The Flickertail Club was organized in 1924 to raise funds for the construction of new athletic facilities. Enough was raised to begin construction in 1926. At the homecoming celebration on Oct. 8, 1927, a handsome brick stadium seating 8,000 was dedicated in honor of the University's war dead. Before the opening of Memorial Stadium, the largest crowd ever assembled for a North Dakota football game was fewer than 1,500.
- Elmer Hanson, announcer for KFJM, made the first radio broadcast from Memorial Stadium on Oct. 29, 1927, as UND beat the North Dakota Agricultural College 13-0. The first radio broadcasts of UND athletic events were of basketball games from the UND Armory in 1926-27, also by KFJM and Elmer Hanson.
- Lights were installed at Memorial Stadium in 1929, and night games were played there until Oct. 5, 1963. The lights were removed in 1966.
- Glenn "Red" Jarrett was named in 1930 to the New York Herald-Tribune All American team at halfback, the first UND player to be so honored. The three-sport star played at UND from 1928 to 1931 and later served as coach and athletic director.
- Frederick "Fritz" Pollard, who played halfback and was named to Collier's Little All-American First Team in 1938, won a bronze medal in the high hurdles at the 1936 Olympic Games in Berlin, despite a serious leg injury.
- Cyrus Kahl, who lettered in 1928-29, was the first UND player to sign a professional football contract, with the Portsmouth (Ohio) Spartans in 1930 and 1931. Among several UND alumni who played professionally in the 1930s was Irv Kupcinet, who achieved national fame as a columnist and radio personality after playing for the Philadelphia Eagles.

This material was extracted primarily from the chapter, "Athletes," written by the late Lee Bohnet, longtime UND sports information director, for the University's centennial history, A Century on the Northern Plains



MEMORIAL STADIUM

The 10,000-seat UND Memorial Stadium served as the home for UND football from 1927 to 2000. The stadium boasts a rich and colorful history.

UND posted a 247-88-9 record (.731) in 72 seasons at Memorial Stadium, but lost the first and last games it played there. In the first game at the stadium (Oct. 8, 1927), UND lost, 7-0, to Creighton, and in the last game there (Oct. 28, 2000), the Sioux lost, 35-23, to Augustana.

The stadium still serves as home of the North Dakota football offices and practice field along with training, weight, equipment and locker rooms. Built in 1927 as a memorial to members of the University of North Dakota community who died during World War I, the facility was one of the first examples of the Late Gothic Revival architectural design on campus. "Turrets" at the ends of the grandstands and the solid massing give it the appearance of a fortress.



The stadium has served as the home for UND athletic events, the North Dakota Boys and Girls State Track Meet and the North Dakota Special Olympics Summer Games. In the summer of 1990 and 1996, Memorial Stadium also played host to the Prairie Rose State Games.



Single Game, Individual

Rushing Attempts...... 46, Phillip Moore vs. MSU Mankato, 10-10-98 Passing Yards431, Kurt Otto vs. Texas A&I, 9-13-86 Pass Receiving Yards83, Tracy Martin vs. Northern Colorado, 11-1-86 Total Offensive Yards506, Kurt Otto vs. Texas A&I, 9-13-86 Pass Interceptions......3, Mike Mooney vs. Augustana, 10-15-94; & Tom Tschider vs. SDSU, 11-1-80 Longest Field Goal 58 yards, Cory Solberg vs. South Dakota, 9-22-90

Single Game, Team
First Downs
Passing Yards431, vs. Texas A&I, 9-13-86
Total Offense, Both Teams1,168, Texas A&I vs., 9-13-86
Points
Points, Both Teams
Offensive Plays104, vs. Morningside, 11-1-69
Touchdowns Rushing



HOMECOMING SCORES AT MEMORIAL STADIUM (1927-2000)

Year UND Opponent

1962 30 North Dakota State

6 South Dakota State

31

17

17

7

10

21

26

24

17

16

6

Year UND Opponent 1916 20 South Dakota 1917 6 South Dakota State 13 1919 North Dakota State 7 6 1920 28 Hamline 6 1921 21 South Dakota 0 1922 47 South Dakota 0 1923 South Dakota 6 13 South Dakota 1924 6 South Dakota 1925 3 0 1926 South Dakota State 7 1927 Creighton 0 1928 South Dakota State 7 0 1929 14 North Dakota State 0 1930 0 Oregon 1931 14 North Dakota State 0 1932 39 Howard 1933 7 North Dakota State 1934 6 South Dakota State 0 1935 20 North Dakota State 1936 13 St. Louis 6 1937 North Dakota State 28 0 1938 7 Montana 0 1939 North Dakota State 18 0 1940 St. Marv's 15 7 1941 20 North Dakota State 1942 19 South Dakota State 8 1945 16 North Dakota State 12 1946 0 North Dakota State 31 Bradley 1947 14 39 1948 13 South Dakota 1949 19 South Dakota State 0 1950 28 South Dakota 1951 12 South Dakota State 21 North Dakota State 1952 13 14 1953 21 Morningside 20 1954 27 South Dakota 21 Morningside 1955 6 7 North Dakota State 1956 14 7 1957 21 South Dakota State 53 1958 36 North Dakota State 0 1959 South Dakota State 6 1960 16 North Dakota State

1961 14 South Dakota State

1964	20	North Dakota State	13
1965	14	South Dakota State	7
1966	15	North Dakota State	18
1967	9	South Dakota State	7
1968	8	North Dakota State	14
1969	13	South Dakota State	19
1970	3	North Dakota State	20
1971	35	South Dakota State	7
1972	17	North Dakota State	22
1973	29	South Dakota State	20
1974	31	North Dakota State	20
1975	35	South Dakota State	14
1976	15	North Dakota State	22
1977	6	South Dakota State	6
1978	24	North Dakota State	21
1979	23	South Dakota	22
1980	38	North Dakota State	20
1981	27	South Dakota	0
1982	30	Nebraska-Omaha	8
1983	23	MSU Mankato	9
1984	24	St. Cloud State	13
1985	41	Augustana	18
1986	10	MSU Mankato	43
1987	16	St. Cloud State	13
1988	52	Northern Colorado	40

Record: 54-24-4

2000 54 Morningside

1989 18 St. Cloud State

1992 16 MSU Mankato

15 Northern Colorado

St. Cloud State

14 Northern Colorado

MSU Mankato

MSU Mankato

24 Northern Colorado

Nebraska-Omaha

Nebraska-Omaha

Augustana

1990

1993

1994 21

1995 27

1996

1997 35


1998 27

1999

13



UNIVERSITY OF NORTH DAKOTA



STAND UP AND CHEER

Stand up and cheer
Stand up and cheer for North Dakota
Pledge your loyalty
For she's your Alma Mater true.

Our team is fighting
And we will help them see it thru
We've got the team
We've got the steam
So North Dakota here's to you

UND FIGHT SONG

UND, now all will see
We're thousands of strong and loyal souls
We know you'll win every game you're in
No matter how distant the goals

As we go, we'll show each foe that

We're the toughest team between the poles

We're rough and tough it's true

But we're sportsmen through and through

We're the Green and White from North Dakota U

UND ALMA MATER

Hail to thee, O Alma Mater!
Hail to thee with heart and tongue!
Pride we feel and love yet greater
While we raise our grateful song.

Home of lofty thought and learning
Beacon o'er our western land.
Shrine whence still the ever burning torch
Is passed from hand to hand.

IT'S FOR YOU, NORTH DAKOTA U

It's for you North Dakota U

That we sing, your sons and daughters true;

Cheering our comrades to Victory

Renewing allegiance to UND

Your honor we uphold in every contest,
As your children aye shall do;
And whenever you hear the cry of Odz! Odz! Dzi!
It's for you, North Dakota U. It's for U.





SITTING BULL TROPHY

From 1953 to 1999, UND and the University of South Dakota competed for the Sitting Bull trophy, a carved oaken bust of the famous Sioux Indian leader, awarded after a mild dispute between the states following removal of some of the late leader's remains from a grave near Fort Yates, N.D.


The trophy was first awarded by Sodak Sports, a defunct sports weekly. UND won the trophy 28 times, compared to just 15 for USD.

NICKEL TROPHY

The Nickel Trophy, 250 times larger than a regular five-cent piece and weighing 75 pounds, was inaugurated in 1938 and was presented each fall to the winner of the North Dakota-North Dakota State football contest during the Division II series that ran through the 2003 season.

Two inches thick and 22 inches in diameter, it is an exact replica of the once-minted U.S. coin. It has been the object of many intercampus raids, recoveries and more thefts. The late Robert Kunkel, a UND alumnus and Chicago advertising executive, was the originator of the trophy. Blue Key, an honorary service fraternity on each campus, awarded the Nickel Trophy to the winning team.

UND owned a 35-30 record in the battle for the aluminum alloy "slug". In one stretch, the Green and White won it 12 straight times. In the all-time series against North Dakota State, UND leads 62-46-3. The Sioux won the last matchup involving the trophy in 2003, winning 28-21 in overtime at the Alerus Center.





In 2001, North Dakota defeated North Dakota State 19-7 to take back the Nickel Trophy.



POTATO STOUR POTATO

POTATO BOWL USA

The Potato Bowl USA is a week-long festival teaming the University of North Dakota and the Red River Valley potato growing industry. It features a Hugo's Potato Bowl Pete Hidden Medallion Contest, a Hugo's 8K run, golf tournament, the world's largest french fry feed, pep rally, service club breakfast, parade, and tailgating party football game featuring the University of North Dakota. The week's activities are arranged by the Potato Bowl

Committee, a group of Greater Grand Forks volunteers.

The Potato Bowl USA was created in 1965 by then UND Athletic Director Leonard R. "Len" Marti, head football Coach Marv "Whitey" Helling, assistant football coach Jerry Olson and sports information director Lee Bohnet. The first Potato Bowl USA was played in 1966, when North Dakota shut out Idaho State 41-0 in a battle for pride among potato growing regions.

North Dakota is 41-12 in Potato Bowl USA history.







YEAR-BY-YEAR POTATO BOWL SCORES

YEAR	OPPONENTSUNDOPP	YEAR	OPPONENTS	UND	OPP
1966	Idaho State 41 0	1992	South Dakota	52	3
1967	Montana19	1993	Morningside	52	21
1968	Northern Iowa	1994	St. Cloud State	17	18
1969	Montana1024	1995	Northern Colorado	34	13
1970	Mankato State	1996	Moorhead State	38	7
1971	Montana1427	1997	South Dakota State	28	7
1972	South Dakota	1998	Moorhead State	34	0
1973	Montana3110	1999	Northern Michigan	29	0
1974	Montana State	2000	Minnesota-Crookston	49	3
1975	Augustana34	2001	Minnesota-Crookston	57	6
1976	Montana State	2002	Central Washington	7	43
1977	St. Cloud State	2003	Minnesota-Crookston	59	0
1978	Montana State	2004	Central Washington	34	0
1979	Cal State-Sacramento 31 0	2005	Western Washington	47	7
1980	Montana State	2006	Winona State	49	2
1981	Portland State	2007	Central Washington	35	28
1982	Puget Sound	2008	Wisconsin-LaCrosse	45	7
1983	Montana State	2009	Stony Brook	34	21
1984	Augustana3510	2010	Northeastern State	55	14
1985	South Dakota	2011	Black Hills State	53	19
1986	Texas A&I	2012	Portland State	45	37
1987	Augustana	2013	South Dakota State	28	35
1988	Morningside	2014	Robert Morris	16	13
1989	South Dakota State	2015	Drake	21	18
1990	South Dakota	2016	South Dakota	47	. 44 (2ot)
1991	South Dakota State	2017	Missouri State	34	0
		2018	Idaho State	21	25

Photo provided by the Winnipeg Blue Bombers

For nearly three-quarters of a century, North Dakota football has developed numerous student-athletes who have gone on to enjoy distinguished careers in the professional ranks. As of August 2019, a trio of former UND standouts were playing professional football. Former UND running backs Brady Oliveira and John Santiago are playing their first season with the Winnipeg Blue Bombers of the Canadian Football League, while former defensive back Deion Harris is currently in his first season with the Washington Redskins.





Brady Oliveira (20) and John Santiago (40)
Winnipeg Blue Bombers





Deion HarrisWashington Redskins



THE CHAMPIONS


Former Fighting Sioux kickers Steve Myhra (pictured below) and Errol Mann won National Football League championships during their distinguished careers. Myhra won the NFL championship with the Baltimore Colts in 1958 and 1959, while Mann was a member of the 1977 Oakland Raiders team that captured Super Bowl XI.

UND IN THE SUPER BOWL

Player	Year	Opponent	Result
Dave Osborn, Minnesota	1970 (IV)	Kansas City	L, 23-7
	1974 (VIII)	Miami	L, 24-7
	1975 (IX)	Pittsburgh	L, 16-6
Errol Mann, Oakland	1977 (XI)	Minnesota	W, 32-14
Jim LeClair, Cincinnati	1982 (XVI)	San Francisco	L, 26-21
Monte Smith, Denver	1990 (XXIV)	San Francisco	L, 55-10

UND'S GREY CUP CHAMPIONS (CFL)

OND 3 GRET COP CHAMPTONS (CLE)							
Player	Year	Opponent	Result				
Dave Fennell, Edmonton	1978	Montreal	W, 20-13				
Dave Fennell, Edmonton	1979	Montreal	W, 17-9				
Dave Fennell, Edmonton	1980	Hamilton	W, 48-10				
Dave Fennell, Edmonton	1981	Ottawa	W, 26-23				
Dave Fennell, Edmonton	1982	Toronto	W, 26-13				
Stan Mikawos, Winnipeg	1984	Hamilton	W, 47-17				
John Ulmer, British Columbia	1985	Hamilton	W, 37-24				
Milson Jones, Edmonton	1987	Toronto	W, 38-36				
Stan Mikawos, Winnipeg	1988	British Columbia	W, 22, 21				
Milson Jones, Saskatchewan	1989	Hamilton	W, 43-40				
Stan Mikawos, Winnipeg	1990	Edmonton	W, 50-11				
Tim Prinsen, Hamilton	1999	Calgary	W, 32-21				
Tim Prinsen, Edmonton	2003	Montreal	W, 34-22				
Scott Schultz, Saskatchewan	2007	Winnipeg	W, 23-19				
Coach							
Tim Tibesar (LBs), Montreal	2009	Saskatchewan	W, 28-27				
Tim Tibesar (DC), Montreal	2010	Saskatchewan	W, 21-18				



Steve Myhra's game-tying field goal for Baltimore in the 1958 NFL championship game landed him on the cover of Life Magazine.

Donovan Alexander (2004-07)

Winnipeg Blue Bombers, 2014 Edmonton Eskimos, 2011-13 Saskatchewan Roughriders, 2009-2010 Montreal Alouettes, 2008

 Drafted by Montreal in the 3rd round (23rd overall) of the 2006 CFL Draft

Pat Beaty (1985-88)

Minnesota Vikings, 1989

Roger Bonk (1964-66)

Winnipeg Blue Bombers, 1967-68

Ray Bostrom (1942, 1947)

Baltimore Colts, 1948

John Bowenkamp (2001-04)

Minnesota Vikings, 2005

Ty Boyle (2011)

Pittsburgh Steelers, 2011

Jason Childs (1988-91)

San Francisco 49ers, 1993 Seattle Seahawks, 1993 Buffalo Bills, 1992

Corey Colehour (1964-66)

Edmonton Eskimos, 1968-70 Atlanta Falcons, 1967-68

Jeff Compton (1978-81)

Winnipeg Blue Bombers, 1982

Mike Connor (1967, 1969)

Buffalo Bills, 1972 Denver Broncos, 1971

John Conrad (1965-67)

San Francisco 49ers, 1968

Burt Cummings (1986, 1988) Winninga Blue Rombers 1989-

Winnipeg Blue Bombers, 1989-91

Darcey Dahlem (1991-93)

Toronto Argonauts, 1996 Saskatchewan Roughriders, 1994

Bill Deutsch (1973-76)

Baltimore Colts, 1977

Mike Deutsch (1970-72)

Chicago Bears, 1977

Weston Dressler (2004-07)

Saskatchewan Roughriders, 2008-15

2008 CFL Most Oustanding Rookie
Kansas City Chiefs, 2014
Winnipeg Blue Bombers, 2016-2018

Curtis DuBlanko (2007-10)

Edmonton Eskimos, 2014 Montreal Allouettes, 2011-13

 Drafted by Montreal in the 2nd round (15th overall) of the 2010
 CFL Draft

Dwayne Ell (1993-96)

Winnipeg Blue Bombers, 1998 Saskatchewan Roughriders, 1997

Grant Everett (1997-99)

Winnipeg Blue Bombers, 2000

Fred (Nip) Felber (1929-31)

Philadelphia Eagles, 1933-34

Dave Fennell (1971-73)

Edmonton Eskimos, 1974-82

- Inducted into the CFL Hall of Fame in 1990
- Five-time CFL all-star
- Named CFL's Most Outstanding Defensive Player in 1978
- Named CFL's Most Outstanding Canadian in 1979
- Member of six Grey Cup championship teams

Gary Fredrickson (1969-70)

Winnipeg Blue Bombers, 1972 Dallas Cowboys, 1971

Martin Gainor (1934-36)

Winnipeg Blue Bombers, 1937-39

Frank Gelling (1968-70)

Saskatchewan Roughriders, 1970

Wayne Giesbrecht (1969-70)

Winnipeg Blue Bombers, 1971 Saskatchewan Roughriders, 1970

Ryan Goven (1997-2000)

Jacksonville Jaguars, 2001

Ron Green (1963-65)

Minnesota Vikings, 1969 Cleveland Browns, 1967-68 Minnesota Vikings, 1966

Brian Grover (1973-75)

Pittsburgh Steelers, 1976

Don Gulseth (1962-64)

Denver Broncos, 1965 Chicago Bears, 1964

Jay Gustafson (1971-73)

British Columbia Lions, 1974

Ron Gustafson (1971-74)

Los Angeles Rams, 1977 Atlanta Falcons, 1976 New Orleans Saints, 1975

Greg Hardin (2009-13)

Denver Broncos, 2014 Saskatchewan Roughriders, 2014

Deion Harris (2014-2018)

Washington Redskins, 2019

Scott Hewitt (1972-74)

Dallas Cowboys, 1975

Bob Helman (1970-72)

British Columbia Lions, 1974

Jim Hester (1966)

Chicago Bears, 1970 New Orleans Saints, 1967-69

 Tight end caught 29 career passes for 408 yards and 3 TDs


Jay Hilbert (1979-81)

Seattle Seahawks, 1982 Baltimore Stars, 1983




NORTH DAKOTA IN THE NFL DRAFT

Year	Rd	No.	Player	Pos.	Team
1939	18	164	Charley Gainor	DE	Philadelphia Eagles
1956	12	139	Steve Myhra	OG	Baltimore Colts
1960	16	182	Don Kaczmarek	OT	Los Angeles Rams
1965	13	176	Dave Osborn	RB	Minnesota Vikings
1966	7	99	David Lince	OT	Philadelphia Eagles
1966	9	134	Ron Green	WR	Minnesota Vikings
1967	7	162	Corey Colehour	QB	Atlanta Falcons
1967	14	342	Jim Hester	TE	New Orleans Saints
1972	3	54	Jim LeClair	LB	Cincinnati Bengals
1973	9	216	Mike Deutsch	RB	Chicago Bears
1974	17	438	Lawrie Skolrood	OT	Dallas Cowboys
1975	12	294	Ron Gustafson	WR	New Orleans Saints
1976	13	357	Dale Kasowski	RB	Chicago Bears
1977	12	323	Scott Martin	OG	San Francisco 49ers
1977	12	331	Bill Deutsch	RB	Baltimore Colts
1979	10	262	Steve Sybeldon	OT	New York Jets
1980	11	287	Dale Markham	DT	Kansas City Chiefs
1981	5	124	Todd Thomas	OL	Kansas City Chiefs
1987	6	161	Tracy Martin	WR	New York Jets
1989	9	236	Monte Smith	OL	Denver Broncos
1989	11	307	Norm McGee	WR	San Francisco 49ers
1991	9	229	Dean Witkowski	LB	Green Bay Packers
1999	2	44	Jim Kleinsasser	TE	Minnesota Vikings
2006	5	161	Chris Kuper	OL	Denver Broncos



Jim Kleinsasser is the highest-drafted North Dakota player to be selected in the NFL draft (2nd round).



Clockwise, starting top left: Corey Colehour, Jim Hester, Errol Mann, Roger Bonk, Pete Porinsh. Five seniors from the 1966 team who were drafted or signed professional contracts.

Willis Jacox (1983-86)

Saskatchewan Roughriders, 1987, 1991

Milson Jones (1979-81)

Saskatchewan Roughriders, 1989-91 Edmonton Eskimos, 1983-89 Winnipeg Blue Bombers, 1982

- Named Most Outstanding Canadian in the 1987 Grey Cup
- Won two Grey Cups
- Once scored 4 rushing TDs in a game, tied for second-most in CFL history

Mike Juhasz (1997-99)

Calgary Stampeders, 2003-05 Edmonton Eskimos, 2002 Hamilton Tiger-Cats, 2000-01

 Drafted by Hamilton in the 2nd rd (14th) of the 2000 CFL Draft

Don Kaczmarek (1958-60)

Los Angeles Rams, 1960

Dale Kasowski (1972-75)

Chicago Bears, 1976

Ron Kavadas (1952-55)

Montreal Alouettes

Jim Kleinsasser (1995-98)

Minnesota Vikings, 1999-2011

Matt Knutson (1999-2001)

New England Patriots, 2003-04 New York Jets, 2002

Gary Krahn (1974-76)

Winnipeg Blue Bombers, 1977

Irv Kupcinet (1933-34)

Philadelphia Eagles, 1935-36

Chris Kuper (2002-05)

Denver Broncos, 2006-2013

Named to the Broncos' All-Time Top 100 Team in 2019

Frank Landy (1970-72)

Saskatchewan Roughriders, 1973-76 British Columbia Lions, 1977-82

Jim LeClair (1970-71)

Cincinnati Bengals, 1972-83 New Jersey Generals, 1984-85

- Named to 1976 Pro Bowl
- Led Bengals in tackles four times
- 1984 USFL All-Star
- Member of the College Football Hall of Fame

Marty LeClair (1972-75)

Winnipeg Blue Bombers (1976)

Dave (Butch) Lince (1963-65)

Edmonton Eskimos, 1969 Philadelphia Eagles, 1966-68

Greg Lotysz (1995-98)

New York Jets, 1998-2000

Jack Mackenroth (1936-37)

Detroit Lions, 1938

Errol Mann (1965-66)

Oakland Raiders, 1976-79 Detroit Lions, 1969-76 Green Bay Packers, 1968 Cleveland Browns, 1968 Denver Broncos, 1967

- Played in 137 career games
- Led NFL in scoring in 1977
- Ranks on Detroit's career scoring list

Dale Markham (1976-79)

New York Giants, 1980-81 Kansas City Chiefs, 1980

Scott Martin (1974-76)

Dallas Cowboys, 1978 San Francisco 49ers, 1977

Tracy Martin (1984-86)

Green Bay Packers, 1991 New York Jets, 1987-88

Glen Matthews (1998-99)

San Diego Chargers, 2000

Archie McCord (1969-70)

Saskatchewan Roughriders, 1971-74

Norm McGee (1984, 1986-88)

San Francisco 49ers, 1989

Rich McKay (1971-72)

Winnipeg Blue Bombers, 1974 Edmonton Eskimos, 1973

Stan Mikawos (1979-81)

Winnipeg Blue Bombers, 1982-91

- Played in 220 CFL games, tied for 29th all-time
- 1993 West Division All-Star

Don Miller (1979-82)

New York Jets, 1984 Cleveland Browns, 1983 Seattle Seahawks, 1983

Bill Mjogdalen (1928-30)

Regina Roughriders, 1933-34

Phillip Moore (1995-98)

British Columbia Lions, 2000 Cincinnati Bengals, 1998

Chad Mustard (2000-01)

Denver Broncos, 2006-08 Cleveland Browns, 2003-04

Steve Myhra (1955-56)

Baltimore Colts, 1958-63

- Played in 62 NFL games
- Won 1958, 1959 NFL Championships

Steve Ninnemann (1979-82)

Seattle Seahawks, 1983

Brady Oliveira (2015-2018)


Winnipeg Blue Bombers, 2019

Drafted by Winnipeg in the 2nd round (14th overall) of the 2019 CFL Draft

Ben Olson (2001-02)

Seattle Seahawks, 2003





Running back Dave Osborn enjoyed a 12-year career in the NFL that included a 1970 Pro Bowl selection with Minnesota.



Offensive lineman Tim Prinsen played in 115 career games, including four Grey Cups, before retiring after the 2004 season. Prinsen is now coaching in the CFL for the Edmonton franchise. He serves as the Eskimos' running backs coach.

William (Bull) Ordway (1936-38) Philadelphia Eagles, 1939

. 5

Dave Osborn (1963-64)

Green Bay Packers, 1976 Minnesota Vikings, 1965-75

- Ran for 4,336 career yards
- Scored 36 career touchdowns
- Named to 1970 Pro Bowl
- Second in the NFL in rushing in 1967 (972 yards)

Ralph Pierce (1931-33)

Regina Roughriders, 1934-38

Doug Ploen (1980-84)

Winnipeg Blue Bombers, 1985-86

Pete Porinsh (1963-64, 1966)

Pittsburgh Steelers, 1967

Tim Prinsen (1993-96)

Edmonton Eskimos, 2000-04 Hamilton Tiger-Cats, 1997-1999

- 4th overall pick by Hamilton in the 1997 CFL draft
- Played in 115 career CFL games and appeared in four Grey Cup games

Will Ratelle (2011-15)

Atlanta Falcons, 2016 Kansas City Chiefs, 2017 Saskatchewan Roughriders, 2017-2018

Ross Richardson (1967-68)

Winnipeg Blue Bombers, 1969-71

Kevin Robson (1990-93)

Winnipeg Blue Bombers, 1994-95

Paul Robson (1960, 1962-63)

Winnipeg Blue Bombers, 1964-72

- Played nine years in CFL
- Later served as general manager in Winnipeg and Ottawa
- Winnipeg Blue Bombers Hall of Fame Inductee (1991)

Barry Roseborough (1955-55)

Winnipeg Blue Bombers, 1956-58

Dallas Rysavy (1992-93)

Saskatchewan Roughriders, 1994-95

John Santiago (2015-2018)

Winnipeg Blue Bombers, 2019

Curt Schave (1928, 1930)

Regina Roughriders, 1933-34

Believed to be team's first "import

Scott Schultz (1997-2000)

Saskatchewan Roughriders, 2001-09 Pittsburgh Steelers, 2002 San Diego Chargers, 2001

- No. 1 overall pick in the 2001 CFL
- 2005 CFL All-Star
- 2007 Grey Cup Champion

Monte Shaide (1989-92)

Toronto Argonauts, 1993

Lawrie Skolrood (1971-73)

Saskatchewan Roughriders, 1979-87 Hamilton Tigercats, 1975-79 Saskatchwan Roughriders, 1974

Played in 215 CFL games

Monte Smith (1985-88)

Denver Broncos, 1989-91

Mark Soderquist (1979-80)

Green Bay Packers, 1984 Dallas Cowboys, 1981

Steve Sybeldon (1974, 1976-78)

Cleveland Browns, 1981 British Columbia Lions, 1980 Kansas City Chiefs, 1980 New York Jets, 1979

Ray Tomberlin (1967)

Denver Broncos, 1968

Todd Thomas (1977-80)

Philadelphia Eagles, 1984 Pittsburgh Maulers, 1984 Arizona Wranglers, 1984 New Jersey Generals, 1982-83 Kansas City Chiefs, 1981

John Ulmer (1982-84)

British Columbia Lions, 1985-88

Claude Urevig (1930)

Philadelphia Eagles, 1935-36

Mark Veldman (1984-86)

Miami Dolphins, 1987

Collin Versich (1964)

Dallas Cowboys, 1965

Pat Wacker (1975-78)

Chicago Bears, 1979

Dean Witkowski (1987-90)

Green Bay Packers, 1991

Dick Wozney (1962-64)

Winnipeg Blue Bombers, 1966-69



COACH (ALMA MATER)	YEARS AT U	W	L	Т	
Adolph F. Bechdolt (Franklin & Marshall)	1	(1894)	2	2	0
Charles S. Farnsworth (Army)	2	(1895-96)	3	1	0
Melvin A. Brannan (Wabash)	2	(1897-98)	3	3	0
Harry C. Loomis (Minnesota)	2	(1899, 1902)	9	2	2
Victor L. Littig (Iowa)	1	(1900)	5	2	1
William Nuessle (North Dakota)	1	(1901)	3	4	0
Rex B. Kennedy (Chicago)	1	(1903)	7	0	0
John C. Sweetland (Union)	4	(1904-07)	15	7	1
David Dunlap (Lenox)	4	(1908-11)	14	7	2
John Vehmeier (Illinois)	1	(1912)	1	4	0
Fred V. Archer (Hanover)	1	(1913)	2	4	0
Thomas A. "Andy" Gill (Indiana)	4	(1914-17)	12	13	3
Paul J. Davis (Dickinson)	7	(1919-25)	25	29	2
Ferdinand "Tod" Rockwell (Michigan)	2	(1926-27)	8	8	0
Charles A. "Jack" West (Coe)	15	(1928-41, 45)	89	35	6
Glenn L. "Red" Jarrett (North Dakota)	4	(1942, 46-48)	15	17	0
Richard Miller (Nevada)	1	(1949)	4	3	1
Frank A. Zazula (Akron)	7	(1950-56)	28	27	3
Marvin C. "Whitey" Helling (Macalester)	11	(1957-67)	60	35	3
Jerrold "Jerry" Olson (Valley City State)	10	(1968-77)	54	39	4
Gene Murphy (North Dakota)	2	(1978-79)	15	7	0
Pat Behrns (Dakota State)	6	(1980-85)	36	27	0
Roger Thomas (Augustana, III.)	13	(1986-98)	90	49	2
Dale Lennon (North Dakota)	8	(1999-2007)	90	24	0
Chris Mussman (Iowa State)	6	(2008-13)	31	34	0
Bubba Schweigert (Jamestown)	5	(2014-pres.)	30	26	0
26 Coaches at UND	124	•	651	428	31



Dale Lennon 90 wins



Roger Thomas 90 wins



Jack West 89 wins



Whitey Helling 60 wins



Jerry Olson 54 wins



Pat Behrns 36 wins



Pictured are five of the most successful North Dakota head football coaches in school history. From left, Jerry Olson (1968-77), Gene Murphy (1978-79), Frank Zazula (1950-56), Roger Thomas (1986-98) and Marv "Whitey" Helling (1957-67).



UND'S POSTSEASON NUMBERS	ALL-T	IME UND DIVISION I PLAYOFF RESULTS	
Division II Postseason Appearances:	2016 NCAA I Playoffs, No. 7 overall seed, bye into 2r		
Division II NCAA Postseason Appearances: 13 (last in 2006)		Loss to Richmond, 27-24 (Grand Forks, N.D.)	
Division I NCAA Postseason Appearances:	ALL-T	IME UND DIVISION II PLAYOFF RESULTS	
Bowl Game Appearances:	2007	NCAA II Playoffs, Advanced to 2nd Round	
Overall Postseason Record:		Defeated Winona State, 44-2 (Grand Forks, N.D.) Lost to Grand Valley State, 21-14 (Allendale, Mich.)	
Division II Postseason Record: 20-12		•	
Division I Postseason Record:	2006	NCAA II Playoffs, Advanced to Quarterfinals Defeated Winona State, 42-0 (Grand Forks, N.D.)	
NCAA Overall Playoff Record:		Defeated Nebraska-Omaha, 38-35 (Omaha, Neb.)	
NCAA Division II Playoff Record:		Lost to Grand Valley State, 30-20 (Allendale, Mich.)	
NCAA Division I Playoff Record:0-1	2005	NCAA II Playoffs, Advanced to 2nd Round	
NCAA Overall Home Playoff Record:		Defeated Minnesota Duluth, 23-12 (Grand Forks, N.D.)	
NCAA Divisoin II Home Playoff Record:		Lost to Grand Valley State, 17-3 (Allendale, Mich.)	
NCAA Division I Home Playoff Record:0-1	2004	NCAA II Playoffs, Advanced to Semifinals	
Memorial Stadium Postseason Record:		Defeated St. Cloud State, 20-17 (2OT) (St. Cloud, Minn.) Defeated Michigan Tech, 20-3 (Houghton, Mich.)	
Alerus Center Overall Postseason Record:		Defeated Grand Valley State, 19-15 (Grand Forks, N.D.)	
Alerus Center Division II Postseason Record:		Lost to Pittsburg State, 31-19 (Pittsburg, Kan.)	
Alerus Center Division I Postseason Record:	2003	NCAA II Playoffs, Advanced to National Championship	
NCAA Division II Road Playoff Record:		Defeated Pittsburg State, 24-14 (Grand Forks, N.D.)	
NCAA Division II Neutral Site Playoff Record:		Defeated Winona State, 36-29 (Grand Forks, N.D.) Defeated North Alabama, 29-22 (Grand Forks, N.D.)	
Overall Neutral Site Playoff Record:		Lost to Grand Valley State, 10-3 (Florence, Ala.)	
Longest Postseason Losing Streak: 4 games	2001	NCAA II Playoffs, NATIONAL CHAMPIONS	
NCAA Division II Championship Game Appearances:	2001	Defeated Winona State, 42-28 (Grand Forks, N.D.)	
NCAA Division II Semifinal Appearances:		Defeated Pittsburg State, 38-0 (Grand Forks, N.D.)	
NCAA Division II Quarterfinal Appearances:		Defeated UC Davis, 14-2 (Grand Forks, N.D.) Defeated Grand Valley State, 17-14 (Florence, Ala.)	
NCAA Division II Second Round Appearances: 3 (2 wins, 1 loss)		·	
NCAA Division I Second Round Appearances:	1999	NCAA II Playoffs, Advanced to 1st Round Lost to NW Missouri State, 20-13 (ot) (Maryville, Mo.)	
NCAA First Round Appearances:		, and the second	
,,,,,,,,,,,,,,,,,,,,,,,,,,,,,,,,,,,,,,,	1998	NCAA II Playoffs, Advanced to 1st Round Lost to Northern Colorado, 52-24 (Greeley, Colo.)	
POSTSEASON RECORDS VS. OPPONENTS		•	
Cal Poly-San Luis Obispo1-0	1995	NCAA II Playoffs, Advanced to 1st Round Lost to North Dakota State, 41-10 (Grand Forks, N.D.)	
Grand Valley State2-3		Lost to North Bakota State, 41 10 (Grand Forks, N.B.)	
Indiana, Pa	1994	NCAA II Playoffs, Advanced to Semifinals Defeated Northeast Missouri, 18-6 (Grand Forks, N.D.)	
Minnesota State, Mankato1-0		Defeated North Pakota State, 14-7 (Grand Forks, N.D.)	
Livingston0-1		Lost to North Alabama, 35-7 (Florence, Ala.)	
Michigan Tech1-0	1993	NCAA II Playoffs, Advanced to Semifinals	
Minnesota Duluth1-0		Defeated Pittsburg State, 17-14 (Grand Forks, N.D.)	
Mississippi College0-1		Defeated Mankato State, 54-21 (Grand Forks, N.D.) Lost to Indiana, Pa., 21-6 (Indiana, Pa.)	
Nebraska-Omaha		Lost to mulana, ra., 21-0 (mulana, ra.)	
North Alabama1-1	1992	NCAA II Playoffs, Advanced to 1st Round	
North Dakota State1-1		Lost to Pittsburg State, 26-21 (Pittsburg, Kan.)	
Northern Colorado0-1	1979	NCAA II Playoffs, Advanced to 1st Round	
Northern Illinois1-0		Lost to Mississippi College, 35-15 (Jackson, Miss.)	
Northwest Missouri State0-1	1975	NCAA II Playoffs, Advanced to 1st Round	
Parsons1-0		Lost to Livingston, 34-14 (Grand Forks, N.D.)	
Pittsburg State3-2	1972	Camellia Bowl	
Richmond (DI)		Defeated Cal Poly-San Luis Obispo, 38-21 (Sacramento, Calif.)	
St. Cloud State	1966	Pecan Bowl	
Truman State (then Northeast Missouri State)		Defeated Parsons, 42-24 (Abilene, Texas)	
UC Davis1-0	1965	Mineral Water Bowl	
Winona State	-	Defeated Northern Illinois, 37-20 (Excelsior Springs, Mo.)	



November 27, 1965 • Roosevelt Field • Excelsior Springs, Mo.

MINERAL WATER BOWL

EXCELSIOR SPRINGS, Mo. - UND forced eight Northern Illinois turnovers while committing none enroute to beating the Huskies, 37-20, in the 17th annual Mineral Water Bowl.

The Huskies gave away three fumbles and had five passes intercepted in finishing its season with a 9-1 record. UND also wound up the year with a 9-1 mark.

UND scored on its first possession on a 1-yard run by junior quarterback Corey Colehour and were never seriously threatened by the sixthranked Huskies.

Sioux cornerback Stan Wright got things started when he returned the opening kickoff 65 vards to the Northern Illinois 30-yard line. Four plays later Colehour punched it in and Errol Mann's extra point made it 7-0 just 3:06 into the game.

Northern Illinois successfully executed a 90-yard halfback option pass on its second play from scrimmage that went for a touchdown by Gerry Sandberg. The Huskies' extra point attempt was wide, however, and UND led 7-6.

The teams traded two more touchdowns in the first half, and UND led 21-20 at halftime.

Northern Illinois would get no closer, though, as UND recorded a safety in the third quarter and two fourth quarter touchdowns

The Sioux ran 92 offensive plays to just 41 for Northern Illinois. Of the Huskies' 323 total yards, three were on plays of 90, 63 and 42 yards.

Starting Huskies' quarterback Ron Christian sustained a knee injury in the second quarter and missed much of the game until returning in the fourth quarter.

Sioux junior halfback Ron Bergh was named the game's outstanding back after he rushed for two touchdowns and 74 yards on 17 carries. UND sophomore Jerry Quaderer led all ballcarriers with 83 yards in 19 attempts.

NOTES: Sioux end Dave Lince was honored as the top lineman. Northern Illinois linebacker Terry Henigan was given the top tackler award Sioux cornerback Stan Wright had two interceptions and Colehour passed for 201 yards ... It was Northern Illinois' third trip to the Mineral Water Bowl, while the Sioux were making their first appearance in the game ... It was UND's first postseason action since 1930, when the Sioux defeated the Los Angeles Firemen, a major college all-star team, by a score of 14-9 on Christmas day on the west coast.



ROX	SCORI	

Score NI	1	2 14	3	4 0	T 20
UND	14	7	2	14	37
ccoping (D1/			

NG SUMMARY ATTENDANCE: 5,000 Colehour 1 run (Mann kick) UND Vesely 90 pass to Sandberg

(kick failed) Bergh 4 run (Mann kick) UND NI Christian 63 pass to Vesely (Christian pass to Stark) Colehour 21 pass to Bergh

(Mann kick) Griesman 2 run (pass failed) UND Safety, Griesman tackled in end zone

by Chuck Bugge Quaderer 9 run (Mann kick) Colehour 4 pass to Lince UND (Mann kick)

TEAM STATISTICS	NI	UND
First Downs	14	24
Rushes-Yards	10-11	58-209
Passing Yards	323	201
Plays-Total Off.	41-334	92-410
Passing (C-A-I)	16-31-5	17-34-0
Passes Intercepted by	0	5
Fumbles Lost	3	0
Yards Penalized	58	107
Punts-Average	3-31	3-41

INDIVIDUAL STATISTICS

Rushing: UND Quaderer 19-83, Bergh 17-74, Greenstein 8-22. Evenson 4-20. Wyatt 4-7. Danovic 1-7, Lies 1-7, Colehour 4-(-11).

NI Christian 2-1, Vesely 2-20, Gilbert 2-7, Wendler 3-1, Griesman 1-(-18)

Passing: UND Colehour 17-34-0 for 201 and

NI Christian 8-20-4 for 130 yards, Griesman

Receiving: UND Olson 5-46, Green 4-66, Lince 4-39, Greenstein 2-19, Bergh 1-21, Wright 1-10. NI Sandberg 5-138, Stark 4-48, Vesely 2-65, Frost 2-48, Gilbert 2-20.

December 10, 1966 • P.E. Shotwell Stadium • Albilene, Texas

PECAN BOWL

ABILENE, Texas - Football-loving Texans applauded. The Fighting Sioux and all of the North Central Conference commended the University of North Dakota for its 42-24 Pecan Bowl triumph over Parsons College of Fairfield, lowa, in the third annual Pecan Bowl.

The free-wheeling Sioux, showing their usual splendid passing game that had smashed seven foes and led to a conference title tie, simply had too many horses for the heavier Parsons outfit in this game that brought UND its first NCAA College Division Midwest football title.

There were many Sioux heroes in this wild. fan-pleasing game that produced 19 NCAA bowl records, 17 of the marks by UND coach Mary "Whitey" Helling's team as it unleashed a furious offense in windy, 30-degree weather at P.E. Shotwell Stadium in this West Texas city of

The game was also carried into millions of Midwest homes through national television as part of the NCAA game of the week.

UND scored first. After a nine-play drive, Sioux quarterback Corey Colehour drove to the enemy 18, where a field goal attempt by Errol Mann went awry. Mann's short kick was caught by Parsons, but UND forced a fumble and Mann recovered. On the next play, Colehour threw a 13-yard pass to John Conrad with 6:36 left in the first quarter and Mann kicked the extra point for a 7-0 UND lead.

The Sioux made it 14-0 after a fake field goal attempt from the Parsons 14-yard line. UND back Pete Porinsh took the snap from center and gained 10 yards to the 4, and on the next play Porinsh ran it in.

The Sioux extended their lead on a 43-yard touchdown pass from Colehour to Jim Hester to finish off a six-play 80-yard drive.

Parsons had cut the lead to 21-10 in the third quarter, but UND capped off a 72-yard drive with a 3-yard touchdown run by Porinsh with 15 seconds remaining in the third quarter.

The Sioux made it 35-10 with 6:46 left in the game on Colehour's second 43-yard TD pass of the afternoon, this time to Porinsh.

Parsons made a valiant effort to come back in the game's final minutes, narrowing the score to 35-24 with 3:10 to play, but UND put the game out of reach when Colehour hit sophomore split end Billy Predovich in the end zone with a 30yard pass on a third-and-13 play with 51 seconds left in the game. Mann's extra point made it 42- director Lee Bohnet.

Colehour was named the game's most valuable back and UND's Roger Bonk was named the most valuable lineman.

After watching Colehour throw for 274 yards, Parsons coach Marcelino Huerta, Jr., said after the game that Colehour "was the best quarterback I've seen this year. He's a pro prospect, you can bet on that."

Note: This summary was excerpted from a game story written by former UND sports information



	BOX 2	CORE	
1	2	3	

UND 14 7

SCORING SUMMARY ATTENDANCE: 7,500

UND Colehour 13 pass to Conrad (Mann kick) Porinsh 4 run (Mann kick) UND Colehour 43 pass to Hester (Mann kick) Prince 1 run (O'Dell kick) O'Dell 30 field goal Porinsh 3 run (Mann kick) Colehour 43 pass to Porinsh UND (Mann kick) Prince 14 pass to Coleman

(O'Dell kick) Prince 4 pass to Marcellin PAR (O'Dell kick) UND Colehour 30 pass to Predovich (Mann kick)

TEAM STATISTICS UND PAR First Downs Rushes-Yards 44-164 34-93 Passing Yards Plays-Total Off. 274 81-438 65-307 Passing (C-A-I) 22-37-2 17-31-0 Fumbles-Lost 4-40 5-64 Penalties-Yds Punts-Average

INDIVIDUAL STATISTICS

Rushing: UND Porinsh 23-90, Quaderer 17-64, Colehour 3-8, Bergh 1-2.

PAR Moore 9-58 (other Parsons individual totals not available).

Passing: UND Colehour 22-37-2 for 274 and

PAR Prince 17-31-0 for 214 and 2 TD.

Receiving: UND Predovich 7-87, Porinsh 6-44. Bergh 4-41, Hester 3-74, Conrad 2-28.

PAR Coleman 6-96 (other Parsons individual



(6) NORTH DAKOTA 38 (3) CAL POLY21

December 9, 1972 • Hughes Stadium • Sacremento, Calif.

CAMILLIA BOWL

SACRAMENTO, Calif. - More than 17,000 fans were on hand to see North Dakota defeat Cal Poly-San Luis Obispo, 38-21, in the 12th annual Camellia Bowl in a game that decided the NCAA West College Football championship.

The win was the 10th of the season for the Sioux. setting a school record. UND finished the year with a 10-1 mark, while Cal Poly finished 8-1-1.

UND shut down a Cal Poly running game that was averaging 227 yards per game, limiting the Mustangs to just 63 rushing yards on 33 attempts.

Meanwhile the Sioux ran for 266 yards on 70 attempts, led by senior Mike Deutsch's 119 yards on 41 carries.

North Dakota took a 3-0 lead 4:30 into the game on a 36-yard field goal by Jim Gronowski and made it 10-0 when Jay Gustafson connected with tight end Lawrie Skolrood on a 13-yard touchdown pass with 2:40 left in the first quarter.


UND was leading 17-0 in the second quarter when Cal Poly defensive tackle Dave Quirk intercepted a pass and returned it 60 yards for a touchdown. That made it 17-7 at halftime.

UND upped its lead to 24-7 with 2:18 to play in the third quarter on a 2-yard run by Deutsch. The touchdown capped a 17-play, 81-yard drive that took over seven minutes.

The Sioux eventually opened up a 31-7 lead before Cal Poly managed two touchdowns in the game's final four minutes.

UND was just trying to run out the clock, but freshman running back Dale Kasowski scored on a 49-yard run up the middle with just three seconds to play.

NOTES: The crowd of 17,194 was the highest of all four 1972 NCAA regional bowls ... Deutsch was named the game's most valuable offensive player and Cal Poly linebacker Gregg Lee received the game's most valuable defensive player honors - the team's respective schools received \$1,000 scholarships in the names of the two players ... The game was televised by ABC to a regional audience, with Lee Grosscup and Lynn Sanners handling the announcing chores ... The contest was seen on KTHI-TV, Ch. 11, in Grand Forks ... Game time temperature was 34 degrees.



BOX SCORE

Score	1	2	3	4	T
UND	10	/	/	14	38
Cal Poly	0	7	0	14	21

SCORING SUMMARY ATTENDANCE: 17,194 UND Gronowski 36 field goal

J. Gustafson 13 pass to Skolrood (Gronowski kick) UND J. Gustafson 6 pass to R. Gustafson (Gronowski kick) Quirk 60 pass interception (Guerra kick) CP Deutsch 2 run (Gronowski kick)
J. Gustafson 5 run (Gronowski kick) UND UND Pettas 29 pass to Mead (run failed) Thomas 1 run (Thomas run) CP

TEAM STATISTICS	UND	CP
First Downs	26	7
Rushes-Yards	70-266	33-63
Passing Yards	136	111
Plays-Total Off.	96-402	50-174
Passing (C-A-I)	11-26-3	7-17-1
Fumbles-Lost	2-0	3-1
Penalties-Yds	5-50	10-119
Punts-Average	5-34	7-36

Kasowski 49 run (Gronowski kick)

INDIVIDUAL STATISTICS Rushing: UND Deutsch 41-119, Kasowski 1-49, Helman 10-38, J. Gustafson 8-22, Belmore 7-22, Walker 3-16.

CP Thomas 13-29, Pettas 11-13, Gliniak 5-11, Hubbard 3-6. Robbins 1-4.

Passing: UND J. Gustafson 11-26-3 for 136 and

CP Pettas 7-16-1 for 111 and 1 TD, Robbins 0-1-0

Receiving: UND Stromberg 4-37, R. Gustafson 3-38, Skolrood 2-38, Deutsch 2-23. CP Mead 3-62, Caccavo 2-18, Nafziger 1-22, Thomas

November 29, 1975 • Memorial Stadium • Grand Forks, N.D.

NCAA DII REGIONAL PLAYOFFS

GRAND FORKS, N.D. – Unranked Livingston (Ala.) scored three second-half touchdowns to break a 14-14 halftime tie and upset No. 1-ranked North Dakota in a first round NCAA playoff game at Memorial Stadium.

Livingston raised its record to 10-2 and advanced to the NCAA Division II semifinals in Wichita Falls. Texas, where it lost to Northern Michigan in the Pioneer Bowl. Northern Michigan went on to the Camellia Bowl in Sacramento, Calif., where it won the national championship.

The loss to Livingston was the first of the season for UND, which finished 9-1.

After Livingston took a 14-0 first guarter lead. the Sioux came back with a strong second quarter, scoring touchdowns on a seven-yard run by quarterback Brian Grover and an eightyard run by running back Dale Kasowski.

Kasowski led all runners with 146 yards rushing

The game was fairly even, statistically, but Livingston made big plays, while North Dakota was victimized by mistakes and an inability to make plays at key times.

The Sioux drove to Livingston's 10-yard line on their opening possession, but were stopped on a fourth-and-one from there

With the score tied 14-14 in the third quarter, a pass reception by UND's Tom Petrik moved the ball to the Livingston four-yard line, but a clipping penalty negated the gain, and UND failed to score.

Livingston, which used a wishbone formation and no-huddle offense with alternating quarterbacks throughout, scored what was the eventual game-winning touchdown on an eight-yard run by quarterback Ricky Seale with 1:33 left in the third quarter.

The Tigers made it 28-14 on a 63-yard touchdown run by quarterback Willie Slater with 11:48 left in the game.

Livingston running back Alvin Edwards took a counter handoff 49 yards for a touchdown with 5:51 to finish the scoring.

NOTES: UND came into the game ranked first nationally in three polls – the UPI, AP and NCAA polls, while Livingston was unranked ... The temperature was 28 degrees at game time but was not considered a factor in the outcome, according to UND coach Jerry Olson ... There was a 10-to 15-mile per hour wind out of the northwest that grew stronger as the game went on ... The game was not televised ... Livingston linebacker Paul Davis made eight solo tackles, assisted on five others and forced two fumbles.



BOX SCORE

Score	1	2	3	4	т
Livingston	14	0	7	13	34
UND O	Ω	14	Ω	Ω	14

G SUMMARY ATTENDANCE: 5,212 Johnson 3 run (Mullinax kick) SCORING SUMMARY

Rawlinson 1 run (Mullinax kick) UND Grover 7 run (Przbylski kick) UND Kasowski 8 run (Przbylski kick) Seale 8 run (Mullinax kick) LU Slater 63 run (Mullinax kick) Edwards 49 run (kick blocked)

TEAM STATISTICS	LU	UND
First Downs	15	19
Rushes-Yards	65-373	55-301
Passing Yards	41	103
Plays-Total Off.	70-414	73-404
Passing (C-A-I)	1-5-0	8-18-1
Fumbles-Lost	2-1	3-2
Penalties-Yds	8-51	6-70
Punts-Average	5-28	3-31

INDIVIDUAL STATISTICS

Rushing: LU Slater 11-99, Edwards 5-82, Rawlinson 14-68, Johnson 13-56, Seale 13-35, O'Neal 6-27, Burnette 3-6. UND Kasowski 25-146, Grover 13-82, Deutsch

Passing: LU Seale 1-4-0 for 41 and 0 TD. UND Grover 8-18-1 for 103 and 0 TD.

Receiving: LU Woods 1-41. UND Petrik 6-89, Wacker 2-14.



(5) MISSISSIPPI COLLEGE35
(3) NORTH DAKOTA15

November 24, 1979 • Mississippi Memorial Stadium • Jackson, Miss.

FIRST ROUND, NCAA DII PLAYOFFS

JACKSON, Miss. - UND took a 7-6 lead into the locker room at halftime, but Mississippi College scored 15 points in the first nine minutes of the third quarter and went on to win, 35-15, in the opening round of the NCAA Division II playoffs.

It was the second time in five years that a UND playoff appearance was spoiled by a Gulf South Conference team, with both losses coming by 20 points. In 1975, Livingston (Ala.) beat the Sioux 34-14 after the game was tied 14-14 at the half.

Mississippi College raised its record to 10-2 and advanced to the NCAA Division II semifinals, where it lost to eventual national champion

UND finished its season with a 10-2 record.

The Choctaws led 6-0 in the second guarter, but UND went 68 yards in 12 plays, scoring on a oneyard touchdown run by Gary Pietruszewski with 6:21 to play before the half.

The Sioux received the second-half kickoff, but on UND's fourth play of the third quarter, Mississippi College recovered a Sioux fumble on the UND 36-vard line, and the Choctaws scored seven plays later on a one-vard run by Wayne Pharis to take the lead with 10:34 to play in the third. A two-point conversion made the score

On North Dakota's next play from scrimmage, Mississippi College linebacker Ralph Ashley intercepted a pass at the Sioux 38, and the Choctaws scored on a 20-yard run by Bruce Hulitt with 6:43 left in the third.

Mississippi College extended its lead to 28-7 just 30 seconds into the fourth quarter on a five-yard run by Daryl Posey.

Pietruszewski scored his second touchdown of the game with 2:48 to play and UND's Tom Shorma ran in the two-point conversion attempt to make the score 28-15, but an on-side kick attempt by the Sioux failed.

Mississippi College's Major Everett then scored on a 41-yard run up the middle with 1:09 to play for the final score of the game.

NOTES: UND left end Joe Friederichs led all players with 17 total tackles, with four of those for lost yardage ... The game was the first-ever postseason game for Mississippi College ... UND held Choctaws tailback Calvin Howard to just 56 yards rushing; Howard came into the game as the No. 2 rusher in Division II with 1,401 yards ... The field was soaked by four inches of rain on the two days prior to the game \dots Game time was 7:30 p.m. to accommodate an afternoon game between Mississippi and Mississippi State on the same field.



BOX SCORE						
1	2	3	4	т		
0	7	0	8	15		
3	3	15	14	35		

SCORING SUMMARY ATTENDANCE: 5 070

MC MC MacNealy 22 field goal MacNealy 32 field goal Pietruszewski 1 run (Cook kick) UND MC Pharis 1 run (Hulitt run) Hulitt 20 run (MacNealy kick) Posey 5 run (MacNealy kick) Pietruszewski 1 run (Shorma run) Everett 41 run (MacNealy kick) UND

TEAM STATISTICS	UND	MC
First Downs	11	20
Rushes-Yards	31-90	76-366
Passing Yards	179	15
Plays-Total Off.	65-269	82-381
Passing (C-A-I)	13-34-3	1-6-2
Fumbles-Lost	2-2	3-0
Penalties-Yds	5-56	7-41
Punts-Average	5-39	4-33

INDIVIDUAL STATISTICS Rushing: UND Biolo 8-31, Hroza 11-23, Jones

5-20, Muckenhirn 1-13, Pietruszewski 3-5, Jensen 2-(-1), Gibson 1-(-1). MC Everett 12-128 Hulitt 18-95 Howard 15-56 Posey 11-54, Wright 1-20, Pharis 10-8, Hughes 7-3, Kincaid 1-1, Jones 1-1.

Passing: UND Biolo 13-34-3 for 179 and 0 TD **MC** Pharis 1-3-1 for 15 and 0 TD, Hughes 0-2-1 for 0 and 0 TD, Posey 0-1-0 for 0 and 0 TD.

Receiving: UND Muckenhirn 3-66, Gibson 3-47, Shorma 3-43, Jordan 3-16, Anderson 1-7 MC Posey 1-15.

November 21, 1992 • Brandenburg, Field/Carnie Smith Stadium • Pittsburg, Kan.

FIRST ROUND, NCAA DII PLAYOFFS

PITTSBURG, Kan. - Pitt State running back Ronald Moore ran for 100 yards on 29 carries and scored three touchdowns - two in the second half - to lead the No. 1-ranked Gorillas to a 26-21 comeback win over 13th-ranked North Dakota in the first round of the NCAA Division II playoffs.

It was the third consecutive playoff defeat for North Dakota, which finished the 1992 season with a 6-4-1 overall record.

It was the 23rd consecutive win for Pitt State, the defending national champion. The Gorillas raised their record to 12-0 with the win and went on to win two more playoff games before losing, 17-13, to Jacksonville State in the NCAA Division II championship game in Florence, Ala.

Moore gave the Gorillas a 6-0 lead and the extra point by Jeff Wood made it 7-0 with 9:46 to play in the first quarter after an eight-play, 48-yard

UND cut the score to 7-6 with 2:06 to play in the first quarter when running back Shannon Burnell scored on a two-yard run to cap a 14-play, 60yard drive. UND kicker Darcy Dahlem's extrapoint attempt was blocked.

Pitt State scored on its next possession on a 13yard touchdown scramble by quarterback Brian Hutchins. The extra-point snap was fumbled, and Wood did not get a kick off, making the score 13-6 with 24 seconds left in the first.

UND took the lead on Burnell's second touchdown of the day, a two-yard run with 6:32 to play in the second quarter. Sioux quarterback threw to tight end John Schumacher for the two-point conversion, making the score 14-13 in favor of UND.

That was the score at halftime, but Pitt State scored on its first drive of the third quarter after UND turned the ball over by fumbling the second half's opening kickoff.


After recovering on the UND 33-yard line, Pitt State scored on its eighth play, a one-yard run by Moore with 11:09 to play in the third. A twopoint conversion pass was incomplete, making the score 19-14.

The Gorillas extended their lead early in the fourth quarter. Late in the third quarter, Pitt State's Joel Thornton intercepted a Wahl pass at the Gorillas' 31-yard line and returned it nine NOTES: Moore went on to win the Harlon Hill vards to the Pitt State 40.

After seven plays ended the third quarter, Moore finished the drive on the first play of the fourth quarter on a three-yard touchdown run. Wood's kick made it 26-14.

UND cut the lead to 26-21 with 3:34 to play in the game on a 40-yard touchdown pass from Wahl to Tim Gelinske and extra point by Dahlem.

The Sioux had one final possession, getting the ball on their own 31-yard line with 2:01 to play. Three straight Wahl completions moved the ball to the Pitt State 48-yard line, but the Sioux turned it over on possessions, and the Gorillas ran out the clock.



BOX SCORE							
Score	1	2	3	4	т		
JND	6	8	0	7	21		
PSU	13	0	6	7	26		
SCORING SUMMARY ATTENDANCE: 5,212							
PSU Moore 1 run (Wood kick)							
JND	Burnell 2 run (kick failed)						
DC11	Hutchine '	10	n / v	failed			

UND Burnell 2 run (Wahl pass to Schumacher) Moore 1 run (pass failed)

Moore 3 run (Wood kick) Wahl 40 pass to Gelinski (Dahlem kick)

TEAM STATISTICS	UND	PSU
First Downs	20	15
Rushes-Yards	53-115	53-215
Passing Yards	218	77
Plays-Total Off.	80-333	61-292
Passing (C-A-I)	16-27-1	4-8-0
Fumbles-Lost	4-2	5-2
Penalties-Yds	2-15	7-45
Punts-Average	3-27	6-26

INDIVIDUAL STATISTICS

Rushing: UND Burnell 37-127, Almlie 4-5, Wahl **PSU** Moore 29-100, Tobin 9-77, Hutchins 9-25, Hafner 5-3, Jordan 1-2.

Passing: UND Wahl 16-27-1 for 218 and 1 TD. **PSU** Hutchins 3-7-0 for 53 and 0 TD, Hafner 1-1-0 for 24 and 0 TD.

Receiving: UND Gelinske 9-129, Schumacher 3-37, Leingang 2-28, Almlie 1-13, Schramm

PSU Sparkman 2-63, Klinge 1-7, Moore 1-7,

award in 1992 and later played in the NFL ... The game time temperature was 43 degrees with the wind measured at 10-15 miles per hour from the northeast.



(9) NORTH DAKOTA 17 (17) PITTSBURG STATE14

November 20, 1993 • Memorial Stadium • Grand Forks, N.D.

FIRST ROUND, NCAA DII PLAYOFFS

GRAND FORKS, N.D. - UND's Darcy Dahlem kicked a 31-yard field goal with 6:36 to play to lift the Fighting Sioux to a 17-14 win over Pittsburg State in the first round of the NCAA Division II playoffs.

The win sent UND (9-2) into the second round of the playoffs against North Central Conference co-champion Mankato State (10-2), which defeated Missouri Southern, 34-13, in the first round. Pittsburg State ended its season with an 8-3 overall record.

The game was a rematch of the 1992 NCAA Division II playoff game that saw Pittsburg State defeat UND, 26-21, in Pittsburg, Kan.

Dahlem's kick was the 11th play in a 57-yard drive. On the winning drive, UND running back Shannon Burnell ran three times for 21 yards, but the biggest play was a 12-yard sideline pass from Sioux quarterback K.J. Coghlan to Aaron Schramm on which UND was given an additional five vards because of a Pitt State facemask penalty. That gave UND a first down on the Gorillas' 23-yard line. After the drive stalled at the PSU 13-yard line, Dahlem made his gamewinning kick.

Pitt State took the ensuing kickoff and moved to the UND 28-yard line, but on second-andnine, Sioux safety Monte Schmaltz stopped a Gorillas' option play for a four-yard loss, and on third-and-13, UND cornerback Dallas Rysavy stopped an attempted reverse for a 14-yard loss. On fourth down and 27, the Sioux stopped Pitt State quarterback Brian Hutchins to take over on downs with 1:17 to play. Five plays later UND ran out the clock to end the game.

UND tied the score 14-14 with 1:52 to play in the third quarter on a 27-vard touchdown pass from Clay Wagner to Aaron Schramm.

Pittsburg State held a 7-0 halftime lead after scoring on a 10-yard pass from Brian Hutchins to Paul Sparkman with 11 seconds to play in the first quarter.

The Sioux tied it, 7-7, with 11:05 to play in the third quarter when Wagner connected with Tom Hagert on a 41-yard TD pass.


The Gorillas took a 14-7 lead with 4:29 to play in the third guarter on a two-vard run by Hutchins.

The game took just 2:27 to play, as both teams relied heavily on their rushing prowess to keep the clock moving. UND rushed 46 times for 230 yards, while Pitt State ran 51 times for 259 yards.

The Sioux attempted just 23 passes on the afternoon, and the Gorillas threw just six times.

Burnell had 191 rushing yards on 32 carries for UND, while Pitt State's Joey Tobin had 125 rushing yards on 21 carries.

NOTES: UND snapped a three-game postseason losing streak ... The game was played on a sunny day with a game-time temperature of 41 degrees and a south wind gusting between 10 and 20 miles per hour ... The last time UND played host to a playoff game was in 1975 against Livingston.



BOX SCORE						
Score PSU	1 7	2 0	3 7	4 0	T 14	
UND	0	0	14	3	17	

ATTENDANCE: 3,759 SCORING SUMMARY

Hutchins 10 pass to Sparkman (Wood kick) UND Wagner 41 pass to Hagert (Dahlem kick) Hutchins 2 run (Wood kick) Wagner 27 pass to Schramm PSU (Dahlem kick) Dahlem 31 field goal

PSU	UND
17	21
51-235	46-210
34	180
57-269	69-390
3-6-1	14-23-0
0-0	3-0
3-14	4-45
4-41	2-41
	17 51-235 34 57-269 3-6-1 0-0 3-14

INDIVIDUAL STATISTICS

Rushing: PSU Tobin 21-125, Fairchild 6-60, Hutchins 17-47, Gaines 6-17, Klinge 1-(-14). UND Burnell 32-191, Almlie 2-15, Wagner 10-3,

Passing: PSU Hutchins 3-6-1 for 34 and 1 TD. **UND** Wagner 11-18-0 for 151 and 2 TD, Coghlan 3-5-0 for 29 and 0 TD.

Receiving: PSU Sparkman 2-15, Ropp 1-19. **UND** Hagert 5-72, Schramm 4-55, Schwab 2-28, Burnell 2-17, Leingang 1-8.

(9) NORTH DAKOTA 54 (12) MANKATO STATE.....21

November 27, 1993 • Memorial Stadium • Grand Forks, N.D.

QUARTERFINALS, NCAA DII PLAYOFFS

GRAND FORKS, N.D. - UND guarterback Clay Wagner threw for 294 yards and a school playoffrecord five touchdown passes (broken in 2001) to lead the Fighting Sioux to a 54-21 quarterfinal playoff win over Mankato State at Memorial

It was a cold day in Grand Forks, with the gametime temperature just 15 degrees, but both teams' offenses were hot. The Sioux racked up 481 total offensive yards, while the Mavericks tallied 373 yards of their own in total offense.

Another factor in the game was turnovers, with Mankato State committing seven to just one by

The win advanced North Dakota (10-2) to the NCAA semifinals against Indiana (Pa.) (12-0).

The Sioux jumped out to a 21-0 lead on Mankato State and led 41-7 after three quarters to all but clinch the victory. Both teams scored two touchdowns in the fourth quarter.

UND started fast, scoring on its opening drive on a 29-yard screen pass from Wagner to running back Shannon Burnell.

The Mavericks, meanwhile, threw interceptions on their first two possessions, but the Sioux did not capitalize on those turnovers.

With UND leading 14-0 in the second quarter, the Mavericks fumbled the ball away on their own 33-yard line, and this time UND took advantage of the miscue, with Wagner throwing a 29-yard pass to Tom Hagert for a touchdown.

It was one of three touchdown catches on the day for Hagert, who on the afternoon totaled 156 yards on eight receptions.

After Mankato State scored on an impressive 15-play drive to make it 21-7. UND took just two plays to make it 28-7 when Wagner found Hagert in the end zone for a 40-yard touchdown

A 29-yard field goal by Sioux kicker Darcy Dahlem made it 31-7 with 14:05 to play in the third quarter, and then Wagner and Hagert combined for their third touchdown, this time a 41-yarder with 7:32 to play.


Dahlem's second field goal of the day, a 32-yarder, made it 41-7 after three.

Among the game's defensive standouts were Sioux cornerbacks Brent Johnson and Dallas Rysavy. Johnson had two interceptions and eight total tackles, and Rysavy had nine total tackles and one pass breakup.

Burnell had 126 rushing yards on 24 carries. It was Burnell's third consecutive 100-yard rushing game in the playoffs.

Mavericks' quarterback Jamie Pass, a Harlon Hill Award finalist, threw for 215 yards and was also Mankato State's leading rusher, with 90 yards on 14 carries

NOTES: UND held the ball for 34:32 to 25:28 for



MSU Quartedock Jamin Pless						
	E	SOX S	CORE			
Score	1	2	3	4		Т
MSU UND	0 7	7 21	0 13	14 13		21 54

SCORING SUMMARY ATTENDANCE: 3.047 Wagner 29 pass to Burnel (Dahlem kick) UND Burnell 6 run (Dahlem kick) Wagner 29 pass to Hagert

(Dahlem kick) MSU Pass 22 pass to Nelson (Navitsky kick) Wagner 40 pass to Hagert UND (Dahlem kick) Dahlem 29 field goal

Wagner 41 pass to Hagert

(Dahlem kick)
Dahlem 32 field goal UND MSU Pass 5 pass to Erickson (Navitsky kick)

MSII Erickson 3 run (Navitsky kick) Wagner 4 pass to Leingang (Dahlem kick)

Sorenson 2 run (kick UND

blocked) TEAM STATISTICS MSU UND First Downs Rushes-Yards 28-135 45-178 Passing Yards Plays-Total Off. Passing (C-A-I) 238 303 86-373 76-481 18-31-0 28-58-5 Fumbles-Lost 1-1 3-22 2-2 8-50 Penalties-Yds Punts-Average

INDIVIDUAL STATISTICS
Rushing: MSU Pass 14-90, Erickson 10-44, Skow 3-9, Hebgen 1-(-8). **UND** Burnell 24-126, Mayer 9-19, Almlie 3-16, Sorenson 4-11, Thorstenson 2-7, Langer 1-2,

Passing: MSU Pass 25-52-5 for 215 and 2 TD, Hebgen 3-6-0 for 23 and 0 TD. UND Wagner 17-30-0 for 294 and 5 TD, Coghlan 1-1-0 for 9 and 0 TD.

Receiving: MSU Erickson 8-41, Davis 7-55, Spikner 6-61, Nelson 3-41, Kelly 2-21, Kayser 1-14, Merritt 1-5.

1-14, Merritt 1-5. **UND** Hagert 8-156, Leingang 4-55, Burnell 2-31, Schwab 1-41, Borchardt 1-9, Almlie 1-7, Schramm 1-4



December 4, 1993 • George P. Miller • Indiana, Pa.

SEMIFINALS, NCAA DII PLAYOFFS

INDIANA, Pa. – UND's 1993 playoff run came to an end on a muddy field in Indiana, Pa., as fourth-ranked IUP opened up a 21-0 lead and did not allow the Sioux to get on the scoreboard until there were just 24 seconds remaining in the game.

Like the Sioux did a week earlier against Mankato State, IUP dominated the time of possession, holding the ball for 36:46 to UND's 23:14. The Indians ran 72 offensive plays to just 52 for the Sioux.

IUP raised its record to 13-0 and advanced to the national championship game the following week in Florence, Ala., where the Indians lost to North Alabama. UND ended its season with a 10-3 record.

IUP got all the points it needed on the opening drive of the game, when running back Michael Mann, a Harlon Hill Award finalist, scored on a four-yard run to cap a 12-play drive. Mann carried seven times for 28 yards on the drive. Indians' kicker Michael Geary kicked the extra point to make it 7-0 with 9:27 to play in the guarter.

UND came right back with an impressive possession of its own, but its 17-play drive ended with no points when Sioux kicker Darcy Dahlem missed a 22-yard field goal. The drive took 8:03.

UND then forced IUP to punt, but the Sioux fumbled on the return, and the Indians capitalized on the turnover by scoring on a 10-yard pass from quarterback Scott Woods to Derrick Smith, making it 14-0 with 12:20 to play in the half.


The Sioux managed just one first down and 25 yards in their next two possessions, and IUP upped its lead to 21-0 on an eight-yard pass from Woods to Scott McLellan with 54 seconds left in the half

The only scoring in the second half came on UND's final drive of the game. Trailing 21-0 with 3:15 to play, North Dakota moved 83 yards in nine plays, with Sioux quarterback Clay Wagner completing a 24-yard touchdown pass to wide receiver Josh Ostby with 27 seconds left. Dahlem's extra point attempt was blocked.

UND attempted an onside kick, but IUP recovered and kneeled down on the game's final play to run out the clock.

Mann was held to just 58 yards on 17 carries, but IUP's Willie Dodson ran for a game-high 83 yards on 19 carries. Woods completed 19 of 27 passes for 171 yards.

For UND, Shannon Burnell's streak of rushing for 100 yards in three consecutive playoff games came to an end, as Burnell was limited to 48 yards on 10 carries.



BOX SCORE						
Score UND	1	2	3	4	Ţ	
IUP	7	14	0	0	6 21	

SCORING SUMMARY ATTENDANCE: 3,759 IUP Mann 4 run (Geary kick) IUP Woods 10 page to Smith

IUP Woods 10 pass to Smith (Geary kick) IUP Woods 8 pass to McClellan (Geary kick) UND Wagner 24 pass to Ostby (kick blocked)

TEAM STATISTICS	UND	IUP
First Downs	12	20
Rushes-Yards	23-53	45-154
Passing Yards	149	171
Plays-Total Off.	52-202	72-325
Passing (C-A-I)	15-29-1	19-27-0
Fumbles-Lost	1-1	0-0
Penalties-Yds	1-15	4-45
Punts-Average	5-35	4-38

INDIVIDUAL STATISTICS

Rushing: UND Burnell 10-48, Mayer 1-12, Almlie 2-8, Sorenson 5-3, Wagner 5-(-18). IUP Dodson 19-83, Mann 17-58, Glass 3-6, Woods 5-5, Campolo 1-2.

Passing: UND Wagner 15-29-1 for 149 and 1 TD. **IUP** Woods 19-27-0 for 171 and 2 TD.

Receiving: UND Leingang 4-23, Schramm 3-44, Hagert 3-29, Mayer 2-21, Ostby 1-24, Burnell 1-13, Sorenson 1-(-5). IUP McClellan 4-48, J. Smith 4-38, Turner 3-21,

Mann 2-20, D. Smith 2-18, Glass 2-13, Campolo 1-11, Dodson 1-2.

November 19, 1994 • Memorial Stadium • Grand Forks, N.D.

FIRST ROUND, NCAA DII PLAYOFFS

GRAND FORKS, N.D. – UND quarterback Clay Wagner threw three touchdown passes and Sioux running back Ross Almlie ran for 174 yards to lead North Dakota to an 18-6 win over Northeast Missouri in the first round of the 1994 NCAA Division II playoffs at Memorial Stadium.

The win was the seventh in a row for the Sioux and their 13th home win in their past 14 home games.

UND (9-2) advanced to play North Dakota State in the Division II quarterfinals, while Northeast Missouri finished its season with an 8-3 mark.

The Sioux opened the scoring when Wagner threw a 14-yard touchdown pass to receiver Josh Ostby with 12:11 to play in the first quarter. It was the seventh consecutive game in which Ostby caught a touchdown pass. UND kicker Juan Gomez-Tagle's extra-point attempt was blocked.

Still leading 6-0, the Sioux got on the board again early in the second quarter. UND cornerback Brent Johnson intercepted a pass by Bulldogs' quarterback Mike Vaughn at Northeast Missouri's 38-yard line and returned it 11 yards to the 27-yard line.

UND scored on its third play after the turnover when Wagner threw a 24-yard scoring pass to sophomore running back Tom Langer. It was Langer's first career touchdown. A two-point conversion pass attempt failed, and UND led 12-0 with 12:58 to play in the half.

The Bulldogs narrowed the score to 12-6 on a three-yard run by tailback Jarrett Anderson on Northeast Missouri's first drive of the second half. Kicker Scott Rudel's extra point attempt was no good.

UND regained its 12-point lead on its next drive. A short kickoff was brought back by Sioux return man James Cheatham to UND's 41, and UND moved downfield in just six plays. Langer ran up the middle for 20 yards to the Northeast Missouri 36, and then Wagner connected with junior wide receiver Jeff McElroy on a 16-yard touchdown pass with 10:39 to play in the third. Once again, a two-point conversion pass attempt failed, and the 18-6 score held up for the remainder of the game.

The Bulldogs moved into UND territory three times, but could get no closer than the Sioux 26, and each time the UND defense held.

noseguard Mark Callahan had 14 total tackles (five solo), including one quarterback sack, and linebacker Tim Tibesar had 11 total tackles (four

Anderson, a Harlon Hill Award finalist, had 147 yards rushing on 36 carries and Northeast Missouri tight end led all receivers with six catches for 63 yards.



	Е	ox s	CORE		
Score	1	2	3	4	т
NE Missouri	0	0	6	0	6
UND	6	6	6	0	18
SCORING SU	MMA	RY	ATT	ENDA	NCE: 3,5
UND Wag	ner 1	4 pas	s to O	stby	
(kick	bloc	ked)			
UND Wag	ner 2	4 pas	s to La	naer	

20

(kick blocked)

UND Wagner 24 pass to Langer (pass failed)

NEM Anderson 3 run (kick failed)

UND Wagner 16 pass to McElroy (pass

failed) TEAM STATISTICS UND First Downs 20 18 Rushes-Yards 49-172 41-240 Passing Yards Plays-Total Off. 115 80 82-287 59-320 Passing (C-A-I) 13-33-1 8-18-1 Fumbles-Lost 4-2 1-5 3-15 Penalties-Yds Punts-Average 3-25

INDIVIDUAL STATISTICS

Rushing: NEM Anderson 36-147, Cross 10-28, 2-(-1), Scott 1-(-2). UND Almile 27-174, Langer 3-30, Thorstenson 3-20, Erickson 3-16, Wagner 5-0.

Passing: NEM Thompson 11-29-0 for 105 and 0 TD, Vaughn 2-4-1 for 10 and 0 TD. UND Wagner 8-18-1 for 80 and 3 TD.

Receiving: NEM Copeland 6-63, Koltz 2-16, Anderson 2-15, Bray 2-10, Bramon 1-11. UND McElroy 3-20, Ostby 2-21, Langer 1-24, Schwab 1-9, Leingang 1-6.



195 (13) NORTH DAKOTA STATE......41 **(7) NORTH DAKOTA10**

November 18, 1995 • Memorial Stadium • Grand Forks, N.D.

FIRST ROUND, NCAA DII PLAYOFFS

GRAND FORKS, N.D. – UND opened up a 10-0 lead after the first quarter, but North Dakota State scored 41 unanwered points and went on to defeat the Sioux 41-10 in the first round of the playoffs.

UND finished its season with a 9-2 record, while NDSU raised its mark to 10-2 and went on to lose to Pitt State in the playoff quarterfinals.

For the Bison, the win avenged a 21-7 loss to the Sioux two weeks earlier at Memorial Stadium.

NDSU's offense rolled up 297 rushing yards on 55 carries and added 116 yards through the air for 413 total yards, more than double UND's 200 net offensive yards.

A pair of freshmen – quarterback Kevin Feeney and running back Reggie Scott – did most of the damage for the Bison. Feeney had 27 carries for 135 yards and completed 10 of 11 passes for 116 yards. Scott had 155 rushing yards on 27 carries and also caught four passes for 21 yards.


UND scored first after a 14-play, 62-yard drive with a 20-yard field goal by Juan Gomez-Tagle with 5:52 to play in the first quarter. UND freshman running back Phillip Moore carried nine times for 54 yards on the drive.

The Sioux then forced the Bison to punt after just three plays, and on first-and-10 from the UND 38, Sioux quarterback Kevin Klancher hit wide receiver Josh Ostby on a 53-yard pass and an NDSU personal foul put the ball on the four-yard line. Moore scored on the next play on a four-yard run up the middle, and Gomez-Tagle kicked the extra point to make it 10-0 with 3:17 remaining in the first quarter.

UND managed just 84 yards after that, however, while NDSU got four touchdown runs from Feeney and two from Scott.

The leading tackler in the game for North Dakota was left end David Hillesheim, who had 11 tackles (all solo). Sioux linebackers Tim Tibesar and Jason Mitchell each had nine tackles.

NOTES: This was UND's fourth straight season to appear in the NCAA playoffs. The game was played under sunny skies and a 35-degree temperature with a SE win blowing from 10-20 miles per hour.



BOX SCORE

Score	1	2	3	4	T
NDSU	0	14	14	13	41
UND	10	0	0	0	10

SCORING SUMMARY ATTENDANCE: 5,595

UND	Gomez-Tagle 20 field goal
UND	Moore 4 run (Gomez-Tagle kick)
NDSU	Feeney 2 run (Marma kick)
NDSU	Scott 22 run (Marma kick)
NDSU	Feeney 3 run (Marma kick)
NDSU	Scott 25 run (Marma kick)
NDSU	Feeney 1 run (kick failed)
NDSU	Feeney 5 run (Marma kick)

TEAM STATISTICS First Downs Rushes-Yards Passing Yards Plays-Total Off. Passing (C-A-I) Fumbles-Lost Penalties-Yds	NDSU 23 55-297 116 66-413 10-11-0 0-0 3-15	8 25-85 115 44-200 9-19-0 0-0 2-10
Punts-Average	2-32	5-27

INDIVIDUAL STATISTICS

Rushing: UND Moore 16-75, DelDotto 3-5, Klancher 5-1, McElvoy 1-4. NDSU Feeney 27-135, Scott 23-155, Roller 5-7.

Passing: UND Klancher 9-19-0 for 115 and 0 TD.

NDSU Feeney 10-11-0 for 116 and 0 TD.

Receiving: UND Ostby 3-72, McElroy 3-15, Kleinsasser 1-16, Moore 1-8, Langer 1-4. NDSU Scott 4-21, Swanson 2-35, Gidley 2-13, Artz 1-27, Heismeyer 1-20.

198 (6) NORTHERN COLORADO52 (7) NORTH DAKOTA 24

November 21, 1998 • Nottingham Field • Greeley, Colo.

FIRST ROUND, NCAA DII PLAYOFFS

GREELEY, Colo. – North Dakota's fifth NCAA playoff appearance of the decade started with a first-half shootout and ended in a defensive struggle.

In the end, UND did not have enough weapons as Northern Colorado came away with the first-round victory in a game that saw each team rack up more than 500 yards of total offense (UND 507. UNC 520).

North Dakota's season came to an end with the Sioux posting an 8-3 overall record. Northern Colorado, bidding for its third consecutive national title, upped its record to 11-1, but were defeated the next week in the quarterfinals by eventual national champion Northwest Missouri State.

Most of the scoring took place in the first quarter, with Northern Colorado leading 28-14 after one. The Bears got two touchdowns in the game's first 5:25, but UND cut the score to 14-7 when Sioux quarterback Sean Greenwaldt hit wide receiver Mike Juhasz on a 40-yard touchdown pass with 7:44 to play in the first quarter.

Northern Colorado scored on its third consecutive drive, though, when quarterback Corte McGuffey ran it in from 14 yards with 5:31 to play in the first.

UND was forced to punt on its next possession and Bears return man Keith Grable returned the punt 60 yards to the Sioux seven-yard line. McGuffey hit Dillan Micus for a touchdown pass on the next play and the extra point made it 28-7 with 2:47 left in the first quarter.

The Sioux then came back with an impressive drive that ended with a 31-yard touchdown pass from Greenwaldt to Phillip Moore. The extra point made the score 28-14, and that's how the quarter ended.

UNC continued its offensive onslaught in the second quarter, outscoring the Sioux 14-10 to take a 42-24 halftime lead

In all, Northern Colorado scored touchdowns on its first five possessions and on six out of seven possessions in the first half.

The Bears added a field goal and touchdown in the second half to conclude the scoring.

Greenwaldt threw for 229 yards and three touchdowns, two to Juhasz, who caught four passes for 119 yards.

UND running back Phillip Moore rushed 25 times for 155 yards in his final game, the 25th time in his career he topped the century mark.

NOTES: UND posted a 22-3 record when Moore ran for 100 or more yards in a game.



BOX SCORE

Score	1	2	3	4	T
UND	14	10	0	0	24
UNC	28	14	3	7	52

SCORING SUMMARY ATTENDANCE: 7,312

UNC McGuffey 23 pass to Zuniga (Schauer kick) UNC Brown 34 run (Schauer kick) UND Greenwaldt 40 pass to Juhasz (Peterka kick) UNC McGuffey 14 run (Schauer kick)

UNC McGuffey 7 pass to Micus (Schauer kick)

UND Greenwaldt 31 pass to Moore (Peterka kick)

UNC McGuffey 20 pass to Micus

UNC McGuffey 20 pass to Micus (Schauer kick)
UND Greenwaldt 19 pass to Juhasz (Peterka kick)
UND Peterka 24 field goal
UNC McGuffey 3 pass to Zuniga

(Schauer kick)
UNC Schauer 22 field goal
UNC McGuffey 3 pass to Micus

(Schaue

KICK)		
TEAM STATISTICS	UND	UNC
First Downs	24	28
Rushes-Yards	43-219	34-243
Passing Yards	288	277
Plays-Total Off.	90-507	74-520
Passing (C-A-I)	18-47-2	22-40-1
Fumbles-Lost	4-1	0-0
Penalties-Yds	5-57	4-47
Punts-Average	3-42	5-45

INDIVIDUAL STATISTICS

Rushing: UND Moore 25-155, Kleinsasser 4-34, Zaun 4-15, Stein 2-7, Faul 1-7, Greenwaldt 7-1. UNC Wyeth 7-57, McGuffey 11-57, Brown 7-55, Chicarelli 6-44, Micus 1-26, Pepper 2-4.

Passing: UND Greenwaldt 14-34-2 for 229 and 3 TD, Stein 4-13-0 for 59 and 0 TD. UNC McGuffey 22-39-1 for 277 and 5 TD, Brinkerhoff 0-1-0 for 0 and 0 TD.

Receiving: UND Schleusner 5-60, Juhasz 4-119, Moore 2-33, Kleinsasser 2-32, Zaun 2-16, Perkerewicz 1-16, Thielges 1-11, Sedlacek 1-1. UNC Micus 7-76, Zuniga 3-54, Moody 3-36, Richards 3-23, Lonergan 2-17, Wyeth 1-23, Grable 1-19, Chicarelli 1-18, Casco 1-11.



November 20, 1999 • Rickenbrode Stadium • Marvville, Mo.

FIRST ROUND, NCAA DII PLAYOFFS

MARYVILLE, Mo. - North Dakota's sixth NCAA playoff appearance of the 90s decade looked promising as the Fighting Sioux took a 13-0 halftime lead to the locker room.

Northwest Missouri State mounted a comeback, however, scoring 13 points in the second half and sending the game to overtime tied at 13.

UND's season ended when David Jansen scored on a 1-yard plunge and the Sioux were unable to answer

North Dakota's season ended with a 9-2 overall record, while Northwest Missouri raised its record to 11-1 and went on to win the national

UND got the scoring started when cornerback Brant Grimes returned a blocked field goal 66 yards for a touchdown with 3:56 to play in the first quarter. Cameron Peterka kicked the extra point to make it 7-0 and then added two second quarter field goals to give the Sioux a 13-0 halftime lead.

The Bearcats narrowed the margin to 13-7 on a big special teams play of their own when Tony Miles scored on a 64-yard punt return with 12:34 to play in the third quarter.

UND was still leading 13-7 late in the third quarter, but Northwest Missouri put together a nine-play, 51-yard drive that ended with a 46vard field goal by David Purnell That made it 13-10 with 2:14 to play in the third quarter.

The Bearcats tied it with 10:19 to play in the game on another field goal by Purnell, this time from 36 vards out.


Neither team managed any solid scoring chances the remainder of regulation time, and that sent the game to overtime, marking the first time UND was involved in a playoff game that

The Bearcats got the ball first, starting at the UND 25-yard line per NCAA rules. Faced with a third down and 11 to go, the Bearcats called a timeout. After conferring on the sidelines, quarterback Travis Miles hit Tony Miles on a 10-yard pass and on fourth and one, Tucker Woolsey ran for two yards and a first down on the UND 14-yard line.

Jansen then rushed for 11 yards to the threevard line and on third and goal from the one. Jansen ran it in, and Purnell's extra point made it 20-13.

UND got the ball next, but on a fourth and eight play from the Northwest Missouri State 23-yard line, Sioux quarterback Tony Stein's pass to Mike Juhasz was incomplete, ending UND's season.

NOTES: UND sophomore Jed Perkerewicz ran for 141 yards on 30 carries, and Jansen ran for 115 yards on 24 carries for Northwest Missouri



BOX SCORE

Score	1	2	3	4	ОТ	Т
UND	7	6	0	0	0	13
NWMSU	0	0	10	3	7	20

SCORING SUMMARY ATTENDANCE: 5,595 Grimes 66 missed FG return

UND (Peterka kick) UND Peterka 23 field goal UND Peterka 27 field goal Miles 64 punt return (Purnell kick) NWM Purnell 46 field goal Purnell 36 field goal Jansen 1 run (Purnell kick)

TEAM STATISTICS NWMSU	UND	
First Downs	14	19
Rushes-Yards	47-185	37-130
Passing Yards	109	221
Plays-Total Off.	71-294	80-351
Passing (C-A-I)	9-24-2	20-43-3
Fumbles-Lost	2-1	3-2
Penalties-Yds	4-42	6-43
Punts-Average	9-29	5-33

INDIVIDUAL STATISTICS

Rushing: UND Perkerewicz 30-141, Stein 4-18, Zaun 6-16, Faul 7-10. **NWMSU** Jansen 24-115, Tony Miles 2-24

Woolsey 2-5, Team 1- (-4), Travis Miles 8- (-10).

Passing: UND Stein 9-24-2 for 109 and 0 TD. NWMSU Travis Miles 20-42-3 for 221 and 0 TD, LeBlanc 0-1-0 for 0 and 0 TD.

Receiving: UND Juhasz 4-50, Schleusner 3-33,

Headley 2-26. **NWMSU** Tony Miles 11-147, Holmes 3-28, Jansen 3-25, George 1-9, Comer 1-7, Maus 1-5.

(4) NORTH DAKOTA 42 (13) WINONA STATE.....28

November 17, 2001 • Alerus Center • Grand Forks, N.D.

FIRST ROUND, NCAA DII PLAYOFFS

GRAND FORKS, N.D. - UND quarterback Kelby Klosterman tied an NCAA Division II playoff record by throwing six touchdown passes-four to Sioux wide receiver Jesse Smith-to lead North Dakota to a 42-28 win over Winona State in the first round of the NCAA Division II Football Championship playoffs.

The Sioux (11-1) advanced to the NCAA quarterfinals and will play host to Pittsburg (Kan.) State (11-1). Winona State finished its season with a 10-2 record

Klosterman's six TD passes tied the NCAA Division II single-game playoff record set by Portland State's Darren Del'Andrae in a threeovertime game in 1989 and equaled by UC Davis's J.T. O'Sullivan in 2000.

Smith, who caught six passes for 133 yards, tied an NCAA Division II single-game playoff record with his four touchdown receptions. That mark has been achieved three times previously. It was first reached by Lehigh's Steve Kreider in 1977, and later accomplished by West Chester's Scott Asman in a three-overtime game in 1989 and West Chester's Brian Penacale in 1994.

UND took the opening kickoff and drove for a touchdown with a 12-play, 77-yard drive. The drive was capped by a 10-yard Klosterman touchdown pass to tight end John Kyvig. Klosterman then threw a 2-vard TD pass to Kyvig that made it 14-0 with 3:22 to play in the guarter.


Winona State scored its first touchdown on a one-yard run by quarterback Bruce Carpenter, but a 19-yard touchdown pass from Klosterman to Smith upped UND's lead to 21-7 with 3:26 to play in the half.

Winona State responded with a nine-play, 74yard drive capped by a five-yard touchdown pass from Carpenter to Adam Lilla with 21 seconds to play in the half, making it 21-14 at

UND extended its lead to 28-14 with 5:35 to play in the third when Klosterman threw a 16-yard touchdown to Smith, but the Warriors narrowed the score to 28-21 when Carpenter hit Lilla on a 64-yard touchdown pass with 4:17 left in the third.

Less than two minutes later. Klosterman threw a 39-yard touchdown pass to Smith with 2:49 to play in the quarter, making it 35-21, and the duo connected one more time to conclude UND's scoring. Winona State closed the scoring on a 2-vard touchdown pass from Carpenter to Lilla with 26 seconds to play.

NOTES: UND gained a season-high 508 yards of total offense in the game ... Winona State linebacker Jake Tietje led all players with 13 tackles (12 solo). UND's Eric Schmidt had seven solo tackles and five pass breakups ... UND's 42 points was the highest total ever recorded by the Sioux in 16 playoff games ... Perkerewicz's 100yard game was the 12th of his career (second in the playoffs) ... Klosterman's 27 completions was a career high ... Klosterman's six touchdown passes is a UND playoff record and matched the Sioux regular season single-game mark that was set by Corey Colehour in 1966 ... Kyvig's twotouchdown game was the first of his career.



BOX SCORE

core	1	2	3	4	Т
NSU	0	14	7	7	28
JND	14	7	14	7	42

SCORING SUMMARY ATTENDANCE: 6,700 UND Klosterman 10 pass to Kyvig (Peterka kick)

Klosterman 2 pass to Kyvig (Peterka kick) Carpenter 1 run (Opgenorth kick) WSU Klosterman 19 pass to Smith (Peterka kick) UND

WSU Carpenter 5 pass to Lilla (Opgenorth kick) UND Klosterman 16 pass to Smith (Peterka kick)

Carpenter 64 pass to Lilla (Opgenorth kick) WSU UND Klosterman 39 pass to Smith (Peterka kick) Klosterman 32 pass to Smith UND

(Peterka kick) wsu Wrobel 2 pass to Lilla

(Opgenorth

UND

TEAM STATISTICS	wsu	UND
First Downs	18	27
Rushes-Yards	35-140	40-167
Passing Yards	199	341
Plays-Total Off.	64-339	72-508
Passing (C-A-I)	15-29-0	27-32-1
Fumbles-Lost	1-0	1-1
Penalties-Yds	5-54	11-82
Punts-Average	5-46	2-43

INDIVIDUAL STATISTICS

Rushing: WSU Jepsen 8-43, Wrobel 3-32, Curtin 7-25, Williams 3-17, Walch 7-14, Carpenter 7-9. UND Perkerewicz 26-143, Klosterman 6-49, Larson 4-12, Graf 1-(-2), Schwenzfeier 1-(-5).

Passing: WSU Carpenter 13-25-0 for 177 and 2 TD. Wrobel 2-4-0 for 22 and 1 TD. UND Klosterman 27-32-1 for 341 and 6 TD.

Receiving: WSU Lilla 7-119, Samp 5-74, Curtin 1-3, Hynes 1-3, Hartung 1-0. UND Schleusner 7-62, Smith 6-133, Graf 5-35, Ahlers 3-62, Kyvig 3-15, Perkerewicz 2-12,



(4) NORTH DAKOTA38 (6) PITTSBURG STATE0

November 24, 2001 • Alerus Center • Grand Forks, N.D.

QUARTERFINALS, NCAA DII PLAYOFFS

GRAND FORKS, N.D. - The UND defense held Pittsburg (Kan.) State to -19 rushing yards and 134 yards of total offense and defeated the Gorillas, 38-0, to advance to the NCAA semifinals against UC Davis.

It will be the third NCAA semifinal appearance for North Dakota (12-1), which also made it to the semifinals in 1993 and 1994.

Pittsburg State finished its season 11-2 overall after being shut out for the first time in 217 games dating back to Nov. 6, 1982, when the Gorillas lost, 13-0, at Nebraska-Kearney. It was Pitt State's worst loss since Sept. 14, 1984, when the Gorillas lost, 62-14, at Missouri-Rolla.

It was UND's first shutout of the season and first-ever postseason shutout in 17 postseason games, and it was the largest-ever margin of victory for the Sioux in the postseason, surpassing UND's 33-point win over MSU, Mankato in 1993.

UND got its first score with 21 seconds to play in the first quarter when Kelby Klosterman connected with wide receiver Dan Graf on a 16yard fade pass in the end zone to cap off a sevenplay, 85-yard drive.

The Sioux extended their lead to 13-0 with 6:44 to play in the half on a 47-yard touchdown pass from Klosterman to wide receiver Jesse Smith on a deep post route.


UND's next touchdown came on one of the most memorable plays of the season. Facing a 1stand-15 from the UND 38-yard line, Klosterman found tight end Chad Mustard open on a sideline pass designed to gain about 15 yards. Mustard. however, broke several tackles while managing to stay in bounds, and he took it all the way to the end zone for a 62-yard touchdown play with 1:56 to play in the half.

Moments later, UND had a 4th-and-5 at Pitt State's 42-yard line. North Dakota Head Coach Dale Lennon sent kicker Cameron Peterka in for a field goal attempt, and with 28 seconds to play in the half Peterka made a 59-yard field goal that is an NCAA playoff record for any division (I-AA, II or III). It was Peterka's 11th career field goal of 50 or more yards and seventh in 2001.

The previous long field goal in an NCAA Division II playoff game was 50 yards by Troy State's Ted Clem against North Dakota State on Dec. 8, 1984. The previous long field goal in any playoff game was 56 yards by Nevada's Tony Zendejas against Idaho State on Nov. 26, 1983. The field goal tied Peterka's career long, as he also kicked a 59-varder at St. Cloud State on Nov. 4, 2000.

In the third quarter, UND extended its lead to 26-0 on a 25-yard field goal by Peterka with 8:55 to play. Later in the third quarter, a snap on a punt attempt went over Lutz's head into the end zone, and Lutz recovered but ran out of the end zone for a safety that made it 28-0 with 58 seconds remaining in the third quarter.

Peterka kicked a 33-yard field goal with 14:49 to play in the fourth quarter and UND running back Aaron Schwenzfeier closed out the scoring with a four-yard run with 8:13 to play.



BOX SCORE

Score	1	2	3	4	T
PSU	0	0	0	0	0
UND	7	16	5	10	38

SCORING SUMMARY ATTENDANCE: 5,595

Klosterman 16 pass to Graf (Peterka kick) Klosterman 47 pass to Smith (Peterka kick failed) UND Klosterman 62 pass to Mustard UND (Peterka kick) Peterka 25 field goal UND Team safety
Peterka 33 field goal UND Schwenzfeier 4 run (Peterka kick)

TEAM STATISTICS	PSU	UND
First Downs	10	18
Rushes-Yards	32-(-19)	38-141
Passing Yards	153	265
Plays-Total Off.	60-134	67-406
Passing (C-A-I)	12-28-2	15-29-0
Fumbles-Lost	1-0	2-1
Penalties-Yds	3-30	7-55
Punts-Average	8-30	4-44

INDIVIDUAL STATISTICS

Rushing: PSU Gates 2-18, Owen 6-8, Hankins 3-5, Philpot 19-(-16). UND Perkerewicz 20-84, Larson 5-21, Schwenzfeier 4-18, Klosterman 6-16, Wilson 1-5.

Passing: PSU Philpot 11-27-2 for 151, Nowack UND Klosterman 14-27-0 for 252 and 3 TD.

Receiving: PSU McNally 4-35, McCoy 3-52, Middleton 2-26, Bell 1-30, Owen 1-8, Gates 1-2.

UND Smith 4-98, Schleusner 3-39, Mustard 2-68, Stattelman 2-23, Graf 2-17, Ahlers 1-11,

Defensively, UND was led by inside linebacker Travis O'Neel, who had a game-high 10 tackles (seven solo), including four for losses of 17 yards.

(4) NORTH DAKOTA 14

December 1, 2001 • Alerus Center • Grand Forks, N.D.

SEMIFINALS, NCAA DII PLAYOFFS

GRAND FORKS, N.D. - UND quarterback Kelby Klosterman threw two touchdown passes to Dan Graf, and Sioux running back Jed Perkerewicz rushed for 101 yards on 20 carries to lead North Dakota to a 14-2 win over UC Davis in the NCAA

Perkerewicz's 100-yard game was his second of this year's playoffs, and third 100-yard rushing game in four career playoff games.

The win earned UND (13-1) a berth in the NCAA Division II national championship against Grand Valley (Mich.) State (13-0). Grand Valley State advanced to the title game by beating Catawba 34-16. UC Davis finished its season with a 10-3 record

The keys for UND in beating UC Davis were a ball-control offense, a defense that came up with big plays at crucial times and a vocal hometown crowd of 11,696. UC Davis was penalized 12 times for 84 yards, including seven illegal procedure penalties.

The only score of the first half came when Klosterman found Graf open on a 25-yard touchdown pass with 3:39 to play in the second quarter. The Klosterman-Graf duo connected again on a 12-yard scoring pass with 10:26 to play in the third quarter to make it 14-0, UND.

UC Davis got its only points on a safety with 30 seconds to play in the game. The Sioux were facing 4th-and-12 from their own 3-yard line, and UND head coach Dale Lennon decided to have Klosterman down the ball in the end zone. conceding two points to the Aggies. After the free kick, UC Davis drove to the Sioux 30-vard line, but UND defensive end Eric Halverson sacked UC Davis quarterback J.T. O'Sullivan to end the game.

Although the Aggies had more total offense (376 yards) than the Sioux (308 yards)—UC Davis was the first team to outgain UND in total offense in a game this season—North Dakota controlled the clock for 31:59, while UC Davis was on offense for 28:01.

UC Davis showed why it had the nation's fourthranked offense in the regular season. The Aggies gained 376 total yards (327 passing, 49 rushing) against the Sioux defense, which finished the regular season ranked third nationally in total defense. It was the most yardage gained all season against UND, surpassing the previous opponent high of 339 by Winona State on Nov. 17 in the first round of the playoffs.

UC Davis advanced past midfield seven times in 11 offensive possessions, and got to UND's 10- had a game-high 10 tackles (nine solo), while yard line or closer on four possessions. On each linebacker Eric Schmidt had eight tackles (seven occasion, however, the Sioux defense came up solo). with a big play.

In the first half, on a 3rd-and-goal from the UND 7, O'Sullivan's pass was intercepted by UND cornerback Dustin Thornburg in the end zone. It was one of two interceptions by Thornburg, who also broke up two other passes. At the end of the half, UC Davis advanced to the UND 10-yard line, but missed a field goal attempt from there.

UC Davis's best scoring chance of the second half came on its opening drive of the fourth



BOX SCORE

Score	1	2	3	4	т
UCD	0	0	0	2	2
UND	0	7	7	0	14

SCORING SUMMARY ATTENDANCE: 11,696

Klosterman 25 pass to Graf (Peterka kick) UND Klosterman 13 pass to Graf UND (Peterka kick) UCD

TEAM STATISTICS	UCD	UND
First Downs	21	19
Rushes-Yards	26-49	39-167
Passing Yards	327	141
Plays-Total Off.	71-376	61-308
Passing (C-A-I)	26-45-2	13-22-1
Fumbles-Lost	1-0	1-0
Penalties-Yds	12-84	5-29
Punts-Average	2-37	3-28

INDIVIDUAL STATISTICS Rushing: UCD Holleman 17-40, Massari 3-9, O'Sullivan 6-0.

UND Perkerewicz 20-101, Larson 9-46, Klosterman 9-22.

Passing: UCD O'Sullivan 26-45-2 for 327. UND Klosterman 13-22-1 for 141 and 2 TD.

Receiving: UCD Oliva 8-82, Adriatico 7-82, Eaglin 4-70, Holleman 3-45, Bandel 3-31, Massari 1-17. UND Graf 4-48 Smith 4-32 Schleusner 3-14 Perkerewicz 1-30, Larson 1-17.

quarter. The Aggies advanced to the Sioux 3-yard line, but were stopped four times from there, allowing UND to take over on downs with

10:35 to play in the game. Late in the game,

UC Davis reached the Sioux 5-yard line but

O'Sullivan's pass on 4th-and-2 from there fell

incomplete with 1:54 remaining. Defensively, UND cornerback Craig Riendeau



December 8, 2001 • Braly Municipal Stadium • Florence, Ala.

NCAA DIVISION II CHAMPIONSHIP







Strong safety Mike O'Neil intercepted two passes against Grand Valley State.

FLORENCE, Ala. – UND running back Jed Perkerewicz's one-yard touchdown run with 29 seconds remaining lifted North Dakota a 17-14 win over Grand Valley (Mich.) State in the NCAA Division II title game, giving UND its first-ever national championship in 105 years of football.

Perkerewicz's winning touchdown run capped a nine-play, 80-yard drive during which UND converted two fourth downs. The biggest of those was a 58-yard pass from Kelby Klosterman to Luke Schleusner on 4th-and-4 from the UND 41-yard line.

On the play Schleusner ran what UND coaches call a "stick route," running six yards downfield before cutting to the middle of the field. The play was designed to simply get enough yards for the first down, but Schleusner broke a tackle, got a key downfield block from Jesse Smith and cut to the far sideline before being brought down by the Lakers' Dustin Cole at the one-yard line.

Perkerewicz scored on the next play to give UND the lead.

The Sioux's game-winning drive began from UND's 20-yard line after Grand Valley State had taken a 14-10 lead with 2:46 to play on a 12-yard touchdown run by quarterback Ryan Brady.

Klosterman's first two passes were incomplete, and then he scrambled for eight yards, making it 4th-and-2 at the UND 28-yard line. Klosterman converted the fourth down with a quarterback sweep around left end for seven yards. Next was a six-yard pass to Perkerewicz to make it 2nd-and-4 at UND's 41.

Klosterman threw an incompletion on second down, and on third down was nearly sacked but got back to the line of scrimmage, setting up the fourth-down pass to Schleusner.

Grand Valley State led 7-3 after one quarter and the second and third quarters were scoreless. UND held off the Lakers on one third quarter drive when Sioux cornerback Craig Riendeau blocked a 20-yard Kevin Sonntag field goal attempt with 8:50 to play in the third quarter.

UND grabbed a 10-7 lead early in the fourth quarter when Klosterman scored on a nine-yard bootleg run around the left side after a fake handoff and fake reverse.

Grand Valley regained the lead, 14-10, on Brady's run with 2:46 to play.

The game was played in 63-degree temperatures, light rain and southwest wind blowing at 9 miles per hour.

UND won the coin toss and elected to receive the opening kickoff. The Sioux capitalized on their game-opening drive with a 36-yard field goal by Cameron Peterka. The field goal capped a 10-play, 56-yard drive

highlighted by a 27-yard pass from Klosterman to Graf on UND's second play from scrimmage.

The Sioux forced Grand Valley State to punt on its first possession, and had a chance to extend its lead, but Peterka was wide left on a 47-yard field goal attempt.

The Lakers followed that with a 10-play, 70-yard drive that concluded with a two-yard touchdown run by Grand Valley State quarterback Ryan Brady. It was only the fourth rushing touchdown allowed by UND all season.

The Sioux were forced to punt on their next possession, but got the ball back when UND strong safety Mike O'Neil intercepted a Todd

Wojciechowski pass and returned it to the Grand Valley State 33-yard line. UND advanced to the Lakers' 10-yard line, but on fourth down Peterka's 38-yard field goal came up short.

The UND defense came up with another big play in the second quarter when O'Neil intercepted a Wojciechowski pass at the Sioux 12-yard line and returned it 44 yards to the UND 49-yard line. The Sioux moved to the 11-yard line, but the Grand Valley State defense stiffened, and Peterka's 36-yard field goal was wide left.


Grand Valley State outgained UND 169-157 in the first half, but the Sioux had an edge in time of possession, controlling the ball for 17:50, while the Lakers had it for 12:10.

For the game, UND had a 326 to 299 edge in total yards and held the ball for 35:22 to 24:38 for Grand Valley State. The Sioux gained 187 yards rushing and 139 passing.

Perkerewicz had 96 yards on 26 carries for North Dakota, while Klosterman rushed 18 times for 61 yards. Klosterman completed eight of 27 passes for 139 yards. Schleusner caught three passes for 76 yards and Graf caught three balls for 41 yards.

Grand Valley State's Ryan Brady had 83 yards rushing and two touchdowns on 15 carries, while the Lakers' Reggie Spearmon had 52 yards on seven carries. Todd Wojciechowski completed 11 of 22 passes for 128 yards and two interceptions.

Riendeau, linebacker Josh Kotelnicki and defensive end Ben Dixon each had six tackles for UND.



	F NORTH ALAB ADIUM • DECEN			9	55
E	ox s	CORE			
1	2	3	4		

GVS 7 0 0 7 14 UND 3 0 0 14 17 SCORING SUMMARY ATTENDANCE: 6,113 UND Peterka 36 field goal

UND Peterka 36 field goal
GVS Brady 2 run (Sonntag kick)
UND Klosterman 9 run (Peterka kick)
GVS Brady 12 run (Sonntag kick)
UND Perkerewicz 1 run (Peterka kick)

Score

TEAM STATISTICS	GVS	UND
First Downs	16	19
Rushes-Yards	34-161	50-187
Passing Yards	138	139
Plays-Total Off.	61-299	77-326
Passing (C-A-I)	13-27-2	8-27-0
Fumbles-Lost	5-1	0-0
Penalties-Yds	10-85	8-50
Punts-Average	6-36	5-33

INDIVIDUAL STATISTICS

Rushing: GVS Brady 15-83, Spearmon 7-52, Lesniak 7-35, Banks 1-4, Wojciechowski 4-(-13). UND Perkerewicz 26-96, Klosterman 18-61, Larson 6-30.

Passing: GVS Wojciechowski 11-22-2 for 128, Brady 2-5-0 for 10. UND Klosterman 8-27-0 for 139.

Receiving: GV5 Kircus 4-58, Banks 3-33, Lesniak 3-25, Hibbler 3-22. UND Schleusner 3-76, Graf 3-41, Ahlers 1-16, Perkerewicz 1-6.



Jed Perkerewicz heads around left end on his game-winning touchdown run in the NCAA championship game.



"THE DRIVE" by Chuck Johnson

Prospects hardly could have been dimmer for the University of North Dakota football team.

The lights at Braly Municipal Stadium had been on since before noon, the rain varied between a mist and a drizzle, and the Sioux were on their own 20-yard line with 2 minutes 42 seconds to go. Grand Valley State University of Michigan had just scored a touchdown to take a 14-10 lead.

The national championship of Division II football in the National Collegiate Athletic Association seemed beyond UND's grasp. The Sioux offense was not noted for the quick strike. Rather, it was grind it out and hang your hat on the defense

As the sand in the hourglass trickled through, ever filling the lower portion, UND tried to put together a drive.

It was not easy, and it was not pretty.

From the 20 after a touchback on the kickoff, UND quarterback Kelby Klosterman threw two passes that fell incomplete, one intended for wide receiver Dan Graf, the other for wide receiver Jesse Smith. On third and 10, Klosterman could not find a receiver, so he ran for eight yards.

Timeout: 2 minutes 10 seconds left. Fourth and two.

Chris Mussman, the UND offensive coordinator, up in the press box, called Klosterman's number again. Seven yards around left end. First down on the 35. Clock stopped momentarily (first down).

Next, Klosterman passed to tailback Jed Perkerewicz for six yards, then threw incomplete to wide receiver Luke Schleusner, stopping the clock. Again, Klosterman found his receivers covered, and he ran for no gain.

Timeout: 1 minute to go. Sioux still in Dakota Territory, on own 41, fourth and four.

In the press box, Mike Mannausau, graduate assistant working with the defensive line, implored Mussman to call the "stick route" pass play, part of the West Coast Offense. With earphones on, Mussman did not hear the advice, but called "stick route" anyway.

"We hadn't used the play for two weeks," Mussman recalled later. "We hadn't even run it in practice."

With Grand Valley sending everyone but the kitchen sink on a blitz to pressure the quarterback, Klosterman received excellent protection from his five down linemen and Perkerewicz and had time to pass to Schleusner over the middle.

The play was designed to gain five yards, enough for the first down, but Schleusner broke free from a tackle and headed outside, toward the right sideline. Smith, with a broken nose suffered earlier in the game, crossed toward the middle and leveled a Grand Valley defender with a textbook open-field block.

"All I could see was grass," Schleusner recalled. "I'm not the fastest guy in the world, but I ran as fast as I could. When I got near the 10, it felt like I was carrying a plow, and someone caught me a yard short of the goal."

With the first down, the clock stopped with 36 seconds remaining.

As UND lined up for the next play, it started again, but the Sioux took immediate charge. Perkerewicz followed his blockers over left tackle, and when Grand Valley's defenders packed the middle, Perkerewicz bounced to the outside and scored untouched.

Cameron Peterka kicked the extra point, and UND led, 17-14, with 29 seconds to go.

The suspense was not over. Brent Lesniak of Grand Valley returned Peterka's



UND wide receiver Luke Schleusner (center with trophy) scored on a 58-yard pass reception with less than one minute to play in the national title game.

kickoff into UND territory. Peterka met him with a crushing tackle, but it did not matter, because Grand Valley was called for an illegal block and set back to its 20.

The Lakers could proceed no farther, and on the last play, Sioux linebacker Eric Schmidt barely missed sacking the quarterback, then got back on his feet and tackled the receiver at the Grand Valley 34.

All the scoring occurred in the first and last quarters. Peterka opened with a 36-yard field goal.

The teams then traded quarterback rushes for scores. Ryan Brady went two yards for Grand Valley, then Klosterman nine yards for UND and Brady again for 12 yards.

On the play before Brady's second touchdown to put Grand Valley ahead with 2 minutes 46 seconds left, UND cornerback Dustin Thornburg stripped the ball from receiver David Kircus, but Kircus recovered his own fumble on the UND 12-yard line.

"They scored on the next play, so that was a big swing for them," Sioux Coach Dale Lennon said later. "That put our backs to the wall, but we came through. It was a team victory — offense, defense, special teams. We're all a part of it.

"And we went about our business very calmly, very professionally. There was no panic, no chaos."

The late Chuck Johnson was the editor of Sioux Sports, a quarterly publication of the UND Alumni office, Letterwinner's Club, and athletic department. A 1948 UND graduate from Williston, N.D., Johnson was a longtime sports editor at the Milaukee Journal.



The celebrations continued off-field as the North Dakota won the NCAA Division II national championship trophy after defeating Grand Valley State 17-14 on Dec. 8 in Florence, Ala. UND nabbed the win after Jed Perkerewicz took in a one-yard touchdown run with just 29 seconds left on the clock. It was the first football national championship in 105 years of North Dakota football.





November 22, 2003 • Alerus Center • Grand Forks, N.D.

FIRST ROUND, NCAA DII PLAYOFFS

GRAND FORKS, N.D – Behind an opportunistic defense which took the ball away seven times, the Fighting Sioux beat Pittsburg State, 24-14, in the opening round of the NCAA Division II playoffs. Sophomore defensive back Josh Brandsted had an interception and a 14-yard fumble return for a touchdown that gave UND a lead that it would not relinquish.

Adam Roland got the Sioux on the board first after a 10-yard rush down to the one-inch line, where he would punch it in one play later, putting UND up, 7-0. That's where the score would stay heading into halftime as four PSU drives would be snuffed out by turnovers in the first half, three by interceptions. At the break, Gorilla quarterback Neal Philpot was 2-for-15 with three interceptions.

On their first possession of the second half, the Gorillas would mount thier most successful drive, going 80 yards in ten plays, keeping the ball for just over five minutes. The drive would be capped by Philpot's one-yard run to knot the score at 7-7.

The Sioux had a long drive of its own on the ensuing possession, but came up short as Jeff Glas' field goal attempt from 36 yards was wide left. Two plays later, Brandsted scooped up a Philpot fumble and raced 14 yards for a score and a 14-7 UND lead.

Philpot would fumble again on the next Gorilla drive, leading to a 37-yard field goal by Glas to put UND up 17-7. Philpot, an All-MIAA quarterback, was not the force that led the Gorillas all season as he netted just 269 yards of total offense with four interceptions and one lost fumble.

Philpot did, however, lead the Gorillas on another 80-yard drive ending in a 9-yard strike to Tim Austin to close the gap to 17-14.


But the Sioux backfield keyed a 78-yard drive on the next possession, ending in a 11-yard touchdown pass from Joe Wilson to Dan Grossman to put UND back up by ten, 24-14.

Pittsburg State would use completions of 12, 11 and 21 yards to get back in Sioux territory but a fumble by Austin thwarted that opportunity as the Sioux took over at their own 30-yardline. PSU was able to force a three-and-out on the Sioux drive, giving one last opportunity for the Gorillas to inch closer.

Danny Gagner intercepted Philpot in the end zone with under a minute on the clock to closeout the game. The Sioux defense had easily its best day in terms of takeaways, jumping on three fumbles and picking off four passes. The previous high for takeaways in a game this season was three (two INTs, one fumble recovery) in the season opener against Minnesota-Crookston.

Roland finished the game with the secondbest effort of his career, logging 164 net yards rushing on 31 carries. He had a 166-yard game against Augustana earlier this season. Willis Stattelman led the Sioux receivers with six catches for 57 yards.

The Sioux will face Winona State in the NCAA



BOX SCORE						
Score PSU UND	1 0 7	2 0 0	3 7 7	4 7 10	T 14 24	
SCORING SUMMARY ATTENDANCE: 5,595 UND Roland 1 yd run (Glas kick) PSU Philpot 1 yd run (Alleman kick) UND Brandsted 14 yd fumble recovery (Glas kick)						
UND PSU	Glas 37 yd field goal Austin 9 yd pass from Philpot (Alleman kick)					
UND	Grossman (Glas kick)		d pas	s from W	/ilson	

TEAM STATISTICS	PSU	UND
First Downs	25	18
Rushes-Yards	43-244	42-147
Passing Yards	193	178
Plays-Total Off.	84-437	72-325
Passing (C-A-I)	13-41-4	17-30-0
Fumbles-Lost	4-3	1-0
Penalties-Yds	5-25	2-10
Punts-Average	4-28.8	7-43.7

INDIVIDUAL STATISTICS

Rushing: PSU Taylor 10-93, Philpot 20-76, Race 11-69, Majors 2-6.

UND Roland 31-164, Lueck 1-12, Strouth 3-2, Joe Wilson 3-(-11), Bowenkamp 2-(-17).

Passing: PSU Philpot 13-38-4-193, Majors 0-3-0-0. **UND** Bowenkamp 12-22-0-104, Wilson 5-8-0-74.

Receiving: PSU T. Austin 5-63, Bell 2-40, Butler 2-23, Majors 1-25, E. Austin 1-16, Ward 1-14, Hellwig 1-12.
UND Stattelman 6-57, Johnson 3-42, Nielke

UND Stattelman 6-57, Johnson 3-42, Nielke 2-30, Lueck 2-6, Wisthoff 1-24, Grossman 1-11, Ahlers 1-7, Strouth 1-1.

Division II quarterfinals on Sat., Nov. 29 at 1:00 p.m at the Alerus Center.



(9) WINONA STATE29 **(7) NORTH DAKOTA36**

November 29, 2003 • Alerus Center • Grand Forks, N.D.

QUARTERFINALS, NCAA DII PLAYOFFS

GRAND FORKS, N.D. - Caleb Johnson's 69 vard reception with just over a minute left set up Adam Roland's one-yard touchdown plunge as top-seeded North Dakota erased a late fourth quarter deficit to down visiting Winona State 36-29 in the NCAA Division II quarterfinal round Saturday at Alerus Center.

Johnson, who had a nine-yard touchdown catch early in the second quarter, pulled in a 15-yard slant from John Bowenkamp and raced down the sidelines to the Warriors' five. Three plays later Roland gave UND the lead with 24 seconds left with his second touchdown of the day.

The Sioux clinched the second round triumph when Jason Peterson recovered a Brian Wrobel fumble at the UND 45-yard line as time expired. It was the fifth turnover UND's defense forced in Saturday's contest and possibly the biggest.

The furious last minute rally moves the Fighting Sioux (11-1) into the Division II semifinals, where they will meet North Alabama next Saturday. Times and site will be determined later this


After taking a 28-7 into the half, UND watched Winona State put together a second half rally to take a one-point lead with 1:52 remaining in the fourth quarter. Warrior tailback Bounthavy Khamratthanome hit Chris Samp with a 19-yard touchdown on a halfback pass play to give the Warriors their first lead of the game.

Winona State outgained the Sioux 406-365, but fell victim to five turnovers - three fumbles and two interceptions - and a slow start.

The Fighting Sioux scored on four consecutive possessions in the second quarter, including a 73-yard punt return for a touchdown by Travis Lueck to build a 21-point lead before the half It was the most points the Sioux have scored in a quarter this year since dropping 42 on Minnesota-Crookston in the second quarter of the season's opening game.

Johnson and Willis Stattleman caught touchdowns of nine and 19 yards, respectively from Joe Wilson in the 28-point period.

The Sioux will host South Region champion North Alabama next Saturday in the NCAA Division II Semifinals. Kickoff is slated for 1 p.m. at the Alerus Center.



BOX SCORE

Score	1	2	3	4	т
Winona State	0	7	10	12	29
UND	0	28	0	8	36

SCORING SUMMARY ATTENDANCE: 9.744

Johnson 9 yd pass from Wilson (Glas kick) Lueck 73 yd punt return (Glas kick) Jepsen 1 yd run (Opgenorth kick) Roland 8 yd run (Glas kick) Stattelman 19 yd pass from UND

UND Rower kamp (Glas kick) wsu

Wrobel 2 yd run (Opgenorth kick) Opgenorth 40 yd field goal Hartung 11 vd pass from Wrobel WSU (Wrobel pass failed) wsu Samp 19 vd pass from Khamratthanome

(Cruz rush failed) UND Roland 1 yd run (Stattelman

TEAM STATISTICS	WSU	UND
First Downs	23	18
Rushes-Yards	32-84	34-97
Passing Yards	322	268
Plays-Total Off.	70-406	65-365
Passing (C-A-I)	25-38-2	20-31-2
Fumbles-Lost	4-3	3-1
Penalties-Yds	5-41	8-70
Punts-Average	5-454	6-37.8

INDIVIDUAL STATISTICS

Rushing: WSU Cruz 8-44, Curtin 1-16, Wrobel 9-13, Hynes 1-7, Jepsen 8-4. UND Roland 24-64, Strouth 4-54, Bowenkamp 2-(-7), Wilson 4-(-14).

Passing: WSU Wrobel 24-37-2-303. Khamratthanome **UND** Wilson 17-26-1-184, Bowenkamp 3-5-1-84.

Receiving: WSU Samp 11-140, Hynes 6-95, Hartung 4-47, Jepsen 3-29, Cruz 1-11. **UND** Stattelman 12-125, Ahlers 3-32, Johnson 2-78, Lueck 2-14, Mielke 1-19.

December 6, 2003 • Alerus Center Grand Forks, N.D.

SEMIFINALS, NCAA DII PLAYOFFS

GRAND FORKS, N.D. - Adam Roland rushed for 107 yards, while quarterback John Bowenkamp threw three touchdown passes as the University of North Dakota advanced to its second Division II title game in three years with a 29-22 triumph over North Alabama Saturday at the Alerus

The Fighting Sioux (12-1) will meet last year's national champion, Grand Valley State, in a rematch of the 2001 championship game in Florence, Ala. next Saturday.

There was no fourth quarter rally this week. Instead senior wide receiver/kick returner Travis Lueck made sure Saturday's semifinal game would start with a bang.

Lueck returned a punt for 48 yards and then caught a 30-yard touchdown on UND's first offensive play from scrimmage to give the Sioux an early 6-0 lead. It was the East Grand Forks native's eighth touchdown reception of the year, tying him for the team lead with Willis Stattelman.

Another long punt return by Lueck helped set up a 27-yard field goal by Jeff Glas to put the Sioux up 9-0 midway through the first guarter.


Following a Lions' field goal, Bowenkamp threw his second touchdown pass of the day on a fivevard pattern to David Wisthoff as the Sioux built a 19-3 edge heading into the fourth quarter.

The defense held North Alabama to just eight yards rushing, the Lion's worst total this season, and intercepted Harlon Hill candidate Will Hall twice in the second half.

Ryan Manke's fourth quarter pick helped the Sioux put the game away early in the final period

The junior corner back's interception set up Bowenkamp's third TD of the game, a 15-yarder to Matt Vanderpan on a fake field goal play with 7:49 remaining. It was the senior tight end's second catch of the season and the second touchdown of his career.

Bowenkamp has now thrown three touchdowns or more six times in his career.



BOX SCORE

Score	1	2	3	4	T
UNA	3	0	0	19	22
UND	9	10	0	10	29

SCORING SUMMARY ATTENDANCE: 9,652 UND Lueck 30 vd pass from Bowenkamp

Glas 27 yd field goal Johnston 21 yd field goal Wisthoff 5 yd pass from Bowenkamp UNA UND (Glas kick)

(Glas kick failed)

UND Glas 45 yd field goal Hall 1 yd run (Hall rush failed) UNA UND Vanderpan 15 yd pass from Bowenkamp

Birt 46 yd pass from Hall (Johnston UNA UND Glas 32 vd field goal Lewis 9 yd pass from Hall (Hall pass failed)

TEAM STATISTICS UNA UND First Downs 18 16 Rushes-Yards 41-175 Passing Yards 360 125 Plays-Total Off. 68-368 65-300 Passing (C-A-I) 31-44-2 14-24-0 Fumbles-Lost 1-0 3-15 6-40 Penalties-Yds 5-41.0 Punts-Average 7-44.4

INDIVIDUAL STATISTICS

Rushing: UNA Vickers 7-20, Blount 5-11, Hall

UND Roland 27-106, Strouth 7-48, Stattelman 1-17, Wisthoff 1-3, Grossman 1-2, Schwenzfeier 2-2, Bowenkamp 2-(-3).

Passing: UNA Hall 30-42-2-337, Long 1-2-0-23. **UND** Bowenkamp 14-24-0-125

Receiving: UNA Bester 7-88, Blount 6-25, Birt 5-79, Lewis 5-44, Long 4-49, Rayam 3-62, Hugains 1-13. **UND** Stattelman 3-18, Vanderpan 2-22, Wisthoff 2-17, Johnson 2-13, Grossman 2-4, Lueck 1-30,

Strouth 1-15, Ahlers 1-6,



December 13, 2003 • Braly Municipal Stadium • Florence, Ala.

CHAMPIONSHIP GAME, NCAA DII PLAYOFFS

FLORENCE, Ala. -- Despite outgaining Grand Valley State by 125 yards in the second half, North Dakota fell to the Lakers 10-3 Saturday in the Division II national championship game.

Quarterback John Bowenkamp led the Sioux on two 60 yard drives late in the game, but UND could only come away with three points on a 43yard Jeff Glas field goal. The junior quarterback completed 28-of-41 passes for 281 yards, while receivers Willis Stattleman and Caleb Johnson collected eight and seven catches respectively.

There was no last second victory for the Sioux this week as Bowenkamp was intercepted by Mike Hoad deep in Laker territory to seal the win. Prior to the pick, UND had driven 58 yards on 12 plays in search of the tying score.

The game was a battle of the defenses as the teams mustered just a combined 257 total yards and three total points in the first half. Grand Valley got on the board first with a 7:28 drive on the game's opening possession, driving to the one-yard line, capped by David Hendrix's 19-yard field goal. UND followed with a threeand-out possesion, but were able to get the ball back two plays later as Tyler Dahlen scooped up a Mario Locricchi fumble giving UND good field position. A 3rd-and-19 conversion on that drive would advance the ball to the Laker 37, but the drive stalled as Jeff Glas' 47-yard field goal try missed wide left.

The teams traded punts before UND snuffedout consecutive fourth-down tries by GVSU to end two scoring threats late in the first half. The Sioux mustered just 60 yards of total offense in the opening half, including minus-two yards on the ground. Grand Valley held over a nineminute advantage in time of possession in the first half and had 14 first downs to UND's two.

UND had its most impressive drive to open the second half, marching effectively until a fumbled snap turned into a 59-yard fumble return by Lucious Harris to set up Grand Valley State's only touchdown.

Johnson led all receivers with 101 yards through the air. Adam Roland finished with 43 yards on the ground and Willis Stattelman picked up 57 receiving yards to put both over the 1,000-yard mark on the season. It marks the first time that UND has had a 1,000-yard rusher and receiver in the same season.

Truly one of the most memorable seasons of UND football, the team will gather one last time for a celebration at the Alerus Center on Tuesday at 6 p.m. Head coach Dale Lennon and select players will speak and will feature a highlight video of the team's success



BOX SCORE

Score	1	2	3	4	т
UND	0	0	0	3	3
GVSU	3	0	7	0	10

SCORING SUMMARY ATTENDANCE: 7,236 Hendrix 19 yd field goal Tennessee 1 yd run (Hendrix kick) Glas 35 yd field

goal		
TEAM STATISTICS	UND	GVSU
First Downs	17	19
Rushes-Yards	23-22	34-128
Passing Yards	281	149
Plays-Total Off.	65-303	63-277
Passing (C-A-I)	28-42-1	19-29-0
Fumbles-Lost	3-1	1-1
Penalties-Yds	7-64	3-30
Punts-Average	3-38.3	2-32.5

INDIVIDUAL STATISTICS

Rushing: GVSU Finnerty 19-78, Tennessee 12-38, Langston 2-14.

UND Roland 12-43, Strouth 4-9, Wisthoff 1-2, Bowenkamp 5-(-25).

Passing: GVSU Finnerty 19-29-0-149. UND Bowenkamp 28-41-1-281.

Receiving: GVSU Staley 4-45, Locricchio 4-44 Tennessee 4-24, Langston 3-17, Holloway 2-12, Catlin 2-7.

UND Stattelman 8-57, Johnson 7-101, Strouth 4-38, Ahlers 4-35, Grossman 2-23, Wisthoff 2-10, Vanderpan 1-17.

November 13, 2004 • Husky Stadium • St. Cloud, Minn.

FIRST ROUND, NCAA DII PLAYOFFS

GRAND FORKS, N.D. — University of North Dakota junior place kicker Jeff Glas booted a 32-yard field goal in the second overtime to give UND a 20-17 win over St. Cloud State University in a first round game of the NCAA Division II football playoffs Saturday afternoon at Husky

St. Cloud State fought back in the fourth quarter to overcome a 10-0 UND lead. North Dakota, ranked 14th this week, took their opening drive of the first quarter 70 yards in 14 plays culminating with a one-yard Adam Roland run at 6:37. UND led at the half 7-0.

On North Dakota's second drive of the second half, Jeff Glas kicked a 38-yard field goal to put UND ahead 10-0 with 6:16 left in the third

The fourth quarter belonged to the Huskies. After getting good field position following a North Dakota punt, the Huskies took the ball 48 yards on nine plays to get SCSU on the board. Junior quarterback Dan Kaczor found the open man in the end zone junior receiver Ryan Koch with a seven yard pass and UND led 10-7. On the ensuing kick-off the Huskies downed the ball on the UND 16.

After several big SCSU defensive plays, SCSU sophomore safety Mitch Denne intercepted the ball and SCSU took over on the 33. Seven plays later, SCSU junior Shawn Braunagel tied the game with a 36-yard field goal at 10:45.


Glas missed a 52 yard field goal at 6:18. St. Cloud started to drive the ball but a fumble by junior running back Matt Birkel returned the ball to UND with 4:28 left. SCSU and UND exchanged punts on the next four drives and UND took over on the SCSU 49 with :38 seconds left in the game

UND drove the ball to the Husky 21-yard line and with 11 seconds left in the game set up for a 38-yard field goal attempt. After three SCSU timeouts, Glas attempted his fourth field goal of the day and missed wide left and the game went

North Dakota got the ball in the first possession of the overtime and senior tailback Adam Roland scored on a three-yard run and UND led 17-10. On St. Cloud State's possession, Kaczor found Ryan Koch on a 14-yard pass play sending St. Cloud State's Matt Birkel, a Harlon Hill the game into the second overtime at 17-17.

St. Cloud State had the first possession of the second overtime and the UND defense held caught five passes for 52 yards and both TDs. as Matt Birkel was dropped for a five yard loss, followed by an incomplete pass, and a Kaczor six-yard run to the UND 24. SCSU kicker Shawn Northwest Region, improves to 9-2 overall. UND Braunagel's 41 yard field goal attempt missed wide left.

On North Dakota's possession, sophomore 8-3 overall record. quarterback Chris Belmore completed a seven yard pass to David Wisthoff to the SCSU 16. UND set up once again for a field goal and this time, after only one SCSU timeout, Glas kicked a 32yard field goal and UND won 20-17 in double overtime.



BOX SCORE

Score	1	2	3	4	ОТ	Т
UND	7	0	3	0	13	20
SCSU	0	0	0	10	7	19

SCORING SUMMARY ATTENDANCE: 2.240

Roland 1 yd run (Glas kick) Glas 38 yd field goal SCSU Koch 7 yd pass from Kaczoi (Braunagel) SCSU

Braunagel 36 yd field goal Roland 3 yd run (Glas kick) UND SCSU Koch 14 yd pass from Kaczor (Braunagel)

Glas 32 yd field goal

TEAM STATISTICS	UND	SCSU
First Downs	20	13
Rushes-Yards	44-99	35-107
Passing Yards	222	158
Plays-Total Off.	92-321	73-265
Passing (C-A-I)	31-48-1	16-38-2
Fumbles-Lost	2-0	1-1
Penalties-Yds	4-36	4-51
Punts-Average	7-30.7	9-30.1

INDIVIDUAL STATISTICS

Rushing: UND Strouth 18-76, Roland 20-44, Belmore 5-(-)6, Halfmann 1-(-)15. SCSU Birkel 33-101, Kaczor 2-6.

Passing: UND Belmore 31-48-222, 0TD, 1 INT. SCSU Kaczor 16-38-158, 2 TD, 1 INT.

Receiving: UND Johnson 13-90, Grossman 10-77, Wisthoff 2-19, Groeschl 2-15, Dressler 2-13, Kusler 1-7, Strouth 1-1. SCSU Koch 5-52, DeShazer 4-48, Birkel 3-16,

Ploeckelm 2-23, Grundahl 1-13, Koch 1-6.

Candidate, finished the game with 33 carries for 101 yards. Kaczor completed 16 of 38 passes for 158 yards and two touchdowns and Ryan Koch

North Dakota, the number five seed in the will play at number one seed Michigan Tech on November 20. St. Cloud State, the number four seed in the Region finishes the season with an



104 (14) NORTH DAKOTA 20 (9) MICHIGAN TECH 3

November 20, 2004 • Sherman Field • Houghton, Mich.

SECOND ROUND, NCAA DII PLAYOFFS

HOUGHTON, Mich. — Senior quarterback John Bowenkamp came off the bench and threw two touchdown passes – including one on a fake field goal – to lead UND to a 20-3 victory over Michigan Tech in the second round of the NCAA playoffs this afternoon at Sherman Field.

Bowenkamp, who has missed much of the season due to injury, relieves starter Chris Belmore in the second quarter and engineered a touchdown drive on just his second series.

After a 30-yard punt return by Weston Dressler gave UND the ball inside Husky territory, Bowenkamp led the Sioux 32 yards in just four plays, finding receiver Dan Grossman on a 19-yard strike. Grossman's TD came on play after he had dropped what appeared to be a sure touchdown pass. The toss was also Bowenkamp's first passing TD since the season opener against Delta State.

That scoring drive gave UND a 10-0 halftime lead and all of the offense the Sioux would need on this day.

Michigan Tech would open the second half with its most impressive drive. Featuring a heavy dose of running back and Harlon Hill finalist Lee Marana, the Huskies chewed up five and a half minutes of clock, but the drive stalled at UND's 16-yard line when Brook Maier sacked MTU quarterback Chad Alger. Grant Botz booted a 33-yard field goal, but it would prove to be the only points for MTU against the nation's top scoring defense.

UND's defense stiffened after that initial drive. Jason Hoffschneider picked off Alger on MTU's next series and the Sioux forced another turnover to start the fourth quarter when the Huskies failed to convert on a fourth down gamble on their own 40.


UND forced a third straight turnover when MTU punter Billy Koenig couldn't handle a high snap and Dan Ullsperger recovered for UND at the Husky 34. But despite taking over inside MTU's half of the field on those three consecutive possessions, the UND offense was unable to put any points on the board.

That is until kicker Jeff Glas lined up to kick what appeared to be a 35-yard field goal attempt. In a play eerily reminiscent to last year's NCAA semifinal against North Alabama, holder Bowenkamp faked and threw a touchdown pass to a tight end. Last year it was Matt Vanderpan, this year it was Will Kusler with 3:53 remaining.

Bowenkamp, making just his third appearance at quarterback this season, was 12-of-19 for 123 yards and the two scores. He replaced Belmore, who had completed 6-of-8 passes for 80 yards and a three-yard touchdown toss to tight end Trevor Mielke.

MTU quarterback Chad Alger was not nearly as the Lakers in last year's national championship efficient. The freshman, an injury replacement game, but defeated GVSU two years ago to claim for GLIAC Player of the Year Dan Mettlach, was the 2001 NCAA championship. picked off four times and sacked five times. Hoffschneider had two of the interceptions and Ryan Manke and Danny Gagner had one each.

UND's Caleb Johnson led all receivers with nine catches for 99 yards. Brandon Strouth (18



BOX SCORE

Score	1	2	3	4	т
UND	7	7	0	6	20
MTU	0	0	3	0	3

SCORING SUMMARY ATTENDANCE: 1,812

UND Mielke 3 yd pass from Belmore (Glas kick) UND Grossman 19 yd pass from Bowenkamp

(Glas kick)
MTU Botz 33 yd field goal
UND Kusler 18 yd pass from Bowenkamp

(Glas Kick			
failed)			
TEAM STATISTICS	UND	MTU	
First Downs	18	14	
Rushes-Yards	40-129	42-132	
Passing Yards	203	92	
Plays-Total Off.	67-332	73-224	
Passing (C-A-I)	18-27-1	9-31-4	
Fumbles-Lost	0-0	1-1	
Penalties-Yds	8-64	4-35	
Punts-Average	7-34.1	6-38.0	

INDIVIDUAL STATISTICS

Rushing: UND Strouth 18-72-0, Roland 14-52, Dressler 1-8, Grossman 1-7, Wisthoff 1-0, Bowenkamp 2-(-)5, Belmore 2-(-)5. MTU Graham 23-73, Marana 9-36, Williams 1-14, Alger 8-11, Koenig 1-(-)2.

Passing: UND Bowenkamp 12-19-123, 2 TD, 1 INT; Belmore 6-8-80, 1 TD, 0 INT. **MTU** Alger 9-31-92, 0 TD, 4 INT.

Receiving: UND Johnson 9-99-0, Grossman 3-35, Wisthoff, 2-39, Strouth 2-9, Kusler 1-18,

MTU Williams 3-40, Janeshek 3-21, Graham 1-18, Stewart 1-7, Smith 1-6.

carries for 72 yards) and Adam Roland (14 for 52) combined for 124 yards along the ground.

The Sioux held the explosive Marana to just 36 yards on nine carries, while fellow All-GLIAC runner Daryl Graham was limited to 73 yards on 23 carries.

The Fighting Sioux now advance to the NCAA quarterfinal against two-time defending NCAA champion Grand Valley State. The Sioux fell to the Lakers in last year's national championship game, but defeated GVSU two years ago to claim the 2001 NCAA championship.

(15) GRAND VALLEY STATE...... 15 (14) NORTH DAKOTA 19

November 27, 2004 • Alerus Center • Grand Forks, N.D.

QUARTERFINALS, NCAA DII PLAYOFFS

GRAND FORKS, N.D. — Chris Belmore's twoyard run with just under five minutes remaining powered the University of North Dakota past Grand Valley State, 19-15 in the NCAA Division Il quarterfinals Saturday afternoon at Alerus Center.

Belmore, who entered the game in the third quarter in place of John Bowenkamp, led the Fighting Sioux on two touchdown drives in the fourth quarter as UND overcame a 15-6 deficit in the final 11:29.

After Brandon Langston gave the Lakers a ninepoint lead with a 76-yard touchdown reception, Belmore led the Sioux on a four-play, 68-yard touchdown drive to bring the Sioux to within 15-12.

Sophomore tailback Brandon Strouth capped the quick drive with a 24-yard run. The 5-foot-8 back finished the day with 64 yards on nine carries.

The teams traded possessions before UND's Dan Ullsperger sacked GVSU quarterback Cullen Finnerty forcing a fumble on third down. Sophomore defensive tackle Adm Wolff recovered at the Lakers' 29.


Four plays later, Belmore trotted into the end zone with the winning score on a bootleg to the right side. It was the quarterback's second rushing touchdown of the season.

The Sioux defense forced a punt on the Lakers' ensuing possession and clinched the game when Belmore hit senior wide out Caleb Johnson on a third down-and-eight with 52 seconds to go. Johnson led UND's receiving corps with nine catches for 96 yards, while Belmore completed nine of 18 passes for 89 yards in the second half.

UND (11-2), which fell to Grand Valley State in the 2003 Division II national championship game, becomes the first team to beat the Lakers in the postseason since it defeated GVSU in the 2001 national championship game.

The Lakers (10-3) were looking for their third consecutive NCAA title.

The Fighting Sioux will take on Pittsburg State (Kan.) in the Division II semifinals on Dec. 4 likely in Pittsburg, Kan. The NCAA will make a formal announcement by Sunday afternoon.



BOX SCORE

Score	1	2	3	4	т
GVSU	0	7	2	6	15
UND	3	0	0	16	19

SCORING SUMMARY ATTENDANCE: 8,222

UND Glas 28 yd field goal
GVSU Collins 31 yd pass from Finnerty
(Greene kick)

GVSU Adams safety
UND Glas 37 yd field goal
GVSU Langston 76 yd pass from Finnerty

(Greene kick failed)
UND Strouth 24 yd run
UND Belmore 2 yd run (Glas kick)

TEAM STATISTICS	GVSU	UND
First Downs	14	18
Rushes-Yards	43-104	35-154
Passing Yards	225	168
Plays-Total Off.	69-329	71-322
Passing (C-A-I)	13-26-0	14-36-2
Fumbles-Lost	2-2	2-1
Penalties-Yds	13-81	5-44
Punts-Average	8-46.0	4-37.8

INDIVIDUAL STATISTICS

Rushing: GVSU Langston 13-75-0, Tennessee 10-21, Hukill 5-15, Catlin 2-8, Finnerty 13-(-)15. UND Strouth 9-64, Roland 14-59, Grossman 1-19, Dressler 1-18, Bowenkamp 1-0, Belmore 7-(-)4.

Passing: GVSU Finnerty 13-26-225, 2 TD, 0 INT. **UND** Belmore 9-18-86, 0 TD, 2 INT; Bowenkamp 5-18-82, 0 TD, 0 INT.

Receiving: GVSU Collins 5-87-1, Langston 3-92, Catlin 3-30, Cochrane 1-9, Trent 1-7. UND Johnson 9-96, Strouth 2-18, Weber 1-49, Roland 1-5, Grossman 1-0.



December 4, 2004 • Carnie Smith Stadium • Pittsburg, Kan.

SEMIFINALS, NCAA DII PLAYOFFS

PITTSBURG, Kan. — Top-ranked Pittsburg State scored 17 unanswered points in the second half to break open a 14-13 game and secure a 31-19 victory over 14th-ranked University of North Dakota before a sellout crowd of 9,983 fans at Brandenburg Field/Carnie Smith Stadium Saturday in the NCAA Division II national

The Gorillas (14-0) advance to the 2004 NCAA Division II National Championship game in Florence, Ala., on Dec. 11 to meet third-ranked Valdosta State University. Pitt State returns to the championship game for the first time since 1995 and the fourth time in school history (1991-92, '95).

Senior quarterback Neal Philpot rushed for 122 yards and tossed three touchdown passes in the game, including a 12-yard scoring pass to junior tight end Brandon Twito that essentially sealed the win with 2:31 to play in the game.

Philpot's clinching pass came on 4th-and-2 at the UND 12 and the Gorillas leading 24-13. The play capped a nine-play, 63-yard drive that consumed five minutes and seven seconds of precious time off the scoreboard.

The Fighting Sioux (11-3) mustered a 12-play scoring drive to make it 31-19 on Adam Roland's 1-yard run with 43 seconds remaining, but Pitt State recovered the ensuing onside kick attempt and ran out the clock.

Pitt State, which has shattered NCAA all-division records for scoring (806 points) and total offense (8,605 yards) in its magical run this season, took some time to get itself untracked against a North Dakota defensive unit that entered the game leading Division II in point allowed (10.8


UND got on the board first when Roland capped a short drive with a 12-yard run with 5:40 to play in the first quarter. Pitt State countered to knot the score with 4 seconds to play in the initial period when Philpot tossed an 8-yard TD pass to Jermaine Carpenter.

The Fighting Sioux rebounded to take a 10-7 lead of Jeff Glas' 30-yard field goal at the 9:17 mark of the second quarter, but Philpot and sophomore running back Germaine Race promptly led the Gorillas down the field, moving back in front, 14-10, on Race's 3-yard run with 6:38 remaining in the half.

Race finished the game with a game-high 19 carries for 158 yards for Pitt State, which compiled 304 total rushing yards in the game on 46 carries. The Fighting Sioux scored again on their opening possession of the second half, trimming PSU's lead to 14-13 on a 32-yard field goal by Glas.

Philpot put the Gorillas in front for good with 45 seconds left in the third period when he tossed a 19-yard TD pass to Carpenter, who had four catches for 46 yards in the game.

Nathan Alleman added a 28-yard field goal with 9:32 to play in the game to make it a 24-13 margin. Alleman originally misfired on a 32-yard field goal attempt on the drive, but UND was flagged for a personal foul, leaping,



BOX SCORE							
core	1	2	3	4	т		
JND	7	3	3	6	19		
PSU	7	7	7	10	31		

SCORING SUMMARY ATTENDANCE: 9.983 Roland 12 yd run (Glas kick) Carpenter 8 yd pass from Philpot PSU (Alleman kick) Glas 30 yd field goal

UND Race 3 yd run (Alleman kick) Glas 32 yd field goal PSU Carpenter 19 yd pass from Philpot (Alleman kick) Alleman 28 yd field goal Twito 12 yd pass from Philpot PSU PSU

UND Roland 1 vd run (Belmore pass

(Alleman

raileu)		
TEAM STATISTICS	UND	PSU
First Downs	21	20
Rushes-Yards	34-105	46-304
Passing Yards	264	118
Plays-Total Off.	65-369	65-422
Passing (C-A-I)	19-31-0	11-19-0
Fumbles-Lost	2-1	0-0
Penalties-Yds	6-53	7-55
Punts-Average	4-46.0	4-36.5

INDIVIDUAL STATISTICS
Rushing: UND Roland 18-71, Strouth 8-37, Belmore 8-(-)3. **PSU** Race 19-158, Philpot 18-122, Taylor 6-24,

Passing: UND Belmore 19-31-264, 0 TD, 0 INT. **PSU** Philpot 9-19-99, 3 TD, 0 INT; Majors 2-3-19, 0 TD, 0 INT.

Receiving: UND Johnson 10-129, Grossman 5-97, Strouth 1-18, Wisthoff 1-14, Mielke 1-9, Groeschl 1-(-)3.

PSU Carpenter 4-46, Austin 3-35, Twito 2-23, Justin 1-9, Taylor 1-5.

penalty on the kick to extend the Gorillas' offensive series. Following Alleman's kick, the UND offense was forced into a three-and-out series, and the Fighting Sioux punted the ball away with 7:38 to play in the game, giving Philpot time to engineer Pitt State's gameclinching scoring drive.

Sophomore quarterback Chris Belmore completed 19 of 31 passes for 264 yards in the game for the Fighting Sioux, and Roland had a team-high 71 yards rushing with two scores.

■ MINNESOTA DULUTH...... 12 (16) NORTH DAKOTA23

November 12, 2005 • Alerus Cetner • Grand Forks, N.D.

FIRST ROUND, NCAA DII PLAYOFFS

GRAND FORKS, N.D.—Quarterback Reed Manke and running back Chris Beatty each ran for a touchdown, Jeff Glas added three field goals and UND held Minnesota Duluth to 282 vards in total offense in a 23-12 win over the Bulldogs in the first round of the NCAA playoffs. The Fighting Sioux now advance to the second round and will travel to top-ranked Grand Valley State next Saturday.

UND used a ball-control offense to amass 229 rushing yards and counter the prolific Minnesota Duluth passing attack. UMD quarterback Ted Schlafke passed 64 times to tie an NCAA Division II postseason record, completing 34 of them, but was only able to find the end zone once, that being a 26-yard pass to Ross Schumacher early in the second quarter that turned a 10-0 UND lead into a 10-6 game.

The Sioux defense yielded just a pair of Britt Baumann field goals the rest of the way - a 35-yarder midway through the third quarter and a 20-yarder with 10:32 left in regulation.

UND's rushing attack was led by Beatty, who carried 31 times for 113 yards, and whose threeyard touchdown run on the first play of the second guarter staked the Sioux to a 10-0 lead.

Schlafke-to-Schumacher touchdown connection capped a 13-play, 80-yard drive on the ensuing possession. But the Sioux were able to counter with an 11-play, 59-yard scoring drive of their own on the next series. A sevenyard run by receiver Weston Dressler gave UND the ball at the two-yard line and Manke finished off the drive on the next play with a two-yard TD plunge, giving the Sioux a 17-6 going into

UND's offense sputtered to start the second half with its first three drives ending with a punt and two fumbles, but the Sioux defense held, allowing just a Baumann field goal with 7:51 left in the quarter.


The Sioux added to their lead early in the fourth guarter, when Glas nailed a 37-yarder with 14:07 left on the clock to give UND a 20-9.

Glas and Baumann traded field goals in the game's final 10:32 and UND senior strong safety Danny Gagner sealed the win with his second interception of the game with 1:07 left on the

Manke was an efficient 15-of-24 for 121 yards and was not intercepted. Chris Belmore started the game and went 2-for-4 for 12 yards.

Senior receiver Dan Grossman was the top target for UND, catching 10 passes for 73 yards. Dressler caught four passes for 45 yards and ran three times for 72 yards, including a 57-yard scamper on UND's first possession of the game.

The win improves UND's overall record to 10-2 and sets up a fourth postseason matchup with Grand Valley State in the past five seasons. The two teams split a pair of appearances in the NCAA title game, with UND winning in 2001 and GVSU coming out on top in 2003. The Sioux defeated the Lakers 19-15 in Grand Forks during last year's quarterfinal round.



SCORE					
Score UMD UND	1 0 3	2 6 14	3 3 9	4 3 6	T 12 23
SCORING SUMMARY ATTENDANCE: 5,223 UND Glas 39 yd field goal UND Beatty 3 yd run (Glas kick) UMD Schumacher 26 yd pass from Schlafke (Schalfke rush failed)					
UND UMD UND UMD UND	Manke 2 y Baumann Glas 37 yo Baumann Glas 24 yo	/d run 35 yd I field 20 yd	(Glas I field goal I field	kick) goal	

TEAM STATISTICS	UND	UMD
First Downs	19	18
Rushes-Yards	15-(-)13	43-229
Passing Yards	295	133
Plays-Total Off.	79-282	71-362
Passing (C-A-I)	34-64-2	17-28-0
Fumbles-Lost	2-1	3-3
Penalties-Yds	6-64	10-89
Punts-Average	5-32.4	5-35.0

INDIVIDUAL STATISTICS Rushing: UMD Schlafke 14-(-)12.

UND Beatty 31-113, Dressler 3-72, Manke 5-39, Belmore 2-5.

Passing: UMD Schlafke 34-64-295, 1 TD, 2 INT. **UND** Manke 15-24-121, 0 TD, 0 INT, Belmore 2-4-12, 0 TD, 0 INT.

Receiving: UMD Flury 9-88, Doherty 9-84, Schumacher 6-52, Aker 4-44, Foss 4-13, Hoyord 1-14, Bullock 1-0. UND Grossman 10-73, Dressler 4-45, Christensen 2-6, Beatty 1-9

Notes: Glas' third field goal of the game gave him 135 points this season, setting a new Division II single-season record for points by a kicker. It is the fifth different Division II record Glas has set this season ... Grossman moved into second place on UND's all-time receptions list with 147, surpassing Tim Gelinske (138), Willis Stattelman (140) and Ron Gustafson (144). With 147 career receptions, Grossman is 10 away from breaking Dan Graf's school record of 156 ... Gagner's two interceptions gave him 16 for his career, tying him with Dan Martinsen (1969-71) for second place on UND's all-time list. He trails only Kelly Howe, who had 17 picks from 1996-99 ... Beatty eclipsed the 1,000-rushing-yard plateau for the first time in his career ... The game was played in front of 5.223 fans, the smallest UND football crowd in Alerus Center history ... The Fighting Sioux are now 8-0 in postseason games at the Alerus.



November 19, 2005 • Lubbers Stadium • Allendale, Mich.

SECOND ROUND, NCAA DII PLAYOFFS

ALLENDALE, Mich.—Quarterback Cullen Finnerty threw a pair of second-quarter touchdown passes to lead Grand Valley State to a 17-3 win over the Fighting Sioux in the second round of the NCAA playoffs this afternoon at Lubbers Stadium.

The loss ends UND's season at 10-3, while the Lakers now advance to next week's Northwest Region final against Saginaw Valley State.

Finnerty's two touchdown passes came fourand-a-half minutes apart and provided the difference in a struggle between two of the top defensive teams in Division II football. It wasn't until nearly five minutes had elapsed in the second quarter when the Lakers finally broke a scoreless deadlock on a broken play.

Finnerty escaped the grasp of UND linebacker Zachariah Babington-Johnson and found tight end Jeremy Cochrane wide open at the Sioux 10 and Cochrane took it to the end zone untouched, giving the Lakers a 7-0 lead 4:22 into the second quarter.

GVSU hit paydirt again on their next possession, as Finnerty connected with wide receiver Antione Trent for a 26-yard touchdown and a 14-0 lead with 6:08 remaining in the half.

The Sioux responded with their best drive of the half, marching to the GVSU 38. But running back Brandon Brady was hit at the 35 by linebacker Anthony Adams and the ball popped right into the arms of Laker defensive end Michael McFadden and GVSU took over at midfield. The turnover helped the Lakers preserve their 14-point lead heading into halftime.


The Lakers had an opportunity to add to the lead on their first possession of the second half, but Greene missed a 48-yard field goal attempt wide left. Greene redeemed himself on the following possession, however, nailing a 50-yarder despite another low snap to give the Lakers a 17-0 lead with 5:01 left in the third quarter.

UND finally broke the shutout when Jeff Glas capped a 15-play, 70-yard scoring drive with a 29-yard field goal, making it 17-3 with 10:05 left in the fourth quarter.

Needing a defensive stop, the Sioux defense held on the next drive and the offense quickly put together what appeared to be another scoring drive with under five minutes remaining, but Reed Manke was sacked and lost the ball, and GVSU's Dan Skuta recovered at his own 38 with 4:13 showing in the clock.

But the Sioux defense would not budge and held once again, giving UND a final attempt to pull to within seven. Manke marched the Sioux to the four-yard line, but was forced from the game after an incompletion on second down. Chris Belmore came on in relief, but a sack and an incompletion later another Sioux drive was snuffed out with just under two minutes left in the game.

Manke finished 26-of-41 for 268 yards, connecting with senior receiver Dan Grossman 12 times for 117 yards. Those 12 catches allowed Grossman to surpass Dan Graf as the team's all-time receptions leader with 159. Brady



BOX SCORE

Score	1	2	3	4	Т
UND	0	0	0	3	3
GVSU	0	14	3	0	17

SCORING SUMMARY ATTENDANCE: 5 429 Cochrane 26 yd pass from Finnerty

(Greene kick) Trent 26 yd pass from Finnerty GVSU (Green kick)

Greene 50 yd field goal Glas 27 yd field GVSU

goal		
TEAM STATISTICS	GVSU	UND
First Downs	23	15
Rushes-Yards	33-64	37-41
Passing Yards	268	245
Plays-Total Off.	77-332	64-286
Passing (C-A-I)	26-44-0	14-27-0
Fumbles-Lost	3-3	1-0
Penalties-Yds	7-85	9-61
Punts-Average	7-36.7	7-42.4

INDIVIDUAL STATISTICS

Rushing: UND Brady 11-47, Manke 17-36, Beatty 4-4, Belmore 1-(-)6. GVSU Martin 16-27, Finnerty 13-12, Hukill 2-5, Garris 2-5, Langston 2-(-)6.

Passing: UND Manke 26-41-268, 0 TD, 0 INT, Belmore 0-3-0, 0 TD, 0 INT. **GVSU** Finnerty 14-26-245, 2 TD, 0 INT, Dock

Receiving: UND Grossman 12-117, Dressler 7-60, Caufield 2-37, Groeschl 2-29, Mielke 2-12, Loegering 1-13. **GVSU** Langston 6-79, Fowler 5-75, Garris 1-39, Trent 1-26, Cochrane 1-26.

finished as the game's top rusher with 47 yards on 11 carries.

The Sioux held the Lakers, who had been averaging 225 rushing yards per game, to just 41 yards on 37 carries.

NOTES: Anderson made four solo tackles (14 total), giving him 229 in his career, the fourthmost in Division II history ... Glas' field goal gave him 420 career points, the second-highest total by a kicker in college football history (all divisions). Glas set five Division II and 12 UND records this season ... Sophomore receiver Weston Dressler set a UND single-season record with 1,915 all-purpose yards. Former running back Shannon Burnell previously held the mark of 1,861 yards, which he set in 1993.

November 18, 2006 • Alerus Center • Grand Forks, N.D.

FIRST ROUND, NCAA DII PLAYOFFS

GRAND FORKS - Today's day was Ryan Chappell's. The freshman running back, playing in his first career NCAA playoff game, ran for 235 vards and five touchdowns, averaging 14.7 yards per attempt. In the process he broke a number of UND records.

Today's game was also about the offensive line. who not only opened up a number of holes that got Chappell started, but controlled the tempo of UND's 42-0 victory over Winona State in the first round of the NCAA Division II playoffs. The Sioux ended with 404 rushing yards and 595 total yards, the best offensive production all

Chappell got the Sioux rolling on UND's first possession of the game. After a Mike Salerno punt backed the Sioux to the 21-vard line. Chappell had a big hole and ran for 56 yards on UND's first play. One play later Chappell rounded the left side of the offensive line and ran 23 yards for a touchdown

Stopped by a Reed Manke interception and a Lee Groeschl fumble, UND stalled on the next two drives. But Chappell got things going for Sioux again early in the second guarter.

On a second-and-fourth from the Winona 24-yard line, Chappell rushed for 16 yards. Manke connected with Chappell for a one-yard reception on the next play, but a facemask penalty was called, giving the Sioux a first down from the three. Chappell scored his second touchdown on the next play, giving the Sioux a 14-0 lead with 13:18 remaining the second

The Sioux defense held Winona scoreless on its next possession, an 11-play, 45-yard effort, which led to Chappell's next touchdown. Chappell ran for 3, 16, 7 and 21 yards. The final effort went for the score.

Chappell's fourth touchdown was probably the prettiest. Chappell was surrounded at the line of scrimmage, but broke through and weaved his way through a number of defenders for the score. That touchdown gave the Sioux a 28-0 with 1:18 remaining in the second guarter.


The Sioux led 28-0 at half, but Chappell quickly added to UND's total. Once again on the second play of the half, Chappell found the end zone. This time Chappell went for 64 yards. He broke the line of scrimmage and outran the defense.

Winona State quarterback Aaron Boettcher was injured on the second play of the game and the Warriors never really got into a rhythm. Credit much of that to the Sioux defense, who had one interception, one sack and held Winona State to player since Phillip Moore ran 39 yards for 282 2.03 vards per play.

Senior running back Chris Beatty got into the action in the fourth quarter. Beatty rushed for a 19-yard score. He ended with 79 yards on six attempts and the touchdown.

playoffs and will face second-seeded Nebraska-Omaha next Saturday afternoon in Omaha.

Chappell's 235 rushing yards are the most by a now 9-0 in postseason games at the AC.



BOX SCORE

Score	1	2	3	4	T
WSU	0	0	0	0	0
UND	7	21	7	7	42
SCORING SUMMARY			AT1	ENDA	NCE: 5.073

Ryan Chappell 23 yd run (B. Hellevang kick) Ryan Chappell 3 yd run UND (B. Hellevang kick) Ryan Chappell 21 yd run UND (B. Hellevang kick) Ryan Chappell 8 yd run (B. Hellevang kick) UND UND

Ryan Chappell 64 yd run (B. Hellevang kick) UND Chris Beatty 19 yd run (B. Hellevang

TEAM STATISTICS UND First Downs 29 Rushes-Yards 27-15 42-404 Passing Yards Plays-Total Off. 107 191 71-595 19-29-1 60-122 Passing (C-A-I) 12-33-0 Fumbles-Lost Penalties-Yds 1-0 6-45 2-2 11-105 Punts-Average 8-37 9 2-31.0 Sacks By Time of Possession 30.38 29.22

WSU Darren Davis 7-37-0. UND Chappell 16-235-5, Beatty 6-79-1.

Passing (Comp-Att-Yds-TD-Int) WSU Trotter 11-31-0-102. UND Manke 15-18-1-130.

INDIVIDUAL STATISTICS

Receiving (Rec-Yds-TD) WSU Ellestad 3-56-0. UND Tatom 4-55-0, Trenbeath 3-32-0.

Tackles (UA-A-Total) WSU Tackmann 10-0-10, Perkette 3-2-5. UND Meek 4-1-5, Alexander 4-1-5, Manke 4-1-5.

against Augustana (11/7/98). It also sets a UND single-game playoff record, a mark previously held by Shannon Burnell. Burnell had 191 yards on Nov. 20, 1993 against Pittsburg State. .. Chappell's 15 rushing touchdowns are tied with Moore for third-most in school history. It is also the most touchdowns by a freshman. ... UND advances to the second round of the NCAA Chappell also became the first freshman to rush for over 1,000 yards in a season. He currently has 1,074 yards. ... This was UND's first playoff shutout since the Sioux defeated Pittsburg State NOTES: Attendance at the Alerus was 5,073 ... 38-0 on 11/24/01 at the Alerus Center. ... UND is



November 25, 2006 • Al Caniglia Field • Omaha, neb.

SECOND ROUND, NCAA DII PLAYOFFS

OMAHA, Neb.—Freshman kicker Brandon Hellevang booted a 26-yard field goal with 2:45 remaining and the Sioux defense held Nebraska-Omaha to -8 yards on its final offensive possession as the Fighting Sioux defeated the Mayericks 38-35 this afternoon in NCAA second round action.

UND's defensive stand that set up Hellevang's game-winning kick came after UNO's offense scored touchdowns on five of its six full possessions through three guarters. The Mavericks were driving again midway through the fourth quarter until Sioux defenisve back Rory Manke (So., Detroit Lakes, Minn.) intercepted a Zach Miller pass at the UND 32.

That put the ball in the hands of the elder Manke, Sioux senior quarterback Reed Manke, who cooly marched the Sioux 42 yards, chipping five and a half minutes off the clock, to put Hellevang in position. The Sioux defense held on UNO's final possession, giving UND its only two defensive stops when it mattered most.

Those defensive stands were a stark contrast from the first three quarters of the game, when the two offenses punched and counter-punched throughout. Even the first play of the game was symbollic of the offensive fireworks that were to come.

UND won the coin toss and elected to receive, and junior Weston Dressler (Bismarck, N.D.) dashed his way 66 yards into Maverick territory. UND capped off the opening drive with a Manke-to-Blair Grover (So., Mequon, Wis.) two-yard touchdown.

But as the would throughout the day, Nebraska-Omaha came right back with an answer to UND's points. Miller scored his first of four rushing touchdowns on the day, running off tackle right for a one-yad touchdown on the very next series. UND's Will Kusler (Sr., Kulm, N.D.) blocked the extra point attempt and the Sioux held a 7-6 lead.

On UND's second offensive series, Manke engineered a seven-play, 54-yard drive that ended with a six-yard rushing touchdown by Dressler, the first of his career along the ground.

Trailing 14-6. Miller and the Mayerick offense went to work and the junior QB made it 14-13 game with a dazzling 14-yard scoring scamper on a broken play. The Mavericks grabbed their first - and only lead of the game early in the second quarter, when UNO running back Nate Wurth busted a tackle and raced up the sideline for a 54-yard scoring run to make it 20-14 Mays

This time the Sioux were forced to answer and they did. UND moved the ball 80 yards on nine plays, the last 39 of which were covered by a Manke-to-Brady Trenbeath (Jr., Cavalier, N.D.) pass and run over the middle and UND regained the lead at 21-20.

UNO looked poised to take the lead late in the first half, but Andrew McCawley's 39-yard field goal attempt was blocked by Steve Brennan (Sr., West Fargo, N.D.). Ten plays and 78 yards later, it was Manke to Dressler for a 19-yard scoring strike with 50.3 seconds left in the half and UND took a 28-20 lead into the locker room.

Miller scored on a two-vard plunge on UNO's first series of the second half, but UND countered with a one-yard run by Brandon Brady (So., Bloomington, Minn.) to take back the seven-



BOX SCORE

JUILE			_	3	~	
UND	1	4	14	7	3	38
UNO	1	3	7	8	7	35
SCORIN	G SUM	MAF	RY .	ATTE	NDANCE:	5,429
UND	Grover	2 yd	pass	from	Manke	
	(Hellev	ang	kick)			
UNO	Miller 1	١yd١	run (N	IcCa w	ley kick	
blocked)						
UND	Dressle	er 6 y	d run	(Helle	evang kick)

Miller 14 vd run (McCawley kick) Wurth 54 yd run (McCawley kick) UND Trenbeath 39 vd pass from Manke (Hellevang kick) UND Dressler 19 vd pass from Manke (Hellevang kick)
Miller 2 yd run (Kasperbauer rush)

UNO Brady 1 yd run (Hellevang kick) Miller 5 yd run (McCawley kick) UND Hellevang 26 yd field goal

TEAM STATISTICS	UND	UNO
First Downs	20	20
Rushes-Yards	35-119	42-319
Passing Yards	260	94
Plays-Total Off.	33-379	57-413
Passing (C-A-I)	31-22-1	15-7-1
Fumbles-Lost	1-0	2-0
Penalties-Yds	6-48	6-49
Punts-Average	1-42.0	0-0.0
Sacks By	0	1
Time of Possession	30:31	29:29

Rushing (Att-Yds-TD) UND Chappell 25-109-0, Dressler 2-18-1

UNO Miller 21-152-4. Kasperbauer 16-113-0.

Passing (Comp-Att-Yds-TD-Int) UND Manke 22-31-1-260. UNO Miller 7-15-1-94.

Receiving (Rec-Yds-TD) **UND** Dressler 9-78-1, Trenbeath 7-125-1. **UNO** Herold 3-70-0, T. Kush 2-21-0.

Tackles (UA-A-Total)

UND DeSautel 7-2-9, Hoffschneider 3-4-7. UNO Woods 5-4-9, Onatolu 5-3-8, R. Kush 5-3-8.

point lead heading into the fourth quarter. Miller scored his fourth TD of the game on a five-yard effort with 13:08 left on the clock, but that would be the last points for UNO.Manke completed his first 10 passes, eerily similar to UND's regular season game at UNO in October when he completed his first 15. He finished 22-of-31 for 260 yards and three

NOTES: Dressler's touchdown catch was the 24th of his career, tying Dan Graf's school record ... UND's win was its first in Omaha since 1995, snapping a five-game losing streak at Caniglia Field.

(8) NORTH DAKOTA20 (1) GRAND VALLEY STATE30

December 2, 2006 • Lubbers Stadium • Allendale, Mich.

QUARTERFINALS, NCAA DII PLAYOFFS

ALLENDALE, Mich.—For the second straight season, North Dakota's bid for an NCAA Division II football championship has ended with a loss at Grand Valley State. The top-ranked Lakers used 27 first-quarter points to upend the eighthranked Sioux 30-20 this afternoon at Lubbers Stadium in the NCAA quarterfinal.

Grand Valley's first-quarter explosion proved to be too big a hole for the Sioux to climb out of, although UND made a spirited push by scoring 20 of the game's final 23 points.

When GVSU senior quarterback and Harlon Hill Trophy finalist Cullen Finnerty hit Terry Mitchell in the end zone from 20 yards on the Lakers' third offensive play, it kick-started a scoring run that had the Sioux trailing 27-0 late in the first aurter.

On the Lakers' second possession, Finnerty found receiver Eric Fowler in the back corner of the end zone and GVSU led 14-0 midway through the opening quarter.

The Lakers struck again, this time on UND's next possession, when linebacker Anthony Adams stripped Sioux quarterback Reed Manke of the ball, and picked up and scampered untouched for a 28-yard touchdown.

Then less than four minutes later Finnerty again connected with Fowler, who made a spectacular, one-handed diving catch in the end zone for a four-yard score. The extra point missed, but the Lakers owned a commanding 27-0 lead with 1:40 remaining in the quarter.

UND's offense did begin to click in the second guarter, and the Sioux finally got on the board five minutes in when Manke hit freshman receiver Brady Trenbeath over the middle, and Trenbeath broke several tackles on his way to a 46-vard touchdown.


The Sioux appeared to be on the verge of making it a two-score game late in the first half, driving deep into Laker territory. But freshman running back Ryan Chappell coughed up the ball at the GVSU five-yard line, allowing the Lakers to hold on to their 27-7 lead going into the locker room.

UND did eventually make it a 27-14 game when Brandon Brady hit paydirt on a one-yard scoring plunge with seven seconds left in the third quarter. Grand Valley kicker Todd Carter connected on a 28-yard field goal four minutes into the fourth quarter, making it 30-14 with 11:18 remaining.

The Sioux would not go guietly, however, With just over five minutes remaining, Manke hit Weston Dressler on a swing pass, and Dressler weaved his way into the end zone from 17-vards out for his school-record 25th-career touchdown reception. UND lined up to go for the two-point conversion, but Manke slipped dropping back to pass and the Sioux deficit stood at 10.

The UND defense forced a pair of turnovers in the dying minutes, but the Sioux were able to turn either of them into points.

NOTES Dressler had 10 catches for 122 yards and surpassed Dan Grossman as the team's all-time leader in career receptions (167). Dressler also



BOX SCORE

Score	1	2	3	4	т
UND	0	7	7	6	20
GVSU	27	0	0	3	30

SCORING SUMMARY ATTENDANCE: 5.184 GVSU

Mitchell 20 yd pass from Finnerty (Carter kick)

Fowler 10 yd pass from Finnerty (Carter kick) GVSU Adams 28 vd fumble recovery

GVSU Fowler 4 yd pass from Finnerty (Carter kick failed) UND Trenbeath 46 vd pass from Manke

(Hellevang kick) Brady 1 yd run (Hellevang kick) UND Carter 28 yd field goal Dressler 17 yd pass from Manke GVSU UND (Manke rush failed)

TEAM STATISTICS UND GVSU 27-68 33-159 Rushes-Yards Passing Yards 328 62-407 Plays-Total Off. 78-396 Passing (C-A-I) 51-29-2 29-15-1 Fumbles-Lost 0-0 1-28 Penalties-Yds 5-36 7-29.4 7-55 5-33.2 Punts-Average Sacks By Time of Possession 30:33 -29:27

Rushing (Att-Yds-TD)

UND Chappell 15-70-0, Dressler 3-16-0. GVSU Finnerty 16-85-0, Martin 11-76-0.

Passing (Comp-Att-Yds-TD-Int) UND Manke 29-51-328-2-2. GVSU Finnerty 15-29-248-3-1.

Receiving (Rec-Yds-TD) **UND** Dressler 10-122-1, Trenbeath 10-119-1. **GVSU** Fowler 12-174-2, Mitchell 3-74-1.

Tackles (UA-A-Total)

UND Stroup 5-4-9, Alexander 5-3-8, Brennan

GVSU Skuta 7-2-9. McGuckin 6-2-8.

finished the season with a school-record 1,215 receiving yards to break Ron Gustafson's 33yard old record, and he became just the second player in school history to catch 90 passes in a single season, joining Willis Stattelman, who had 97 in 2003 ... Dressler also broke his own school record for single-season all-purpose yards, finishing the year with 2,027 yards. He previously set the record last year with 1,915 . UND's senior class of 2006 graduates as the winningest senior group in school history with a 44-11 record ...



November 17, 2007 • Alerus Center • Grand Forks, N.D.

FIRST ROUND, NCAA DII PLAYOFFS

GRAND FORKS, N.D.-For the fifth consecutive season - and sixth time in seven years - the Fighting Sioux football team has a postseason date with two-time defending national champion Grand Valley State.

UND got rushing touchdowns from four different players while the Sioux defense held Winona State's high-powered offense off of the scoreboard in a 44-2 win over the Warriors this afternoon in the first round of the NCAA postseason.

The third-seeded Sioux will now travel to Allendale, Mich., to face No. 2 seed and top-ranked Grand Valley State next Saturday, marking the third straight year UND will face the Lakers at Lubbers Stadium. The year's Sioux squad advanced to the second round with a potent ground game and a stingy defense. UND racked up 298 yards rushing, while limiting the Warriors to 28 yards on the ground and just 236 yards of total offense.

Sioux sophomore running back Ryan Chappell (Grand Forks), who ran for a UND playoff record 265 yards and five touchdowns against WSU a year ago in the playoffs, followed a similar script today. Chappell carried 19 times for 176 yards and two touchdowns, with both touchdowns coming in the first half when he rattled off 143 yards on 14 carries.

Chappell's first score - an eight yard scamper on UND's opening possession – capped off an efficient 65-yard drive in which all five Sioux plays resulted


UND appeared to have stretched the lead to 14-0 on their next possession, but penalties resulted in the Sioux having a touchdown called back twice in the span of three plays. First, Chappell had a 25yard scoring run nullified by an illegal shift penalty on the Sioux, then freshman Josh Murray (Pepin, Wis.) had a 20-yard touchdown run wiped out by a holding call. The Sioux eventually settled for a 41yard Brandon Hellevang (So., Fargo, N.D.) field goal to lead 1-0 after the first quarter.

Hellevang added a 19-yard boot four minutes into the second quarter, then Chappell found the end zone for the second time on UND's next possession. rattling off a 17-yard touchdown to make it 20-0 Sioux with 6:46 remaining.

The Warriors finally got on the scoreboard late in the half, albeit in a rather unconventional manner. Facing 3rd-and-long from his own 1-yard line, Sioux quarterback Danny Freund (Kenosha, Wis.) inadvertently threw a pass at one of his offensive lineman while escaping pressure, resulting in an intentional grounding penalty and a safety for the Warriors. Those would be the only points on the day for the Warriors, who came into the game averaging 480 yards of total offense per game.

Senior receiver Weston Dressler (Bismarck, N.D.), Freund and freshman Steven Battle (Amesbury, Mass.) each found the end zone along the ground in the second half, and Hellevang added his third field goal from 24 yards. After Chappell's standout first half, it was the freshman Battle who took a bow in the game's final 30 minutes, finishing the day with 80 yards on 19 carries, including the first touchdown of his career.

NOTES: UND is now 10-0 all-time in playoff games at the Alerus Center ... The victory was the 90th at UND for head coach Dale Lennon, tying him with



BOX SCORE

Score	1	2	3	4	т
WSU	0	2	0	0	2
UND	10	10	7	17	44

SCORING SUMMARY ATTENDANCE: 5 370

Chappell 8 yd run (Hellevang kick) Hellevang 41 yd field goal Hellevang 19 yd field goal UND UND UND Chappell 17 yd run (Hellevang kick) WSU Team safety
Dressler 4 yd run (Hellevang kick) Hellevang 24 yd field goal Freund 5 yd run (Hellevang kick) UND Battle 1 yd run (Hellevang kick)

TEAM STATISTICS	WSU	UND
First Downs	15	30
Rushes-Yards	22-28	49-298
Passing Yards	208	232
Plays-Total Off.	63-236	77-530
Passing (C-A-I)	19-41-1	19-28-1
Fumbles-Lost	2-0	2-0
Penalties-Yds	5-38	7-70
Punts-Average	7-31.3	1-52.0
Sacks By	1	0
Time of Possession	24:09	35:51

INDIVIDUAL STATISTICS Rushing (Att-Yds-TD) WSU Wiese 13-17-0.

UND Chappell 19-176-2, Battle 19-80-1, Freund

Passing (Comp-Att-Yds-TD-Int) WSU Aber 19-41-208-0-1

UND Freund 18-26-221-0-1.

Receiving (Rec-Yds-TD)

WSU Peters 7-64-0, Burks 5-74-0, Sherman UND Trenbeath 6-98-0, Dressler 4-36-0,

Chappell 3-45-0.

Tackles (UA-A-Total)

WSU Drummer 7-1-8, Perkette 4-4-8, Martindale

UND Manke 5-0-5, Akenbauer 4-0-4, Dombrovski 3-0-3. Kosowski 3-0-3. Wavne 3-0-3. Heiser 3-0-3.

predecessor and current NCC commissioner Roger Thomas as the winningest coach in Sioux history ... Chappell has set a UND single-season record with 2,172 yards, breaking the record that was set in each of the last two seasons by teammate Dressler ... Chappell's 1,632 rushing yards this season are the third-most in UND single-season history, topped only by Phillip Moore (1,771 in 1997 and 1,722 in 1998) ... In two career games against Winona State, Chappell has rushed 35 times for 441 yards and seven touchdowns, averaging 12.6 yards per carry ... The Sioux were 8-for-8 in the red zone while the Warriors were held scoreless in two trips.

(7) NORTH DAKOTA14 (1) GRAND VALLEY STATE21

November 24, 2007 • Lubbers Stadium • Allendale, Mich.

SECOND ROUND, NCAA DII PLAYOFFS

ALLENDALE, Mich.--The Fighting Sioux have played their final NCAA Division II football game.

UND's storied run at the Division II level, one that spanned more than a century of football, came to an end this afternoon with a 21-14 NCAA second round playoff loss at top-ranked and two-time defending national champion Grand Valley State.

The win was the 39th row for the Lakers, who have won four of the last five Division II titles. It did not come without a fight from the seventh-ranked Sioux, who were hit hard by injuries to key players, both prior to and during the game.

The Lakers built a 14-0 halftime lead while limiting UND's high powered offense to just 83 yards and five first downs in the first half. Then, in the third quarter, UND senior punter Brent Halfmann (Stephen, Minn.) was unable to corral a low snap and had his punt attempt blocked, giving the Lakers the ball at the Sioux 22-yard line. One player later, GVSU quarterback Brad Iciek lobbed a pass over the middle to Jonn Mathews and the junior tight end made a diving catch just inside the Sioux goal line to push the lead to 20-0.

GVSU kicker Todd Carter missed the extra point attempt. but a personal foul call against the Sioux gave Carter another chance, and he made good on the second try to make it a 21-0 Laker lead. But then the Sioux began to rally against long odds for the second straight year at Lubbers Stadium.

After a poor Grand Valley punt gave UND the ball at the Laker 39-yard line, the Sioux began benefitting from some breaks. On the first play of the drive, freshman quarterback Jake Landry (Grand Forks), playing in relief of injured starter Danny Freund (Jr., Kenosha, Wis.), fired a rocket over the middle that bounced off of the hands of Laker free safety Jacob McGuckin at his own 15-vard line. The ball ricocheted in the air behind McGuckin, were UND senior receiver Weston Dressler (Bismarck, N.D.) calmly hauled it in at the 10 and raced the rest of the way to the end zone


Sophomore kicker Brandon Hellevang (Fargo, N.D.) had his extra point attempt blocked - his first miss in 106 attempts - but the Sioux were on the board at 21-6 with 7:27 left in the third quarter.

With Grand Valley State going for it on 4th-and-1 from the Sioux 41, sophomore linebacker Bobby Stroup (Fargo, N.D.) burst through the line and stopped Lakers' running back Blake Smolen for a loss of two, turning the ball over to the Sioux offense at their own 43 late in the

Four players later freshman running back Josh Murray (Pepin, Wis.) found the end zone from three vards out. and then added a two-point conversion to cut the deficit to 21-14 with 1:08 left in the third quarter.

But that same 21-14 count would still be on the stadium clock 15 minutes later, despite a handful opportunities for the Sioux to tie the game. UND's best chance to pull even came after a James Berezik fumble inside Laker territory that was recovered by Stroup. But the Sioux, hindered by a holding penalty, were unable to move the ball and were forced to punt.

The Lakers then strung together a 14-play, seven-minute drive that ran off all but the game's final two minutes. GVSU converted on two key third downs and a fourth down to keep the drive alive, then gambled on a 4thand-3 on UND's 15 that was thwarted by a Donovan Alexander (Sr., Winnipeg, Manitoba) pass breakup.



BOX SCORE

Score	1	2	3	4	T
UND	0	0	14	0	14
GVSH	7	7	7	Ω	21

SCORING SUMMARY ATTENDANCE: 4 862 Smolen 17 yd run (Tod Carter kick)

Horn 7 yd pass from Iciek (Carter kick) Mathews 22 yd pass from Iciek (Carter kick)

Dressler 39 yd pass from Landry (Hellevang kick blocked) UND UND Murray 3 yd run (Murray rush)

TEAM STATISTICS	UND	GVSU
First Downs	9	27
Rushes-Yards	26-36	56-280
Passing Yards	176	153
Plays-Total Off.	55-212	80-433
Passing (C-A-I)	17-29-0	10-24-0
Fumbles-Lost	0-0	3-2
Penalties-Yds	5-37	9-63
Punts-Average	11-33.4	6-26.0
Sacks By	0	5
Time of Possession	24:33	35:27

INDIVIDUAL STATISTICS

Rushing (Att-Yds-TD) UND Murray 8-39-1, Dressler 4-9-0. GVSU Smolen 27-139-1, Berezik 18-116-0.

Passing (Comp-Att-Yds-TD-Int) UND Freund 9-17-66-0-0. GVSU Finnerty 15-29-248-3-1.

Receiving (Rec-Yds-TD) **UND** Dressler 10-122-1, Trenbeath 10-119-1. **GVSU** Fowler 12-174-2, Mitchell 3-74-1.

Tackles (UA-A-Total)

UND Stroup 5-4-9, Alexander 5-3-8, Brennan GVSU Skuta 7-2-9, McGuckin 6-2-8.

Landry finished the game 8-for-12 for 110 yards and the touchdown to Dressler, who finished with five catches for 94 yards. Freund completed 9-of-17 passes for 66 yards before leaving the game.

NOTES: Dressler, a Harlon Hill Trophy finalist, finished as UND's all-time leader in virtually every receiving category possible. His 243 career receptions rank 15th in Division Il history and his 38 career touchdown catches are tied for 17th all-time Dressler also finished the 2007 season with 1,272 receiving yards, breaking the UND single-season record he initially set in 2006 ... Freund's 2,860 passing yards this season are the second-most in UND history. Freund also completed 209 passes this season, third-best in program history ... Sophomore running back Ryan Chappell (Grand Forks) finished the second with 1,640 rushing yards, a number topped only by Phillip Moore in Sioux history ... Today's game was the final for UND's 12 seniors, who went 41-10 and made the NCAA postseason all four seasons.



December 3, 2016 • Alerus Center • Grand Forks, N.D.

SECOND ROUND, NCAA FCS PLAYOFFS

GRAND FORKS, N.D. -- Richmond spoiled seventhseeded North Dakota's first Division I playoff game thanks to an 18-yard field goal by Griffin Trau as the clock expired, handing the Spiders a 27-24 victory Saturday at the Alerus Center.

Trau's second field goal of the game capped a 20-0 run for Richmond in just over the final 15 minutes of the game as the Spiders (10-3) advanced to face second-seeded Eastern Washington in next weekend's quarterfinal-round of the Football Championship Subdivision playoffs.

The Fighting Hawks (9-3) saw their nine-game winning streak come to an end after building a 24-7 lead with a touchdown on the opening drive of the second half. The 11-yard scoring pass from Keaton Studsrud to Demun Mercer put the momentum squarely on the home team's sideline, but the Spiders would start to chip away at the deficit

UR sophomore Kevin Johnson ran for a 9-yard to make it a 24-14 contest entering the fourth quarter. His rushing score came on a drive that was extended by a running into the punter penalty on the Fighting Hawks.

After a 37-vard field goal by Trau that was set up by a blocked punt, the Richmond defense would force vet another three-and-out. The Spiders ran that punt back for an apparent game-tying touchdown, but that score was negated by a block in the back.

That did not deter Johnson and company, however, as he capped a 54-vard drive with a scoring toss to Garrett Hudson that tied the game at 24-24 with 5:24 remaining.

UND managed a first down on the ensuing possession with a 19-yard completion to Luke Fiedler, but the Spiders' defense would once again hold and leave its offense with three minutes to work with.

Facing a 3rd-and-14, Johnson eluded the rush and stepped up into the pocket to complete a 54-yard reception to a diving Tyler Wilkins. The acrobatic catch put Richmond on the UND 20-yard line and after four runs play, Trau drilled the game-winning field goal.

The Fighting Hawks, who lost at home for the first time this season, controlled the first half and took a 17-7 lead into the break. Sophomore Brady Oliveira opened the scoring for UND with a 4-yard scamper in the first quarter, but that touchdown was quickly matched two plays later when Johnson found Brian Brown on a 79-yard scoring strike to even things up at 7-7.


After the homerun play by the Spiders, the teams would trade a pair of punts before UND connected on its own big passing play. Studsrud handed off to Oliveira, who then tossed it back to the junior captain and he found Mercer wide open on a flea flicker that resulted in a 69vard touchdown pass.

Mercer would finish with five catches for 122 yards and the first multiple-touchdown game of his career

Studsrud finished the game 16-of-29 for 182 yards playoff loss in the Alerus Center after the team had passing and two scores, while Oliveira added 60 yards rushing and classmate John Santiago added 59.

Redshirt freshman Deontez Thompson led all rushers with 68 vards, but earned those on 21 carries, Johnson went 15-for-22 for 289 yards and two scores, while leading the Spiders to a pair of playoff wins in his first Dylan Bakker logged 13 tackles, including a career-high two career starts. Brown finished with seven catches for a game-high 189 receiving yards.

GAME NOTES: Captains for the program's first Division I playoff game were senior Luke Mathewson and juniors eight points ... The Fighitng Hawks finished the season Connor O'Brien, Cole Reyes and Keaton Studsrud ... The loss snapped UND's nine-game winning streak, which was the program's longest since the 2005 season ... The nine wins were a DI program record ... It was also UND's first



E	ox s	CORE	
1	2	3	4
7	0	7	13

Michillo	IIu	,	U	,	13	21				
UND		7	10	7	0	24				
SCORIN	G SUN	1M <i>F</i>	ARY	ATT	ENDA	NCE: 9,83				
UND	Olivei	ra 4	yd rui	า (Tau	ibenhe	im kick)				
UR	Brown 79 yd pass from Johnson									
	(Trau	kick)							
UND	Merce	r 69	vd pa	ss fro	m Stu	dsrud				
			eim ki							
UND	Taube	nhe	im 43	yd fie	eld goa	al				
UND	Merce	r 16	od pa	ss fro	m Štu	dsrud				
			eim ki							
UR	Johns	on 9	vd ru	ın (Tr	au kick)				
UR	Trau 3									
UR					m Johi	nson				
	(Trau									

Trau 18 yd field goal

TEAM STATISTICS	UR	UND
First Downs	17	13
Rushes-Yards	35-89	37-113
Passing Yards	289	211
Plays-Total Off.	57-378	53-324
Passing (C-A-I)	15-22-0	13-26-0
Fumbles-Lost	1-1	0-0
Penalties-Yds	5-42	2-12
Punts-Average	7-35.7	6-32.3
Sacks By	2	4
Time of Possession	31:14	28:46

INDIVIDUAL STATISTICS

UR

Rushing (Att-Yds-TD)
UND Oliveira 12-60-1, Santiago 18-59-0.
UR Thompson 21-68-0, Johnson 12-22-1.

Passing (Comp-Att-Yds-TD-Int) UND Studsrud 13-26-211-2-0. UR Johnson 15-22-289-2-0.

Receiving (Rec-Yds-TD)

UND Mercer 5-122-2, Fiedler 2-29-0. **UR** Brown 7-187-1, Hudson 2-16-1.

Tackles (UA-A-Total)

UND Bakker 11-2-13, Reyes 5-7-12. **UR** Coniker 4-6-10, Mack 3-5-8, Howard 2-6-8.

won all 10 of its DII postseason games in the building ... Junior De'mun Mercer became the first Fighting Hawk to post back-to-back, 100-yard receiving games since Greg Hardin accomplished that feat as a senior in 2013 ... Mercer finished with five catches for 122 yards and the first multiple-touchdown game of his career ... Senior 11 solo stops, while Cole Reyes added a career-high 12 tackles ... Sophomore Brady Oliveira scored his teamleading 10th rushing touchdown of the season ... UND's three losses this season were by a combined total of 1-1 against ranked opponents ... The 12th-ranked Spiders were the higest-ranked team UND faced in 2016.



Page							
1895							
1896							•
1898 1			-				
1898							
1990							Prof. Melvin A. Brannan
1901 3	1899	6	0	0	179	5	Harry C. Loomis
1902 3 2 2 65 69				-			9
1903							
1904 6							•
1905							
1908 5 2 0 49 47 Dr. John G. Sweetland 1908 5 2 0 75 30 Dr. David L. Dunlap 1910 3 3 0 59 28 Dr. David L. Dunlap 1911 2 2 1 45 28 Dr. David L. Dunlap 1911 2 2 1 45 28 Dr. David L. Dunlap 1912 1 4 0 9 110 John Vehmeier 1913 2 4 0 29 125 Fred V. Archer 1914 3 5 0 131 99 Thomas A. (Andy) Gill 1916 5 2 0 116 68 Thomas A. (Andy) Gill 1916 5 2 0 116 68 Thomas A. (Andy) Gill 1917 2 4 0 64 80 Thomas A. (Andy) Gill 1918 (Schedule Cancelled Due to War. Influenza) 1919 2 4 1 40 74 Paul J. Davis 1920 4 3 1 113 94 Paul J. Davis 1922 4 3 0 53 46 Paul J. Davis 1922 4 3 0 53 46 Paul J. Davis 1922 4 3 0 53 46 Paul J. Davis 1922 4 3 0 53 46 Paul J. Davis 1923 5 3 0 157 92 Paul J. Davis 1924 2 8 8 3 3 167 Paul J. Davis 1925 4 4 0 165 77 Paul J. Davis 1925 4 4 0 63 121 Ferdinand (Tod) Rockwell 1927 4 4 0 88 103 Ferdinand (Tod) Rockwell 1928 6 1 2 2 2 3 5 Charles A. (Jack) West 1930 9 1 0 103 27 Charles A. (Jack) West 1933 3 5 1 0 153 26 Charles A. (Jack) West 1933 3 5 1 0 153 26 Charles A. (Jack) West 1934 7 1 0 88 10 Charles A. (Jack) West 1935 6 2 2 165 78 Charles A. (Jack) West 1934 7 1 0 88 10 Charles A. (Jack) West 1934 7 1 0 88 10 Charles A. (Jack) West 1935 6 2 2 165 78 Charles A. (Jack) West 1936 9 2 0 184 69 Charles A. (Jack) West 1937 4 4 0 102 110 Charles A. (Jack) West 1938 5 3 0 124 78 Charles A. (Jack) West 1934 7 1 0 88 10 Charles A. (Jack) West 1934 7 1 0 88 10 Charles A. (Jack) West 1936 5 3 0 137 110 Glenn L. (Red) Jarrett 1944 4 0 128 126 Glenn L. (Red) Jarrett 1944 4 0							
1908	1906	1	3	0	37	47	Dr. John G. Sweetland
1909							
1910							•
1911		-					•
1912							•
1914 3 5 0 131 99 Thomas A. (Andy) Gill 1915 2 2 3 58 58 Thomas A. (Andy) Gill 1917 2 4 0 64 80 Thomas A. (Andy) Gill 1918 (Schedule Cancelled Due to War, Influenza) 1919 2 4 1 40 74 Paul J. Davis 1920 4 3 1 113 94 Paul J. Davis 1922 4 3 0 53 46 Paul J. Davis 1922 4 3 0 53 46 Paul J. Davis 1922 4 3 0 53 46 Paul J. Davis 1922 4 3 0 53 46 Paul J. Davis 1923 5 3 0 157 92 Paul J. Davis 1924 2 8 0 32 167 Paul J. Davis 1925 4 4 0 165 77 Paul J. Davis 1925 4 4 0 63 121 Ferdinand (Tod) Rockwell 1927 4 4 0 88 103 Ferdinand (Tod) Rockwell 1928 6 1 210 37 Charles A. (Jack) West 1930 9 1 0 202 55 Charles A. (Jack) West 1931 8 1 2 278 60 Charles A. (Jack) West 1931 8 1 2 278 60 Charles A. (Jack) West 1933 3 5 1 103 127 Charles A. (Jack) West 1934 7 1 0 88 10 Charles A. (Jack) West 1935 6 2 2 165 78 Charles A. (Jack) West 1936 9 2 0 184 69 Charles A. (Jack) West 1937 4 4 0 97 79 Charles A. (Jack) West 1938 6 2 0 151 86 Charles A. (Jack) West 1939 5 3 0 124 78 Charles A. (Jack) West 1944 5 0 110 Charles A. (Jack) West 1944 78 Charles A. (Jack) West 1944 78 Charles A. (Jack) West 1944 78 Charles A. (Jack) West 1948 3 7 2 121 Richard Miller 1947 4 4 0 128 126 Glenn L. (Red) Jarrett 1948 3 7 0 128 126 Glenn L. (Red) Jarrett 1948 3 7 0 128 126 Glenn L. (Red) Jarrett 1948 3 7 0 128 126 Glenn L. (Red) Jarrett 1949 4 3 7 2 121 Richard Miller 1950 5 2 2 222 170 Frank A. Zazula 1953 6 3 0 183 86 Frank A. Zazula 1954 4 5 0 105 162 Frank A. Zazula 1954 4 5 0 105 162 Frank A. Zazula 1954 4 5 0 105 162 Frank A. Zazul							•
1915 2	<u>1913</u>	2	4	0	29	125	Fred V. Archer
1916	1914					99	
1917							
1918							
1919 2 4 1 40 74 Paul J. Davis 1920 4 3 1 113 94 Paul J. Davis 1921 4 4 0 180 70 Paul J. Davis 1922 4 3 0 53 46 Paul J. Davis 1923 5 3 0 157 92 Paul J. Davis 1924 2 8 0 32 167 Paul J. Davis 1924 2 8 0 32 167 Paul J. Davis 1926 4 4 0 63 121 Ferdinand (Tod) Rockwell 1928 6 1 1 210 37 Charles A. (Jack) West 1930 9 1 0 202 55 Charles A. (Jack) West 1931 8 1 2 278 60 Charles A. (Jack) West 1933 3 5 1 0 15 <td< td=""><td></td><td>_</td><td></td><td>-</td><td></td><td></td><td>•</td></td<>		_		-			•
1920							,
1922							
1923 5 3 0 157 92 Paul J. Davis 1924 2 8 0 32 167 Paul J. Davis 1925 4 4 0 165 77 Paul J. Davis 1926 4 4 0 63 121 Ferdinand (Tod) Rockwell 1927 4 4 0 88 103 Ferdinand (Tod) Rockwell 1928 6 1 210 37 Charles A. (Jack) West 1929 9 1 0 194 40 Charles A. (Jack) West 1930 9 1 0 202 55 Charles A. (Jack) West 1931 8 1 2 278 60 Charles A. (Jack) West 1933 3 5 1 103 127 Charles A. (Jack) West 1933 3 5 1 103 127 Charles A. (Jack) West 1934 7 1 0 88 10 Charles A. (Jack) West 1935 6 2 2 165 78 Charles A. (Jack) West 1936 9 2 0 184 69 Charles A. (Jack) West 1937 4 4 0 97 79 Charles A. (Jack) West 1938 6 2 0 151 86 Charles A. (Jack) West 1939 5 3 0 124 78 Charles A. (Jack) West 1940 5 4 0 102 110 Charles A. (Jack) West 1941 4 5 0 110 145 Charles A. (Jack) West 1944 (Schedule Cancelled Due to World War II) 1945 1 2 0 43 59 Charles A. (Jack) West 1948 3 7 0 128 126 Glenn L. (Red) Jarrett 1948 3 7 0 123 179 Glenn L. (Red) Jarrett 1949 4 3 1 72 121 Richard Miller 1950 5 2 2 222 170 Frank A. Zazula 1951 2 4 0 105 162 Frank A. Zazula 1952 3 6 0 131 224 Frank A. Zazula 1953 6 1 1 154 107 Frank A. Zazula 1954 4 5 0 200 182 Frank A. Zazula 1955 6 3 0 189 134 Marvin C. Helling 1966 5 4 0 120 84 Marvin C. Helling 1967 6 3 0 162 61 Marvin C. Helling 1968 8 1 0 199 110 Marvin C. Helling 1965 9 1 0 248 85 Marvin C. Helling 1965 9 1 0 248 85 Marvin C. Helling 1966 9 1 0 248 85 Marvin C. Helling 1967 9 1 0 248 85 Marvin C. Helling 1968 9 1 0 248 85 Marvin C.	1921	4	4	0	180	70	Paul J. Davis
1924 2 8 0 32 167 Paul J. Davis 1925 4 4 0 165 77 Paul J. Davis 1926 4 4 0 63 121 Ferdinand (Tod) Rockwell 1927 4 4 0 88 103 Ferdinand (Tod) Rockwell 1928 6 1 1 210 37 Charles A. (Jack) West 1929 9 1 0 194 40 Charles A. (Jack) West 1930 9 1 0 202 55 Charles A. (Jack) West 1931 8 1 2 278 60 Charles A. (Jack) West 1933 3 5 1 103 127 Charles A. (Jack) West 1934 7 1 0 88 10 Charles A. (Jack) West 1935 6 2 2 165 78 Charles A. (Jack) West 1936 9 2 0							
1925 4 4 0 165 77 Paul J. Davis 1926 4 4 0 63 121 Ferdinand (Tod) Rockwell 1927 4 4 0 88 103 Ferdinand (Tod) Rockwell 1928 6 1 1 210 37 Charles A. (Jack) West 1929 9 1 0 194 40 Charles A. (Jack) West 1930 9 1 0 202 55 Charles A. (Jack) West 1931 8 1 2 278 60 Charles A. (Jack) West 1932 7 1 0 153 26 Charles A. (Jack) West 1933 3 5 1 103 127 Charles A. (Jack) West 1934 7 1 0 88 10 Charles A. (Jack) West 1935 6 2 2 165 78 Charles A. (Jack) West 1936 9 2 <td< td=""><td></td><td></td><td></td><td></td><td></td><td></td><td></td></td<>							
1926 4 4 0 63 121 Ferdinand (Tod) Rockwell 1927 4 4 0 88 103 Ferdinand (Tod) Rockwell 1928 6 1 1 210 37 Charles A. (Jack) West 1929 9 1 0 194 40 Charles A. (Jack) West 1930 9 1 0 202 55 Charles A. (Jack) West 1931 8 1 2 278 60 Charles A. (Jack) West 1933 3 5 1 103 127 Charles A. (Jack) West 1934 7 1 0 88 10 Charles A. (Jack) West 1935 6 2 2 165 78 Charles A. (Jack) West 1935 6 2 2 165 78 Charles A. (Jack) West 1937 4 4 0 97 79 Charles A. (Jack) West 1938 6 2							
1927			-				
1929 9 1 0 194 40 Charles A. (Jack) West 1930 9 1 0 202 55 Charles A. (Jack) West 1931 8 1 2 278 60 Charles A. (Jack) West 1932 7 1 0 153 26 Charles A. (Jack) West 1934 7 1 0 88 10 Charles A. (Jack) West 1935 6 2 2 165 78 Charles A. (Jack) West 1936 9 2 0 184 69 Charles A. (Jack) West 1937 4 4 0 97 79 Charles A. (Jack) West 1938 6 2 0 151 86 Charles A. (Jack) West 1939 5 3 0 124 78 Charles A. (Jack) West 1940 5 4 0 102 110 Charles A. (Jack) West 1941 4 5		-					
1930 9 1 0 202 55 Charles A. (Jack) West 1931 8 1 2 278 60 Charles A. (Jack) West 1932 7 1 0 153 26 Charles A. (Jack) West 1933 3 5 1 103 127 Charles A. (Jack) West 1934 7 1 0 88 10 Charles A. (Jack) West 1935 6 2 2 165 78 Charles A. (Jack) West 1936 9 2 0 184 69 Charles A. (Jack) West 1937 4 4 0 97 79 Charles A. (Jack) West 1938 6 2 0 151 86 Charles A. (Jack) West 1938 6 2 0 151 86 Charles A. (Jack) West 1938 6 2 0 151 86 Charles A. (Jack) West 1938 5 3	1928	6	1	1	210	37	Charles A. (Jack) West
1931 8 1 2 278 60 Charles A. (Jack) West 1932 7 1 0 153 26 Charles A. (Jack) West 1934 7 1 0 88 10 Charles A. (Jack) West 1935 6 2 2 165 78 Charles A. (Jack) West 1936 9 2 0 184 69 Charles A. (Jack) West 1937 4 4 0 97 79 Charles A. (Jack) West 1938 6 2 0 151 86 Charles A. (Jack) West 1939 5 3 0 124 78 Charles A. (Jack) West 1940 5 4 0 102 110 Charles A. (Jack) West 1941 4 5 0 110 145 Charles A. (Jack) West 1942 3 3 0 53 92 Glenn L. (Red) Jarrett 1944 4 5		-					` ,
1932 7 1 0 153 26 Charles A. (Jack) West 1933 3 5 1 103 127 Charles A. (Jack) West 1934 7 1 0 88 10 Charles A. (Jack) West 1935 6 2 2 165 78 Charles A. (Jack) West 1936 9 2 0 184 69 Charles A. (Jack) West 1937 4 4 0 97 79 Charles A. (Jack) West 1938 6 2 0 151 86 Charles A. (Jack) West 1939 5 3 0 124 78 Charles A. (Jack) West 1940 5 4 0 102 110 Charles A. (Jack) West 1941 4 5 0 110 145 Charles A. (Jack) West 1942 3 3 0 53 92 Glenn L. (Red) Jarrett 1943 (Schedule Cancelled Due to World							
1933 3 5 1 103 127 Charles A. (Jack) West 1934 7 1 0 88 10 Charles A. (Jack) West 1935 6 2 2 165 78 Charles A. (Jack) West 1936 9 2 0 184 69 Charles A. (Jack) West 1937 4 4 0 97 79 Charles A. (Jack) West 1938 6 2 0 151 86 Charles A. (Jack) West 1939 5 3 0 124 78 Charles A. (Jack) West 1940 5 4 0 102 110 Charles A. (Jack) West 1941 4 5 0 110 145 Charles A. (Jack) West 1944 5 0 110 145 Charles A. (Jack) West 1944 6 5 0 130 137 110 Glenn L (Red) Jarrett 1944 1 2							, ,
1934 7 1 0 88 10 Charles A. (Jack) West 1935 6 2 2 165 78 Charles A. (Jack) West 1936 9 2 0 184 69 Charles A. (Jack) West 1937 4 4 0 97 79 Charles A. (Jack) West 1938 6 2 0 151 86 Charles A. (Jack) West 1939 5 3 0 124 78 Charles A. (Jack) West 1940 5 4 0 102 110 Charles A. (Jack) West 1941 4 5 0 110 145 Charles A. (Jack) West 1942 3 3 0 53 92 Glenn L. (Red) Jarrett 1943 (Schedule Cancelled Due to World War II) 1944 (Schedule Cancelled Due to World War II) 1944 1 2 0 43 59 Charles A. (Jack) West 1944 4 0							
1936 9 2 0 184 69 Charles A. (Jack) West 1937 4 4 0 97 79 Charles A. (Jack) West 1938 6 2 0 151 86 Charles A. (Jack) West 1939 5 3 0 124 78 Charles A. (Jack) West 1940 5 4 0 102 110 Charles A. (Jack) West 1941 4 5 0 110 145 Charles A. (Jack) West 1942 3 3 0 53 92 Glenn L. (Red) Jarrett 1943 (Schedule Cancelled Due to World War II) 1944 (Schedule Cancelled Due to World War II) 1944 (Schedule Cancelled Due to World War II) 1945 1 2 0 43 59 Charles A. (Jack) West 1946 5 3 0 137 110 Glenn L (Red) Jarrett 1947 4 4 0 128 126							
1937 4 4 0 97 79 Charles A. (Jack) West 1938 6 2 0 151 86 Charles A. (Jack) West 1939 5 3 0 124 78 Charles A. (Jack) West 1940 5 4 0 102 110 Charles A. (Jack) West 1941 4 5 0 110 145 Charles A. (Jack) West 1942 3 3 0 53 92 Glenn L. (Red) Jarrett 1943 (Schedule Cancelled Due to World War II) (Schedule Cancelled Due to World War II) 1944 (Schedule Cancelled Due to World War II) 1945 1 2 0 43 59 Charles A. (Jack) West 1946 5 3 0 137 110 Glenn L (Red) Jarrett 1947 4 4 0 128 126 Glenn L (Red) Jarrett 1948 3 7 0 123 179 Glenn L (Red) Jarrett	1935	6	2	2	165	78	Charles A. (Jack) West
1938 6 2 0 151 86 Charles A. (Jack) West 1939 5 3 0 124 78 Charles A. (Jack) West 1940 5 4 0 102 110 Charles A. (Jack) West 1941 4 5 0 110 145 Charles A. (Jack) West 1942 3 3 0 53 92 Glenn L. (Red) Jarrett 1943 (Schedule Cancelled Due to World War II) (Schedule Cancelled Due to World War II) 1944 (Schedule Cancelled Due to World War II) 1945 1 2 0 43 59 Charles A. (Jack) West 1946 5 3 0 137 110 Glenn L (Red) Jarrett 1947 4 4 0 128 126 Glenn L (Red) Jarrett 1948 3 7 0 123 179 Glenn L (Red) Jarrett 1948 3 7 0 123 179 Frank A. Zazula 19							
1939 5 3 0 124 78 Charles A. (Jack) West 1940 5 4 0 102 110 Charles A. (Jack) West 1941 4 5 0 110 145 Charles A. (Jack) West 1942 3 3 0 53 92 Glenn L. (Red) Jarrett 1943 (Schedule Cancelled Due to World War II) (Schedule Cancelled Due to World War II) 1944 (Schedule Cancelled Due to World War II) 1945 1 2 0 43 59 Charles A. (Jack) West 1946 5 3 0 137 110 Glenn L (Red) Jarrett 1947 4 4 0 128 126 Glenn L (Red) Jarrett 1948 3 7 0 123 179 Glenn L (Red) Jarrett 1948 3 7 0 123 179 Glenn L (Red) Jarrett 1948 3 7 0 123 179 Frank A. Zazula		-	4				
1940 5 4 0 102 110 Charles A. (Jack) West 1941 4 5 0 110 145 Charles A. (Jack) West 1942 3 3 0 53 92 Glenn L. (Red) Jarrett 1943 (Schedule Cancelled Due to World War II) 1944 (Schedule Cancelled Due to World War II) 1945 1 2 0 43 59 Charles A. (Jack) West 1946 5 3 0 137 110 Glenn L (Red) Jarrett 1947 4 4 0 128 126 Glenn L (Red) Jarrett 1948 3 7 0 123 179 Glenn L (Red) Jarrett 1948 3 7 0 123 179 Glenn L (Red) Jarrett 1949 4 3 1 72 121 Richard Miller 1950 5 2 2 2222 170 Frank A. Zazula 1951 2<			2				
1941 4 5 0 110 145 Charles A. (Jack) West 1942 3 3 0 53 92 Glenn L. (Red) Jarrett 1943 (Schedule Cancelled Due to World War II) 1944 (Schedule Cancelled Due to World War II) 1945 1 2 0 43 59 Charles A. (Jack) West 1946 5 3 0 137 110 Glenn L (Red) Jarrett 1947 4 4 0 128 126 Glenn L (Red) Jarrett 1948 3 7 0 123 179 Glenn L (Red) Jarrett 1948 3 7 0 123 179 Glenn L (Red) Jarrett 1948 3 7 0 123 179 Glenn L (Red) Jarrett 1949 4 3 1 72 121 Richard Miller 1950 5 2 2 2222 170 Frank A. Zazula 1951 2 </td <td></td> <td></td> <td></td> <td></td> <td></td> <td></td> <td></td>							
(Schedule Cancelled Due to World War II) 1944 (Schedule Cancelled Due to World War II) 1945 1 2 0 43 59 Charles A. (Jack) West 1946 5 3 0 137 110 Glenn L (Red) Jarrett 1947 4 4 0 128 126 Glenn L (Red) Jarrett 1948 3 7 0 123 179 Glenn L (Red) Jarrett 1949 4 3 1 72 121 Richard Miller 1950 5 2 2 222 170 Frank A. Zazula 1951 2 4 0 105 162 Frank A. Zazula 1952 3 6 0 131 224 Frank A. Zazula 1953 6 1 1 154 107 Frank A. Zazula 1954 4 5 0 200 182 Frank A. Zazula 1955 6 3 0 183 </td <td></td> <td></td> <td></td> <td></td> <td></td> <td></td> <td></td>							
1944 (Schedule Cancelled Due to World War II) 1945 1 2 0 43 59 Charles A. (Jack) West 1946 5 3 0 137 110 Glenn L (Red) Jarrett 1947 4 4 0 128 126 Glenn L (Red) Jarrett 1948 3 7 0 123 179 Glenn L (Red) Jarrett 1949 4 3 1 72 121 Richard Miller 1950 5 2 2 222 170 Frank A. Zazula 1951 2 4 0 105 162 Frank A. Zazula 1952 3 6 0 131 224 Frank A. Zazula 1953 6 1 1 154 107 Frank A. Zazula 1954 4 5 0 200 182 Frank A. Zazula 1955 6 3 0 183 86 Frank A. Zazula <td>1942</td> <td>3</td> <td>3</td> <td>0</td> <td>53</td> <td>92</td> <td>Glenn L. (Red) Jarrett</td>	1942	3	3	0	53	92	Glenn L. (Red) Jarrett
1945 1 2 0 43 59 Charles A. (Jack) West 1946 5 3 0 137 110 Glenn L (Red) Jarrett 1947 4 4 0 128 126 Glenn L (Red) Jarrett 1948 3 7 0 123 179 Glenn L (Red) Jarrett 1949 4 3 1 72 121 Richard Miller 1950 5 2 2 222 170 Frank A. Zazula 1951 2 4 0 105 162 Frank A. Zazula 1952 3 6 0 131 224 Frank A. Zazula 1953 6 1 1 154 107 Frank A. Zazula 1954 4 5 0 200 182 Frank A. Zazula 1955 6 3 0 183 86 Frank A. Zazula 1957 3 4 1 159							•
1946 5 3 0 137 110 Glenn L (Red) Jarrett 1947 4 4 0 128 126 Glenn L (Red) Jarrett 1948 3 7 0 123 179 Glenn L (Red) Jarrett 1949 4 3 1 72 121 Richard Miller 1950 5 2 2 222 170 Frank A. Zazula 1951 2 4 0 105 162 Frank A. Zazula 1952 3 6 0 131 224 Frank A. Zazula 1953 6 1 1 154 107 Frank A. Zazula 1954 4 5 0 200 182 Frank A. Zazula 1955 6 3 0 183 86 Frank A. Zazula 1956 2 6 0 110 158 Frank A. Zazula 1957 3 4 1 159 198 </td <td></td> <td>1</td> <td></td> <td></td> <td></td> <td></td> <td>,</td>		1					,
1947 4 4 0 128 126 Glenn L (Red) Jarrett 1948 3 7 0 123 179 Glenn L (Red) Jarrett 1949 4 3 1 72 121 Richard Miller 1950 5 2 2 222 170 Frank A. Zazula 1951 2 4 0 105 162 Frank A. Zazula 1952 3 6 0 131 224 Frank A. Zazula 1953 6 1 1 154 107 Frank A. Zazula 1954 4 5 0 200 182 Frank A. Zazula 1955 6 3 0 183 86 Frank A. Zazula 1955 6 3 0 183 86 Frank A. Zazula 1956 2 6 0 110 158 Frank A. Zazula 1957 3 4 1 159 198							
1948 3 7 0 123 179 Glenn L (Red) Jarrett 1949 4 3 1 72 121 Richard Miller 1950 5 2 2 222 170 Frank A. Zazula 1951 2 4 0 105 162 Frank A. Zazula 1952 3 6 0 131 224 Frank A. Zazula 1953 6 1 1 154 107 Frank A. Zazula 1954 4 5 0 200 182 Frank A. Zazula 1955 6 3 0 183 86 Frank A. Zazula 1956 2 6 0 110 158 Frank A. Zazula 1957 3 4 1 159 198 Marvin C. Helling 1958 5 3 0 157 85 Marvin C. Helling 1959 2 5 1 112 166							
1950 5 2 2 222 170 Frank A. Zazula 1951 2 4 0 105 162 Frank A. Zazula 1952 3 6 0 131 224 Frank A. Zazula 1953 6 1 1 154 107 Frank A. Zazula 1954 4 5 0 200 182 Frank A. Zazula 1955 6 3 0 183 86 Frank A. Zazula 1956 2 6 0 110 158 Frank A. Zazula 1957 3 4 1 159 198 Marvin C. Helling 1958 5 3 0 157 85 Marvin C. Helling 1959 2 5 1 112 166 Marvin C. Helling 1960 4 3 1 145 112 Marvin C. Helling 1961 6 3 0 189 134							
1951 2 4 0 105 162 Frank A. Zazula 1952 3 6 0 131 224 Frank A. Zazula 1953 6 1 1 154 107 Frank A. Zazula 1954 4 5 0 200 182 Frank A. Zazula 1955 6 3 0 183 86 Frank A. Zazula 1956 2 6 0 110 158 Frank A. Zazula 1957 3 4 1 159 198 Marvin C. Helling 1958 5 3 0 157 85 Marvin C. Helling 1959 2 5 1 112 166 Marvin C. Helling 1960 4 3 1 145 112 Marvin C. Helling 1961 6 3 0 189 134 Marvin C. Helling 1962 5 4 0 120 84	1949	4	3	1	72	121	Richard Miller
1952 3 6 0 131 224 Frank A. Zazula 1953 6 1 1 154 107 Frank A. Zazula 1954 4 5 0 200 182 Frank A. Zazula 1955 6 3 0 183 86 Frank A. Zazula 1956 2 6 0 110 158 Frank A. Zazula 1957 3 4 1 159 198 Marvin C. Helling 1958 5 3 0 157 85 Marvin C. Helling 1959 2 5 1 112 166 Marvin C. Helling 1960 4 3 1 145 112 Marvin C. Helling 1961 6 3 0 189 134 Marvin C. Helling 1962 5 4 0 120 84 Marvin C. Helling 1963 6 3 0 162 61							
1953 6 1 1 154 107 Frank A. Zazula 1954 4 5 0 200 182 Frank A. Zazula 1955 6 3 0 183 86 Frank A. Zazula 1956 2 6 0 110 158 Frank A. Zazula 1957 3 4 1 159 198 Marvin C. Helling 1958 5 3 0 157 85 Marvin C. Helling 1959 2 5 1 112 166 Marvin C. Helling 1960 4 3 1 145 112 Marvin C. Helling 1961 6 3 0 189 134 Marvin C. Helling 1962 5 4 0 120 84 Marvin C. Helling 1963 6 3 0 162 61 Marvin C. Helling 1964 8 1 0 199 110							
1954 4 5 0 200 182 Frank A. Zazula 1955 6 3 0 183 86 Frank A. Zazula 1956 2 6 0 110 158 Frank A. Zazula 1957 3 4 1 159 198 Marvin C. Helling 1958 5 3 0 157 85 Marvin C. Helling 1959 2 5 1 112 166 Marvin C. Helling 1960 4 3 1 145 112 Marvin C. Helling 1961 6 3 0 189 134 Marvin C. Helling 1962 5 4 0 120 84 Marvin C. Helling 1963 6 3 0 162 61 Marvin C. Helling 1964 8 1 0 199 110 Marvin C. Helling 1965 9 1 0 248 85							
1955 6 3 0 183 86 Frank A. Zazula 1956 2 6 0 110 158 Frank A. Zazula 1957 3 4 1 159 198 Marvin C. Helling 1958 5 3 0 157 85 Marvin C. Helling 1959 2 5 1 112 166 Marvin C. Helling 1960 4 3 1 145 112 Marvin C. Helling 1961 6 3 0 189 134 Marvin C. Helling 1962 5 4 0 120 84 Marvin C. Helling 1963 6 3 0 162 61 Marvin C. Helling 1964 8 1 0 199 110 Marvin C. Helling 1965 9 1 0 248 85 Marvin C. Helling							
1956 2 6 0 110 158 Frank A. Zazula 1957 3 4 1 159 198 Marvin C. Helling 1958 5 3 0 157 85 Marvin C. Helling 1959 2 5 1 112 166 Marvin C. Helling 1960 4 3 1 145 112 Marvin C. Helling 1961 6 3 0 189 134 Marvin C. Helling 1962 5 4 0 120 84 Marvin C. Helling 1963 6 3 0 162 61 Marvin C. Helling 1964 8 1 0 199 110 Marvin C. Helling 1965 9 1 0 248 85 Marvin C. Helling							
1958 5 3 0 157 85 Marvin C. Helling 1959 2 5 1 112 166 Marvin C. Helling 1960 4 3 1 145 112 Marvin C. Helling 1961 6 3 0 189 134 Marvin C. Helling 1962 5 4 0 120 84 Marvin C. Helling 1963 6 3 0 162 61 Marvin C. Helling 1964 8 1 0 199 110 Marvin C. Helling 1965 9 1 0 248 85 Marvin C. Helling		2	6	0			Frank A. Zazula
1959 2 5 1 112 166 Marvin C. Helling 1960 4 3 1 145 112 Marvin C. Helling 1961 6 3 0 189 134 Marvin C. Helling 1962 5 4 0 120 84 Marvin C. Helling 1963 6 3 0 162 61 Marvin C. Helling 1964 8 1 0 199 110 Marvin C. Helling 1965 9 1 0 248 85 Marvin C. Helling	1957				159	198	9
1960 4 3 1 145 112 Marvin C. Helling 1961 6 3 0 189 134 Marvin C. Helling 1962 5 4 0 120 84 Marvin C. Helling 1963 6 3 0 162 61 Marvin C. Helling 1964 8 1 0 199 110 Marvin C. Helling 1965 9 1 0 248 85 Marvin C. Helling							
1961 6 3 0 189 134 Marvin C. Helling 1962 5 4 0 120 84 Marvin C. Helling 1963 6 3 0 162 61 Marvin C. Helling 1964 8 1 0 199 110 Marvin C. Helling 1965 9 1 0 248 85 Marvin C. Helling							
1962 5 4 0 120 84 Marvin C. Helling 1963 6 3 0 162 61 Marvin C. Helling 1964 8 1 0 199 110 Marvin C. Helling 1965 9 1 0 248 85 Marvin C. Helling							3
1963 6 3 0 162 61 Marvin C. Helling 1964 8 1 0 199 110 Marvin C. Helling 1965 9 1 0 248 85 Marvin C. Helling							9
1964 8 1 0 199 110 Marvin C. Helling 1965 9 1 0 248 85 Marvin C. Helling							
					199		Marvin C. Helling
1966 8 2 0 338 154 Marvin C. Helling							
	1966	8	2	0	338	154	Marvin C. Helling

YEAR	W	L	Т	PF	PA	COACH
1967	4	6	0	123	164	Marvin C. Helling
1968	3	5	0	148	179	Jerroll (Jerry) Olson
1969	4	5	0	205	254	Jerroll (Jerry) Olson
1970	5	3	1	202	138	Jerroll (Jerry) Olson
1971	6	3	1	245	142	Jerroll (Jerry) Olson
1972	10	1	0	423	161	Jerroll (Jerry) Olson
1973	6	4	0	291	218	Jerroll (Jerry) Olson
1974	6	4	0	295	296	Jerroll (Jerry) Olson
1975	9	1	0	320	197	Jerroll (Jerry) Olson
1976	1	7	1	117	233	Jerroll (Jerry) Olson
1977	4	6	1	165	195	Jerroll (Jerry) Olson
1978	5	5	0	245	201	Gene Murphy
1979	10	2	0	261	142	Gene Murphy
1980	6	4	0	263	164	Pat Behrns
1981	6	4	0	181	147	Pat Behrns
1982	7	3	0	213	131	Pat Behrns
1983	6	5	0	275	180	Pat Behrns
1984	8	3	0	299	111	Pat Behrns
1985	3	8	0	182	315	Pat Behrns
1986	2	9	0	233	396	Roger Thomas
1987	6	4	0	243	209	Roger Thomas
1988	7	4	0	292	228	Roger Thomas
1989	3	7	1	204	262	Roger Thomas
1990	7	3	0	276	215	Roger Thomas
1991	7	2	0	228	131	Roger Thomas
1992	6	4	1	274	165	Roger Thomas
1993	10	3	0	313	180	Roger Thomas
1994	10	3	0	302	166	Roger Thomas
1995	9	2	0	308	166	Roger Thomas
1996	7	3	0	262	150	Roger Thomas
1997	8	2	0	277	185	Roger Thomas
1998	8	3	0	308	201	Roger Thomas
1999	9	2	0	272	131	Dale Lennon
2000	8	3	0	404	146	Dale Lennon
2001	14	1	0	475	183	Dale Lennon
2002	5	6	0	295	211	Dale Lennon
2003	12	2	0	428	268	Dale Lennon
2004	11	3	0	384	171	Dale Lennon
2005	10	3	0	450	172	Dale Lennon
2006	11	2	0	411	244	Dale Lennon
2007	10	2	0	465	220	Dale Lennon
*2008	6	4	0	321	263	Chris Mussman
2009	6	5	0	250	307	Chris Mussman
2010	3	8	0	244	275	Chris Mussman
2011	8	3	0	286	224	Chris Mussman
2012	5	6	0	369	380	Chris Mussman
2013	3	8	0	262	371	Chris Mussman
2014	5	7	0	191	314	Bubba Schweigert
2014	7	4	0	309	283	Bubba Schweigert
2015	9	3	0	355	264	Bubba Schweigert
2010	3	8	0	277	381	Bubba Schweigert
2017	6	5	0	293	249	Bubba Schweigert
Totals	648	420	30	23,382	17,231	babba scriweigert
.0.013	040	720	20	23,302	.,,231	

(26 Coaches/124 Seasons)

*Division I era begins

With its 2016 Big Sky Championship, the North Dakota football program has now won 26 conference championships since its inception in 1894.

Division II

North Central Conference: 1928, 1929, 1930, 1931, 1934, 1936, 1937, 1939, 1958, 1964, 1966, 1971, 1972, 1974, 1975, 1979, 1993, 1994, 1995, 1999, 2001, 2002, 2005, 2006.

<u>Division I</u>

Great West Conference: 2011 **Big Sky Conference:** 2016



	_		44/0/0004	14/	27.44(1)	44/5/4005		0.07(4)
ARIZONA STAT	E		11/3/2001	W	37-14 (H)	11/5/1927	L	0-27 (A)
UND trails 0-1	0.0		11/9/2002	L	31-38 (A)	10/6/1928	Т	0-0 (H)
Home: 0-1, Awa	iy: 0-0	12.20 (11)	9/27/2003	W	13-3 (H)	CENTRAL ARK	ANGAG	
11/23/1940	L	12-30 (H)	9/25/2004 9/24/2005	W W	13-7 (A) 52-3 (H)	CENTRAL ARK UND leads 1-0	ANSAS	
ARKANSAS STA	\TE		9/30/2006	W	24-21 OT (A)	Home: 0-0, Aw	av: 1-0	
UND trails 0-1	AIE.		9/29/2007	W	37-0 (H)	11/28/2009	W W	17-16 (A)
Home: 0-0, Awa	v: 0-1		J12J12001	vv	37 0 (11)	11/20/2009	**	17 10 (A)
11/7/1970	. , L	18-23 (A)	BELOIT COLLE	GE		CENTRAL WAS	HINGTON	
, . ,	_	.0 20 ()	UND trails 0-2			UND leads 6-1		
ARMY			Home: 0-1, Aw	ay: 0-1, Neut	ral: 0-0	Home: 3-1, Aw	ay: 3-0	
UND trails 0-1			10/20/1951	L	7-27 (H)	9/2/2000	W	52-7 (H)
Home: 0-0, Awa	ry: 0-1		11/15/1952	L	0-20 (A)	9/1/2001	W	17-14 (A)
11/1/1930	L	6-33 (A)				9/7/2002	L	7-43 (H)
			BEMIDJI STAT			9/11/2004	W	34-0 (H)
AUGUSTANA (S			UND leads 11-			8/27/2005	W	44-20 (A)
UND leads 45-1			Home: 6-0, Aw	•	40 = (4)	9/1/2006	W	28-14 (A)
Home: 27-4-1, /	•	0.10(4)	11/6/1942	W	13-7 (A)	9/15/2007	W	35-28 (H)
10/30/1942	L W	0-19 (A)	9/13/1946	W	25-0 (A)	CREICHTON		
10/4/1946 10/4/1947	W	20-6 (H) 13-7 (A)	10/6/1950 9/20/1952	W W	26-6 (H) 31-0 (A)	CREIGHTON UND trails 2-3		
11/6/1948	L	13-14 (A)	9/19/1953	W	21-13 (A)	Home: 1-1, Aw	av: 1-2	
10/8/1949	W	21-0 (H)	9/18/1954	W	27-13 (A) 27-12 (H)	11/10/1917	W	12-7 (A)
11/4/1950	W	27-7 (A)	9/14/1957	W	34-19 (H)	11/8/1924	L	0-34 (A)
11/1/1952	W	33-21 (A)	9/13/1958	Ĺ	6-13 (A)	11/14/1925	Ĺ	7-20 (A)
9/26/1953	W	35-0 (H)	9/19/1964	W	10-0 (A)	10/8/1927	Ĺ	0-7 (H)
9/25/1954	W	39-0 (A)	9/11/1965	W	20-6 (H)	11/16/1929	W	54-0 (H)
9/24/1955	W	32-19 (H)	9/10/1994	W	42-6 (H)			
11/3/1956	L	14-26 (A)	9/9/1995	W	63-0 (H)	CROOKSTON F	l.S.	
9/21/1957	W	21-6 (H)				UND leads 1-0		
11/1/1958	L	10-23 (A)	BLACK HILLS	STATE		Home: 0-0, Aw	ay: 1-0	
9/19/1959	T	22-22 (H)	UND leads 1-0			9/23/1905	W	16-0 (A)
10/29/1960	L	18-28 (A)	Home: 1-0, Aw	•	50 40 (II)			
11/11/1961	L L	13-22 (H)	9/24/2011	W	53-19 (H)	DAKOTA WESL UND leads 3-1-		
9/29/1962 9/21/1963	W	0-7 (A) 7-6 (H)	BOWLING GRE	EN		Home: 2-1-1, A		
11/7/1964	W	48-0 (A)	UND trails 0-1	EN		11/30/1899	Way. 1-0	41-0 (H)
9/18/1965	W	22-13 (H)	Home: 0-0, Aw	av• 0-1		11/28/1901	L	9-27 (H)
11/5/1966	W	30-20 (A)	9/10/2016	L L	26-27 (A)	10/27/1902	T	0-0 (H)
11/4/1967	W	35-7 (H)	7, 10, 2010	_	(- 1)	11/9/1908	W	6-4 (A)
10/26/1968	W	39-20 (A)	BRADLEY			9/29/1926	W	7-0 (H)
10/25/1969	W	33-13 (H)	UND trails 0-4					
10/3/1970	W	18-7 (A)	Home: 0-2, Aw	ay: 0-2		DAVIS & ELKIN	IS	
10/2/1971	W	26-10 (H)	11/16/1940	L	6-32 (H)	UND leads 1-0		
9/30/1972	W	28-16 (A)	11/1/1941	L	7-19 (H)	Home: 1-0, Aw	•	
9/29/1973	W	38-34 (H)	11/9/1946	L	7-14 (A)	10/3/1930	W	16-0 (H)
11/9/1974	W	37-36 (A)	10/25/1947	L	15-39 (A)	DAVTON		
9/20/1975	W	36-34 (H)	CALBOLY			DAYTON UND trails 0-1		
11/6/1976 11/5/1977	W W	14-10 (A) 24-13 (H)	CAL POLY UND leads 4-3			Home: 0-0, Aw	av: 0-1	
10/14/1978	L	14-42 (H)	Home: 2-3, Aw		ral: 1-0	11/13/1941	L	0-40 (A)
10/6/1979	W	30-24 (A)	12/9/1972	W	38-21 (N)	, ,	_	5 15 (14)
9/27/1980	W	34-7 (H)	10/21/2009	W	31-17 (H)	DELAWARE		
9/19/1981	W	34-16 (A)	10/23/2010	L	21-22 (H)	UND trails 0-1		
10/30/1982	W	49-7 (H)	10/22/2011	L	19-23 (H)	Home: 0-0, Aw	ay: 0-1	
9/17/1983	L	24-26 (A)	9/29/2012	L	17-35 (H)	9/25/1976	L	17-59 (A)
9/15/1984	W	35-10 (H)	11/21/2015	W	45-21 (A)			
10/12/1985	W	41-18 (H)	10/1/2016	W	31-24 (H)	DELTA STATE		
10/11/1986	L	10-19 (A)	64 DI ETON 66			UND leads 1-0		
9/19/1987	W	49-3 (H)	CARLETON CO			Home: 1-0, Aw	•	
9/17/1988 10/7/1989	L L	9-35 (A) 39-49 (A)	UND trails 3-8- Home: 1-5-1, A			8/28/2004	W	28-19 (H)
10/6/1990	W	35-49 (A) 35-27 (H)	11/15/1897	L	0-20 (H)	DEPAUL		
10/12/1991	W	20-15 (H)	10/29/1900	W	6-0 (A)	UND leads 3-2		
10/10/1992	Ĺ	20-24 (H)	10/20/1902	Ľ	0-11 (H)	Home: 2-1, Awa		
10/16/1993	L	7-20 (A)	10/19/1907	L	0-33 (H)	10/2/1931	W	41-7 (H)
10/15/1994	W	21-7 (H)	10/18/1908	W	8-0 (H)	11/19/1932	W	13-6 (A)
9/23/1995	W	39-29 (A)	11/1/1909	T	3-3 (A)	11/7/1936	L	6-19 (A)
9/28/1996	W	27-14 (H)	10/15/1910	L	5-6 (H)	10/15/1937	L	0-6 (H)
11/7/1997	W	42-14 (H)	10/15/1911	L	0-9 (A)	10/14/1938	W	32-12 (H)
11/7/1998	W	35-18 (A)	10/20/1912	L	0-35 (H)			
10/30/1999	W	27-0 (A)	10/18/1913	L W/	0-61 (A)			
10/28/2000	L	23-35 (H)	11/17/1923	W	10-3 (A)			



DES MOINES								
			FRESNO STATI			HASKELL INSTIT	UTE	
UND leads 1-0			UND trails 0-1			UND trails 0-1		
Home: 1-0, Awa	•	4.0	Home: 0-0, Aw	•	(.)	Home: 0-1, Away		4.0
11/6/1926	W	33-0 (H)	9/17/2011	L	22-27 (A)	10/4/1929	L	6-13 (H)
DETROIT			G.F. AMERICA	NIEGION		HENLEY ATHLET	וכ	
UND trails 1-2			UND leads 2-0	N LEGION		UND leads 1-0	ic	
Home: 0-0, Awa	w· 1_2		Home: 2-0, Aw	av· 0-0		Home: 1-0, Away	• 0-0	
11/21/1936	W	14-13 (A)	9/30/1922	W	30-6 (H)	10/30/1899	W	18-0 (H)
11/13/1937	L	0-40 (A)	9/20/1924	W	6-0 (H)	10/30/1077	**	10 0 (11)
11/5/1938	Ĺ	7-38 (A)	3/20/1321	**	0 0 (11)	HOWARD COLLE	GF	
11/3/1730	_	7 30 (7)	GEORGE WASI	HINGTON		UND leads 1-0		
DIXIE REBELS			UND trails 1-2-			Home: 1-0, Away	: 0-0	
UND leads 1-0			Home: 0-1, Aw			10/15/1932	W	39-7 (H)
Home: 0-0, Awa	v: 1-0		11/26/1931	T	6-6 (A)	10, 10, 1702	••	35 7 (1.1)
11/15/1933	W	13-12 (A)	10/6/1933	Ĺ	6-27 (H)	HUMBOLDT STA	TE	
,,	••	13 12 (11)	11/23/1934	W	7-0 (A)	UND leads 1-0		
DRAKE			11/28/1935	Ľ	0-13 (A)	Home: 1-0, Away	: 0-0	
UND leads 2-0			, 20,	-	0 .5 ()	8/23/2007	W	59-0 (H)
Home: 2-0, Awa	v: 0-0		GRAND FORKS	CITY		0/23/2007	**	35 0 (11)
9/1/2011	W	16-0 (H)	UND leads 2-0			IDAHO		
9/12/2015	W	21-18 (H)	Home: 2-0, Aw	av: 0-0		UND trails 0-4		
3/12/2013	**	21 10 (11)	10/22/1894	W	54-6 (H)	Home: 0-0, Away	· 0-4	
DUQUESNE			11/8/1894	W	18-4 (H)	11/13/1954	 L	0-45 (A)
Series tied 1-1			11/0/1054	**	10 4 (11)	9/2/2010	Ĺ	0-45 (A)
Home: 0-0, Awa	v• 1-1		GRAND FORKS	SHIGH		9/10/2011	Ĺ	14-44 (A)
11/7/1930	W	14-6 (A)	UND leads 10-			11/3/2018	Ĺ	31-27 (L)
11/21/1931	Ľ	7-13 (A)	Home: 10-0-1,			11/3/2010	-	31 27 (L)
11/21/1931	-	7 13 (7)	9/24/1904	W	24-0 (H)	IDAHO STATE		
EAST STROUDS	SRURG		10/3/1904	W	22-0 (H)	UND leads 5-2		
UND leads 1-0	DONG		9/27/1905	W	28-0 (H)	Home: 1-2, Away	• 4-0	
Home: 1-0, Awa	v· 0-0		10/6/1906	W	29-0 (H)	11/6/1965	W	27-0 (A)
9/14/1985	W	38-7 (H)	10/5/1907	W	19-0 (H)	9/24/1966	W	41-0 (H)
J/ 1-1/ 1505	**	30 7 (11)	10/3/1908	W	33-0 (H)	9/18/2008	W	38-35 (A)
EASTERN MON	ΤΔΝΔ		10/3/1909	W	18-0 (H)	10/5/2013	W	28-25 (A)
UND leads 1-0	IAIIA		10/1/1910	W	16-0 (H)	10/10/2015	L	37-31 (H)
Home: 0-0, Awa	w· 1-0		9/30/1911	T	5-5 (H)	10/22/2016	W	28-21 (A)
09/16/1978	W	55-0 (A)	9/27/1913	W	6-0 (H)	9/22/2018	L	25-21 (H)
05/10/15/0	VV	33 0 (A)	9/26/1914	W	20-7 (H)	3/22/2010	_	23 21 (11)
EASTERN WASH	HINGTON		J/20/1714	VV	20 7 (11)	ILLINOIS STATE		
UND trails 0-4	midion		GRAND VALLE	V STATE		UND leads 1-0		
Home: 0-2, Awa	w: 0-2		UND trails 2-4	IJINIL		Home: 1-0, Away	• 0-0	
10/6/2012	L	17-55 (A)		ay: 0-3, Neutral: 1-1		9/29/1979	. U-U	20-0 (H)
10/12/2013	Ĺ	14-35 (H)	12/8/2001	W	17-14 (N)	3/23/13/3	**	20 0 (11)
11/1/2014	Ĺ	3-54 (A)	12/13/2003	Ľ	3-10 (N)	INDIANA (PA.)		
11/11/2017	ī	21-14 (H)	11/27/2004	W	19-15 (H)	UND trails 0-2		
11/11/2017	_	21 17 (11)	11/19/2005	L	3-17 (A)	Home: 0-0, Away	· 0-2	
FARGO COLLEG	i.e		12/2/2006	Ĺ	20-30 (A)	9/12/1992		
			12/2/2000	_				13-31 (Δ)
UNI) leads 9-1-			11/24/2007	1			L	13-31 (A) 6-21 (A)
UND leads 9-1-1			11/24/2007	L	14-21 (A)	12/4/1993	L	13-31 (A) 6-21 (A)
Home: 5-1, Awa	ıy: 4-0-1	5-6 (H)				12/4/1993		
Home: 5-1, Awa 10/16/1901	n y: 4-0-1 L	5-6 (H) 6-6 (A)	GUSTAVUS AD			12/4/1993 IOWA		
Home: 5-1, Awa 10/16/1901 11/1/1902	n y: 4-0-1 L T	6-6 (A)	GUSTAVUS AD UND leads 1-0	OOLPHUS		12/4/1993 IOWA UND trails 0-1	L	
Home: 5-1, Awa 10/16/1901 11/1/1902 10/12/1903	r y: 4-0-1 L T W	6-6 (A) 41-0 (H)	GUSTAVUS AD UND leads 1-0 Home: 1-0, Aw	OOLPHUS ay: 0-0	14-21 (A)	12/4/1993 IOWA UND trails 0-1 Home: 0-0, Away	L : 0-1	6-21 (A)
Home: 5-1, Awa 10/16/1901 11/1/1902 10/12/1903 11/11/1903	n y: 4-0-1 L T W W	6-6 (A) 41-0 (H) 50-0 (A)	GUSTAVUS AD UND leads 1-0	OOLPHUS		12/4/1993 IOWA UND trails 0-1	L	
Home: 5-1, Awa 10/16/1901 11/1/1902 10/12/1903 11/11/1903 10/26/1904	u y: 4-0-1 L T W W W	6-6 (A) 41-0 (H) 50-0 (A) 86-0 (H)	GUSTAVUS AD UND leads 1-0 Home: 1-0, Aw 9/18/1931	OOLPHUS ay: 0-0	14-21 (A)	12/4/1993 IOWA UND trails 0-1 Home: 0-0, Away 10/9/1926	L : 0-1 L	6-21 (A)
Home: 5-1, Awa 10/16/1901 11/1/1902 10/12/1903 11/11/1903 10/26/1904 10/16/1915	L T W W W W W	6-6 (A) 41-0 (H) 50-0 (A) 86-0 (H) 28-0 (H)	GUSTAVUS AD UND leads 1-0 Home: 1-0, Aw 9/18/1931 HAMLINE	OOLPHUS ay: 0-0 W	14-21 (A)	12/4/1993 IOWA UND trails 0-1 Home: 0-0, Away 10/9/1926 JAMESTOWN CO	L : 0-1 L	6-21 (A)
Home: 5-1, Awa 10/16/1901 11/1/1902 10/12/1903 11/11/1903 10/26/1904 10/16/1915 9/30/1916	xy: 4-0-1 L T W W W W W	6-6 (A) 41-0 (H) 50-0 (A) 86-0 (H) 28-0 (H) 49-0 (A)	GUSTAVUS AD UND leads 1-0 Home: 1-0, Aw 9/18/1931 HAMLINE UND leads 7-6	oOLPHUS ay: 0-0 W	14-21 (A)	12/4/1993 IOWA UND trails 0-1 Home: 0-0, Away 10/9/1926 JAMESTOWN CO UND leads 5-0	L: 0-1 L D LLEGE	6-21 (A)
Home: 5-1, Awa 10/16/1901 11/1/1902 10/12/1903 11/11/1903 10/26/1904 10/16/1915 9/30/1916 10/20/1917	xy: 4-0-1 L T W W W W W W	6-6 (A) 41-0 (H) 50-0 (A) 86-0 (H) 28-0 (H) 49-0 (A) 39-0 (H)	GUSTAVUS AD UND leads 1-0 Home: 1-0, Aw 9/18/1931 HAMLINE UND leads 7-6 Home: 6-2-1, A	oOLPHUS ay: 0-0 W -1 way: 1-4	14-21 (A) 46-0 (H)	12/4/1993 IOWA UND trails 0-1 Home: 0-0, Away 10/9/1926 JAMESTOWN CO UND leads 5-0 Home: 5-0, Away	L: 0-1 L: 0-LLEGE :: 0-0	6-21 (A)
Home: 5-1, Awa 10/16/1901 11/1/1902 10/12/1903 11/11/1903 10/26/1904 10/16/1915 9/30/1916 10/20/1917 10/25/1919	xy: 4-0-1 L T W W W W W W	6-6 (A) 41-0 (H) 50-0 (A) 86-0 (H) 28-0 (H) 49-0 (A) 39-0 (H) 7-6 (A)	GUSTAVUS AD UND leads 1-0 Home: 1-0, Aw 9/18/1931 HAMLINE UND leads 7-6- Home: 6-2-1, A 11/5/1900	oOLPHUS ay: 0-0 W -1 way: 1-4 T	14-21 (A) 46-0 (H)	12/4/1993 IOWA UND trails 0-1 Home: 0-0, Away 10/9/1926 JAMESTOWN CO UND leads 5-0 Home: 5-0, Away 10/17/1914	L: 0-1 L: 0-LLEGE :: 0-0 W	6-21 (A) 7-40 (A) 77-0 (H)
Home: 5-1, Awa 10/16/1901 11/1/1902 10/12/1903 11/11/1903 10/26/1904 10/16/1915 9/30/1916 10/20/1917 10/25/1919 10/4/1920	xy: 4-0-1 L T W W W W W W W W	6-6 (A) 41-0 (H) 50-0 (A) 86-0 (H) 28-0 (H) 49-0 (A) 39-0 (H) 7-6 (A) 55-0 (H)	GUSTAVUS AD UND leads 1-0, Aw 9/18/1931 HAMLINE UND leads 7-6- Home: 6-2-1, A 11/5/1900 10/14/1901	OOLPHUS ay: 0-0 W -1 way: 1-4 T W	14-21 (A) 46-0 (H) 0-0 (H) 6-0 (H)	12/4/1993 IOWA UND trails 0-1 Home: 0-0, Away 10/9/1926 JAMESTOWN CO UND leads 5-0 Home: 5-0, Away 10/17/1914 10/8/1921	L: 0-1 L: 0-1 ULLEGE :: 0-0 W W	6-21 (A) 7-40 (A) 77-0 (H) 64-0 (H)
Home: 5-1, Awa 10/16/1901 11/1/1902 10/12/1903 11/11/1903 10/26/1904 10/16/1915 9/30/1916 10/20/1917 10/25/1919	xy: 4-0-1 L T W W W W W W	6-6 (A) 41-0 (H) 50-0 (A) 86-0 (H) 28-0 (H) 49-0 (A) 39-0 (H) 7-6 (A)	GUSTAVUS AD UND leads 1-0, Aw 9/18/1931 HAMLINE UND leads 7-6- Home: 6-2-1, A 11/5/1900 10/14/1901 10/13/1902	OOLPHUS ay: 0-0 W -1 way: 1-4 T W W	14-21 (A) 46-0 (H) 0-0 (H) 6-0 (H) 6-0 (H)	12/4/1993 IOWA UND trails 0-1 Home: 0-0, Away 10/9/1926 JAMESTOWN CO UND leads 5-0 Home: 5-0, Away 10/17/1914 10/8/1921 10/6/1923	L: 0-1 L: 0-1 ULLEGE :: 0-0 W W	7-40 (A) 77-0 (H) 64-0 (H) 89-7 (H)
Home: 5-1, Awa 10/16/1901 11/1/1902 10/12/1903 11/11/1903 10/26/1904 10/16/1915 9/30/1916 10/20/1917 10/25/1919 10/4/1920 10/15/1921	xy: 4-0-1 L T W W W W W W W W W W	6-6 (A) 41-0 (H) 50-0 (A) 86-0 (H) 28-0 (H) 49-0 (A) 39-0 (H) 7-6 (A) 55-0 (H) 40-0 (A)	GUSTAVUS AD UND leads 1-0, Aw 9/18/1931 HAMLINE UND leads 7-6- Home: 6-2-1, A 11/5/1900 10/14/1901 10/13/1902 9/30/1905	OOLPHUS ay: 0-0 W -1 way: 1-4 T W W W	14-21 (A) 46-0 (H) 0-0 (H) 6-0 (H) 6-0 (H) 14-0 (H)	12/4/1993 IOWA UND trails 0-1 Home: 0-0, Away 10/9/1926 JAMESTOWN CO UND leads 5-0 Home: 5-0, Away 10/17/1914 10/8/1921 10/6/1923 10/10/1925	L: 0-1 L: 0-1 ULLEGE :: 0-0 W W W	7-40 (A) 77-0 (H) 64-0 (H) 89-7 (H) 58-0 (H)
Home: 5-1, Awa 10/16/1901 11/1/1902 10/12/1903 11/11/1903 10/26/1904 10/16/1915 9/30/1916 10/20/1917 10/25/1919 10/4/1920 10/15/1921 FERGUS FALLS	xy: 4-0-1 L T W W W W W W W W W W	6-6 (A) 41-0 (H) 50-0 (A) 86-0 (H) 28-0 (H) 49-0 (A) 39-0 (H) 7-6 (A) 55-0 (H)	GUSTAVUS AD UND leads 1-0, Aw 9/18/1931 HAMLINE UND leads 7-6- Home: 6-2-1, A 11/5/1900 10/14/1901 10/13/1902 9/30/1905 10/9/1908	OOLPHUS ay: 0-0 W -1 way: 1-4 T W W W L	14-21 (A) 46-0 (H) 0-0 (H) 6-0 (H) 14-0 (H) 4-5 (A)	12/4/1993 IOWA UND trails 0-1 Home: 0-0, Away 10/9/1926 JAMESTOWN CO UND leads 5-0 Home: 5-0, Away 10/17/1914 10/8/1921 10/6/1923	L: 0-1 L: 0-1 ULLEGE :: 0-0 W W	7-40 (A) 77-0 (H) 64-0 (H) 89-7 (H)
Home: 5-1, Awa 10/16/1901 11/1/1902 10/12/1903 11/11/1903 10/26/1904 10/16/1915 9/30/1916 10/20/1917 10/25/1919 10/4/1920 10/15/1921 FERGUS FALLS UND leads 1-0	Y: 4-0-1 L T W W W W W W W W W W W W W W W W W	6-6 (A) 41-0 (H) 50-0 (A) 86-0 (H) 28-0 (H) 49-0 (A) 39-0 (H) 7-6 (A) 55-0 (H) 40-0 (A)	GUSTAVUS AD UND leads 1-0 Home: 1-0, Aw 9/18/1931 HAMLINE UND leads 7-6 Home: 6-2-1, A 11/5/1900 10/14/1901 10/13/1902 9/30/1905 10/9/1908 10/16/1909	OOLPHUS ay: 0-0 W -1 way: 1-4 T W W W W W	14-21 (A) 46-0 (H) 0-0 (H) 6-0 (H) 6-0 (H) 14-0 (H) 4-5 (A) 19-0 (H)	12/4/1993 IOWA UND trails 0-1 Home: 0-0, Away 10/9/1926 JAMESTOWN CO UND leads 5-0 Home: 5-0, Away 10/17/1914 10/8/1921 10/6/1923 10/10/1925 9/29/1928	L: 0-1 L: 0-1 ULLEGE :: 0-0 W W W	7-40 (A) 77-0 (H) 64-0 (H) 89-7 (H) 58-0 (H)
Home: 5-1, Awa 10/16/1901 11/1/1902 10/12/1903 11/11/1903 10/26/1904 10/16/1915 9/30/1916 10/20/1917 10/25/1919 10/4/1920 10/15/1921 FERGUS FALLS UND leads 1-0 Home: 1-0, Awa	y: 4-0-1	6-6 (A) 41-0 (H) 50-0 (A) 86-0 (H) 28-0 (H) 49-0 (A) 39-0 (H) 7-6 (A) 55-0 (H) 40-0 (A)	GUSTAVUS AD UND leads 1-0, Aw 9/18/1931 HAMLINE UND leads 7-6- Home: 6-2-1, A 11/5/1900 10/14/1901 10/13/1902 9/30/1905 10/9/1908 10/16/1909 10/22/1910	OOLPHUS ay: 0-0 W -1 way: 1-4 T W W W U U U U U U U U	14-21 (A) 46-0 (H) 0-0 (H) 6-0 (H) 6-0 (H) 14-0 (H) 4-5 (A) 19-0 (H) 3-17 (A)	12/4/1993 IOWA UND trails 0-1 Home: 0-0, Away 10/9/1926 JAMESTOWN CO UND leads 5-0 Home: 5-0, Away 10/17/1914 10/8/1921 10/6/1923 10/10/1925 9/29/1928 JOHN CARROLL	L: 0-1 L: 0-1 ULLEGE :: 0-0 W W W	7-40 (A) 77-0 (H) 64-0 (H) 89-7 (H) 58-0 (H)
Home: 5-1, Awa 10/16/1901 11/1/1902 10/12/1903 11/11/1903 10/26/1904 10/16/1915 9/30/1916 10/20/1917 10/25/1919 10/4/1920 10/15/1921 FERGUS FALLS UND leads 1-0	Y: 4-0-1 L T W W W W W W W W W W W W W W W W W	6-6 (A) 41-0 (H) 50-0 (A) 86-0 (H) 28-0 (H) 49-0 (A) 39-0 (H) 7-6 (A) 55-0 (H) 40-0 (A)	GUSTAVUS AD UND leads 1-0, Aw 9/18/1931 HAMLINE UND leads 7-6. Home: 6-2-1, A 11/5/1900 10/14/1901 10/13/1902 9/30/1905 10/9/1908 10/16/1909 10/22/1910 10/21/1911	OOLPHUS ay: 0-0 W -1 way: 1-4 T W W W U U U U U U	14-21 (A) 46-0 (H) 6-0 (H) 6-0 (H) 14-0 (H) 4-5 (A) 19-0 (H) 3-17 (A) 0-11 (H)	12/4/1993 IOWA UND trails 0-1 Home: 0-0, Away 10/9/1926 JAMESTOWN CO UND leads 5-0 Home: 5-0, Away 10/17/1914 10/8/1921 10/6/1923 10/10/1925 9/29/1928 JOHN CARROLL UND trails 0-1	L : 0-1 L : 0-0 W W W W W W W W W	7-40 (A) 77-0 (H) 64-0 (H) 89-7 (H) 58-0 (H)
Home: 5-1, Awa 10/16/1901 11/1/1902 10/12/1903 11/11/1903 10/26/1904 10/16/1915 9/30/1916 10/20/1917 10/25/1919 10/4/1920 10/15/1921 FERGUS FALLS UND leads 1-0 Home: 1-0, Awa 9/29/1900	y: 4-0-1	6-6 (A) 41-0 (H) 50-0 (A) 86-0 (H) 28-0 (H) 49-0 (A) 39-0 (H) 7-6 (A) 55-0 (H) 40-0 (A)	GUSTAVUS AD UND leads 1-0, Aw 9/18/1931 HAMLINE UND leads 7-6. Home: 6-2-1, A 11/5/1900 10/14/1901 10/13/1902 9/30/1905 10/9/1908 10/16/1909 10/22/1910 10/21/1911 10/12/1912	OOLPHUS ay: 0-0 W -1 way: 1-4 T W W W L W L	14-21 (A) 46-0 (H) 0-0 (H) 6-0 (H) 6-0 (H) 14-0 (H) 4-5 (A) 19-0 (H) 3-17 (A) 0-11 (H) 0-12 (A)	12/4/1993 IOWA UND trails 0-1 Home: 0-0, Away 10/9/1926 JAMESTOWN CO UND leads 5-0 Home: 5-0, Away 10/17/1914 10/8/1921 10/6/1923 10/10/1925 9/29/1928 JOHN CARROLL UND trails 0-1 Home: 0-0, Away	L: 0-1 L: 0-0 W W W W W W W W W W W W W W W W W W W	6-21 (A) 7-40 (A) 77-0 (H) 64-0 (H) 89-7 (H) 58-0 (H) 80-0 (H)
Home: 5-1, Awa 10/16/1901 11/1/1902 10/12/1903 11/11/1903 10/26/1904 10/16/1915 9/30/1916 10/20/1917 10/25/1919 10/4/1920 10/15/1921 FERGUS FALLS UND leads 1-0 Home: 1-0, Awa 9/29/1900 FERRIS STATE	y: 4-0-1	6-6 (A) 41-0 (H) 50-0 (A) 86-0 (H) 28-0 (H) 49-0 (A) 39-0 (H) 7-6 (A) 55-0 (H) 40-0 (A)	GUSTAVUS AD UND leads 1-0, Aw 9/18/1931 HAMLINE UND leads 7-6. Home: 6-2-1, A 11/5/1900 10/14/1901 10/13/1902 9/30/1905 10/9/1908 10/16/1909 10/22/1910 10/21/1911 10/12/1912 10/11/1913	OOLPHUS ay: 0-0 W -1 way: 1-4 T W W W L W L L L	14-21 (A) 46-0 (H) 0-0 (H) 6-0 (H) 6-0 (H) 14-0 (H) 4-5 (A) 19-0 (H) 3-17 (A) 0-11 (H) 0-12 (A) 3-14 (H)	12/4/1993 IOWA UND trails 0-1 Home: 0-0, Away 10/9/1926 JAMESTOWN CO UND leads 5-0 Home: 5-0, Away 10/17/1914 10/8/1921 10/6/1923 10/10/1925 9/29/1928 JOHN CARROLL UND trails 0-1	L : 0-1 L : 0-0 W W W W W W W W W	7-40 (A) 77-0 (H) 64-0 (H) 89-7 (H) 58-0 (H)
Home: 5-1, Awa 10/16/1901 11/1/1902 10/12/1903 11/11/1903 10/26/1904 10/16/1915 9/30/1916 10/20/1917 10/25/1919 10/4/1920 10/15/1921 FERGUS FALLS UND leads 1-0 Home: 1-0, Awa 9/29/1900 FERRIS STATE UND leads 2-0	Y: 4-0-1 L T W W W W W W W W W W W W W W W W W	6-6 (A) 41-0 (H) 50-0 (A) 86-0 (H) 28-0 (H) 49-0 (A) 39-0 (H) 7-6 (A) 55-0 (H) 40-0 (A)	GUSTAVUS AD UND leads 1-0, Aw 9/18/1931 HAMLINE UND leads 7-6- Home: 6-2-1, A 11/5/1900 10/14/1901 10/13/1902 9/30/1905 10/9/1908 10/16/1909 10/22/1910 10/21/1911 10/12/1912 10/11/1913 10/10/1914	T W W W L L L L W W	14-21 (A) 46-0 (H) 0-0 (H) 6-0 (H) 6-0 (H) 14-0 (H) 4-5 (A) 19-0 (H) 3-17 (A) 0-11 (H) 0-12 (A) 3-14 (H) 10-3 (A)	12/4/1993 IOWA UND trails 0-1 Home: 0-0, Away 10/9/1926 JAMESTOWN CO UND leads 5-0 Home: 5-0, Away 10/17/1914 10/8/1921 10/6/1923 10/10/1925 9/29/1928 JOHN CARROLL UND trails 0-1 Home: 0-0, Away 11/27/1924	L: 0-1 L: 0-0 W W W W W W W W W W W W W W W W W W W	6-21 (A) 7-40 (A) 77-0 (H) 64-0 (H) 89-7 (H) 58-0 (H) 80-0 (H)
Home: 5-1, Awa 10/16/1901 11/1/1902 10/12/1903 11/11/1903 10/26/1904 10/16/1915 9/30/1916 10/20/1917 10/25/1919 10/4/1920 10/15/1921 FERGUS FALLS UND leads 1-0 Home: 1-0, Awa 9/29/1900 FERRIS STATE UND leads 2-0 Home: 2-0, Awa	y: 4-0-1	6-6 (A) 41-0 (H) 50-0 (A) 86-0 (H) 28-0 (H) 49-0 (A) 39-0 (H) 7-6 (A) 55-0 (H) 40-0 (A) REGION COLLEGE	GUSTAVUS AD UND leads 1-0, Aw 9/18/1931 HAMLINE UND leads 7-6- Home: 6-2-1, A 11/5/1900 10/14/1901 10/13/1902 9/30/1905 10/9/1908 10/16/1909 10/22/1910 10/21/1911 10/12/1912 10/11/1913 10/10/1914 10/23/1920	T WW W L L L L W W W	14-21 (A) 46-0 (H) 0-0 (H) 6-0 (H) 14-0 (H) 4-5 (A) 19-0 (H) 3-17 (A) 0-11 (H) 0-12 (A) 3-14 (H) 10-3 (A) 28-6 (H)	12/4/1993 IOWA UND trails 0-1 Home: 0-0, Away 10/9/1926 JAMESTOWN CO UND leads 5-0 Home: 5-0, Away 10/17/1914 10/8/1921 10/6/1923 10/10/1925 9/29/1928 JOHN CARROLL UND trails 0-1 Home: 0-0, Away 11/27/1924 KENTUCKY	L: 0-1 L: 0-0 W W W W W W W W W W W W W W W W W W W	6-21 (A) 7-40 (A) 77-0 (H) 64-0 (H) 89-7 (H) 58-0 (H) 80-0 (H)
Home: 5-1, Awa 10/16/1901 11/1/1902 10/12/1903 11/11/1903 10/26/1904 10/16/1915 9/30/1916 10/20/1917 10/25/1919 10/4/1920 10/15/1921 FERGUS FALLS UND leads 1-0 Home: 1-0, Awa 9/29/1900 FERRIS STATE UND leads 2-0 Home: 2-0, Awa 10/9/2004	W W W W W W W W W W W W W W W W W W W	6-6 (A) 41-0 (H) 50-0 (A) 86-0 (H) 28-0 (H) 49-0 (A) 39-0 (H) 7-6 (A) 55-0 (H) 40-0 (A) REGION COLLEGE	GUSTAVUS AD UND leads 1-0 Home: 1-0, Aw 9/18/1931 HAMLINE UND leads 7-6 Home: 6-2-1, A 11/5/1900 10/14/1901 10/13/1902 9/30/1905 10/9/1908 10/16/1909 10/22/1910 10/21/1911 10/12/1912 10/11/1913 10/10/1914 10/23/1920 11/19/1921	T WW W L L L L W W W L L W W W L L L L L	14-21 (A) 46-0 (H) 0-0 (H) 6-0 (H) 6-0 (H) 14-0 (H) 4-5 (A) 19-0 (H) 3-17 (A) 0-11 (H) 0-12 (A) 3-14 (H) 10-3 (A) 28-6 (H) 0-14 (A)	12/4/1993 IOWA UND trails 0-1 Home: 0-0, Away 10/9/1926 JAMESTOWN CO UND leads 5-0 Home: 5-0, Away 10/17/1914 10/8/1921 10/6/1923 10/10/1925 9/29/1928 JOHN CARROLL UND trails 0-1 Home: 0-0, Away 11/27/1924 KENTUCKY UND trails 0-1	L : 0-1 L : 0-0 W W W W W W W W W W W W W W W W W W W	6-21 (A) 7-40 (A) 77-0 (H) 64-0 (H) 89-7 (H) 58-0 (H) 80-0 (H)
Home: 5-1, Awa 10/16/1901 11/1/1902 10/12/1903 11/11/1903 10/26/1904 10/16/1915 9/30/1916 10/20/1917 10/25/1919 10/4/1920 10/15/1921 FERGUS FALLS UND leads 1-0 Home: 1-0, Awa 9/29/1900 FERRIS STATE UND leads 2-0 Home: 2-0, Awa	y: 4-0-1	6-6 (A) 41-0 (H) 50-0 (A) 86-0 (H) 28-0 (H) 49-0 (A) 39-0 (H) 7-6 (A) 55-0 (H) 40-0 (A) REGION COLLEGE	GUSTAVUS AD UND leads 1-0, Aw 9/18/1931 HAMLINE UND leads 7-6- Home: 6-2-1, A 11/5/1900 10/14/1901 10/13/1902 9/30/1905 10/9/1908 10/16/1909 10/22/1910 10/21/1911 10/12/1912 10/11/1913 10/10/1914 10/23/1920	T WW W L L L L W W W	14-21 (A) 46-0 (H) 0-0 (H) 6-0 (H) 14-0 (H) 4-5 (A) 19-0 (H) 3-17 (A) 0-11 (H) 0-12 (A) 3-14 (H) 10-3 (A) 28-6 (H)	12/4/1993 IOWA UND trails 0-1 Home: 0-0, Away 10/9/1926 JAMESTOWN CO UND leads 5-0 Home: 5-0, Away 10/17/1914 10/8/1921 10/6/1923 10/10/1925 9/29/1928 JOHN CARROLL UND trails 0-1 Home: 0-0, Away 11/27/1924 KENTUCKY	L : 0-1 L : 0-0 W W W W W W W W W W W W W W W W W W W	6-21 (A) 7-40 (A) 77-0 (H) 64-0 (H) 89-7 (H) 58-0 (H) 80-0 (H)



LOS ANGELES F	IREMEN		MESA STATE			10/8/1988	L	18-21 (H)
UND leads 1-0			UND leads 2-1			11/4/1989	T	14-14 (A)
Home: 0-0, Awa	y: 1-0		Home: 2-0, Aw	ay: 0-1		11/3/1990	W	17-13 (H)
12/25/1930	W	14-9 (A)	9/14/2002	W	66-7 (H)	10/26/1991	L	18-21 (A)
			9/13/2003	L	24-31 OT (A)	10/24/1992	W	16-7 (H)
LAMAR			9/4/2004	W	65-7 (H)	10/9/1993	W	20-9 (H)
UND leads 1-0						10/8/1994	W	17-16 (A)
Home: 1-0, Awa	•	24.5 (1)	MICHIGANTE			10/14/1995	W	27-21 (H)
10/30/2010	W	31-6 (H)	UND leads 3-0			10/19/1996	W	49-10 (A)
LITCUEIE DIL C				ay: 1-0, Neutral: 0)-0	10/10/1997	W	21-7 (A)
LITCHFIELD H.S) .		9/3/1983 W 55-			10/10/1998	W W	27-17 (H)
UND leads 1-0 Home: 0-0, Awa	w. 1 A		9/1/1984 W 42- 11/20/2004 20-	. ,		9/25/1999 9/23/2000	W	35-28 (H) 28-0 (A)
12/1/1899	W	11-0 (A)	11/20/2004 20-	·3 (A)		10/27/2001	W	28-14 (A)
12/1/1099	VV	11-0 (A)	MINNESOTA			11/2/2002	L	35-36 (H)
LIVINGSTON (A	IA.)		UND trails 0-2	0		10/25/2003	W	41-25 (A)
UND trails 0-1			Home: 0-0, Aw			10/23/2004	W	20-3 (H)
Home: 0-1, Awa	v: 0-0		11/5/1898	L	0-15 (A)	10/22/2005	W	26-7 (A)
11/29/1975	L	14-34 (H)	10/27/1900	L	0-34 (A)	10/7/2006	W	24-3 (H)
		- ()	11/9/1901	L	0-10 (A)	10/6/2007	W	38-34 (A)
LOYOLA OF THE	SOUTH		10/8/1904	L	0-35 (A)			• • • • • • • • • • • • • • • • • • • •
Series tied 1-1			10/7/1905	L	0-45 (A)	MISSISSIPPI CO	OLLEGE	
Home: 0-0, Awa	y: 1-1		10/25/1913	L	0-30 (A)	UND trails 0-1		
11/24/1932	W	18-6 (A)	10/3/1914	L	6-28 (A)	Home: 0-0, Awa	ay: 0-1	
11/19/1933	L	7-26 (A)	10/2/1915	L	0-41 (A)	11/24/1979	L	15-35 (A)
			10/14/1916	L	7-47 (A)			
LOYOLA CHICA	GO		10/4/1919	L	0-39 (A)	MISSOURI STA	TE	
UND leads 1-0			10/2/1920	L	3-41 (A)	UND trails 0-1		
Home: 1-0, Awa	y: 0-0		10/1/1921	L	0-19 (A)	Home: 0-0, Awa	ay: 0-1	
11/30/1929	W	7-0 (H)	10/7/1922	L	0-22 (A)	9/6/2014	L	0-38 (A)
			10/20/1923	L	0-27 (A)	9/9/2017	W	34-0 (H)
LUTHER COLLE	GE		10/4/1924	L	0-14 (A)			
UND leads 6-0			10/3/1925	L	6-25 (A)	MONTANA		
Home: 6-0, Awa	•	45.0 (11)	10/2/1926	L	0-51 (A)	UND trails 9-15		
9/27/1935	W	45-0 (H)	10/1/1927	L	10-57 (A)	Home: 5-6-1, A		
9/25/1936	W	19-6 (H)	9/22/1973	L	14-41 (A)	10/11/1915	T	10-10 (H)
9/29/1939	W W	19-0 (H)	9/21/1974	L	30-42 (A)	11/29/1936	L	6-13 (A)
9/26/1941	W	20-7 (H) 12-6 (H)	MINNESOTA C	POOKSTON		11/25/1937	L W	3-14 (A) 7-0 (H)
9/20/1946 9/14/1947	W	14-0 (H)	UND leads 5-0			10/22/1938 11/8/1941	L	6-13 (A)
3/ 14/ 134/	VV	14-0 (11)	Home: 5-0, Aw			11/20/1948	Ĺ	7-47 (A)
MACALESTER			10/17/1896	W	52-0 (H)	9/12/1959	W	27-19 (A)
UND leads 3-1			9/9/2000	W	49-3 (H)	9/10/1960	Ľ	14-21 (H)
Home: 3-0, Awa	v: 0-1		9/8/2001	W	57-6 (H)	9/22/1962	W	14-8 (H)
11/3/1899	W	6-5 (H)	8/29/2002	W	57-0 (H)	9/28/1963	W	19-13 (A)
10/28/1911	W	32-3 (H)	9/6/2003	W	59-0 (H)	9/17/1966	W	30-6 (N)
10/26/1912	L	6-19 (A)				9/16/1967	L	14-19 (H)
10/21/1916	W	7-0 (H)	MINNESOTA D	DULUTH		9/14/1968	L	10-37 (N)
			UND leads 8-0			9/13/1969	L	10-24 (H)
MANITOBA			Home: 5-0, Aw	ay: 3-0		9/12/1970	L	7-28 (N)
UND leads 4-0			9/14/1963	W	33-0 (H)	9/18/1971	L	14-27 (H)
Home: 2-0, Awa	•		9/10/1988	W	28-14 (A)	9/16/1972	W	42-14 (N)
9/24/1927	W	33-0 (A)	9/9/1989	W	17-14 (H)	9/15/1973	W	31-10 (H)
9/22/1928	W	63-4 (H)	10/16/2004	W	26-0 (H)	11/13/2010	L	17-27 (A)
10/5/1929	W	27-1 (A)	10/15/2005	W	33-10 (A)	10/20/2012	W	40-34 (H)
10/11/1947	W	47-0 (H)	11/12/2005	W	23-12 (H)	9/14/2013	L	55-17 (H)
MARQUETTE			10/28/2006	W	38-14 (H)	10/4/2014	L	15-18 (H)
MARQUETTE			10/27/2007	W	31-14 (A)	10/24/2015	L	16-42 (A)
UND trails 1-8 Home: 0-1, Awa	w. 1 7		MINNESOTA S	TATE		10/14/2017	L W	17-41 (A) 44-14 (H)
11/17/1917	y. 1-7 L	0-21 (A)	UND leads 23-			10/13/2018	VV	44-14 (11)
11/15/1919	L	0-6 (A)	Home: 12-3-0,			MONTANA STA	ATE.	
11/21/1920	Ĺ	0-10 (H)	9/26/1970	W	35-19 (H)	UND trails 15-1		
11/12/1921	L	3-7 (A)	9/25/1971	L	10-13 (A)	Home: 8-8-1, A		
11/11/1922	Ĺ	0-6 (A)	11/4/1972	W	48-14 (H)	10/9/1948	L	6-12 (A)
11/10/1923	L	0-27 (A)	9/8/1973	L	14-17 (A)	10/24/1953	W	14-7 (H)
11/15/1924	L	0-26 (A)	11/2/1974	W	35-27 (H)	11/6/1954	Ĺ	13-21 (A)
11/21/1925	L	0-13 (A)	11/1/1975	W	28-16 (A)	9/22/1956	L	13-33 (H)
11/20/1926	W	9-6 (A)	10/8/1983	W	23-9 (H)	11/2/1957	L	7-18 (A)
			10/6/1984	W	7-3 (A)	9/20/1958	L	8-15 (H)
			10/5/1005	1	6 20 (1)	10/21/1050	L	14-35 (A)
			10/5/1985	L	6-28 (A)	10/31/1959	_	1 T 3 3 (A)
			10/4/1986	L	10-43 (H)	9/17/1960	Т	6-6 (H)



11/3/1962	L	3-16 (A)	11/2/1935	W	28-7 (A)	NEBRASKA WE	SLEYAN	
11/2/1963	L	0-19 (A)	9/30/1938	W	27-12 (H)	UND leads 1-0		
10/31/1964	W	9-7 (H)	11/18/1939	W	28-7 (H)	Home: 1-0, Awa	ay: 0-0	
10/30/1965	W	21-12 (A)	10/2/1942	W	7-6 (H)	10/25/1924	W	13-7 (H)
10/29/1966	L	21-59 (H)	11/2/1946	L	39-41 (A)			
10/28/1967	L	16-20 (A)	9/17/1948	W	20-7 (H)	OMAHA		
11/9/1968	L	7-41 (H)	9/16/1949	L	0-12 (H)	UND leads 19-1	7	
9/20/1969	L	16-36 (A)	9/30/1950	L	13-33 (A)	Home: 13-6-0,	Away: 6-11-0	
9/11/1971	W	17-15 (A)	9/29/1951	W	21-16 (H)	9/28/1934	W	14-0 (H)
9/9/1972	W	42-28 (H)	11/8/1952	W	20-6 (A)	11/16/1935	W	14-6 (A)
11/10/1973	W	41-30 (A)	10/10/1953	W	21-20 (H)	11/11/1938	W	7-0 (H)
9/14/1974	W	34-14 (H)	10/2/1954	L	21-28 (A)	9/22/1939	W	13-0 (H)
9/13/1975	W	34-10 (A)	10/8/1955	L	7-13 (H)	10/29/1977	L	14-17 (A)
9/11/1976	L	14-18 (H)	9/29/1956	L	3-7 (A)	9/23/1978	W	35-22 (H)
9/10/1977	L	7-21 (A)	9/28/1957	L	20-48 (H)	11/3/1979	L	13-24 (A)
9/9/1978	L	13-21 (H)	9/27/1958	W	25-8 (A)	10/25/1980	W	31-14 (H)
9/8/1979	W	20-16 (A)	9/26/1959	L	6-24 (H)	10/17/1981	L	19-21 (A)
9/13/1980	W	14-6 (H)	9/24/1960	W	34-13 (A)	10/9/1982	W	30-8 (H)
9/11/1982	W	28-27 (A)	9/30/1961	W	49-15 (H)	10/22/1983	W	24-19 (H)
9/10/1983	W	21-3 (H)	10/6/1962	W	14-0 (A)	10/20/1984	L	3-28 (A)
10/27/2012	L	10-55 (A)	10/5/1963	W	21-0 (H)	11/9/1985	L	7-19 (H)
9/28/2013	L	20-63 (H)	9/26/1964	W	26-8 (A)	11/8/1986	L	14-17 (A)
9/27/2014	L	18-29 (A)	9/25/1965	W	37-14 (H)	10/24/1987	L	20-34 (H)
10/31/2015	W	44-38 (H)	11/12/1966	W	62-0 (A)	10/22/1988	L	7-10 (A)
9/24/2016	W	17-15 (A)	9/23/1967	W	14-0 (H)	10/14/1989	W	33-23 (H)
9/23/2017	L	21-49 (H)	11/2/1968	W	37-20 (A)	10/13/1990	W	35-10 (A)
			11/1/1969	W	48-19 (H)	11/9/1991	W	28-13 (A)
MONTANA WE	STERN		10/24/1970	W	30-18 (A)	11/7/1992	W	52-0 (H)
UND leads 1-0			10/23/1971	W	59-7 (H)	10/23/1993	W	17-8 (A)
Home: 1-0, Awa	ay: 0-0		10/7/1972	W	69-0 (A)	10/22/1994	W	40-11 (H)
10/8/2011	W	42-9 (H)	10/6/1973	W	43-7 (H)	10/7/1995	W	31-16 (A)
			9/28/1974	W	41-0 (A)	10/12/1996	L	7-26 (H)
MINNESOTA S	TATE		9/27/1975	W	49-7 (H)	10/3/1997	W	35-24 (H)
MOORHEAD			11/13/1976	Т	13-13 (A)	10/3/1998	L	10-20 (A)
UND leads 20-0			9/24/1977	L	12-14 (H)	11/13/1999	W	31-13 (H)
Home: 19-0, Av			11/4/1978	W	48-3 (A)	11/11/2000	L	25-27 (A)
10/22/1899	W	57-0 (H)	10/27/1979	W	37-7 (H)	10/20/2001	L	24-27 OT (H)
11/12/1900	W	33-0 (H)	10/18/1980	W	33-7 (A)	10/26/2002	L	17-20 (A)
10/9/1901	W	10-0 (H)	10/10/1981	W	27-0 (H)	11/1/2003	W	38-35 (H)
10/4/1902	W	43-0 (H)	10/2/1982	W	29-6 (A)	10/30/2004	L	17-27 (A)
9/28/1903	W	49-0 (H)	11/12/1983	W	20-7 (H)	10/29/2005	L	19-20 (H)
9/29/1923	W	30-6 (H)	11/11/1984	W	30-0 (A)	10/14/2006	L	20-21 (A)
9/26/1925	W	54-0 (H)	10/19/1985	L	7-48 (A)	11/25/2006	W	38-35 (A)
9/23/1932	W	25-0 (H)	10/18/1986	W	24-21 (H)	10/13/2007	L	17-28 (H)
9/20/1935	W	13-7 (H)	9/26/1987	L	15-16 (A)			
10/2/1936	W	33-6 (H)	9/24/1988	W	50-21 (H)	UNLV	_	
9/23/1949	W	6-0 (H)	9/30/1989	W	17-12 (H)	Series tied 1-1-		
9/16/1950	W	53-0 (H)	9/29/1990	W	25-22 (A)	Home: 0-0, Awa	•	47.47(4)
10/22/1955	W	39-0 (H)	10/5/1991	W	35-0 (H)	11/13/1971	T	17-17 (A)
9/3/1977	W	21-18 (H)	10/3/1992	T	24-24 (A)	11/11/1972	W	17-13 (A)
9/2/1978	W	13-3 (H)	9/18/1993	W	52-21 (H)	11/12/1977	L	14-38 (A)
9/1/1979	W	17-0 (H)	9/17/1994	W	34-0 (A)	NEVADA		
9/14/1991	W	21-14 (H)	10/28/1995	W	44-21 (A)	NEVADA		
9/14/1996	W W	38-7 (H)	11/2/1996	W W	23-13 (H)	UND leads 1-0 Home: 0-0, Awa	w. 1 0	
9/12/1997	W	45-14 (A)	9/26/1997		28-14 (A)	9/12/1981	W W	17-11 (A)
9/12/1998	VV	34-0 (H)	9/26/1998	W	46-7 (H)	9/12/1901	VV	17-11 (A)
MISSISSIPPI VA	VI I EV STATE		10/9/1999	W W	31-6 (A) 54-6 (H)	NEWBERRY		
UND leads 1-0	ALLET STATE		10/7/2000	VV	34-0 (H)	UND leads 1-0		
Home: 1-0, Awa	av. 0-0		MT. ST. CHARL	ES (MONT)		Home: 1-0, Awa	av. 0-0	
8/30/2018	W	35-7 (H)	UND trails 0-1	LS (MON1.)		9/20/2003	W	42-23 (H)
0/30/2010	VV	33 7 (11)	Home: 0-1, Aw	2v· 0-0		3/20/2003	vv	72 23 (II)
MORNINGSIDE	:		11/17/1928	ay. 0-0 L	12-20 (H)	NEW HAVEN		
UND leads 52-1			11/17/1720	_	12 20 (11)	UND leads 1-0		
Home: 30-5, Av			NE LOUISIANA	١		Home: 1-0, Awa	av: 0-0	
10/24/1925	W W	27-0 (H)	UND trails 0-1	-		9/22/2001	W	42-10 (H)
10/13/1928	W	25-13 (H)	Home: 0-0, Aw	av: 0-1		>,, ·	••	12 10 (11)
10/19/1929	W	26-0 (A)	11/16/1974	L	15-39 (A)	NORTH ALABA	MA	
10/10/1930	W	32-0 (H)		=	0 - (, ,	Series tied 1-1		
11/14/1931	W	14-4 (A)	NEBRASKA			Home: 1-0, Awa	ay: 0-1	
11/5/1932	W	12-0 (H)	UND trails 0-1			12/3/1994	L	7-35 (A)
11/4/1933	L	0-6 (A)	Home: 0-0, Aw	ay: 0-1		12/6/2003	W	29-22 (H)
10/12/1934	W	25-0 (H)	9/23/1961	L	0-33 (A)			(/
		, ,			, ,			



NORTHBAKOT			10/21/1067		10.24(1)	10/1/1004		6.24 (A)
NORTH DAKOT UND leads 62-4			10/21/1967 10/19/1968	L L	10-34 (A) 8-14 (H)	10/1/1994 9/16/1995	L W	6-21 (A) 34-13 (H)
	, Away: 28-24-1		10/13/1969	Ĺ	14-64 (A)	9/21/1996	L	6-21 (A)
11/3/1894	L	4-20 (H)	10/17/1970	Ĺ	3-20 (H)	11/14/1997	Ĺ	7-34 (A)
11/4/1895	W	42-0 (H)	10/16/1971	W	23-7 (A)	11/14/1998	L	9-14 (H)
11/9/1895	L	4-12 (A)	10/21/1972	L	17-22 (H)	11/21/1998	L	24-52 (A)
10/28/1896	W	58-12 (H)	10/20/1973	L	14-21 (A)	10/16/1999	W	24-16 (H)
10/30/1897	W	39-0 (A)	10/19/1974	W	31-20 (H)	10/14/2000	W	38-24 (A)
11/15/1897	W	20-0 (H)	10/18/1975	W	34-17 (A)	9/15/2001	W	13-7 (H)
11/8/1898	W W	39-6 (A)	10/23/1976	L	15-22 (H)	9/21/2002	L W	12-28 (A)*
11/11/1899 11/19/1900	vv L	46-0 (H) 0-16 (A)	10/22/1977 10/21/1978	L W	20-45 (A) 24-21 (H)	10/29/2011 11/17/2012	VV L	27-25 (A) 27-28 (A)
11/2/1901	Ĺ	11-17 (H)	10/21/1978	W	14-7 (A)	11/9/2012	W	24-21 (H)
11/8/1902	L	0-47 (A)	10/4/1980	W	38-20 (H)	11/22/2014	W	33-14 (A)
11/5/1904	W	22-0 (A)	9/26/1981	L	7-31 (A)	11/14/2015	W	45-14 (H)
11/7/1904	W	17-0 (H)	9/18/1982	L	3-10 (H)	11/5/2016	W	23-13 (A)
10/21/1905	W	23-5 (H)	10/29/1983	L	6-23 (A)	10/7/2017	W	48-38 (H)
11/18/1905	Т	11-11 (A)	10/27/1984	L	3-14 (H)	9/29/2018	W	38-13 (A)
10/27/1906	L	4-32 (A)	11/16/1985	L	0-49 (A)	*Win stripped	by NCAA sancti	ons
11/5/1910	W	18-0 (H)	11/15/1986	L	13-62 (H)	NODELLEDNIK	more	
11/6/1912	W W	3-0 (H)	11/14/1987	L	10-42 (A)	NORTHERN ILI	INOIS	
11/1/1913 11/7/1914	vv L	20-14 (A) 6-7 (H)	11/12/1988 11/11/1989	L L	27-34 (H) 0-20 (A)	Series tied 1-1 Home: 0-0, Awa	av. 0-1 Noutrals	1_0
11/6/1915	W	20-0 (A)	11/11/1989	L	14-42 (H)	11/27/1965	W W	37-20 (N)
11/4/1916	W	10-0 (H)	11/16/1991	Ĺ	28-35 (A)	9/11/2010	L	17-23 (A)
11/3/1917	L	7-20 (A)	11/14/1992	Ĺ	19-20 (H)	5, 1., 20.0	-	., 25 (, ,
11/1/1919	L	6-7 (H)	10/30/1993	W	22-21 (H)	NORTHERN IO	WA	
10/30/1920	W	14-7 (A)	10/29/1994	W	34-13 (A)	UND trails 13-2	4	
10/29/1921	W	38-3 (H)	11/26/1994	W	14-7 (H)	Home: 8-10, Av	•	
11/4/1922	W	7-0 (A)	11/4/1995	W	21-7 (H)	10/9/1936	W	19-0 (H)
10/27/1923	W	10-3 (H)	11/18/1995	L	10-41 (H)	10/9/1937	W	21-0 (A)
11/1/1924	L	7-20 (A)	11/9/1996	W	33-19 (A)	10/6/1939	W	19-6 (H)
10/31/1925 11/13/1926	L W	10-19 (H) 7-6 (A)	10/17/1997 10/17/1998	L W	10-31 (H) 39-25 (A)	10/4/1940 10/4/1941	L L	0-15 (H) 10-32 (A)
10/29/1927	W	13-0 (H)	10/1//1998	W	13-10 (H)	9/27/1947	L	0-20 (A)
10/27/1928	W	18-0 (A)	9/30/2000	L	13-16 (A)	10/22/1948	Ĺ	14-26 (H)
10/26/1929	W	14-0 (H)	10/6/2001	W	19-7 (H)	10/15/1949	Ĺ	0-49 (A)
10/25/1930	W	14-7 (A)	10/12/2002	W	12-6 (A)	9/22/1950	L	21-33 (H)
10/31/1931	W	20-12 (H)	10/18/2003	W	28-21 OT (H)	9/22/1951	L	19-49 (A)
10/22/1932	L	6-7 (A)	9/19/2015	L	9-34 (A)	10/11/1952	L	14-27 (H)
10/28/1933	Т	7-7 (H)				10/17/1953	L	6-34 (A)
10/27/1934	L -	0-7 (A)	NORTH TEXAS	STATE		10/16/1954	L	13-14 (H)
10/26/1935	T	20-20 (H)	UND trails 0-1	0.1		10/15/1955	L	7-13 (A)
10/31/1936 10/30/1937	W W	14-0 (A) 27-0 (H)	Home: 0-0, Awa 9/27/1952	ay: 0-1 L	0-55 (A)	10/27/1956 10/26/1957	W L	20-19 (H) 20-27 (A)
10/29/1938	I I	13-17 (A)	3/27/1932	L	0-33 (A)	10/25/1958	W	14-0 (H)
10/28/1939	W	18-0 (H)	NORTHERN AR	RIZONA		10/24/1959	L	9-14 (A)
10/26/1940	W	24-0 (A)	UND trails 2-5			10/22/1960	Ĺ	3-7 (H)
10/25/1941	W	20-6 (H)	Home: 2-1, Awa	ay: 0-4		10/28/1961	L	0-25 (A)
10/24/1942	L	14-26 (A)	9/9/1967	L	10-39 (A)	10/27/1962	L	8-13 (H)
10/20/1945	W	20-12 (H)	9/7/1985	L	0-41 (A)	10/26/1963	L	0-9 (A)
10/27/1945	L	7-26 (A)	10/13/2012	L	38-45 (H)	10/3/1964	L	0-34 (H)
10/19/1946	L	0-31 (H)	11/2/2013	L	27-48 (A)	10/2/1965	W	34-0 (A)
10/18/1947	W	25-20 (A)	11/15/2014	W	30-28 (H)	10/1/1966	W	23-10 (H)
10/30/1948 10/29/1949	L W	7-19 (H) 13-6 (A)	11/12/2016 11/17/2018	W L	38-31 (H) 16-31 (A)	9/30/1967 9/21/1968	L L	0-7 (A) 10-14 (H)
10/29/1949	W	33-0 (H)	11/17/2016	L	10-31 (A)	11/8/1969	L	10-14 (H) 10-40 (A)
10/23/1951	W	33-14 (A)	NORTHERN CO	LORADO		10/31/1970	W	41-6 (H)
10/25/1952	L	13-14 (H)	UND leads 18-12			10/30/1971	W	23-10 (A)
10/31/1953	W	26-6 (A)	Home: 10-3, Aw			10/28/1972	W	38-9 (H)
10/30/1954	W	40-7 (H)	9/20/1980	Ĺ	22-27 (A)	10/27/1973	L	14-17 (A)
10/29/1955	W	21-0 (A)	10/31/1981	W	6-0 (H)	10/5/1974	W	42-26 (H)
10/20/1956	W	14-7 (H)	10/23/1982	W	18-17 (A)	10/4/1975	W	21-20 (A)
10/19/1957	W	9-0 (A)	10/1/1983	L	24-26 (A)	10/2/1976	L	22-24 (H)
10/18/1958	W	36-0 (H)	9/29/1984	W	33-7 (H)	10/1/1977	L	6-9 (A)
10/17/1959	W	20-15 (A)	11/2/1985	L	27-28 (A)	10/7/1978	L W	17-35 (A)
10/15/1960 10/21/1961	W W	16-7 (H) 26-6 (A)	11/1/1986 10/17/1987	L W	33-36 (H) 22-17 (A)	9/9/2006	٧٧	35-31 (A)
10/21/1961	W	20-6 (A) 30-7 (H)	10/17/1987	W	52-40 (H)	NORTHERN MI	CHIGAN	
10/20/1902	W	21-7 (A)	10/13/1988	L	17-34 (A)	UND trails 2-4		
10/17/1964	W	20-13 (H)	10/20/1990	Ĺ	15-17 (H)	Home: 2-2, Awa	ay: 0-2	
10/16/1965	L	3-6 (A)	10/31/1992	W	21-14 (A)	11/11/1967	L	6-25 (H)
10/22/1966	L	15-18 (H)	10/2/1993	W	14-10 (H)	11/7/1981	L	11-30 (H)

11/6/1982	L	6-30 (A)	UND leads 1-0			9/20/1929	W	14-7 (H)
9/3/1988	W	9-0 (H)	Home: 0-0, Aw	ay: 1-0		9/19/1930	W	25-0 (H)
9/2/1989	L	22-24 (A)	10/19/1903	W	56-0 (A)			
9/11/1999	W	29-0 (H)				ST. MARY'S (TI	EXAS)	
NORTHEASTER	NI STATE		RICHMOND			UND leads 1-0 Home: 1-0, Aw	av: 0-0	
UND leads 1-0	MAJIAIL		UND trails 0-1			10/12/1940	W	15-7 (H)
Home: 1-0, Awa	ay: 0-0		Home: 0-1, Aw	ay: 0-0		10/12/1540	**	13 7 (11)
9/18/2010	W	55-14 (H)	12/3/2016	L	24-27 (H)	ST. OLAF		
						UND leads 1-0		
NW MISSOURI	STATE		ROBERT MORE	RIS		Home: 1-0, Aw	•	
UND trails 1-2			UND leads 1-0			9/25/1931	W	22-0 (H)
Home: 1-0, Awa	•	20.20 (4)	Home: 1-0, Aw	•	16 13 (11)	CT DALII CENT	DAL ILC	
9/6/1986 9/12/1987	L W	28-38 (A) 37-7 (H)	9/6/2014	W	16-13 (H)	ST. PAUL CENT UND leads 1-0	KAL H.S.	
11/20/1999	L	13-20 OT (A)	SACRAMENTO	STATE		Home: 1-0, Aw	av: 0-0	
11/20/1999	_	13 20 01 (//)	UND leads 4-2	J		10/22/1900	W	12-0 (H)
NORTHWESTE	RN STATE		Home: 1-2, Aw	ay: 3-0				,
UND leads 2-0			9/15/1979	W	31-0 (H)	ST. THOMAS (I	MINN.)	
Home: 1-0, Awa	•		9/22/2012	W	35-13 (A)	UND leads 11-		
9/19/2009	W	27-20 (A)	10/19/2013	L	7-31 (H)	Home: 9-3-1, A	•	
9/25/2010	W	49-24 (H)	10/8/2016	W	40-7 (A)	11/6/1905	W	17-11 (H)
OKLAHOMA CI	TV		10/21/2017	L	27-34 (H)	11/3/1908	W L	15-11 (H)
UND trails 0-2			10/20/2018	W	41-15 (A)	10/15/1913 10/28/1914	L	0-6 (H) 6-7 (A)
Home: 0-1, Awa	ev: 0-1		ST. CLOUD STA	\TE		10/23/1915	Ĺ	0-7 (H)
9/12/1947	L	7-20 (A)	UND leads 26-4			10/7/1916	W	16-7 (A)
9/10/1948	L	12-27 (H)	Home: 15-3, Av	way: 11-1		10/11/1919	T	7-7 (H)
			10/8/1900	W	16-0 (H)	10/28/1922	L	0-6 (H)
OREGON			9/6/1969	W	26-13 (H)	10/22/1927	W	13-6 (H)
Series tied 0-0-			9/17/1977	W	21-14 (H)	11/7/1931	W	36-6 (A)
Home: 0-0-1, A 10/24/1931	way: 0-0 T	0.0(Ш)	10/15/1983	W W	35-6 (A)	10/7/1932	W	27-0 (H)
10/24/1931	'	0-0 (H)	10/13/1984 10/26/1985	W	24-13 (H) 30-3 (H)	9/18/1936 9/24/1937	W	21-0 (H) 25-2 (H)
PARK RIVER H.	s.		10/25/1986	W	24-13 (A)	11/11/1939	Ľ	7-25 (A)
UND leads 1-0			10/3/1987	W	16-13 (H)	9/20/1940	W	20-6 (H)
Home: 1-0, Awa	ay: 0-0		10/1/1988	W	33-10 (A)	9/19/1941	L	0-6 (A)
10/25/1901	W	5-0 (H)	10/28/1989	L	18-31 (H)	9/27/1946	W	13-6 (H)
			10/27/1990	W	42-25 (A)	9/12/1964	W	30-6 (H)
PARSONS COLI	LEGE		10/19/1991	W	21-17 (H)			
UND leads 1-0 Home: 0-0, Awa	ove O O Novete	al. 1 0	10/17/1992	W	22-13 (A)	ST. THOMAS (I UND leads 1-0	PA.)	
12/10/1966	w W	42-24 (N)	9/25/1993 9/24/1994	W L	10-0 (A) 17-18 (H)	Home: 0-0, Aw	av: 1-0	
12/10/1900	**	72 27 (14)	11/11/1995	W	35-21 (H)	11/18/1934	W	2-0 (A)
PITTSBURG ST	ATE		11/16/1996	W	27-6 (A)	, ,		()
UND leads 3-2			10/24/1997	W	41-21 (H)	SAM HOUSTO	N STATE	
Home: 3-0, Awa	ay: 0-2		10/24/1998	W	31-28 OT (H)	UND leads 1-0		
11/21/1992	L	21-26 (A)	11/6/1999	W	45-7 (H)	Home: 0-0, Aw	•	
11/20/1993	W	17-14 (H)	11/4/2000	W	38-14 (A)	9/15/2018	W	24-23 (A)
11/24/2001 11/22/2003	W	38-0 (H)	10/13/2001	W L	35-28 (A)	SAN DIEGO ST	ATE	
12/4/2004	vv L	24-14 (H) 19-31 (A)	10/19/2002 10/4/2003	W	17-20 (H) 29-28 (H)	UND trails 0-1	AIL	
, ,,	_		10/4/2003	L	17-21 (A)	Home: 0-0, Aw	ay: 0-1	
PORTLAND ST	ATE		11/13/2004	W	20-17 OT (A)	9/15/2012	L	41-49 (A)
UND leads 6-2			10/1/2005	W	37-14 (H)			
Home: 4-0, Awa	•		11/4/2006	W	34-27 OT (A)	SAN JOSE STA	TE	
9/6/1980	L	14-28 (A)	11/3/2007	W	59-14 (H)	UND trails 0-1	0 . 1	
9/5/1981	W	17-10 (H)	9/6/2008	W	31-17 (H)	Home: 0-0, Aw	•	10 42 (4)
9/8/2012 10/26/2013	W L	45-37 (H) 10-14 (A)	ST. JOHN'S (MI	INN.)		8/28/2014	L	10-42 (A)
10/11/2014	W	24-16 (H)	UND trails 0-1	11414.)		SIOUX FALLS		
10/3/2015	W	19-17 (A)	Home: 0-1, Aw	ay: 0-0		Series tied 1-1		
10/28/2017	W	48-21 (A)	9/24/1948	L	0-14 (H)	Home: 1-1, Aw	ay: 0-0	
11/10/2018	W	17-10 (H)				10/17/2009	L	13-28 (H)
			SAINT LOUIS			11/5/2011	W	15-13 (H)
PUGET SOUND)		UND leads 2-0			COLUMN CO		
Series tied 1-1	ων· 0_1		Home: 1-0, Aw 11/8/1935	•	7-6 (A)	SOUTHERN CO UND leads 1-0	NNECTICUT S	IAIE
Home: 1-0, Awa 11/8/1980	ay: 0-1 L	6-10 (A)	10/17/1935	W W	7-6 (A) 13-6 (H)	Home: 1-0, Aw	av: 0-0	
9/4/1982	W	7-3 (H)	10/17/1750	**	15 0 (11)	9/11/1993	W	52-0 (H)
		()	ST. MARY'S (M	INN.)				(. 1)
RED RIVER V	ALLEY		UND leads 2-0			SOUTH DAKO		
UNIVERSITY			Home: 2-0, Aw	ay: 0-0		UND leads 61-	30-5	



Home: 36-10-2	, Away: 25-20-3		9/22/1990	W	46-12 (H)	10/14/1961	W	14-13 (H)
11/7/1903	W W	6-0 (H)	9/28/1991	W	21-6 (A)	10/13/1962	L	0-26 (A)
11/11/1908	Ĺ	4-10 (A)	9/26/1992	W	52-3 (H)	10/12/1963	Ĺ	6-7 (H)
11/10/1912	L	0-44 (A)	11/6/1993	W	42-7 (H)	10/10/1964	W	35-28 (A)
10/31/1914	L	3-33 (H)	11/5/1994	W	23-20 (A)	10/9/1965	W	14-7 (H)
11/13/1915	T	0-0 (H)	10/21/1995	L	0-35 (A)	10/15/1966	W	43-0 (A)
10/28/1916	W	20-0 (H)	10/26/1996	W	29-6 (H)	10/14/1967	W	9-7 (H)
10/13/1917	L	0-19 (A)	10/31/1997	W	20-19 (A)	10/12/1968	W	21-16 (A)
10/18/1919	W	13-0 (H)	10/31/1998	W	33-14 (H)	10/11/1969	L	13-19 (H)
11/6/1920	T W	7-7 (A)	9/18/1999	W	17-10 (A)	10/10/1970	W W	36-3 (A)
10/22/1921 10/14/1922	W	21-0 (H) 7-0 (A)	9/16/2000 11/10/2001	W W	42-14 (H) 48-7 (A)	10/9/1971 10/14/1972	W	35-7 (H) 51-21 (A)
10/13/1923	L L	6-13 (H)	11/16/2001	W	20-0 (H)	10/13/1973	W	28-20 (H)
10/11/1924	L	0-6 (A)	11/8/2003	W	37-3 (A)	10/12/1974	L	6-55 (A)
10/17/1925	W	3-0 (H)	11/6/2004	W	41-21 (H)	10/11/1975	w	35-14 (H)
10/16/1926	L	0-12 (A)	11/5/2005	L	30-42 (A)	10/16/1976	L	6-28 (A)
10/15/1927	L	0-6 (H)	11/11/2006	W	33-26 (H)	10/15/1977	T	6-6 (H)
11/10/1928	W	6-0 (A)	11/10/2007	W	31-27 (A)	9/30/1978	L	19-30 (H)
10/11/1929	W	13-7 (H)	11/22/2008	W	34-31 OT (A)	9/22/1979	W	13-0 (A)
11/15/1930	W	21-0 (A)	10/3/2009	W	27-12 (H)	11/1/1980	W	47-13 (H)
10/10/1931	W	52-6 (H)	10/2/2010	L	17-27 (A)	10/24/1981	L	16-28 (A)
10/13/1933	W	41-0 (H)	11/19/2011	W	38-37 (H)	10/16/1982	W	34-13 (H)
10/6/1934	W	21-0 (A)	9/17/2016	W	47-44 (2ot) (H)	9/24/1983	L	27-28 (H)
10/11/1935	W	25-0 (H)	9/16/2017	L	7-45 (A)	9/22/1984	W	46-7 (A)
11/13/1936	W	6-0 (A)	COUTURAKO		OF MINES	9/28/1985	L	23-29 (A)
10/1/1937	W	13-7 (H)	SOUTH DAKOT	IA SCHOOL	. OF MINES	9/27/1986 10/31/1987	L	21-52 (H)
11/9/1940 10/11/1941	W W	13-0 (H) 14-7 (H)	UND leads 1-0 Home: 1-0, Aw	av. 0-0		10/31/1987	L W	9-24 (A) 35-34 (H)
11/13/1941	L L	0-26 (A)	8/30/2012	ay. 0-0 W	66-0 (H)	9/16/1989	L	13-23 (H)
10/11/1946	W	21-6 (H)	0/30/2012	VV	00-0 (11)	9/15/1990	W	24-21 (A)
11/1/1947	L	7-20 (A)	SOUTH DAKO	TA STATE		9/21/1991	W	36-10 (H)
10/16/1948	W	13-7 (H)	UND leads 46-3			9/19/1992	W	14-3 (A)
10/1/1949	T	7-7 (A)	Home: 27-17-3		17-2	11/13/1993	Ĺ	0-28 (A)
10/14/1950	W	28-7 (H)	11/2/1906	Ĺ	4-5 (A)	11/12/1994	W	32-6 (H)
11/10/1951	L	13-35 (A)	11/1/1907	W	24-6 (H)	9/30/1995	W	14-3 (H)
10/4/1952	L	14-21 (H)	11/14/1914	L	3-14 (H)	10/5/1996	L	23-28 (A)
11/14/1953	W	18-14 (A)	10/30/1915	T	0-0 (H)	9/19/1997	W	28-7 (H)
10/9/1954	W	27-21 (H)	11/11/1916	L	7-14 (H)	9/19/1998	W	20-6 (A)
11/12/1955	W	18-14 (A)	10/27/1917	L	6-13 (H)	10/23/1999	L	7-21 (A)
10/6/1956	L	14-32 (H)	11/7/1919	L	7-9 (A)	10/21/2000	W	42-0 (H)
10/5/1957	T	27-27 (A)	10/16/1920	W	6-3 (H)	9/29/2001	W	44-9 (H)
10/4/1958 10/3/1959	W L	28-14 (H) 14-31 (A)	11/5/1921 10/20/1922	L W	14-27 (A)	10/5/2002	W W	21-13 (A)
10/3/1939	W	27-7 (A)	11/3/1923	W	16-6 (H) 12-6 (A)	10/11/2003 11/20/2010	L VV	25-24 (A) 0-21 (A)
10/7/1961	W	21-7 (A)	10/18/1924	L VV	6-7 (H)	9/7/2013	L	28-35 (H)
11/10/1962	W	31-0 (H)	10/23/1926	ī	0-6 (H)	5/1/2015	_	20 33 (11)
11/9/1963	W	55-0 (A)	10/20/1928	W	6-0 (H)	SOUTHEASTER	NLOUISIANA	
10/24/1964	W	21-14 (H)	11/2/1929	W	7-6 (A)	UND trails 0-1		
10/23/1965	W	33-7 (A)	10/18/1930	W	21-0 (H)	Home: 0-0, Awa	y: 0-1	
10/8/1966	W	31-17 (H)	10/17/1931	W	34-6 (A)	9/27/2008	L	35-38 (A)
10/7/1967	W	9-6 (A)	10/28/1932	W	13-0 (H)			
9/28/1968	L	16-17 (H)	10/21/1933	L	2-18 (H)	SOUTHERN ILL	INOIS	
9/27/1969	W	35-26 (A)	10/23/1934	W	6-0 (H)	UND trails 0-1		
9/19/1970	T	14-14 (H)	10/19/1935	T	6-6 (A)	Home: 0-0, Awa	•	24 42 (4)
11/6/1971	L	21-29 (A)	10/23/1936	W	33-6 (H)	11/1/2008	L	21-40 (A)
9/23/1972	W	33-3 (H)	9/23/1938	W	37-0 (H)	COUTUEDNIOD	FCON	
11/3/1973	W	54-21 (A)	10/21/1939	L W	13-14 (A)	SOUTHERN OR UND leads 1-0	EGON	
10/26/1974 10/25/1975	L W	24-37 (H) 27-17 (A)	10/18/1940 10/18/1941	W	6-0 (H) 33-15 (A)	Home: 1-0, Awa	.v. 0-0	
10/23/1973	L	7-14 (H)	10/18/1941	W	19-8 (H)	11/7/2009	w W	30-24 (H)
10/8/1977	W	20-0 (A)	10/1//1948	W	31-6 (A)	11/7/2005	**	30 Z T (11)
10/28/1978	L	7-24 (A)	10/22/1949	W	19-0 (H)	SOUTHERN UT	АН	
10/20/1979	W	23-22 (H)	10/21/1950	T	21-21 (A)	UND trails 4-5		
10/11/1980	L	24-32 (A)	10/13/1951	L	12-21 (H)	Home: 2-2, Awa	ay: 2-3	
10/3/1981	W	27-0 (H)	10/18/1952	L	6-60 (A)	9/8/2007	W	37-10 (A)
9/25/1982	L	9-10 (A)	10/3/1953	T	13-13 (H)	11/8/2008	L	14-15 (H)
11/5/1983	L	16-26 (A)	10/23/1954	L	20-34 (A)	10/24/2009	L	10-35 (A)
11/3/1984	L	14-16 (H)	10/1/1955	L	6-14 (H)	10/9/2010	L	21-31 (H)
9/21/1985	L	3-45 (H)	10/13/1956	L	13-14 (A)	10/1/2011	W	26-20 (A)
9/20/1986	L	12-28 (A)	10/12/1957	L	21-53 (H)	11/3/2012	W	33-29 (H)
11/7/1987	W	30-29 (H)	10/11/1958	W	30-12 (A)	10/25/2014	L	35-17 (A)
11/5/1988	W	24-9 (A)	10/10/1959	L \//	0-6 (H)	10/15/2016	W	45-23 (H)
9/23/1989	L	14-17 (A)	10/8/1960	W	27-23 (A)	11/4/2017	L	21-47 (A)



			UND trails 0-1			WINNIPEG SHAMROCKS	
STEPHEN F. AUST	IN		Home: 0-0, Awa	y: 0-1		UND leads 1-0	
UND trails 0-1			8/31/2017	L	16-37 (A)	Home: 1-0, Away: 0-0	
Home: 0-0, Away:						11/2/1903 W	56-0 (H)
9/26/2009	L	31-65 (A)	VALLEY CITY S	TATE			
			UND leads 5-0			WINONA STATE	
STONY BROOK			Home: 5-0, Awa	*	10 5 (11)	UND leads 6-0	
UND leads 2-1	0.1		10/18/1902	W W	10-5 (H)	Home: 5-0, Away: 1-0 11/17/2001 W	42 20 (LI)
Home: 2-0, Away: 10/10/2009	W	31-24 (H)	10/27/1903 10/30/1905	W	16-11 (H) 87-0 (H)	11/17/2001 W 11/29/2003 W	42-28 (H) 36-29 (H)
9/20/2014	W	13-3 (H)	10/23/1909	W	58-0 (H)	9/10/2005 W	51-6 (A)
9/1/2016	Ľ	9-13 (A)	9/27/1927	W	19-0 (H)	9/16/2006 W	49-2 (H)
27.1720.0	_	2 .3 ()	2, 2, , , , , , , ,		.,,	11/18/2006 W	42-0 (H)
SUPERIOR COLLE	GE		VALPARAISO			11/17/2007 W	44-2 (H)
UND leads 1-0			Series tied 1-1				
Home: 1-0, Away:			Home: 1-0, Awa	*		WISCONSIN	
10/19/1904	W	11-6 (H)	11/25/1920	L	10-20 (A)	UND trails 0-3	
TEVAC 4044 KING			8/29/2013	W	69-10 (H)	Home: 0-0, Away: 0-3	0.10(4)
TEXAS A&M KING	SVILLE		WASHINGTON			10/20/1906 L	0-10 (A)
UND trails 1-2 Home: 1-1, Away:	0.1		WASHINGTON UND trails 0-1			9/27/1924 L 9/18/1976 L	0-25 (A) 9-45 (A)
9/13/1986	L	44-67 (H)	Home: 0-0, Awa	w· 0-1		9/18/1970 L	9-43 (A)
9/8/1990	Ĺ	23-26 (A)	9/8/2018	L	3-45 (A)	WISCONSIN LACROSSE	
8/28/2008	W	40-14 (H)	37072010	_	3 13 (71)	UND leads 1-0	
-,,			WEBER STATE			Home: 1-0, Away: 0-0	
TEXAS CHRISTIAI	N		UND trails 1-3			9/13/2008 W	45-7 (H)
UND trails 0-1			Home: 1-2, Awa	ıy: 0-1			
Home: 0-0, Away:	0-1		11/8/2014	L	24-12 (H)	WISCONSIN SUPERIOR	
11/11/1933	L	7-19 (A)	10/17/2015	L	24-25 (A)	UND leads 4-1	
			10/29/2016	W	27-19 (H)	Home: 1-1, Away: 3-0	
TOLEDO			10/27/2018	L	30-35 (H)	9/28/1929 W	26-6 (A)
UND trails 0-2	0.3		WEST CHESTER			9/26/1930 W 11/4/1955 W	39-0 (A)
Home: 0-0, Away: 10/14/1939	U-2 L	7-26 (A)	WEST CHESTER UND leads 1-0	1		11/4/1955 W 9/15/1956 L	26-13 (A) 19-20 (H)
11/12/1949	Ĺ	6-56 (A)	Home: 1-0, Awa	w· 0-0		9/8/1984 W	62-0 (H)
11/12/1313	_	0 30 (7.)	9/3/2005	W	41-7 (H)	3/6/1361	02 0 (11)
TEXAS TECH					. ,	WYOMING	
UND trails 0-1			WEST SUPERIO	R (WIS.)		UND leads 1-0	
Home: 0-0, Away:	0-1		UND trails 0-1			Home: 0-0, Away: 1-0	
9/5/2009	L	13-38 (A)	Home: 0-1, Awa	ıy: 0-0		9/05/2015 W	24-13 (A)
			10/22/1898	L	0-11 (H)		
UTEP			WEGTERN	1016		YOUNGSTOWN STATE	
UND trails 0-1	0.1		WESTERN ILLIN UND leads 1-0	IOIS		UND leads 2-0	
Home: 0-0, Away: 9/28/1940	U-1	6-20 (A)	Home: 0-0, Awa	w· 1_0		Home: 1-0, Away: 1-0 11/4/1961 W	20-13 (A)
9/20/1940	L	0-20 (A)	11/10/1979	W	28-7 (A)	9/15/1962 W	20-73 (A) 20-7 (H)
TRUMAN STATE			11,10,15,5	**	20 7 (71)	37.137.1362	20 7 (11)
UND leads 1-0			WESTERN MAR	YLAND			
Home: 1-0, Away:	0-0		UND trails 0-1				
11/19/1994	W	18-6 (H)	Home: 0-0, Awa	ıy: 0-1			
			11/23/1935	L	7-13 (A)		
UC DAVIS			WEGTERN WAG				
UND trails 3-5 Home: 2-1, Away:	1 /		WESTERN WAS UND leads 4-0	HINGTON			
12/1/2001	W	14-2 (H)	Home: 3-0, Awa	v: 1-0			
10/25/2008	L	21-34 (A)	9/17/2005	W	47-7 (H)		
11/14/2009	L	20-28 (A)	9/23/2006	W	26-20 (H)		
11/6/2010	L	16-35 (H)	9/22/2007	W	63-42 (A)		
11/12/2011	W	14-7 (A)	10/18/2008	W	42-32 (H)		
11/16/2013	L	18-34 (A)					
9/26/2014	W	31-24 (H)	WINNIPEG BLU	E BOMBERS			
9/30/2017	L	24-48 (A)	UND trails 1-2				
LIND ALLIES			Home: 0-1, Awa	•	0.40(4)		
UND ALUMNI UND leads 4-1			10/23/1937 9/18/1938	L W	8-10 (A) 21-7 (A)		
Home: 0-0, Away:	0-0. Neutral• 4-1		10/13/1945	L VV	16-21 (H)		
10/12/1907	L	6-8 (N)	10/13/1743	_	10 21 (11)		
10/12/1907	W	5-0 (N)	WINNIPEG RUG	BY			
10/9/1909	W	6-0 (N)	UND leads 2-0				
10/8/1910	W	17-0 (N)	Home: 2-0, Awa	ıy: 0-0			
10/7/1911	W	8-0 (N)	9/23/1933	W	20-12 (H)		
			9/21/1934	W	13-3 (H)		
UTAH							

OPPONENT	W	L	т	PCT.	FIRST	LAST	OPPONENT	w	L	т	PCT.	FIRST	LAST
Arizona State	0	1	0	.000	1940	1940	Nebraska Wesleyan	1	0	0	1.000	1924	1924
Arkansas State	0	1	0	.000	1970	1970	Nebraska-Omaha	19	17	0	.528	1934	2007
Army	0	1	0	.000	1930	1930	Nevada-Las Vegas	1	1	1	.500	1971	1977
Augustana (S.D.)	45	16	1	.734	1942	2007	Nevada-Reno	1	0	0	1.000	1981	1981
Beloit College	0	2	0	.000	1951	1952	Newberry	1	0	0	1.000	2003	2003
Bemidji State Black Hills State	11 1	1 0	0	.917 1.000	1942 2011	1995 2011	New Haven North Alabama	1 1	0 1	0	1.000 .500	2001 1994	2001 2003
Bowling Green	0	1	0	.000	2011	2011	North Dakota State	62	46	3	.500 .572	1894	2003 2015
Bradley	0	4	0	.000	1940	1947	North Texas State	0	1	0	.000	1952	1952
Cal Poly	4	3	Ö	.571	1972	2016	Northern Arizona	2	5	0	.286	1967	2018
Carleton College	3	8	2	.308	1897	1928	Northern Colorado	18	12	0	.600	1980	2018
Central Arkansas	1	0	0	1.000	2009	2009	Northern Illinois	1	1	0	.500	1965	2010
Central Washington	6	1	0	.857	2000	2007	Northern Iowa	13	24	0	.342	1936	2006
Creighton	2	3	0	.400	1917	1929	Northern Michigan	2	4	0	.333	1967	1999
Crookston H.S. Dakota Wesleyan	1 3	0 1	0 1	1.000 .700	1906 1899	1906 1926	Northeastern State Northwest Missouri	1 1	0 2	0	1.000 .333	2010 1986	2010 1999
Davis & Elkins	3 1	0	0	1.000	1930	1930	Northwest Missouri Northwestern State	2	0	0	1.000	2009	2010
Dayton	Ó	1	0	.000	1941	1941	Oklahoma City	0	2	0	.000	1947	1948
Delaware	Ö	1	0	.000	1976	1976	Oregon	Ö	0	1	.500	1931	1931
Delta State	1	0	0	1.000	2004	2004	Park River H.S.	1	0	0	1.000	1901	1901
DePaul	3	2	0	.600	1931	1938	Parsons	1	0	0	1.000	1966	1966
Des Moines	1	0	0	1.000	1926	1926	Pittsburg State	3	2	0	.600	1992	2004
Detroit	1	2	0	.333	1936	1938	Portland State	6	2	0	.750	1980	2018
Dixie	1	0	0	1.000	1933	1933	Puget Sound	1	1	0	.500	1980	1982
Drake	2	0	0	1.000	2011	2015	Red River Valley	1	0	0	1.000	1903	1903
Duquesne Fact Stroudshare	1 1	1 0	0	.500 1.000	1930 1985	1931 1985	Richmond Robert Morris	0 1	1 0	0	.000 1.000	2016 2014	2016 2014
East Stroudsberg Eastern Montana	1	0	0	1.000	1985	1985	Sacramento State	4	2	0	.667	2014 1979	2014
Eastern Washington	0	4	0	.000	2012	2017	St. Cloud State	26	4	0	.867	1900	2008
Fargo College	9	1	1	.863	1901	1921	St. John's	0	1	0	.000	1948	1948
Fergus Falls H.S.	1	0	0	1.000	1900	1900	St. Louis	2	0	0	1.000	1935	1936
Ferris State	2	0	0	1.000	2004	2005	St. Mary's (Minn.)	2	0	0	1.000	1929	1930
Fresno State	0	1	0	.000	2011	2011	St. Mary's (Texas)	1	0	0	1.000	1940	1940
G.F. American Legion	2	0	0	1.000	1922	1924	St. Olaf	1	0	0	1.000	1931	1931
George Washington	1	2	1	.375	1931	1935	St. Paul Central H.S.	1	0	0	1.000	1900	1900
Grand Forks City	2	0	0	1.000	1894	1894	St. Thomas (Minn.)	11	6	1 0	.639	1905	1964
Grand Forks High Grand Valley State	10 2	0 4	1 0	.955 .333	1904 2001	1914 2007	St. Thomas (Pa.) Sam Houston State	1 1	0 0	0	1.000 1.000	1934 2018	1934 2018
Gustavus Adolphus	1	0	0	1.000	1931	1931	San Diego State	0	1	0	.000	2018	2018
Hamline	7	6	1	.535	1900	1955	San Jose State	0	1	0	.000	2012	2012
Haskell Institute	0	1	0	.000	1929	1929	Sioux Falls	1	1	0	.500	2009	2011
Henley Athletic	1	0	0	1.000	1899	1899	So. Connecticut State	1	0	0	1.000	1993	1993
Howard College	1	0	0	1.000	1932	1932	South Dakota	61	30	5	.661	1903	2017
Humboldt State	1	0	0	1.000	2007	2007	S.D. School of Mines	1	0	0	1.000	2012	2012
Idaho	0	4	0	.000	1954	2018	South Dakota State	46	34	5	.571	1906	2013
Idaho State	5 1	2 0	0 0	.714	1965 1979	2018 1979	Southeastern Louisiana	0	1 1	0	.000	2008	2008
Illinois State Indiana (Pa.)	0	2	0	1.000 .000	1979	1979	Southern Illinois Southern Oregon	1	0	0	.000 1.00	2008 2009	2008 2009
lowa	0	1	0	.000	1926	1926	Southern Utah	4	5	Ö	.444	2007	2017
Jamestown College	5	0	0	1.000	1914	1928	Stephen F. Austin	Ö	1	0	.000	2009	2009
John Carroll	0	1	0	.000	1924	1924	Stony Brook	2	1	0	.667	2009	2016
Kentucky	0	1	0	.000	1950	1950	Superior (Wis.) Olympic	1	0	0	1.000	1904	1904
L.A. Firemen All-Stars	1	0	0	1.000	1930	1930	Texas A&M-Kingsville	1	2	0	.333	1986	2008
Lamar	1	0	0	1.000	2010	2010	Texas Christian	0	1	0	.000	1933	1933
Litchfield H.S. Livingston (Ala.)	1 0	0 1	0	1.000	1899	1899 1975	Toledo	0	2 1	0	.000	1939 2009	1949
Loyola of the South	1	1	0	.000 .500	1975 1932	1973	Texas Tech Texas-El Paso	0	1	0	.000 .000	1940	2009 1940
Loyola-Chicago	1	Ó	0	1.000	1929	1929	Truman State	1	0	0	1.000	1994	1994
Luther College	6	0	0	1.000	1935	1947	UC Davis	3	5	Ŏ	.375	2001	2017
Macalester	3	1	0	.750	1899	1916	UND Alumni	4	1	0	.800	1907	1911
Manitoba	4	0	0	1.000	1927	1947	Utah	0	1	0	.000	2017	2017
Marquette	1	8	0	.111	1917	1926	Valley City State	5	0	0	1.000	1902	1927
Mesa State	2	1	0	.667	2002	2004	Valparaiso	1	1	0	.500	1920	2013
Michigan Tech	3	0	0	1.000	1983	2004	Washington	0	1	0	.000	2018	2018
Minnesota	0	20 0	0	.000	1898	1974	Weber State	1	3 0	0	.250	2014	2018
Minnesota-Crookston Minnesota-Duluth	5 8	0	0	1.000 1.000	1896 1963	2003 2007	West Chester West Superior (Wis.)	1 0	1	0	1.000 .000	2005 1898	2005 1898
Minnesota State	23	7	1	.758	1970	2007	Western Illinois	1	0	0	1.000	1979	1979
Mississippi College	0	1	Ö	.000	1979	1979	Western Maryland	0	1	0	.000	1935	1935
Mississippi Valley State	1	0	0	1.000	2018	2018	Western Washington	4	0	0	1.000	2005	2008
Missouri State	1	1	0	.500	2014	2017	Winnipeg Blue Bombers	1	2	0	.333	1937	1945
Montana	9	15	1	.360	1915	2018	Winnipeg Rugby All-Stars	2	0	0	1.000	1933	1934
Montana State	15	19	1	.443	1953	2017	Winnipeg Shamrocks	1	0	0	1.000	1903	1903
Montana Western	1	0	0	1.000	2011	2011	Winona State	6	0	0	1.000	2001	2007
Moorhead State	20	0	0	1.000	1899	1998	Wisconsin LaCrossa	0	3	0	.000	1906	1976
Morningside Mt. St. Charles (Mont.)	52 0	12 1	2	.815 .000	1925 1928	2000 1928	Wisconsin-LaCrosse	1 4	0 1	0	.000 .800	2008 1929	2008 1984
NE Louisiana	0	1 1	0	.000	1928 1974	1928 1974	Wisconsin-Superior Wyoming	4 1	0	0	.800 1.000	2015	2015
Nebraska	0	1	0	.000	1961	1961	Youngstown	2	0	0	1.000	1961	1962
	,	•	•	.000				_	-	-			



NOTE: Current names of the institutions	1903 (7-0)	10/21 Hamline 0 11	11/6 at South Dakota 7 7
played over the years are being used in	Coach: Rex B. Kennedy	10/28 Macalester College 32 3	11/21 Marquette 0 10
this compilation.	9/28 Moorhead State 49 0	45 28	<u>11/25 at Valparaiso</u> 10 20
	10/12 Fargo College 41 0	1912 (1-4)	123 94
1894 (2-2)	10/19 at Red River Valley 56 0	Coaches: John Vehmeier	4004 (4.4)
Coach: Lt. Charles S. Farnsworth	10/27 Valley City State 16 11	& John Grogan	1921 (4-4)
10/22 Grand Forks City 54 6 11/3 North Dakota State 24 6	11/2 Winnipeg Shamrocks 56 0 11/7 South Dakota 6 0	10/12 at Hamline 0 12 10/20 Carleton College 0 35	Coach: Paul J. Davis 10/1 at Minnesota 0 19
11/8 Grand Forks City 18 4	11/11 at Fargo College 50 0	10/26 at Macalester College 6 19	10/8 Jamestown College 64 0
11/12 North Dakota State 4 20	274 11	11/6 North Dakota State 3 0	10/15 at Fargo College 40 0
100 36		11/10 at South Dakota 0 44	10/22 South Dakota# 21 0
	1904 (6-1)	9 110	10/29 North Dakota State 38 3
1895 (1-1)	Coach: Dr. George J. Sweetland	1913 (2-4)	11/5 at South Dakota State 14 27
Coach: Lt. Charles S. Farnsworth	9/24 Grand Forks High 24 0	Coach: Harry Wells	11/12 at Marquette 3 7
11/4 North Dakota State 42 0	10/3 Grand Forks High 22 0	9/27 Grand Forks High 6 0	<u>11/19 at Hamline 0 14</u>
11/9 at North Dakota State 4 12	10/8 at Minnesota 0 35	10/11 Hamline 3 14	180 70
46 12	10/19 Superior, Wis. Olympics 11 6	10/15 College of St. Thomas 0 6	
	10/26 Fargo College 86 0	10/18 at Carleton College 0 61	1922 (4-3, 3-1 NCC)
1896 (2-0)	11/5 at North Dakota State 22 0	10/25 at Minnesota 0 30	Coach: Paul J. Davis
Coach: Lt. Charles S. Farnsworth	11/7 North Dakota State 17 0	11/1 at North Dakota State 20 14	G.F. Am. Legion 30 6
10/17 Crookston 52 0	182 41	29 125	10/7 at Minnesota 0 22
10/28 North Dakota State 58 12	1005 (6 1 1)	1014 (3.5)	10/14 at South Dakota*# 7 0
110 12	1905 (6-1-1) Coach: Dr. George J. Sweetland	1914 (3-5) Coach: Thomas Andrew "Andy" Gill	10/20 South Dakota State* 16 6 10/28 College of St. Thomas* 0 6
1897 (2-1)	9/23 at Crookston High 16 0	9/26 Grand Forks High 20 7	11/4 at North Dakota State* 7 0
Coach: Prof. Melvin A. Brannon	9/27 Grand Forks High 28 0	10/3 at Minnesota 6 28	11/11 at Marquette 0 6
10/30 at North Dakota State 39 0	9/30 Hamline 14 0	10/10 at Hamline University 10 3	49 40
11/6 Carleton College 0 20	10/7 at Minnesota 0 45	10/17 Jamestown College 77 0	12 40
11/15 North Dakota State 20 0	10/21 North Dakota State 23 5	10/28 at St.Thomas 6 7	1923 (5-3, 2-1 NCC)
59 20	10/30 Valley City State 87 0	10/31 South Dakota 3 33	Coach: Paul J. Davis
	11/6 St. Thomas 17 11	11/7 North Dakota State 6 7	9/29 Moorhead State 30 6
1898 (1-2)	11/18 at North Dakota State 11 11	11/14 South Dakota State 3 14	10/6 Jamestown College 89 7
Coach: Prof. Melvin A. Brannon	196 72	131 99	10/13 South Dakota*# 6 13
10/22 West Superior, Wis. 0 11			10/20 at Minnesota 0 27
11/5 at Minnesota 0 15	1906 (1-3)	1915 (2-2-3)	10/27 North Dakota State* 10 3
11/8 at North Dakota State 39 6	Coach: Dr. George J. Sweetland	Coach: Thomas A. "Andy" Gill	11/3 at South Dakota State * 12 6
39 32	10/6 Grand Forks High 29 0	10/2 at Minnesota 0 41	11/10 at Marquette 0 27
1000 (6.0)	10/20 at Wisconsin 0 10	10/11 Montana 10 10	11/17 at Carleton College 10 3
1899 (6-0)	10/27 at North Dakota State 4 32	10/16 Fargo College 28 0 10/23 College of St. Thomas 0 7	157 92
Coach: Harry C. (Babe) Loomis 10/22 Moorhead State 57 0	11/2 at South Dakota State 4 5 37 47	10/23 College of St. Thomas 0 7 10/30 South Dakota State 0 0	1924 (2-8, 1-4 NCC)
10/22 Moorhead State 57 0 10/30 Henley Athletic Assn. 18 0	37 47	11/6 at North Dakota State 20 0	Coach: Paul J. Davis
11/3 Macalester College 6 5	1907 (2-2)	11/13 South Dakota 0 0	9/20 Grand Forks Am.Legion 6 0
11/11 North Dakota State 46 0	Coach: Dr. George J. Sweetland	58 58	9/27 at Wisconsin 0 25
11/30 Dakota Wesleyan 41 0	10/5 Grand Forks High 19 0	30 30	10/4 at Minnesota 0 14
12/1 at Litchfield High 11 0	10/12 Alumni Team 6 8	1916 (5-2)	10/11 at South Dakota*# 0 6
179 5	10/19 Carleton College 0 33	Coach: Thomas A. "Andy" Gill	10/18 South Dakota State* 6 7
	11/1 South Dakota State 24 6	9/30 at Fargo College 49 0	10/25 Nebraska Wesleyan* 13 7
1900 (5-2-1)	49 47	10/7 at College of St. Thomas 16 7	11/1 at North Dakota State* 7 20
Coach: Victor L. Littig	1908 (5-2)	10/14 at Minnesota 7 47	11/8 at Creighton* 0 34
Fergus Falls High	Coach: Dr. David L. Dunlap	10/21 Macalester College 7 0	11/15 at Marquette 0 26
9/29 & Park Region Coll. 11 6	10/3 Grand Forks High 33 0	10/28 South Dakota*# 20 0	<u>11/27 at John Carroll</u> <u>0 28</u>
10/8 St. Cloud State 16 0	10/9 at Hamline 4 5	11/4 North Dakota State 10 0	32 167
10/22 St. Paul Central High 12 0	10/18 Carleton College 8 0 10/25 Alumni Team 5 0	11/11 South Dakota State 7 14	1935 (4.4.3.3 NCC)
10/27 at Minnesota 0 34 10/29 at Carleton College 6 0	10/25 Alumni Team 5 0 11/3 College of St. Thomas 15 11	* First Homecoming game	1925 (4-4, 2-2, NCC) Coach: Paul J. Davis
11/5 Hamline 0 0	11/3 College of St. Thomas 15 11 11/9 at Dakota Wesleyan 6 4	riist nomeconing game	9/26 Moorhead State 54 0
11/12 Moorhead State 33 0	11/11 at South Dakota 4 10	1917 (2-4)	10/3 at Minnesota 6 25
11/19 at North Dakota State 0 16	75 30	Coach: Thomas A. "Andy" Gill	10/10 Jamestown College 58 0
78 56		10/13 at South Dakota 0 19	10/17 South Dakota*# 3 0
	1909 (4-0-1)	10/20 Fargo College 39 0	10/24 Morningside* 27 0
1901 (3-4)	Coach: Dr. David L. Dunlap	10/27 South Dakota State# 6 13	10/31 North Dakota State* 10 19
Coaches: William L. Nuessle,	10/2 Grand Forks High 18 0	11/3 at North Dakota State 7 20	11/14 at Creighton* 7 20
Skuli G. Skulason & H.C. Tweet	10/9 Alumni Team 6 0	11/10 at Creighton 12 7	<u>11/21 at Marquette</u> 0 13
10/9 Moorhead State 10 0	10/16 Hamline 19 0	<u>11/17 at Marquette</u> 0 <u>21</u>	165 77
10/14 Hamline 6 0	10/23 Valley City State 58 0	64 80	
10/16 Fargo College 5 6	11/1 at Carleton College 3 3	1919 (2-4-1)	1926 (4-4, 2-2 NCC)
10/0= 0 0:	104 3	Coach: Paul J. Davis	Coach: Ferdinand A. "Tod" Rockwell
10/25 Park River High 5 0		10/4 at Minnesota 0 39	9/29 Dakota Wesleyan 7 0
11/2 North Dakota State 11 17			10/2 at Minn 2 51
11/2 North Dakota State 11 17 11/9 at Minnesota 0 10	1910 (3-3)	10/11 College of St. Thomas 7 7	10/2 at Minnesota 0 51
11/2 North Dakota State 11 17 11/9 at Minnesota 0 10 11/28 Dakota Wesleyan 9 27	1910 (3-3) Coach: Dr. David L. Dunlap	10/11 College of St. Thomas 7 7 10/18 South Dakota 13 0	10/9 at lowa 7 40
11/2 North Dakota State 11 17 11/9 at Minnesota 0 10	1910 (3-3) Coach: Dr. David L. Dunlap 10/1 Grand Forks High 16 0	10/11 College of St. Thomas 7 7 10/18 South Dakota 13 0 10/25 at Fargo College 7 6	10/9 at lowa 7 40 10/16 at South Dakota* 0 12
11/2 North Dakota State 11 17 11/9 at Minnesota 0 10 11/28 Dakota Wesleyan 9 27 37 60	1910 (3-3) Coach: Dr. David L. Dunlap 10/1 Grand Forks High 16 0 10/8 Alumni Team 17 0	10/11 College of St. Thomas 7 7 10/18 South Dakota 13 0 10/25 at Fargo College 7 6 11/1 North Dakota State# 6 7	10/9 at lowa 7 40 10/16 at South Dakota* 0 12 10/23 South Dakota State*# 0 6
11/2 North Dakota State 11 17 11/9 at Minnesota 0 10 11/28 Dakota Wesleyan 9 27 37 60	1910 (3-3) Coach: Dr. David L. Dunlap 10/1 Grand Forks High 16 0 10/8 Alumni Team 17 0 10/15 Carleton College 5 6	10/11 College of St. Thomas 7 7 10/18 South Dakota 13 0 10/25 at Fargo College 7 6 11/1 North Dakota State# 6 7 11/7 at South Dakota State 7 9	10/9 at Iowa 7 40 10/16 at South Dakota* 0 12 10/23 South Dakota State*# 0 6 11/6 Des Moines* 33 0
11/2 North Dakota State 11 17 11/9 at Minnesota 0 10 11/28 Dakota Wesleyan 9 27 37 60 1902 (3-2-2) Coach: Harry C. (Babe) Loomis	1910 (3-3) Coach: Dr. David L. Dunlap 10/1 Grand Forks High 16 0 10/8 Alumni Team 17 0 10/15 Carleton College 5 6 10/22 at Hamline 3 17	10/11 College of St. Thomas 7 7 10/18 South Dakota 13 0 10/25 at Fargo College 7 6 11/1 North Dakota State# 6 7 11/7 at South Dakota State 7 9 11/15 at Marquette 0 6	10/9 at Iowa 7 40 10/16 at South Dakota* 0 12 10/23 South Dakota State*# 0 6 11/6 Des Moines* 33 0 11/13 at North Dakota State* 7 6
11/2 North Dakota State 11 17 11/9 at Minnesota 0 10 11/28 Dakota Wesleyan 9 27 37 60	1910 (3-3) Coach: Dr. David L. Dunlap 10/1 Grand Forks High 16 0 10/8 Alumni Team 17 0 10/15 Carleton College 5 6 10/22 at Hamline 3 17 10/29 at Fargo College 0 5	10/11 College of St. Thomas 7 7 10/18 South Dakota 13 0 10/25 at Fargo College 7 6 11/1 North Dakota State# 6 7 11/7 at South Dakota State 7 9 11/15 at Marquette 0 6 40 74	10/9 at Iowa 7 40 10/16 at South Dakota* 0 12 10/23 South Dakota State*# 0 6 11/6 Des Moines* 33 0 11/13 at North Dakota State* 7 6
11/2 North Dakota State 11 17 11/9 at Minnesota 0 10 11/28 Dakota Wesleyan 9 27 37 60 1902 (3-2-2) Coach: Harry C. (Babe) Loomis 10/4 Moorhead State 43 0	1910 (3-3) Coach: Dr. David L. Dunlap 10/1 Grand Forks High 16 0 10/8 Alumni Team 17 0 10/15 Carleton College 5 6 10/22 at Hamline 3 17 10/29 at Fargo College 0 5	10/11 College of St. Thomas 7 7 10/18 South Dakota 13 0 10/25 at Fargo College 7 6 11/1 North Dakota State# 6 7 11/7 at South Dakota State 7 9 11/15 at Marquette 0 6	10/9 at Iowa 7 40 10/16 at South Dakota* 0 12 10/23 South Dakota State*# 0 6 11/6 Des Moines* 33 0 11/13 at North Dakota State* 7 6 11/20 at Marquette 9 6
11/2 North Dakota State 11 17 11/9 at Minnesota 0 10 11/28 Dakota Wesleyan 9 27 37 60 1902 (3-2-2) Coach: Harry C. (Babe) Loomis 10/4 Moorhead State 43 0 10/13 Hamline 6 0	1910 (3-3) Coach: Dr. David L. Dunlap 10/1 Grand Forks High 16 0 10/8 Alumni Team 17 0 10/15 Carleton College 5 6 10/22 at Hamline 3 17 10/29 at Fargo College 0 5 11/5 North Dakota State 18 0 59 28 1911 (2-2-1)	10/11 College of St. Thomas 7 7 10/18 South Dakota 13 0 10/25 at Fargo College 7 6 11/1 North Dakota State# 6 7 11/7 at South Dakota State 7 9 11/15 at Marquette 0 6 40 74 1920 (4-3-1)	10/9 at lowa 7 40 10/16 at South Dakota* 0 12 10/23 South Dakota State*# 0 6 11/6 Des Moines* 33 0 11/13 at North Dakota State* 7 6 11/20 at Marquette 9 6 63 1927 (4-4, 1-2, NCC)
11/2 North Dakota State 11 17 11/9 at Minnesota 0 10 11/28 Dakota Wesleyan 9 27 37 60 1902 (3-2-2) Coach: Harry C. (Babe) Loomis 10/4 Moorhead State 43 0 10/13 Hamline 6 0 10/18 Valley City State 10 5	1910 (3-3) Coach: Dr. David L. Dunlap 10/1 Grand Forks High 16 0 10/8 Alumni Team 17 0 10/15 Carleton College 5 6 10/22 at Hamline 3 17 10/29 at Fargo College 0 5 11/5 North Dakota State 18 0 59 28 1911 (2-2-1) Coach: Dr. David L. Dunlap	10/11 College of St. Thomas 7 7 10/18 South Dakota 13 0 10/25 at Fargo College 7 6 11/1 North Dakota State# 6 7 11/7 at South Dakota State 7 9 11/15 at Marquette 0 6 40 74 1920 (4-3-1) Coach: Paul J. Davis 10/2 at Minnesota 3 41 10/4 Fargo College 55 0	10/9 at lowa 7 40 10/16 at South Dakota* 0 12 10/23 South Dakota State*# 0 6 11/6 Des Moines* 33 0 11/13 at North Dakota State* 7 6 11/20 at Marquette 9 6 63 1927 (4-4, 1-2, NCC) Coach: F.A. "Tod" Rockwell
11/2 North Dakota State 11 17 11/9 at Minnesota 0 10 11/28 Dakota Wesleyan 9 27 37 60 1902 (3-2-2) Coach: Harry C. (Babe) Loomis 10/4 Moorhead State 43 0 10/13 Hamline 6 0 10/18 Valley City State 10 5 10/20 Carleton College 0 11 10/27 Dakota Wesleyan 0 0 11/1 at Fargo College 6 6	1910 (3-3) Coach: Dr. David L. Dunlap 10/1 Grand Forks High 16 0 10/8 Alumni Team 17 0 10/15 Carleton College 5 6 10/22 at Hamline 3 17 10/29 at Fargo College 0 5 11/5 North Dakota State 18 0 59 28 1911 (2-2-1) Coach: Dr. David L. Dunlap 9/30 Grand Forks High 5 5	10/11 College of St. Thomas 7 7 10/18 South Dakota 13 0 10/25 at Fargo College 7 6 11/1 North Dakota State# 6 7 11/7 at South Dakota State 7 9 11/15 at Marquette 0 6 40 74 1920 (4-3-1) Coach: Paul J. Davis 10/2 at Minnesota 3 41 10/4 Fargo College 55 0 10/16 South Dakota State 6 3	10/9 at lowa 7 40 10/16 at South Dakota* 0 12 10/23 South Dakota State*# 0 6 11/6 Des Moines* 33 0 11/13 at North Dakota State* 7 6 11/20 at Marquette 9 6 63 121 1927 (4-4, 1-2, NCC) Coach: F.A. "Tod" Rockwell 9/24 at Manitoba 33 0
11/2 North Dakota State 11 17 11/9 at Minnesota 0 10 11/28 Dakota Wesleyan 9 27 37 60 1902 (3-2-2) Coach: Harry C. (Babe) Loomis 10/4 Moorhead State 43 0 10/13 Hamline 6 0 10/18 Valley City State 10 5 10/20 Carleton College 0 11 10/27 Dakota Wesleyan 0 0 11/1 at Fargo College 6 6 11/8 at North Dakota State 0 47	1910 (3-3) Coach: Dr. David L. Dunlap 10/1 Grand Forks High 16 0 10/8 Alumni Team 17 0 10/15 Carleton College 5 6 10/22 at Hamline 3 17 10/29 at Fargo College 0 5 11/5 North Dakota State 18 0 59 28 1911 (2-2-1) Coach: Dr. David L. Dunlap 9/30 Grand Forks High 5 5 10/7 Alumni Team 8 0	10/11 College of St. Thomas 7 7 10/18 South Dakota 13 0 10/25 at Fargo College 7 6 11/1 North Dakota State# 6 7 9 11/15 at Marquette 0 6 40 74 1920 (4-3-1) Coach: Paul J. Davis 10/2 at Minnesota 3 41 10/4 Fargo College 55 0 10/16 South Dakota State 6 3 10/23 Hamline# 28 6	10/9 at lowa 7 40 10/16 at South Dakota* 0 12 10/23 South Dakota State*# 0 6 11/6 Des Moines* 33 0 11/13 at North Dakota State* 7 6 11/20 at Marquette 9 6 11/20 at Marquette 9 6 121 1927 (4-4, 1-2, NCC) Coach: F.A. "Tod" Rockwell 9/24 at Manitoba 33 0 9/27 Valley City State 19 0
11/2 North Dakota State 11 17 11/9 at Minnesota 0 10 11/28 Dakota Wesleyan 9 27 37 60 1902 (3-2-2) Coach: Harry C. (Babe) Loomis 10/4 Moorhead State 43 0 10/13 Hamline 6 0 10/18 Valley City State 10 5 10/20 Carleton College 0 11 10/27 Dakota Wesleyan 0 0 11/1 at Fargo College 6 6	1910 (3-3) Coach: Dr. David L. Dunlap 10/1 Grand Forks High 16 0 10/8 Alumni Team 17 0 10/15 Carleton College 5 6 10/22 at Hamline 3 17 10/29 at Fargo College 0 5 11/5 North Dakota State 18 0 59 28 1911 (2-2-1) Coach: Dr. David L. Dunlap 9/30 Grand Forks High 5 5	10/11 College of St. Thomas 7 7 10/18 South Dakota 13 0 10/25 at Fargo College 7 6 11/1 North Dakota State# 6 7 11/7 at South Dakota State 7 9 11/15 at Marquette 0 6 40 74 1920 (4-3-1) Coach: Paul J. Davis 10/2 at Minnesota 3 41 10/4 Fargo College 55 0 10/16 South Dakota State 6 3	10/9 at lowa 7 40 10/16 at South Dakota* 0 12 10/23 South Dakota State*# 0 6 11/6 Des Moines* 33 0 11/13 at North Dakota State* 7 6 11/20 at Marquette 9 6 63 121 1927 (4-4, 1-2, NCC) Coach: F.A. "Tod" Rockwell 9/24 at Manitoba 33 0



10/8 Creighton@*# 0 7 10/15 South Dakota* 0 6 10/22 College of St. Thomas* 13 6 10/29 North Dakota State 13 0 11/5 at Carleton College 0 27 88 103 @Memorial Stadium Dedication 1928 (6-1-1, 4-0 NCC) NCC CHAMPIONS Coach: Charles A. "Jack" West 9/22 Manitoba 63 4	1933 (3-5-1, 1-2-1 NCC) Coach: C.A. "Jack" West Winnipeg Rugby Club	1939 (5-3, 3-1 NCC) NCC CHAMPIONS Coach: C.A. "Jack" West 9/22 Nebraska-Omaha*^ 13 0 9/29 Luther College^ 19 0 10/6 Northern lowa*^ 19 6 10/14 at Toledo 7 26 10/21 at South Dakota State* 13 14 10/28 North Dakota State*# 18 0 11/11 at Coll. of St. Thomas^ 7 25 11/18 Morningside* 28 7	9/17 Morningside* 20 7 9/24 St. John's 0 14 10/2 at South Dakota State* 31 6 10/9 at Montana State 6 12 10/16 South Dakota*# 13 7 10/22 Northern lowa* 14 26 10/30 North Dakota State* 7 19 11/6 at Augustana* 13 14 11/20 at Montana 7 47 123 179
9/29 Jamestown College 80 0 10/6 Carleton College 0 0 10/13 Morningside* 25 13 10/20 South Dakota State*# 6 0 11/27 at North Dakota State* 18 0 11/10 at South Dakota* 6 0 11/17 Mt. St. Charles (Mont.) 12 20 210 37 1929 (9-1, 4-0 NCC) NCC CHAMPIONS Coach: C.A. "Jack" West 9/20 St. Mary's (Minn.)@^ 14 7 9/28 at Wisconsin-Superior 26 6 10/4 Haskell (Kan.) Institute^ 6 13 10/5 at Manitoba 27 1 10/19 at Morningside* 26 0 10/26 North Dakota*^ 13 7 10/19 at South Dakota State*# 14 0 11/2 at South Dakota State*# 14 0 11/2 at South Dakota State*# 7 6 11/16 Creighton 54 0 11/30 Loyola (Chicago) 7 0	1934 (7-1, 3-1 NCC) NCC CHAMPIONS Coach: C.A. "Jack" West 9/21 Winnipeg Rugby Club^ 13 3 9/28 Neb-Omaha 14 0 10/6 at South Dakota* 25 0 10/12 Morningside*^ 25 0 10/23 South Dakota State*# 6 0 10/27 at North Dakota State* 0 7 11/18 at St. Thomas (Penn.) 2 0 11/23 at George Washington 7 0 11/23 at George Washington 7 0 11/25 Morningside* 13 7 9/27 Luther College^ 45 0 10/11 South Dakota State* 6 6 10/26 North Dakota State* 6 6 10/26 North Dakota State* 6 6	1940 (5-4, 4-1 NCC) Coach: C.A. "Jack" West 9/20 College of St. Thomas 20 6 9/28 at Texas at El Paso 6 20 10/4 Northern lowa*^ 0 15 10/12 St. Mary's (Tex.) Coll.# 15 7 10/18 South Dakota State* 6 0 10/26 at North Dakota State* 24 0 11/9 South Dakota* 13 0 11/16 Bradley 6 32 11/23 Arizona State^ 12 30 102 110 1941 (4-5, 3-1 NCC) Coach: C.A. "Jack" West 9/19 at Coll. of St. Thomas^ 0 6 9/26 Luther College^ 20 7 10/4 at Northern lowa* 10 32 10/11 South Dakota* 14 7 10/18 at South Dakota State*# 20 6 11/1 Bradley^ 7 19	Coach: Richard Miller 9/16 Morningside* 0 12 9/23 Moorhead State 6 0 10/1 at South Dakota* 7 7 10/8 Augustana* 21 0 10/15 at Northern Iowa* 0 40 10/22 South Dakota State*# 19 0 10/29 at North Dakota State*# 13 6 6 56 72 121
@Inauguration of night football 1930 (9-1, 4-0 NCC) NCC CHAMPIONS Coach: C.A. "Jack" West 9/19 St. Mary's (Minn.) 25 0 9/26 at Wisconsin-Superior 39 0 10/3 Davis & Elkins (W.V.)^ 16 0 10/10 Morningside*^ 32 0 10/18 South Dakota State* 21 0 10/25 at North Dakota State** 14 7 11/1 at US Military Academy 6 33 11/7 at Duquesne 14 6 11/15 at South Dakota* 21 0 12/25 at LA Athletic Club Firemen@ 14 9 202 55 @West Coast Major College All-Star Team 1931 (8-1-2, 4-0 NCC) NCC CHAMPIONS Coach: C.A. "Jack" West 9/18 Gustavus Adolphus^ 46 0	11/2 at Morningside" 28 / 11/18 at St. Louis^ 7 6 11/16 at Nebraska-Omaha* 14 6 11/23 at Western Maryland 7 13 11/28 at George Washington 0 13 165 78 165 78 1936 (9-2, 4-0 NCC) NCC CHAMPIONS Coach: C.A. "Jack" West 9/18 College of St. Thomas^ 21 0 9/25 Luther College^ 19 6 10/2 Moorhead State^ 33 6 10/9 Northern lowa*^ 19 0 10/17 St. Louis# 13 6 10/23 South Dakota State* 33 6 10/31 at North Dakota State* 14 0 11/7 at DePaul 6 19 11/13 at South Dakota* 6 0 11/21 at Detroit 14 13 11/29 at Montana 6 13 184 69 1937 (4-4, 3-0 NCC)	11/1 Bradiey^ 7 19 11/8 at Montana 6 13 11/13 at Dayton 0 40 110 145 1942 (3-3, 2-3 NCC) Coach: Glenn Jarrett 10/2 Morningside*^ 7 6 10/17 South Dakota State* 19 8 10/24 at North Dakota State* 14 26 10/30 at Augustana*^ 0 19 11/6 at Bemidji State^ 13 7 11/13 at South Dakota*# 0 26 53 92 1945 (1-2-0, 1-1 NCC) Coach: C.A. "Jack" West 10/13 Wpg. Blue Bombers 16 21 10/20 North Dakota State* 20 12 10/27 at North Dakota State*# 7 26 1946 (5-3-0, 2-2 NCC) Coach: Glenn "Red" Jarrett	1951 (2-4-0, 2-2 NCC) Coach: Frank Zazula 9/22 at Northern lowa* 19 49 9/29 Morningside* 21 16 10/13 South Dakota State*# 12 21 10/20 Beloit College 7 27 10/27 at North Dakota State* 33 14 11/10 at South Dakota 13 35 105 162 1952 (3-6-0, 2-4 NCC) Coach: Frank Zazula 9/20 at Bemidji State 31 0 9/27 at North Texas St. 0 55 10/4 South Dakota* 14 21 10/11 Northern lowa* 14 27 10/18 at South Dakota State*# 6 60 10/25 North Dakota State*# 13 14 11/1 at Augustana* 33 21 11/8 at Morningside* 20 6 11/15 at Beloit College 0 20
9/25 St. Olaf College^ 22 0 10/2 DePaul^ 41 7 10/10 South Dakota* 52 6 10/17 at South Dakota State* 34 6 10/24 Oregon# 0 10/31 North Dakota State* 20 12 11/7 at College of St. Thomas 36 6 11/14 at Morningside* 14 4 11/21 at Duquesne 7 13 11/26 at George Washington 6 6 278 60 1932 (7-1, 2-1 NCC) Coach: C.A. "Jack" West 9/23 Moorhead State^ 25 0 10/7 College of St. Thomas^ 27 0 10/15 Howard (Ala.) College# 39 7 10/22 at North Dakota State* 6 7 10/28 South Dakota State* 6 7 10/28 South Dakota State* 13 0 11/5 Morningside* 12 0 11/19 at DePaul 13 6 11/24 at Loyola of the South 18 6	NCC CHAMPIONS Coach: C.A. "Jack" West 9/24 St. Thomas^ 25 2 10/1 South Dakota *^ 13 7 10/9 at Northern lowa* 21 0 10/15 DePaul 0 6 10/23 at Wpg. Blue Bombers 8 10 10/30 North Dakota State*# 27 0 11/13 at Detroit 0 40 11/25 at Montana 3 14 97 79 1938 (6-2, 2-1 NCC) Coach: C.A. "Jack" West 9/18 at Wpg. Blue Bombers^ 21 7 9/23 South Dakota State*^ 37 0 9/30 Morningside College*^ 27 12 10/14 DePaul 32 12 10/29 at North Dakota State* 13 17 11/5 at Detroit 7 38 11/11 Nebraska-Omaha 7 0 151 86	9/13 at Bemidji State 25 0 9/20 Luther College 12 6 9/27 St. Thomas 13 6 10/4 Augustana* 20 6 10/11 South Dakota* 21 6 10/19 North Dakota State*# 0 31 11/2 at Morningside* 39 41 11/9 at Bradley 7 14 137 110 1947 (4-4-0, 2-2 NCC) Coach: Glenn "Red" Jarrett 9/12 at Oklahoma City 7 20 9/14 Luther College 14 0 9/27 at Northern Iowa* 0 20 10/4 at Augustana* 13 7 10/11 Manitoba 47 0 10/18 at North Dakota State* 25 20 10/25 Bradley# 15 39 11/1 at South Dakota* 7 20 1948 (3-7-0, 3-3 NCC) Coach: Glenn "Red" Jarrett 9/10 Oklahoma City 12 27	1953 (6-1-1, 3-1-1 NCC) Coach: Frank Zazula 9/19 at Bemidji State 21 13 9/26 Augustana* 35 0 10/3 South Dakota State* 13 13 10/10 Morningside*# 21 20 10/17 at Northern Iowa* 6 34 10/24 Montana State 14 7 10/31 at North Dakota State* 26 6 11/14 at South Dakota* 18 14 154 107 1954 (4-5-0, 3-3 NCC) Coach: Frank Zazula 9/18 Bemidji State 27 12 9/25 at Augustana* 39 0 10/2 at Morningside* 21 28 10/9 South Dakota*# 27 21 10/16 Northern Iowa* 13 14 10/23 at South Dakota State* 40 7 11/6 at Montana State 13 21 11/13 at Idaho 0 45 200 182

1955 (6-3-0, 3-3 NCC)			11/11	Augustana*	13	22	11/11	Northern Michigan	6	25	11/3	at South Dakota*	54 21
Coach: Frank Zazula				-	189	134		-	123	164	11/10	at Montana State	41 30
9/17 Hamline	27												291 218
9/24 Augustana*	32			5-4-0, 3-3 NCC)				3-5-0, 3-3 NCC)					
10/1 South Dakota State*	6			: Marv Helling	20			: Jerry Olson	10			6-4-0, 5-2 NCC)	
10/8 Morningside*#	7 7	-	9/15	Youngstown Montana	20	7 8	9/14	at Montana	10 10	37 14		HAMPIONS	
10/15 at Northern Iowa* 10/22 Moorhead State	39		9/22 9/29	at Augustana*	14 0	8 7	9/21 9/28	Northern Iowa* South Dakota*	16	17	9/14	: Jerry Olson Montana State	34 14
10/22 Moorrie ad State*		0	10/6	at Morningside*	14	0		at South Dakota State*		16	9/14	at Minnesota	30 42
11/4 at Wisconsin-Superior	26		10/13	at South Dakota State*	0	26	10/12	North Dakota State*#	8	14	9/28	at Morningside*	41 0
11/12 at South Dakota*	18		10/13	North Dakota State*#	30	7	10/15	at Augustana*	39	20	10/5	Northern Iowa*	42 26
, . <u>.</u>	183		10/27	Northern Iowa*	8	13	11/2	at Morningside*	37	20		at South Dakota State*	6 55
			11/3	at Montana State	3	16	11/9	Montana State	7	41	10/19	North Dakota State*#	31 20
1956 (2-6-0, 2-4 NCC)			11/10	South Dakota*	31	0			148	179	10/26	South Dakota*	24 37
Coach: Frank Zazula					120	84					11/2	MSU Mankato*	35 27
9/15 Wisconsin-Superior	19							4-5-0, 4-3 NCC)			11/9	at Augustana*	37 36
9/22 Montana State	13			6-3-0, 4-2 NCC)				: Jerry Olson			<u>11/16</u>	at NE Louisiana	15 39
9/29 at Morningside*	3			: Marv Helling			9/6	St. Cloud State*	26	13			295 296
10/6 South Dakota*	14		9/14	Minnesota-Duluth	33	0	9/13	Montana	10	24			
10/13 at South Dakota State*			9/21	Augustana*	7	6	9/20	at Montana State	16	36		9-1-0, 8-0 NCC)	
10/20 North Dakota State*#	14		9/28	at Montana	19	13	9/27	at South Dakota*	35	26		HAMPIONS	
10/27 Northern Iowa*	20		10/5	Morningside*	21	0	10/11	South Dakota State*#	13	19		: Jerry Olson	24 10
11/3 at Augustana*	110	26 158	10/12 10/19	South Dakota State*# at North Dakota State*	6 21	7 7	10/18 10/25	at North Dakota State*	14 33	64 13	9/13 9/20	at Montana State	34 10 36 34
1957 (3-4-1, 2-3-1 NCC)		130		at Northern Iowa*	0	9	11/1	Augustana* Morningside*	33 48	19	9/20 9/27	Augustana* Morningside*	36 34 49 7
Coach: Mary Helling			11/2	at Montana State	0	19	11/8	at Northern Iowa*	10	40	10/4	at Northern Iowa*	21 20
9/14 Bemidji State	34	19	11/2	at South Dakota*	55	0	11/0	at NOI HICHII IOWa	205	_	10/4	South Dakota State*#	35 14
9/21 Augustana*	21	6	11/2		162				200			at North Dakota State*	
9/28 Morningside*	20				. 52	٠.	1970	5-3-1, 5-1-1 NCC)			10/10	at South Dakota*	27 17
10/5 at South Dakota*	27	-	1964 (8-1, 5-1 NCC)				: Jerry Olson			11/1	at MSU Mankato*	28 16
10/12 South Dakota State*#	21			HAMPIONS			9/12	at Montana	7	28	11/8	St Cloud State*	42 28
10/19 at North Dakota State*	9	0	Coach	: Marv Helling			9/19	South Dakota*	14	14	11/29	Livingston (Ala.)&	14 34
10/26 at Northern Iowa*	20	27	9/12	St. Thomas	30	6	9/26	MSU Mankato*	35	19		3 . , ,	320 197
11/2 at Montana State	7	18	9/19	at Bemidji State	10	0	10/3	at Augustana*	18	7			
	159	198	9/26	at Morningside*	26	8	10/10	at South Dakota State*	36	3	1976 (1-7-1, 1-5 NCC)	
			10/3	Northern Iowa*	0	34	10/17	North Dakota State*#	3	20	Coach	: Jerry Olson	
1958 (5-3-0, 5-1 NCC)			10/10	at South Dakota State*		28	10/24	at Morningside*	30	18	9/11	Montana State	14 18
NCC CHAMPIONS			10/17		20	13	10/31	Northern Iowa*	41	6	9/18	at Wisconsin	9 45
Coach: Marv Helling			10/24	South Dakota*	21	14	11/7	at Arkansas State	18	23	9/25	at Delaware	17 59
9/13 at Bemidji State	6		1	Montana State	9	7			202	138	10/2	Northern Iowa*	22 24
9/20 Montana State	8		11/7	at Augustana*	48	0					10/9	South Dakota*	7 14
9/27 at Morningside*	25				199	110		6-3-1, 5-2 NCC)				at South Dakota State*	6 28
													4 = 00
10/4 South Dakota*	28		1005	0.1.0.6.1.1166)			l	HAMPIONS			10/23	North Dakota State*#	15 22
10/11 at South Dakota State*	30	12		9-1-0, 6-1 NCC)			Coach	: Jerry Olson	17	15	11/6	at Augustana*	14 10
10/11 at South Dakota State* 10/18 North Dakota State*#	30 36	12 0	Coach	: Marv Helling	20		Coach 9/11	: Jerry Olson at Montana State	17	15	11/6		14 10 13 13
10/11 at South Dakota State* 10/18 North Dakota State*# 10/25 Northern Iowa*	30 36 14	12 0 0	Coach 9/11	: Marv Helling Bemidji State	20	6	Coach 9/11 9/18	: Jerry Olson at Montana State Montana	14	27	11/6	at Augustana*	14 10
10/11 at South Dakota State* 10/18 North Dakota State*#	30 36 14 10	12 0 0 23	Coach 9/11 9/18	: Marv Helling Bemidji State Augustana*	22	13	Coach 9/11 9/18 9/25	: Jerry Olson at Montana State Montana at MSU Mankato*	14 10	27 13	11/6 11/13	at Augustana* at Morningside*	14 10 13 13
10/11 at South Dakota State* 10/18 North Dakota State*# 10/25 Northern Iowa*	30 36 14	12 0 0 23	<u>Coach</u> 9/11 9/18 9/25	: Marv Helling Bemidji State Augustana* Morningside*	22 37	13 14	Coach 9/11 9/18 9/25 10/2	at Montana State Montana at MSU Mankato* Augustana*	14 10 26	27 13 10	11/6 11/13	at Augustana* at Morningside* 4-6-1, 3-4-1 NCC)	14 10 13 13
10/11 at South Dakota State* 10/18 North Dakota State*# 10/25 Northern Iowa* 11/1 at Augustana*	30 36 14 10	12 0 0 23	Coach 9/11 9/18 9/25 10/2	: Marv Helling Bemidji State Augustana* Morningside* at Northern Iowa*	22 37 34	13 14 0	Coach 9/11 9/18 9/25 10/2 10/9	at Montana State Montana at MSU Mankato* Augustana* South Dakota State*#	14 10 26 35	27 13 10 7	11/6 11/13 1977 (Coach:	at Augustana* at Morningside* 4-6-1, 3-4-1 NCC) : Jerry Olson	14 10 13 13 117 233
10/11 at South Dakota State* 10/18 North Dakota State*# 10/25 Northern lowa* 11/1 at Augustana* 1959 (2-5-1, 1-4-1 NCC)	30 36 14 10	12 0 0 23	Coach 9/11 9/18 9/25 10/2 10/9	: Marv Helling Bemidji State Augustana* Morningside* at Northern lowa* South Dakota State*#	22 37	13 14	Coach 9/11 9/18 9/25 10/2 10/9 10/16	at Montana State Montana at MSU Mankato* Augustana* South Dakota State*# at North Dakota State*	14 10 26 35	27 13 10	11/6 11/13	at Augustana* at Morningside* 4-6-1, 3-4-1 NCC) : Jerry Olson Moorhead State	14 10 13 13 117 233 21 18
10/11 at South Dakota State* 10/18 North Dakota State*# 10/25 Northern Iowa* 11/1 at Augustana*	30 36 14 10	12 0 0 23 85	Coach 9/11 9/18 9/25 10/2 10/9	: Marv Helling Bemidji State Augustana* Morningside* at Northern Iowa*	22 37 34 14	13 14 0 7	Coach 9/11 9/18 9/25 10/2 10/9 10/16	at Montana State Montana at MSU Mankato* Augustana* South Dakota State*#	14 10 26 35 23	27 13 10 7 7	11/6 11/13 1977 (Coach: 9/3	at Augustana* at Morningside* 4-6-1, 3-4-1 NCC) : Jerry Olson	14 10 13 13 117 233
10/11 at South Dakota State* 10/18 North Dakota State*# 10/25 Northern lowa* 11/1 at Augustana* 1959 (2-5-1, 1-4-1 NCC) Coach: Marv Helling	30 36 14 10 157	12 0 0 23 85	Coach 9/11 9/18 9/25 10/2 10/9 10/16 10/23	: Marv Helling Bemidji State Augustana* Morningside* at Northern lowa* South Dakota State*# at North Dakota State*	22 37 34 14 3	13 14 0 7 6	Coach 9/11 9/18 9/25 10/2 10/9 10/16 10/23	at Montana State Montana at MSU Mankato* Augustana* South Dakota State*# at North Dakota State* Morningside*	14 10 26 35 23 59	27 13 10 7 7 7	11/6 11/13 1977 (A Coach: 9/3 9/10	at Augustana* at Morningside* 4-6-1, 3-4-1 NCC) : Jerry Olson Moorhead State at Montana State	14 10 13 13 117 233 21 18 7 21
10/11 at South Dakota State* 10/18 North Dakota State*# 10/25 Northern lowa* 11/1 at Augustana* 1959 (2-5-1, 1-4-1 NCC) Coach: Marv Helling 9/12 at Montana	30 36 14 10 157	12 0 0 23 85	Coach 9/11 9/18 9/25 10/2 10/9 10/16 10/23	: Marv Helling Bemidji State Augustana* Morningside* at Northern Iowa* South Dakota State*# at North Dakota State* at South Dakota*	22 37 34 14 3	13 14 0 7 6 7	Coach 9/11 9/18 9/25 10/2 10/9 10/16 10/23 10/30 11/6	at Montana State Montana at MSU Mankato* Augustana* South Dakota State*# at North Dakota State* Morningside* at Northern Iowa*	14 10 26 35 23 59 23	27 13 10 7 7 7 10	11/6 11/13 1977 (A Coach: 9/3 9/10 9/17	at Augustana* at Morningside* 4-6-1, 3-4-1 NCC) : Jerry Olson Moorhead State at Montana State St. Cloud State*	14 10 13 13 117 233 21 18 7 21 21 14
10/11 at South Dakota State* 10/18 North Dakota State*# 10/25 Northern lowa* 11/1 at Augustana* 1959 (2-5-1, 1-4-1 NCC) Coach: Marv Helling 9/12 at Montana 9/19 Augustana* 9/26 Morningside* 10/3 at South Dakota*	30 36 14 10 157 27 22	12 0 0 23 85	Coach 9/11 9/18 9/25 10/2 10/9 10/16 10/23 10/30 11/6	: Marv Helling Bemidji State Augustana* Morningside* at Northern lowa* South Dakota State*# at North Dakota State* at South Dakota State at South Dakota* at Montana State	22 37 34 14 3 33 21 27	13 14 0 7 6 7 12 0 20	Coach 9/11 9/18 9/25 10/2 10/9 10/16 10/23 10/30 11/6	at Montana State Montana at MSU Mankato* Augustana* South Dakota State*# at North Dakota State* Morningside* at Northern lowa* at South Dakota* at Nevada-Las Vegas	14 10 26 35 23 59 23 21	27 13 10 7 7 7 10 29 17	11/6 11/13 1977 (A Coach: 9/3 9/10 9/17 9/24	at Augustana* at Morningside* 4-6-1, 3-4-1 NCC) : Jerry Olson Moorhead State at Montana State St. Cloud State* Morningside*	14 10 13 13 117 233 21 18 7 21 21 14 12 14 6 9 20 0
10/11 at South Dakota State* 10/18 North Dakota State*# 10/25 Northern lowa* 11/1 at Augustana* 1959 (2-5-1, 1-4-1 NCC) Coach: Marv Helling 9/12 at Montana 9/19 Augustana* 9/26 Morningside* 10/3 at South Dakota* 10/10 South Dakota State*#	30 36 14 10 157 27 22 6 14 0	12 0 0 23 85 19 22 24 31 6	Coach 9/11 9/18 9/25 10/2 10/9 10/16 10/23 10/30 11/6	: Marv Helling Bemidji State Augustana* Morningside* at Northern lowa* South Dakota State*# at North Dakota State* at South Dakota* at Montana State at Idaho State*	22 37 34 14 3 33 21 27	13 14 0 7 6 7 12 0 20	Coach 9/11 9/18 9/25 10/2 10/9 10/16 10/23 10/30 11/6 11/13	at Montana State Montana at MSU Mankato* Augustana* South Dakota State*# at North Dakota State* Morningside* at Northern Iowa* at South Dakota* at Nouth Dakota State*	14 10 26 35 23 59 23 21 17	27 13 10 7 7 7 10 29 17	11/6 11/13 1977 (coach: 9/3 9/10 9/17 9/24 10/1 10/8 10/15	at Augustana* at Morningside* 4-6-1, 3-4-1 NCC) : Jerry Olson Moorhead State at Montana State St. Cloud State* Morningside* at Northern lowa* at South Dakota* South Dakota State*#	14 10 13 13 117 233 21 18 7 21 21 14 12 14 6 9 20 0 6 6
10/11 at South Dakota State* 10/18 North Dakota State*# 10/25 Northern lowa* 11/1 at Augustana* 1959 (2-5-1, 1-4-1 NCC) Coach: Marv Helling 9/12 at Montana 9/19 Augustana* 9/26 Morningside* 10/3 at South Dakota State*# 10/17 at North Dakota State*#	27 22 6 14 0 20	12 0 0 23 85 19 22 24 31 6 15	Coach 9/11 9/18 9/25 10/2 10/9 10/16 10/23 10/30 11/6 11/27	: Marv Helling Bemidji State Augustana* Morningside* at Northern lowa* South Dakota State*# at North Dakota State* at South Dakota* at Montana State at Idaho State* Northern Illinois (MWB)	22 37 34 14 3 33 21 27) 37	13 14 0 7 6 7 12 0 20	Coach 9/11 9/18 9/25 10/2 10/9 10/16 10/23 10/30 11/6 11/13	at Montana State Montana at MSU Mankato* Augustana* South Dakota State*# at North Dakota State* Morningside* at Northern lowa* at South Dakota* at Nevada-Las Vegas	14 10 26 35 23 59 23 21 17	27 13 10 7 7 7 10 29 17	11/6 11/13 1977 (coach: 9/3 9/10 9/17 9/24 10/1 10/8 10/15 10/22	at Augustana* at Morningside* 4-6-1, 3-4-1 NCC) : Jerry Olson Moorhead State at Montana State St. Cloud State* Morningside* at Northern lowa* at South Dakota State*# at North Dakota State*# at North Dakota State*#	14 10 13 13 117 233 21 18 7 21 21 14 12 14 6 9 20 0 6 6 20 45
10/11 at South Dakota State* 10/18 North Dakota State*# 10/25 Northern lowa* 11/1 at Augustana* 1959 (2-5-1, 1-4-1 NCC) Coach: Marv Helling 9/12 at Montana 9/19 Augustana* 9/26 Morningside* 10/3 at South Dakota State*# 10/17 at North Dakota State*# 10/17 at North Dakota State* 10/24 at Northern lowa*	30 36 14 10 157 27 22 6 14 0 20 9	12 0 0 23 85 19 22 24 31 6 15 14	Coach 9/11 9/18 9/25 10/2 10/9 10/16 10/23 10/30 11/6 11/27	: Marv Helling Bemidji State Augustana* Morningside* at Northern lowa* South Dakota State*# at North Dakota State* at South Dakota* at Montana State at Idaho State* Northern Illinois (MWB)	22 37 34 14 3 33 21 27) 37	13 14 0 7 6 7 12 0 20	Coach 9/11 9/18 9/25 10/2 10/9 10/16 10/23 10/30 11/6 11/13	at Montana State Montana at MSU Mankato* Augustana* South Dakota State*# at North Dakota State* Morningside* at Northern Iowa* at South Dakota* at Nevada-Las Vegas	14 10 26 35 23 59 23 21 17	27 13 10 7 7 7 10 29 17	11/6 11/13 1977 (coach: 9/3 9/10 9/17 9/24 10/1 10/8 10/15 10/22 10/29	at Augustana* at Morningside* 4-6-1, 3-4-1 NCC) : Jerry Olson Moorhead State at Montana State St. Cloud State* Morningside* at Northern lowa* at South Dakota* South Dakota State*# at North Dakota State* at North Dakota State* at Nebraska-Omaha*	14 10 13 13 117 233 21 18 7 21 21 14 12 14 6 9 20 0 6 6 6 20 45 14 17
10/11 at South Dakota State* 10/18 North Dakota State*# 10/25 Northern lowa* 11/1 at Augustana* 1959 (2-5-1, 1-4-1 NCC) Coach: Marv Helling 9/12 at Montana 9/19 Augustana* 9/26 Morningside* 10/3 at South Dakota State*# 10/17 at North Dakota State*#	27 22 6 14 0 20 9	12 0 0 23 85 19 22 24 31 6 15 14 35	Coach 9/11 9/18 9/25 10/2 10/9 10/16 10/23 10/30 11/6 11/27	: Marv Helling Bemidji State Augustana* Morningside* at Northern Iowa* South Dakota State*# at North Dakota State* at South Dakota* at Montana State at Idaho State* Northern Illinois (MWB)	22 37 34 14 3 33 21 27) 37	13 14 0 7 6 7 12 0 20	Coach 9/11 9/18 9/25 10/2 10/9 10/16 10/23 10/30 11/6 11/13 1972 (NCC C Coach	at Montana State Montana at MSU Mankato* Augustana* South Dakota State*# at North Dakota State* Morningside* at Northern lowa* at South Dakota* at Nevada-Las Vegas 10-1-0, 6-1 NCC) HAMPIONS : Jerry Olson	14 10 26 35 23 59 23 21 17	27 13 10 7 7 7 10 29 17 142	11/6 11/13 1977 (c Coach: 9/3 9/10 9/17 9/24 10/1 10/8 10/15 10/22 10/29 11/5	at Augustana* at Morningside* 4-6-1, 3-4-1 NCC) : Jerry Olson Moorhead State at Montana State St. Cloud State* Morningside* at Northern lowa* at South Dakota State* at North Dakota State* at North Dakota State* at Nebraska-Omaha* Augustana*	14 10 13 13 117 233 21 18 7 21 21 14 12 14 6 9 20 0 6 6 9 20 45 14 17 24 13
10/11 at South Dakota State* 10/18 North Dakota State*# 10/25 Northern lowa* 11/1 at Augustana* 1959 (2-5-1, 1-4-1 NCC) Coach: Marv Helling 9/12 at Montana 9/19 Augustana* 9/26 Morningside* 10/3 at South Dakota State*# 10/17 at North Dakota State*# 10/17 at North Dakota State* 10/24 at Northern lowa*	27 22 6 14 0 20 9	12 0 0 23 85 19 22 24 31 6 15 14	Coach 9/11 9/18 9/25 10/2 10/9 10/16 10/23 10/30 11/6 11/27 1966 (NCC C Coach	: Marv Helling Bemidji State Augustana* Morningside* at Northern Iowa* South Dakota State*# at North Dakota State* at South Dakota* at Montana State at Idaho State* Northern Illinois (MWB) 8-2-0, 5-1 NCC) HAMPIONS : Marv Helling	22 37 34 14 3 33 21 27) 37 248	13 14 0 7 6 7 12 0 20 85	Coach 9/11 9/18 9/25 10/2 10/9 10/16 10/23 10/30 11/6 11/13 1972 (NCC C Coach 9/9	at Montana State Montana at MSU Mankato* Augustana* South Dakota State*# at North Dakota State* Morningside* at Northern Iowa* at South Dakota* at Nevada-Las Vegas 10-1-0, 6-1 NCC) HAMPIONS : Jerry Olson Montana State	14 10 26 35 23 59 23 21 17 245	27 13 10 7 7 7 10 29 17 142	11/6 11/13 1977 (c Coach: 9/3 9/10 9/17 9/24 10/1 10/8 10/15 10/22 10/29 11/5	at Augustana* at Morningside* 4-6-1, 3-4-1 NCC) : Jerry Olson Moorhead State at Montana State St. Cloud State* Morningside* at Northern lowa* at South Dakota* South Dakota State*# at North Dakota State* at North Dakota State* at Nebraska-Omaha*	14 10 13 13 117 233 21 18 7 21 21 14 12 14 6 9 20 0 6 6 20 45 14 17 24 13 14 38
10/11 at South Dakota State* 10/18 North Dakota State*# 10/25 Northern Iowa* 11/1 at Augustana* 1959 (2-5-1, 1-4-1 NCC) Coach: Marv Helling 9/12 at Montana 9/19 Augustana* 9/26 Morningside* 10/3 at South Dakota State*# 10/10 South Dakota State*# 10/17 at North Dakota State*# 10/24 at Northern Iowa* 10/31 at Montana State	27 22 6 14 0 20 9	12 0 0 23 85 19 22 24 31 6 15 14 35	Coach 9/11 9/18 9/25 10/2 10/9 10/16 10/23 11/30 11/6 11/27 1966 (NCC C Coach 9/17	: Marv Helling Bemidji State Augustana* Morningside* at Northern lowa* South Dakota State*# at North Dakota State* at South Dakota* at Montana State at Idaho State* Northern Illinois (MWB) 8-2-0, 5-1 NCC) HAMPIONS : Mary Helling at Montana	22 37 34 14 3 33 21 27) 37 248	13 14 0 7 6 7 12 0 20 85	Coach 9/11 9/18 9/25 10/2 10/9 10/16 10/23 10/30 11/6 11/13 1972 (NCC C Coach 9/9 9/16	at Montana State Montana at MSU Mankato* Augustana* South Dakota State*# at North Dakota State* Morningside* at Northern Iowa* at South Dakota* at Nevada-Las Vegas 10-1-0, 6-1 NCC) HAMPIONS Jerry Olson Montana State at Montana	14 10 26 35 23 59 23 21 17 245	27 13 10 7 7 7 10 29 17 142	11/6 11/13 1977 (c Coach: 9/3 9/10 9/17 9/24 10/1 10/8 10/15 10/22 10/29 11/5	at Augustana* at Morningside* 4-6-1, 3-4-1 NCC) : Jerry Olson Moorhead State at Montana State St. Cloud State* Morningside* at Northern lowa* at South Dakota State* at North Dakota State* at North Dakota State* at Nebraska-Omaha* Augustana*	14 10 13 13 117 233 21 18 7 21 21 14 12 14 6 9 20 0 6 6 9 20 45 14 17 24 13
10/11 at South Dakota State* 10/18 North Dakota State*# 10/25 Northern lowa* 11/1 at Augustana* 1959 (2-5-1, 1-4-1 NCC) Coach: Marv Helling 9/12 at Montana 9/19 Augustana* 9/26 Morningside* 10/3 at South Dakota State*# 10/10 South Dakota State*# 10/17 at North Dakota State*# 10/24 at Northern lowa* 10/31 at Montana State	27 22 6 14 0 20 9	12 0 0 23 85 19 22 24 31 6 15 14 35	9/11 9/18 9/25 10/2 10/9 10/16 10/23 10/30 11/6 11/27 1966 (NCC C Coach 9/17 9/24	: Marv Helling Bemidji State Augustana* Morningside* at Northern lowa* South Dakota State*# at North Dakota State* at South Dakota* at Montana State at Idaho State* Northern Illinois (MWB) 8-2-0, 5-1 NCC) HAMPIONS : Marv Helling at Montana Idaho State	22 37 34 14 3 33 21 27 37 248	13 14 0 7 6 7 12 0 20 85	Coach 9/11 9/18 9/25 10/2 10/9 10/16 10/23 10/30 11/6 11/13 1972 (NCC C Coach 9/9 9/16 9/23	at Montana State Montana at MSU Mankato* Augustana* South Dakota State*# at North Dakota State* Morningside* at Northern Iowa* at South Dakota* at Nevada-Las Vegas 10-1-0, 6-1 NCC) HAMPIONS : Jerry Olson Montana State at Montana South Dakota*	14 10 26 35 23 59 23 21 17 245	27 13 10 7 7 7 10 29 17 142	11/6 11/13 1977 (coach: 9/3 9/10 9/17 9/24 10/1 10/8 10/15 10/22 10/29 11/5 11/12	at Augustana* at Morningside* 4-6-1, 3-4-1 NCC) : Jerry Olson Moorhead State at Montana State St. Cloud State* Morningside* at Northern lowa* at South Dakota* South Dakota State*# at North Dakota State*# at North Dakota State* at Nebraska-Omaha* Augustana* at Nevada-Las Vegas	14 10 13 13 117 233 21 18 7 21 21 14 12 14 6 9 20 0 6 6 20 45 14 17 24 13 14 38
10/11 at South Dakota State* 10/18 North Dakota State*# 10/25 Northern lowa* 11/1 at Augustana* 1959 (2-5-1, 1-4-1 NCC) Coach: Marv Helling 9/12 at Montana 9/19 Augustana* 9/26 Morningside* 10/3 at South Dakota State*# 10/10 South Dakota State*# 10/17 at North Dakota State* 10/24 at Northern lowa* 10/31 at Montana State 1960 (4-3-1, 4-1 NCC) Coach: Marv Helling	27 22 6 14 0 20 9 14	12 0 0 23 85 19 22 24 31 6 15 14 35 166	9/11 9/18 9/25 10/2 10/9 10/16 10/23 10/30 11/6 11/27 1966 (NCC C Coach 9/17 9/24 10/1	: Marv Helling Bemidji State Augustana* Morningside* at Northern lowa* South Dakota State*# at North Dakota State* at South Dakota* at Montana State at Idaho State* Northern Illinois (MWB) 8-2-0, 5-1 NCC) HAMPIONS : Marv Helling at Montana Idaho State Northern lowa*	22 37 34 14 3 33 21 27) 37 248	13 14 0 7 6 7 12 0 20 85	Coach 9/11 9/18 9/25 10/2 10/9 10/16 10/23 10/30 11/6 11/13 1972 (NCC C Coach 9/9 9/16 9/23 9/30	at Montana State Montana at MSU Mankato* Augustana* South Dakota State*# at North Dakota State* Morningside* at Northern lowa* at South Dakota* at Nevada-Las Vegas 10-1-0, 6-1 NCC) HAMPIONS : Jerry Olson Montana State at Montana South Dakota* at Augustana*	14 10 26 35 23 59 23 21 17 245	27 13 10 7 7 7 10 29 17 142	11/6 11/13 1977 (Coach: 9/3 9/10 9/17 9/24 10/1 10/8 10/15 10/22 10/29 11/5 11/12	at Augustana* at Morningside* 4-6-1, 3-4-1 NCC) : Jerry Olson Moorhead State at Montana State St. Cloud State* Morningside* at Northern lowa* at South Dakota* South Dakota State*# at North Dakota State*# at North Dakota State* at Nebraska-Omaha* Augustana* at Nevada-Las Vegas	14 10 13 13 117 233 21 18 7 21 21 14 12 14 6 9 20 0 6 6 20 45 14 17 24 13 14 38
10/11 at South Dakota State* 10/18 North Dakota State*# 10/25 Northern lowa* 11/1 at Augustana* 1959 (2-5-1, 1-4-1 NCC) Coach: Marv Helling 9/12 at Montana 9/19 Augustana* 9/26 Morningside* 10/3 at South Dakota State*# 10/17 South Dakota State*# 10/17 at North Dakota State*# 10/24 at Northern lowa* 10/31 at Montana State 1960 (4-3-1, 4-1 NCC) Coach: Marv Helling 9/10 Montana	27 22 6 14 0 0 20 14 112	12 0 0 23 85 19 22 24 31 6 15 14 35 166	Coach 9/11 9/18 9/25 10/2 10/9 10/16 10/23 10/30 11/6 11/27 1966 (NCC C Coach 9/17 9/24 10/1 10/8	: Marv Helling Bemidji State Augustana* Morningside* at Northern Iowa* South Dakota State*# at North Dakota State* at South Dakota* at Montana State at Idaho State* Northern Illinois (MWB) 8-2-0, 5-1 NCC) HAMPIONS : Marv Helling at Montana Idaho State Northern Iowa* South Dakota*	22 37 34 14 3 33 21 27) 37 248 30 41 23 31	13 14 0 7 6 7 12 0 20 85	Coach 9/11 9/18 9/25 10/2 10/9 10/16 10/23 10/30 11/6 11/13 1972 (NCC C Coach 9/9 9/16 9/23 9/30 10/7	at Montana State Montana at MSU Mankato* Augustana* South Dakota State*# at North Dakota State* Morningside* at Northern Iowa* at South Dakota* at Nevada-Las Vegas 10-1-0, 6-1 NCC) HAMPIONS : Jerry Olson Montana State at Montana South Dakota* at Augustana* at Morningside*	14 10 26 35 23 59 23 21 17 245 42 42 33 28 69	27 13 10 7 7 7 10 29 17 142 28 14 3 16 0	11/6 11/13 1977 (Coach: 9/3 9/10 9/17 9/24 10/1 10/8 10/15 10/22 10/29 11/5 11/12	at Augustana* at Morningside* 4-6-1, 3-4-1 NCC) : Jerry Olson Moorhead State at Montana State St. Cloud State* Morningside* at Northern lowa* at South Dakota* South Dakota State*# at North Dakota State*# at North Dakota State* at Nebraska-Omaha* Augustana* at Nevada-Las Vegas 5-5-0, 3-4 NCC) : Gene Murphy	14 10 13 13 117 233 21 18 7 21 21 14 12 14 6 9 20 0 6 6 20 45 14 17 24 13 14 38 165 195
10/11 at South Dakota State* 10/18 North Dakota State*# 10/25 Northern Iowa* 11/1 at Augustana* 1959 (2-5-1, 1-4-1 NCC) Coach: Marv Helling 9/12 at Montana 9/16 Morningside* 10/10 South Dakota* 10/10 South Dakota State*# 10/17 at North Dakota State*# 10/24 at Northern Iowa* 10/31 at Montana State 1960 (4-3-1, 4-1 NCC) Coach: Marv Helling 9/10 Montana 9/17 Montana State	27 22 6 14 0 0 20 14 112	12 0 0 23 85 19 22 24 31 6 15 14 35 166	Coach 9/11 9/18 9/25 10/2 10/9 10/16 10/23 10/30 11/6 11/27 1966 (NCC C Coach 9/17 9/24 10/1 10/8 10/15	: Marv Helling Bemidji State Augustana* Morningside* at Northern lowa* South Dakota State*# at North Dakota State* at South Dakota* at Montana State at Idaho State* Northern Illinois (MWB) 8-2-0, 5-1 NCC) HAMPIONS : Marv Helling at Montana Idaho State Northern lowa* South Dakota* at South Dakota State*	22 37 34 14 3 33 21 27 27 27 248	13 14 0 7 6 7 12 0 20 85	Coach 9/11 9/18 9/25 10/2 10/9 10/16 10/23 11/6 11/13 1972 (NCC C Coach 9/9 9/16 9/23 9/30 10/7 10/14	at Montana State Montana at MSU Mankato* Augustana* South Dakota State*# at North Dakota State* Morningside* at Northern Iowa* at South Dakota* at Nevada-Las Vegas 10-1-0, 6-1 NCC) HAMPIONS : Jerry Olson Montana State at Montana South Dakota* at Augustana* at Morningside* at South Dakota State*	14 10 26 35 23 59 23 21 17 245 42 42 33 28 69 51	27 13 10 7 7 7 10 29 17 142 28 14 3 16 0 21	11/6 11/13 1977 (c Coach: 9/3 9/10 9/17 9/24 10/15 10/22 10/29 11/5 11/12 1978 (c Coach: 9/2	at Augustana* at Morningside* 4-6-1, 3-4-1 NCC) : Jerry Olson Moorhead State at Montana State St. Cloud State* Morningside* at Northern lowa* at South Dakota* South Dakota State*# at North Dakota State*# at North Dakota State* at Nebraska-Omaha* Augustana* at Nevada-Las Vegas 5-5-0, 3-4 NCC) : Gene Murphy Moorhead State	14 10 13 13 117 233 21 18 7 21 21 14 12 14 6 9 20 0 6 6 20 45 14 17 24 13 14 38 165 195
10/11 at South Dakota State* 10/18 North Dakota State*# 10/25 Northern Iowa* 11/1 at Augustana* 1959 (2-5-1, 1-4-1 NCC) Coach: Marv Helling 9/12 at Montana 9/19 Augustana* 9/26 Morningside* 10/3 at South Dakota State*# 10/10 South Dakota State*# 10/17 at North Dakota State*# 10/24 at Northern Iowa* 10/31 at Montana State 1960 (4-3-1, 4-1 NCC) Coach: Marv Helling 9/10 Montana 9/17 Montana State 9/24 at Morningside*	27 22 26 14 0 0 20 9 14 112	12 0 0 23 85 19 22 24 31 6 15 14 35 166	Coach 9/11 9/18 9/25 10/2 10/9 10/16 10/23 11/36 11/27 1966 (NCC C Coach 9/17 9/24 10/1 10/8 10/15 10/22	: Marv Helling Bemidji State Augustana* Morningside* at Northern lowa* South Dakota State*# at North Dakota State* at South Dakota State* at Montana State at Idaho State* Northern Illinois (MWB) 8-2-0, 5-1 NCC) HAMPIONS : Marv Helling at Montana Idaho State Northern lowa* South Dakota* at South Dakota State* A South Dakota State* North Dakota State*	22 37 34 14 3 33 21 27 27 37 248	13 14 0 7 6 7 12 0 20 85	Coach 9/11 9/18 9/25 10/2 10/9 10/16 10/23 10/30 11/6 11/13 1972 (NCC C Coach 9/9 9/16 9/23 9/30 10/7 10/14 10/21	at Montana State Montana at MSU Mankato* Augustana* South Dakota State*# at North Dakota State* Morningside* at Northern lowa* at South Dakota* at Nevada-Las Vegas 10-1-0, 6-1 NCC) HAMPIONS : Jerry Olson Montana State at Montana South Dakota* at Augustana* at Morningside* at South Dakota State* Augustana* at Morningside* at South Dakota State* North Dakota State*#	14 10 26 35 23 59 23 21 17 245 42 42 42 42 33 28 69 51 17	27 13 10 7 7 7 7 10 29 17 142	11/6 11/13 1977 (coach: 9/3 9/10 9/17 9/24 10/1 10/8 10/15 10/22 10/29 11/5 11/12 1978 (coach: 9/2 9/9	at Augustana* at Morningside* 4-6-1, 3-4-1 NCC) : Jerry Olson Moorhead State at Montana State St. Cloud State* Morningside* at Northern lowa* at South Dakota* South Dakota State*# at North Dakota State*# at North Dakota State* at Nebraska-Omaha* Augustana* at Nevada-Las Vegas 5-5-0, 3-4 NCC) : Gene Murphy Moorhead State Montana State Montana State	14 10 13 13 117 233 21 18 7 21 21 14 12 14 12 14 6 9 20 0 6 6 20 45 14 17 24 13 14 38 165 195
10/11 at South Dakota State* 10/18 North Dakota State*# 10/25 Northern lowa* 11/1 at Augustana* 1959 (2-5-1, 1-4-1 NCC) Coach: Marv Helling 9/12 at Montana 9/19 Augustana* 10/3 at South Dakota* 10/10 South Dakota State*# 10/17 at North Dakota State*# 10/24 at Northern lowa* 10/31 at Montana State 1960 (4-3-1, 4-1 NCC) Coach: Marv Helling 9/10 Montana 9/17 Montana State 9/24 at Morningside* at Morningside* at Morningside* 1960 (4-3-1, 4-1 NCC) Coach: Marv Helling 9/10 Montana 9/17 Augustana State 9/24 at Morningside* 10/1 at South Dakota*	27 22 22 6 14 0 20 9 14 112	12 0 0 23 85 19 22 24 31 6 15 14 35 166	9/11 9/18 9/25 10/2 10/9 10/16 10/23 10/30 11/6 11/27 1966 (NCC Coach 9/17 9/24 10/1 10/8 10/15 10/22 10/29	: Marv Helling Bemidji State Augustana* Morningside* at Northern lowa* South Dakota State*# at North Dakota State* at South Dakota* at Montana State at Idaho State* Northern Illinois (MWB) 8-2-0, 5-1 NCC) HAMPIONS : Marv Helling at Montana Idaho State Northern lowa* South Dakota* at South Dakota State* North Dakota State* North Dakota State* Montana State	22 37 34 14 3 33 21 27) 37 248 30 41 23 31 43 15 21	13 14 0 7 6 7 12 0 20 85 6 0 10 17 0 18 59	Coach 9/11 9/18 9/25 10/2 10/9 10/16 10/23 10/30 11/6 11/13 1972 (NCC C Coach 9/9 9/16 9/23 9/30 10/7 10/14 10/21 10/28	at Montana State Montana at MSU Mankato* Augustana* South Dakota State*# at North Dakota State* Morningside* at Northern Iowa* at South Dakota* at Nevada-Las Vegas 10-1-0, 6-1 NCC) HAMPIONS Jerry Olson Montana State at Montana South Dakota* at Augustana* at Morningside* at Montingside* at South Dakota State* North Dakota State* North Dakota State*# Northern Iowa*	14 10 26 35 23 59 23 21 17 245 42 42 42 42 33 28 69 51 17 38	27 13 10 7 7 7 7 10 29 17 142 28 14 3 16 0 21 22 9	11/6 11/13 1977 (coach: 9/3 9/10 9/17 9/24 10/1 10/8 10/15 10/22 10/29 11/5 11/12 1978 (coach: 9/2 9/9 9/16	at Augustana* at Morningside* 4-6-1, 3-4-1 NCC) : Jerry Olson Moorhead State at Montana State St. Cloud State* Morningside* at Northern lowa* at South Dakota* South Dakota State*# at North Dakota State*# at North Dakota State* at Nebraska-Omaha* Augustana* at Nevada-Las Vegas 5-5-0, 3-4 NCC) : Gene Murphy Moorhead State Montana State at Eastern Montana	14 10 13 13 117 233 21 18 7 21 21 14 12 14 6 9 20 0 6 6 20 45 14 17 24 13 14 38 165 195 13 3 13 21 55 0
10/11 at South Dakota State* 10/18 North Dakota State*# 10/25 Northern lowa* 11/1 at Augustana* 1959 (2-5-1, 1-4-1 NCC) Coach: Marv Helling 9/12 at Montana 9/19 Augustana* 10/10 South Dakota State*# 10/10 South Dakota State*# 10/17 at North Dakota State*# 10/24 at Northern lowa* 10/31 at Montana State 1960 (4-3-1, 4-1 NCC) Coach: Marv Helling 9/10 Montana 9/17 Montana State 10/1 at South Dakota* 10/10 at South Dakota State* 10/10 Augustana* 10/10 Augustana* 10/24 at Northern lowa* 10/31 at Montana State 10/31 Augustana* 10/31 at South Dakota State*	27 22 6 14 0 20 20 14 112	12 0 0 23 85 19 22 24 31 6 15 14 35 166	9/11 9/18 9/25 10/2 10/9 10/16 10/23 10/30 11/6 11/27 1966 (NCC C Coach 9/17 9/24 10/1 10/8 10/15 10/22 11/5	: Marv Helling Bemidji State Augustana* Morningside* at Northern lowa* South Dakota State*# at North Dakota State* at South Dakota* at Montana State at Idaho State* Northern Illinois (MWB) 8-2-0, 5-1 NCC) HAMPIONS : Marv Helling at Montana Idaho State Northern lowa* South Dakota State* A South Dakota State* North Dakota State* Montana State at Augustana*	22 37 34 14 3 33 21 27) 37 248 30 41 23 31 43 15 21 30	13 14 0 7 6 7 12 0 20 85	Coach 9/11 9/18 9/15 10/2 10/9 10/16 10/23 10/30 11/6 11/13 1972 (NCC C Coach 9/9 9/16 9/23 9/30 10/7 10/14 10/21 10/28 11/4	at Montana State Montana at MSU Mankato* Augustana* South Dakota State*# at North Dakota State* Morningside* at Northern lowa* at South Dakota* at Nevada-Las Vegas 10-1-0, 6-1 NCC) HAMPIONS : Jerry Olson Montana State at Montana South Dakota* at Augustana* at Morningside* at South Dakota State* North Dakota State*# Northern lowa* MSU Mankato*	14 10 26 35 23 21 17 245 42 42 33 28 69 51 17 38 48	27 13 10 7 7 7 7 10 29 17 142 28 14 3 16 0 21 22 9 14	11/6 11/13 1977 (Coach: 9/3 9/10 9/17 9/24 10/1 10/8 10/15 10/22 10/29 11/5 11/12 1978 (Coach: 9/2 9/9 9/16 9/23	at Augustana* at Morningside* 4-6-1, 3-4-1 NCC) : Jerry Olson Moorhead State at Montana State St. Cloud State* Morningside* at Northern lowa* at South Dakota* South Dakota State*# at North Dakota State*# at North Dakota State*# at Nebraska-Omaha* Augustana* at Nevada-Las Vegas 5-5-0, 3-4 NCC) : Gene Murphy Moorhead State Montana State at Eastern Montana Nebraska-Omaha*	14 10 13 13 117 233 21 18 7 21 21 14 12 14 6 9 20 0 6 6 20 45 14 17 24 13 14 38 165 195
10/11 at South Dakota State* 10/18 North Dakota State*# 10/25 Northern lowa* 11/1 at Augustana* 1959 (2-5-1, 1-4-1 NCC) Coach: Marv Helling 9/12 at Montana 9/19 Augustana* 10/3 at South Dakota State*# 10/10 South Dakota State*# 10/17 at North Dakota State*# 10/24 at Northern lowa* 10/31 at Montana State 1960 (4-3-1, 4-1 NCC) Coach: Marv Helling 9/10 Montana 9/17 Montana State 19/24 at Morningside* 10/1 at South Dakota* 10/1 at South Dakota State* 10/1 at South Dakota* 10/8 at South Dakota State*# 10/15 North Dakota State*#	27 22 6 14 0 20 20 9 14 112	12 0 0 23 85 19 22 24 31 6 15 14 35 166	Coach 9/11 9/18 9/25 10/2 10/9 10/16 10/23 10/30 11/6 11/27 1966 (NCC C Coach 9/17 9/24 10/1 10/8 10/15 10/22 10/29 11/5 11/12	: Marv Helling Bemidji State Augustana* Morningside* at Northern lowa* South Dakota State*# at North Dakota State* at Montana State at Idaho State Northern Illinois (MWB) 8-2-0, 5-1 NCC) HAMPIONS : Marv Helling at Montana Idaho State Northern lowa* South Dakota* at South Dakota* at South Dakota* at South Dakota* at South Dakota State* North Dakota State*# Montana State at Augustana* at Morningside*	22 37 34 14 3 33 21 27) 37 248 30 41 23 31 43 15 21 30 62	13 14 0 7 6 7 12 0 20 85 6 0 10 17 0 18 5 9 9 9 9 9 9 0 10 10 10 10 10 10 10 10 10 10 10 10 1	Coach 9/11 9/18 9/15 10/2 10/9 10/16 10/23 10/30 11/6 11/13 1972 (NCC C Coach 9/9 9/16 9/23 9/30 10/7 10/14 10/21 10/28 11/4 11/11	at Montana State Montana at MSU Mankato* Augustana* South Dakota State*# at North Dakota State* Morningside* at Northern lowa* at South Dakota* at Nevada-Las Vegas 10-1-0, 6-1 NCC) HAMPIONS : Jerry Olson Montana State at Montana South Dakota* at Augustana* at Morningside* at South Dakota State* North Dakota State*# North Dakota State*# North Dakota State*# Northern lowa* MSU Mankato* at Nevada, Las Vegas	14 10 26 35 23 25 27 17 245 42 42 33 28 69 51 17 38 48 17	27 13 10 7 7 7 10 29 17 142 28 14 3 16 0 21 22 9 14 13	11/6 11/13 1977 (coach: 9/3 9/10 9/17 9/24 10/15 10/22 10/29 11/5 11/12 1978 (coach: 9/2 9/9 9/16 9/23 9/30	at Augustana* at Morningside* 4-6-1, 3-4-1 NCC) : Jerry Olson Moorhead State at Montana State St. Cloud State* Morningside* at Northern lowa* at South Dakota State*# at North Dakota State*# at North Dakota State* at Nebraska-Omaha* Augustana* at Nevada-Las Vegas 5-5-0, 3-4 NCC) : Gene Murphy Moorhead State Montana State at Eastern Montana Nebraska-Omaha* South Dakota State*	14 10 13 13 117 233 21 18 7 21 21 14 12 14 6 9 20 0 6 6 20 45 14 17 24 13 14 38 165 195 13 3 13 21 55 0 35 22 19 30
10/11 at South Dakota State* 10/18 North Dakota State*# 10/25 Northern lowa* 11/1 at Augustana* 1959 (2-5-1, 1-4-1 NCC) Coach: Marv Helling 9/12 at Montana 9/19 Augustana* 9/26 Morningside* 10/3 at South Dakota State*# 10/17 at North Dakota State*# 10/17 at North Dakota State* 10/24 at Northern lowa* 10/31 at Montana State 1960 (4-3-1, 4-1 NCC) Coach: Marv Helling 9/10 Montana 9/17 Montana State 10/12 at South Dakota* 10/13 at South Dakota* 10/14 Augustana* 10/15 North Dakota State* 10/15 North Dakota State*# 10/22 Northern lowa*	27 22 6 14 0 20 9 14 112 14 6 34 27 27 16 3	12 0 0 23 85 19 22 24 31 6 15 14 35 166	Coach 9/11 9/18 9/25 10/2 10/9 10/16 10/23 10/30 11/6 11/27 1966 (NCC C Coach 9/17 9/24 10/1 10/8 10/15 10/22 10/29 11/5 11/12	: Marv Helling Bemidji State Augustana* Morningside* at Northern lowa* South Dakota State*# at North Dakota State* at South Dakota* at Montana State at Idaho State* Northern Illinois (MWB) 8-2-0, 5-1 NCC) HAMPIONS : Marv Helling at Montana Idaho State Northern lowa* South Dakota State* A South Dakota State* North Dakota State* Montana State at Augustana*	22 37 34 14 3 33 21 27 27 37 248 30 41 23 31 43 52 12 30 62 42	13 14 0 7 6 7 12 0 20 85 6 0 10 17 0 18 5 5 9 0 0 0 10 10 10 10 10 10 10 10 10 10 10	Coach 9/11 9/18 9/15 10/2 10/9 10/16 10/23 10/30 11/6 11/13 1972 (NCC C Coach 9/9 9/16 9/23 9/30 10/7 10/14 10/21 10/28 11/4	at Montana State Montana at MSU Mankato* Augustana* South Dakota State*# at North Dakota State* Morningside* at Northern lowa* at South Dakota* at Nevada-Las Vegas 10-1-0, 6-1 NCC) HAMPIONS : Jerry Olson Montana State at Montana South Dakota* at Augustana* at Morningside* at South Dakota State* North Dakota State* North Dakota State* Northern lowa* MSU Mankato* at Nevada, Las Vegas Cal-Poly-SLO	14 10 26 35 23 21 17 245 42 42 33 28 69 51 17 38 48	27 13 10 7 7 7 7 10 29 17 142 28 14 3 16 0 21 22 9 14	11/6 11/13 1977 (Coach: 9/3 9/10 9/17 9/24 10/1 10/8 10/15 10/22 10/29 11/5 11/12 1978 (Coach: 9/2 9/9 9/16 9/23 9/30 10/7	at Augustana* at Morningside* 4-6-1, 3-4-1 NCC) : Jerry Olson Moorhead State at Montana State St. Cloud State* Morningside* at Northern lowa* at South Dakota State*# at North Dakota State*# at North Dakota State* at Nebraska-Omaha* Augustana* at Nevada-Las Vegas 5-5-0, 3-4 NCC) : Gene Murphy Moorhead State Montana State at Eastern Montana Nebraska-Omaha* South Dakota State* at Eastern Montana Nebraska-Omaha* South Dakota State* at Northern lowa*	14 10 13 13 117 233 21 18 7 21 21 14 12 14 6 9 20 0 6 6 20 45 14 17 24 13 14 38 165 195 13 3 13 21 55 0 35 22 19 30 17 35
10/11 at South Dakota State* 10/18 North Dakota State*# 10/25 Northern lowa* 11/1 at Augustana* 1959 (2-5-1, 1-4-1 NCC) Coach: Marv Helling 9/12 at Montana 9/19 Augustana* 10/10 South Dakota State*# 10/17 at North Dakota State*# 10/17 at North Dakota State*# 10/24 at Northern lowa* 10/31 at Montana State 1960 (4-3-1, 4-1 NCC) Coach: Marv Helling 9/10 Montana State 9/24 at Morningside* 10/17 Montana State 10/18 at South Dakota* 10/18 at South Dakota State* 10/19 Augustana*	27 22 6 14 0 20 9 14 112 14 6 34 27 16 3 3 18	12 0 0 23 85 19 22 24 31 6 15 14 35 166	Coach 9/11 9/18 9/25 10/2 10/9 10/16 10/23 10/30 11/6 11/27 1966 (NCC C Coach 9/17 9/24 10/1 10/8 10/15 10/22 10/29 11/5 11/12	: Marv Helling Bemidji State Augustana* Morningside* at Northern lowa* South Dakota State*# at North Dakota State* at Montana State at Idaho State Northern Illinois (MWB) 8-2-0, 5-1 NCC) HAMPIONS : Marv Helling at Montana Idaho State Northern lowa* South Dakota* at South Dakota* at South Dakota* at South Dakota* at South Dakota State* North Dakota State*# Montana State at Augustana* at Morningside*	22 37 34 14 3 33 21 27 27 37 248 30 41 23 31 43 52 12 30 62 42	13 14 0 7 6 7 12 0 20 85 6 0 10 17 0 18 5 9 9 9 9 9 9 0 10 10 10 10 10 10 10 10 10 10 10 10 1	Coach 9/11 9/18 9/15 10/2 10/9 10/16 10/23 10/30 11/6 11/13 1972 (NCC C Coach 9/9 9/16 9/23 9/30 10/7 10/14 10/21 10/28 11/4 11/11	at Montana State Montana at MSU Mankato* Augustana* South Dakota State*# at North Dakota State* Morningside* at Northern lowa* at South Dakota* at Nevada-Las Vegas 10-1-0, 6-1 NCC) HAMPIONS : Jerry Olson Montana State at Montana South Dakota* at Augustana* at Morningside* at Augustana* at Morningside* at South Dakota State* North Dakota State* North Dakota State*# Northern lowa* MSU Mankato* at Nevada, Las Vegas Cal-Poly-SLO (Camellia Bowl)	14 10 26 35 23 23 21 17 245 42 42 42 33 28 69 51 17 38 48 17	27 13 10 7 7 7 7 10 29 17 142 28 14 3 16 0 21 22 9 14 13 21	11/6 11/13 1977 (coach: 9/3 9/10 9/17 9/24 10/1 10/8 10/15 10/22 10/29 11/5 11/12 1978 (coach: 9/2 9/9 9/16 9/23 9/30 10/7 10/14	at Augustana* at Morningside* 4-6-1, 3-4-1 NCC) : Jerry Olson Moorhead State at Montana State St. Cloud State* Morningside* at Northern lowa* at South Dakota State*# at North Dakota State*# at North Dakota State*# at Nebraska-Omaha* Augustana* at Nevada-Las Vegas 5-5-0, 3-4 NCC) : Gene Murphy Moorhead State Montana State at Eastern Montana Nebraska-Omaha* South Dakota State* at Northern lowa* at Northern lowa* Augustana*	14 10 13 13 117 233 21 18 7 21 21 14 12 14 12 14 6 9 20 0 6 6 6 20 45 14 17 24 13 14 38 165 195 13 3 13 21 55 0 35 22 19 30 17 35 14 42
10/11 at South Dakota State* 10/18 North Dakota State*# 10/25 Northern lowa* 11/1 at Augustana* 1959 (2-5-1, 1-4-1 NCC) Coach: Marv Helling 9/12 at Montana 9/19 Augustana* 9/26 Morningside* 10/3 at South Dakota State*# 10/17 South Dakota State*# 10/17 at North Dakota State* 10/24 at Northern lowa* 10/31 at Montana State 1960 (4-3-1, 4-1 NCC) Coach: Marv Helling 9/10 Montana 9/17 Montana State 9/24 at Morningside* 10/10 at South Dakota* 10/11 at South Dakota* 10/12 North Dakota State* 10/15 North Dakota State*# 10/22 Northern lowa*	27 22 6 14 0 20 9 14 112 14 6 34 27 16 3 3 18	12 0 0 23 85 19 22 24 31 6 15 14 35 166	Coach 9/11 9/18 9/25 10/2 10/9 10/16 10/23 10/30 11/6 11/27 1966 (NCC Coach 9/17 9/24 10/1 10/8 10/15 10/22 10/29 11/5 11/12 12/10	: Marv Helling Bemidji State Augustana* Morningside* at Northern lowa* South Dakota State*# at North Dakota State* at South Dakota* at Montana State at Idaho State* Northern Illinois (MWB) 8-2-0, 5-1 NCC) HAMPIONS : Marv Helling at Montana Idaho State Northern lowa* South Dakota State* North Dakota State* Montana State at South Dakota State* Montana State at Augustana* at Morningside* Parsons (Pecan Bowl)	22 37 34 14 3 33 21 27 27 37 248 30 41 23 31 43 52 12 30 62 42	13 14 0 7 6 7 12 0 20 85 6 0 10 17 0 18 5 5 9 0 0 0 10 10 10 10 10 10 10 10 10 10 10	Coach 9/11 9/18 9/15 10/2 10/9 10/16 10/23 10/30 11/6 11/13 1972 (NCC C Coach 9/9 9/16 9/23 9/30 10/7 10/14 10/21 10/28 11/4 11/11	at Montana State Montana at MSU Mankato* Augustana* South Dakota State*# at North Dakota State* Morningside* at Northern lowa* at South Dakota* at Nevada-Las Vegas 10-1-0, 6-1 NCC) HAMPIONS : Jerry Olson Montana State at Montana South Dakota* at Augustana* at Morningside* at Augustana* at Morningside* at South Dakota State* North Dakota State* North Dakota State*# Northern lowa* MSU Mankato* at Nevada, Las Vegas Cal-Poly-SLO (Camellia Bowl)	14 10 26 35 23 25 27 17 245 42 42 33 28 69 51 17 38 48 17	27 13 10 7 7 7 7 10 29 17 142 28 14 3 16 0 21 22 9 14 13 21	11/6 11/13 1977 (coach: 9/3 9/10 9/17 9/24 10/1 10/8 10/15 10/22 10/29 11/5 11/12 1978 (coach: 9/2 9/9 9/16 9/23 9/3 9/3 10/7 10/14 10/21	at Augustana* at Morningside* 4-6-1, 3-4-1 NCC) : Jerry Olson Moorhead State at Montana State St. Cloud State* Morningside* at Northern lowa* at South Dakota State*# at North Dakota State*# at North Dakota State* at Nebraska-Omaha* Augustana* at Nevada-Las Vegas 5-5-0, 3-4 NCC) : Gene Murphy Moorhead State Montana State at Eastern Montana Nebraska-Omaha* South Dakota State* at Northern lowa* At Northern lowa* Augustana* North Dakota State*#	14 10 13 13 117 233 21 18 7 21 21 14 12 14 6 9 20 0 6 6 20 45 14 17 24 13 14 38 165 195 13 3 13 21 55 0 35 22 19 30 17 35 14 42 24 21
10/11 at South Dakota State* 10/18 North Dakota State*# 10/25 Northern lowa* 11/1 at Augustana* 1959 (2-5-1, 1-4-1 NCC) Coach: Marv Helling 9/12 at Montana 9/19 Augustana* 10/10 South Dakota State*# 10/10 South Dakota State*# 10/17 at North Dakota State*# 10/17 at North Dakota State*# 10/24 at Northern lowa* 10/31 at Montana State 1960 (4-3-1, 4-1 NCC) Coach: Marv Helling 9/10 Montana 9/17 Montana State 10/10 at South Dakota State* 10/10 North Dakota State* 10/10 North Dakota State* 10/11 North Dakota State* 10/12 North Dakota State*# 10/12 Northern lowa* 10/29 at Augustana	27 22 6 14 0 20 9 14 112 14 6 34 27 16 3 3 18	12 0 0 23 85 19 22 24 31 6 15 14 35 166	9/11 9/18 9/25 10/2 10/9 10/16 10/23 10/30 11/6 11/27 1966 (NCC C Coach 9/17 9/24 10/1 10/8 10/15 10/22 10/29 11/5 11/12 12/10	: Marv Helling Bemidji State Augustana* Morningside* at Northern lowa* South Dakota State*# at North Dakota State* at North Dakota State* at Hontana State at Idaho State* Northern Illinois (MWB) 8-2-0, 5-1 NCC) HAMPIONS : Marv Helling at Montana Idaho State Northern lowa* South Dakota State* Worthern lowa* South Dakota State*# Montana State at Augustana* at Morningside* Parsons (Pecan Bowl)	22 37 34 14 3 33 21 27 27 37 248 30 41 23 31 43 52 12 30 62 42	13 14 0 7 6 7 12 0 20 85 6 0 10 17 0 18 5 5 9 0 0 0 10 10 10 10 10 10 10 10 10 10 10	9/11 9/18 9/25 10/2 10/9 10/16 10/23 10/30 11/6 11/13 1972 (NCC C Coach 9/9 9/16 9/23 9/30 10/7 10/14 10/21 10/28 11/4 11/11 12/9	at Montana State Montana at MSU Mankato* Augustana* South Dakota State*# at North Dakota State* Morningside* at Northern lowa* at South Dakota* at Nevada-Las Vegas 10-1-0, 6-1 NCC) HAMPIONS Jerry Olson Montana State at Montana South Dakota* at Augustana* at Morningside* at South Dakota State*# North Dakota State*# North Dakota State*# Northern lowa* MSU Mankato* at Nevada, Las Vegas Cal-Poly-SLO (Camellia Bowl)	14 10 26 35 23 23 21 17 245 42 42 42 33 28 69 51 17 38 48 17	27 13 10 7 7 7 7 10 29 17 142 28 14 3 16 0 21 22 9 14 13 21	11/6 11/13 1977 (coach: 9/3 9/10 9/17 9/24 10/1 10/8 10/15 10/22 10/29 11/5 11/12 1978 (coach: 9/2 9/9 9/16 9/23 9/30 10/7 10/14 10/21 10/28	at Augustana* at Morningside* 4-6-1, 3-4-1 NCC) : Jerry Olson Moorhead State at Montana State St. Cloud State* Morningside* at Northern lowa* at South Dakota State*# at North Dakota State*# at North Dakota State* at Nebraska-Omaha* Augustana* at Nevada-Las Vegas 5-5-0, 3-4 NCC) : Gene Murphy Moorhead State Montana State at Eastern Montana Nebraska-Omaha* South Dakota State* at Northern lowa* Augustana* Northe Dakota State* at Northern lowa* Augustana* North Dakota State*# at South Dakota State*# at South Dakota State*#	14 10 13 13 117 233 21 18 7 21 21 14 12 14 6 9 20 0 6 6 20 45 14 17 24 13 14 38 165 195 13 3 13 21 55 0 35 22 19 30 17 35 14 42 24 21 7 24
10/11 at South Dakota State* 10/18 North Dakota State*# 10/25 Northern lowa* 11/1 at Augustana* 1959 (2-5-1, 1-4-1 NCC) Coach: Marv Helling 9/12 at Montana 9/19 Augustana* 10/10 South Dakota State*# 10/10 South Dakota State*# 10/17 at North Dakota State*# 10/17 at North Dakota State*# 10/24 at Northern lowa* 10/31 at Montana State 1960 (4-3-1, 4-1 NCC) Coach: Marv Helling 9/10 Montana 9/17 Montana State 10/10 Augustana* 10/10 Montana 10/10 Montana 10/11 Augustana 10/12 Augustana 10/15 North Dakota State*# 10/15 North Dakota State*# 10/15 North Dakota State*# 10/29 at Augustana	27 22 6 14 0 20 9 14 112 14 6 34 27 16 3 3 18	12 0 0 23 85 19 22 24 31 6 15 14 35 166	9/11 9/18 9/25 10/2 10/9 10/16 10/23 10/30 11/6 11/27 1966 (NCC C Coach 9/17 9/24 10/1 10/8 10/15 10/22 11/5 11/12 12/10 1967 (Coach	: Marv Helling Bemidji State Augustana* Morningside* at Northern lowa* South Dakota State*# at North Dakota State* at South Dakota* at Montana State at Idaho State* Northern Illinois (MWB) 8-2-0, 5-1 NCC) HAMPIONS : Marv Helling at Montana Idaho State Northern lowa* South Dakota State* Asouth Dakota State* Montana State at South Dakota State* Montana State at Augustana* at Morningside* Parsons (Pecan Bowl) 4-6-0, 4-2 NCC) : Marv Helling	22 37 34 14 3 3 32 27) 37 248 30 41 23 31 43 31 5 21 30 62 42 338	13 14 0 7 6 7 12 0 20 85 6 0 10 17 0 18 5 9 20 0 0 24 154	9/11 9/18 9/25 10/2 10/9 10/16 10/23 10/30 11/6 11/13 1972 (NCC C Coach 9/9 9/16 9/23 9/30 10/7 10/14 10/28 11/4 11/11 12/9	at Montana State Montana at MSU Mankato* Augustana* South Dakota State*# at North Dakota State* Morningside* at Northern lowa* at South Dakota* at Nevada-Las Vegas 10-1-0, 6-1 NCC) HAMPIONS : Jerry Olson Montana State at Montana South Dakota* at Augustana* at Morningside* at South Dakota State*# North Dakota State*# North Dakota State*# Northern lowa* MSU Mankato* at Nevada, Las Vegas Cal-Poly-SLO (Camellia Bowl)	14 10 26 35 23 23 21 17 245 42 42 42 33 28 69 51 17 38 48 17	27 13 10 7 7 7 7 10 29 17 142 28 14 3 16 0 21 22 9 14 13 21	11/6 11/13 1977 (coach: 9/3 9/10 9/17 9/24 10/1 10/8 10/15 10/22 10/29 11/5 11/12 1978 (coach: 9/2 9/9 9/16 9/23 9/3 9/3 10/7 10/14 10/21	at Augustana* at Morningside* 4-6-1, 3-4-1 NCC) : Jerry Olson Moorhead State at Montana State St. Cloud State* Morningside* at Northern lowa* at South Dakota State*# at North Dakota State*# at North Dakota State* at Nebraska-Omaha* Augustana* at Nevada-Las Vegas 5-5-0, 3-4 NCC) : Gene Murphy Moorhead State Montana State at Eastern Montana Nebraska-Omaha* South Dakota State* at Northern lowa* At Northern lowa* Augustana* North Dakota State*#	14 10 13 13 117 233 21 18 7 21 21 14 12 14 6 9 20 0 6 6 20 45 14 17 24 13 14 38 165 195 13 3 13 21 55 0 35 22 19 30 17 35 14 42 24 24 24 24 24 8 3
10/11 at South Dakota State* 10/18 North Dakota State*# 10/25 Northern lowa* 11/1 at Augustana* 1959 (2-5-1, 1-4-1 NCC) Coach: Marv Helling 9/12 at Montana 9/19 Augustana* 10/10 South Dakota State*# 10/10 South Dakota State*# 10/17 at North Dakota State*# 10/17 at North Dakota State*# 10/24 at Northern lowa* 10/31 at Montana State 1960 (4-3-1, 4-1 NCC) Coach: Marv Helling 9/10 Montana 9/17 Montana State 9/14 at Morningside* 10/1 at South Dakota State* 10/10 North Dakota State* 10/15 North Dakota State*# 10/22 Northern lowa* 10/29 at Augustana	27 22 6 14 0 20 9 14 112 14 6 34 27 16 3 3 18	12 0 0 23 85 19 22 24 31 6 15 14 35 166	9/11 9/18 9/25 10/2 10/9 10/16 10/23 10/30 11/6 11/27 1966 (NCC C Coach 9/17 9/24 10/1 10/8 10/15 10/22 10/29 11/5 11/12 12/10	: Marv Helling Bemidji State Augustana* Morningside* at Northern lowa* South Dakota State*# at North Dakota State* at North Dakota* at Hontana State at Idaho State* Northern Illinois (MWB) 8-2-0, 5-1 NCC) HAMPIONS : Marv Helling at Montana Idaho State Northern lowa* South Dakota State* Worthern lowa* South Dakota State*# Montana State at Augustana* at Morningside* Parsons (Pecan Bowl)	22 37 34 14 3 33 21 27 27 37 248 30 41 23 31 43 52 12 30 62 42	13 14 0 7 6 7 12 0 20 85 6 0 10 17 0 18 5 9 20 0 0 22 10 10 10 10 10 10 10 10 10 10 10 10 10	9/11 9/18 9/25 10/2 10/9 10/16 10/23 10/30 11/6 11/13 1972 (NCC C Coach 9/9 9/16 9/23 9/30 10/7 10/14 10/28 11/4 11/11 12/9	at Montana State Montana at MSU Mankato* Augustana* South Dakota State*# at North Dakota State* Morningside* at Northern lowa* at South Dakota* at Nevada-Las Vegas 10-1-0, 6-1 NCC) HAMPIONS Jerry Olson Montana State at Montana South Dakota* at Augustana* at Morningside* at South Dakota State*# North Dakota State*# North Dakota State*# Northern lowa* MSU Mankato* at Nevada, Las Vegas Cal-Poly-SLO (Camellia Bowl)	14 10 26 35 23 23 21 17 245 42 42 42 33 28 69 51 17 38 48 17	27 13 10 7 7 7 7 10 29 17 142 28 14 3 16 0 21 22 9 14 13 21	11/6 11/13 1977 (coach: 9/3 9/10 9/17 9/24 10/1 10/8 10/15 10/22 10/29 11/5 11/12 1978 (coach: 9/2 9/9 9/16 9/23 9/30 10/7 10/14 10/21 10/28	at Augustana* at Morningside* 4-6-1, 3-4-1 NCC) : Jerry Olson Moorhead State at Montana State St. Cloud State* Morningside* at Northern lowa* at South Dakota State*# at North Dakota State*# at North Dakota State* at Nebraska-Omaha* Augustana* at Nevada-Las Vegas 5-5-0, 3-4 NCC) : Gene Murphy Moorhead State Montana State at Eastern Montana Nebraska-Omaha* South Dakota State* at Northern lowa* Augustana* Northe Dakota State* at Northern lowa* Augustana* North Dakota State*# at South Dakota State*# at South Dakota State*#	14 10 13 13 117 233 21 18 7 21 21 14 12 14 6 9 20 0 6 6 20 45 14 17 24 13 14 38 165 195 13 3 13 21 55 0 35 22 19 30 17 35 14 42 24 21 7 24
10/11 at South Dakota State* 10/18 North Dakota State*# 10/25 Northern lowa* 11/1 at Augustana* 1959 (2-5-1, 1-4-1 NCC) Coach: Marv Helling 9/12 at Montana 9/19 Augustana* 10/10 South Dakota State*# 10/10 South Dakota State*# 10/17 at North Dakota State*# 10/17 at North Dakota State*# 10/24 at Northern lowa* 10/31 at Montana State 1960 (4-3-1, 4-1 NCC) Coach: Marv Helling 9/10 Montana 9/17 Montana State 10/1 at South Dakota State* 10/1 at South Dakota State* 10/1 at South Dakota State* 10/15 North Dakota State*# 10/15 North Dakota State*# 10/22 Northern lowa* 10/29 at Augustana	30 36 14 10 157 22 6 14 0 20 9 14 112 14 6 34 27 27 16 3 18 18	12 0 0 23 85 19 22 24 31 6 15 14 35 166	Coach 9/11 9/18 9/25 10/2 10/9 10/16 10/23 10/30 11/6 11/27 1966 (NCC Coach 9/17 9/24 10/1 10/8 10/15 10/22 10/29 11/5 11/12 12/10 1967 (Coach 9/9)	: Marv Helling Bemidji State Augustana* Morningside* at Northern lowa* South Dakota State*# at North Dakota State* at South Dakota* at Montana State at Idaho State* Northern Illinois (MWB) 8-2-0, 5-1 NCC) HAMPIONS : Marv Helling at Montana Idaho State Northern lowa* South Dakota* at South Dakota State* North Dakota State* North Dakota State*# Montana State at Augustana* at Morningside* Parsons (Pecan Bowl) 4-6-0, 4-2 NCC) : Marv Helling at Northern Arizona	22 37 34 14 3 33 21 27) 37 248 30 41 23 31 43 52 21 30 62 42 338	13 14 0 7 6 7 12 0 20 85 6 0 10 17 0 18 59 20 0 24 154	Coach 9/11 9/18 9/25 10/2 10/9 10/16 10/23 10/30 11/6 11/13 1972 (NCC C Coach 9/9 9/16 9/23 9/30 10/7 10/14 10/21 10/28 11/4 11/11 12/9 1973 (Coach	at Montana State Montana at MSU Mankato* Augustana* South Dakota State*# at North Dakota State* Morningside* at Northern lowa* at South Dakota* at Nevada-Las Vegas 10-1-0, 6-1 NCC) HAMPIONS : Jerry Olson Montana State at Montana South Dakota* at Horningside* at South Dakota* at Montana South Dakota* at Montana South Dakota State* North Dakota State*# North Dakota State*# Northern lowa* at Nevada, Las Vegas Cal-Poly-SLO (Camellia Bowl) 6-4-0, 4-3 NCC) : Jerry Olson	14 10 26 35 23 59 23 21 17 245 42 42 42 33 28 69 51 17 38 48 17 38	27 13 10 7 7 7 7 10 29 17 142 28 14 3 16 0 21 22 9 14 13 21	11/6 11/13 1977 (coach: 9/3 9/10 9/17 9/24 10/1 10/8 10/15 10/22 10/29 11/5 11/12 1978 (coach: 9/2 9/9 9/16 9/23 9/30 10/7 10/14 10/21 10/28 11/4	at Augustana* at Morningside* 4-6-1, 3-4-1 NCC) : Jerry Olson Moorhead State at Montana State St. Cloud State* Morningside* at Northern lowa* at South Dakota State*# at North Dakota State*# at North Dakota State* at Nebraska-Omaha* Augustana* at Nevada-Las Vegas 5-5-0, 3-4 NCC) : Gene Murphy Moorhead State Montana State at Eastern Montana Nebraska-Omaha* South Dakota State* at Northern lowa* Augustana* Northe Dakota State* at Northern lowa* Augustana* North Dakota State*# at South Dakota State*# at South Dakota State*#	14 10 13 13 117 233 21 18 7 21 21 14 12 14 6 9 20 0 6 6 20 45 14 17 24 13 14 38 165 195 13 3 13 21 55 0 35 22 19 30 17 35 14 42 24 24 24 24 24 8 3
10/11 at South Dakota State* 10/18 North Dakota State*# 10/25 Northern lowa* 11/1 at Augustana* 1959 (2-5-1, 1-4-1 NCC) Coach: Marv Helling 9/12 at Montana 9/19 Augustana* 10/10 South Dakota State*# 10/10 South Dakota State*# 10/17 at North Dakota State*# 10/24 at Northern lowa* 10/31 at Montana State 1960 (4-3-1, 4-1 NCC) Coach: Marv Helling 9/10 Montana State 10/11 Montana State 10/12 at South Dakota State* 10/12 at South Dakota State* 10/13 Montana State 10/14 at South Dakota State* 10/15 North Dakota State*# 10/16 North Dakota State*# 10/19 at Augustana 1961 (6-3-0, 4-2 NCC) Coach: Marv Helling 9/16 Montana State	30 36 14 10 157 27 22 6 14 0 20 9 14 112 14 6 34 27 16 3 18 18 145	12 0 0 23 85 19 22 24 31 6 15 14 35 166	Coach 9/11 9/18 9/25 10/2 10/9 10/16 10/23 10/30 11/6 11/27 1966 (NCC Coach 9/17 9/24 10/15 10/22 10/29 11/5 11/12 12/10 1967 (Coach 9/99 9/16 10/16	: Marv Helling Bemidji State Augustana* Morningside* at Northern lowa* South Dakota State*# at North Dakota State* at South Dakota* at Montana State at Idaho State* Northern Illinois (MWB) 8-2-0, 5-1 NCC) HAMPIONS : Marv Helling at Montana Idaho State Northern lowa* South Dakota State* North Dakota State* North Dakota State* Montana State at South Dakota State* Montana State at Augustana* at Morningside* Parsons (Pecan Bowl) 4-6-0, 4-2 NCC) : Marv Helling at Northern Arizona Montana	22 37 34 14 3 33 21 27 37 248 30 41 23 31 43 15 21 30 62 42 338	13 14 0 7 6 7 12 0 20 85 6 0 10 17 0 18 59 20 0 0 24 154	Coach 9/11 9/18 9/25 10/2 10/9 10/16 10/23 10/30 11/6 11/13 1972 (NCC C Coach 9/9 9/16 9/23 9/30 10/7 10/14 10/21 10/28 11/4 11/11 12/9 1973 (Coach 9/8	at Montana State Montana at MSU Mankato* Augustana* South Dakota State*# at North Dakota State* Morningside* at Northern Iowa* at Nevada-Las Vegas 10-1-0, 6-1 NCC) HAMPIONS : Jerry Olson Montana State at Montana South Dakota* at Augustana* at Morningside* at South Dakota State* North Dakota State* North Dakota State* North Dakota State* North Dakota State*# Northern Iowa* MSU Mankato* at Nevada, Las Vegas Cal-Poly-SLO (Camellia Bowl) 6-4-0, 4-3 NCC) : Jerry Olson at MSU Mankato*	14 10 26 35 23 23 21 17 245 42 42 42 33 32 869 51 17 38 48 17 38	27 13 10 7 7 7 10 29 17 142 28 14 3 16 0 21 22 9 14 13 21	11/6 11/13 1977 (coach: 9/3 9/10 9/17 9/24 10/1 10/8 10/15 10/22 10/29 11/5 11/12 1978 (coach: 9/2 9/9 9/16 9/23 9/30 10/7 10/14 10/21 10/28 11/4	at Augustana* at Morningside* 4-6-1, 3-4-1 NCC) : Jerry Olson Moorhead State at Montana State St. Cloud State* Morningside* at Northern lowa* at South Dakota State*# at North Dakota State*# at Nebraska-Omaha* Augustana* at Nevada-Las Vegas 5-5-0, 3-4 NCC) : Gene Murphy Moorhead State Montana State at Eastern Montana Nebraska-Omaha* South Dakota State* at Augustana* at Northern lowa* Augustana* North Dakota State* at Northern lowa* Augustana* North Dakota State*# at South Dakota State*# at South Dakota State*# at South Dakota* at Morningside*	14 10 13 13 117 233 21 18 7 21 21 14 12 14 6 9 20 0 6 6 20 45 14 17 24 13 14 38 165 195 13 3 13 21 55 0 35 22 19 30 17 35 14 42 24 24 24 24 24 8 3
10/11 at South Dakota State* 10/18 North Dakota State*# 10/25 Northern Iowa* 11/1 at Augustana* 1959 (2-5-1, 1-4-1 NCC) Coach: Marv Helling 9/12 at Montana 9/19 Augustana* 10/10 South Dakota State*# 10/10 South Dakota State*# 10/17 at North Dakota State*# 10/17 at North Dakota State*# 10/24 at Northern Iowa* 10/31 at Montana State 1960 (4-3-1, 4-1 NCC) Coach: Marv Helling 9/10 Montana State 10/10 Augustana* 10/10 South Dakota State*# 10/31 at Montana State 10/31 at Montana State 10/10 North Dakota State*# 10/15 North Dakota State*# 10/15 North Dakota State*# 10/16 North Dakota State*# 10/29 at Augustana 1961 (6-3-0, 4-2 NCC) Coach: Marv Helling 9/16 Montana State 9/23 at Nebraska 9/30 Morningside* 10/7 at South Dakota*	30 36 14 10 157 27 22 6 14 0 20 9 14 112 14 6 34 27 16 3 18 145	12 0 0 23 85 19 22 24 31 6 15 14 35 166	Coach 9/11 9/18 9/25 10/2 10/9 10/16 10/23 10/30 11/6 11/27 1966 (NCC C Coach 9/17 9/24 10/1 10/8 10/15 10/22 10/29 11/5 11/12 12/10 1967 (Coach 9/9 9/16 9/23	: Marv Helling Bemidji State Augustana* Morningside* at Northern lowa* South Dakota State*# at North Dakota State* at North Dakota State* at Hontana State at Idaho State* Northern Illinois (MWB) 8-2-0, 5-1 NCC) HAMPIONS : Marv Helling at Montana Idaho State Northern lowa* South Dakota State*# Montana State at South Dakota State*# Montana State at Augustana* at Morningside* Parsons (Pecan Bowl) 4-6-0, 4-2 NCC) : Marv Helling at Northern Arizona Montana Morningside* at Northern lowa* at South Dakota* at Northern Arizona Montana Morningside* at Northern lowa* at South Dakota*	22 37 34 14 3 33 21 27) 37 248 30 41 23 31 43 15 21 23 30 62 42 338	13 14 0 7 6 7 12 0 20 85 85 6 0 10 17 0 2 2 0 0 2 2 0 1 2 0 1 2 1 1 1 1 1 1 1	Coach 9/11 9/18 9/25 10/2 10/9 10/16 10/23 10/30 11/6 11/13 1972 (NCC C Coach 9/9 9/16 9/23 9/30 10/7 10/14 10/21 10/28 11/4 11/11 12/9 1973 (Coach 9/8 9/15	at Montana State Montana at MSU Mankato* Augustana* South Dakota State*# at North Dakota State* Morningside* at Northern lowa* at South Dakota* at Nevada-Las Vegas 10-1-0, 6-1 NCC) HAMPIONS Jerry Olson Montana State at Montana South Dakota* at Augustana* at Morningside* at South Dakota State*# North Dakota State*# Northern lowa* MSU Mankato* at Nevada, Las Vegas Cal-Poly-SLO (Camellia Bowl) 6-4-0, 4-3 NCC) : Jerry Olson at MSU Mankato* MONTANA MONTANA AUGUSTANA AUGUSTANA MONTANA AUGUSTANA AUGUSTAN	14 10 26 35 23 23 21 17 245 42 42 42 42 33 28 69 51 17 38 48 17 38 42 3 3	27 13 10 7 7 7 7 10 29 17 142 28 14 3 16 0 21 22 9 14 13 21 161	11/6 11/13 1977 (coach: 9/3 9/10 9/17 9/24 10/1 10/8 10/15 10/22 10/29 11/5 11/12 1978 (coach: 9/2 9/9 9/16 9/23 9/3 9/3 10/7 10/14 10/21 10/28 11/4	at Augustana* at Morningside* 4-6-1, 3-4-1 NCC) : Jerry Olson Moorhead State at Montana State St. Cloud State* Morningside* at Northern lowa* at South Dakota State*# at North Dakota State*# at Nebraska-Omaha* Augustana* at Nevada-Las Vegas 5-5-0, 3-4 NCC) : Gene Murphy Moorhead State Montana State at Eastern Montana Nebraska-Omaha* South Dakota State* at Eastern Montana Nebraska-Omaha* South Dakota State at South Dakota State* at Northern lowa* Augustana* North Dakota State*# at South Dakota* at Morningside*	14 10 13 13 117 233 21 18 7 21 21 14 12 14 6 9 20 0 6 6 20 45 14 17 24 13 165 195 13 3 14 38 165 195 14 42 24 21 7 24 48 3 245 201
10/11 at South Dakota State* 10/18 North Dakota State*# 10/25 Northern lowa* 11/1 at Augustana* 1959 (2-5-1, 1-4-1 NCC) Coach: Marv Helling 9/12 at Montana 9/19 Augustana* 10/10 South Dakota State*# 10/10 South Dakota State*# 10/17 at North Dakota State*# 10/17 at North Dakota State*# 10/24 at Northern lowa* 10/31 at Montana State 1960 (4-3-1, 4-1 NCC) Coach: Marv Helling 9/10 Montana 9/17 Montana State 10/10 Augustana* 10/10 Montana 10/10 Montana 10/10 Montana 10/10 Montana 10/11 Augustana 1961 (6-3-0, 4-2 NCC) Coach: Marv Helling 10/29 at Augustana 1961 (6-3-0, 4-2 NCC) Coach: Marv Helling 9/16 Montana State 10/29 at Nebraska 10/10 Morningside* 10/10 Montana State 10/29 at Nebraska 10/20 Augustana	30 36 14 10 157 22 6 14 0 20 9 14 112 14 6 34 27 27 16 3 18 145	12 0 0 23 85 19 22 24 31 6 15 14 35 166	Coach 9/11 9/18 9/25 10/2 10/9 10/16 10/23 10/30 11/6 11/27 1966 (NCC Coach 9/17 10/18 10/15 10/22 10/29 11/5 11/12 12/10 1967 (Coach 9/9 9/16 9/23 9/30 10/7 10/14 10/14 10/14 10/15 10/14 10/15	: Marv Helling Bemidji State Augustana* Morningside* at Northern lowa* South Dakota State*# at North Dakota State* at South Dakota* at Montana State at Idaho State* Northern Illinois (MWB) 8-2-0, 5-1 NCC) HAMPIONS : Marv Helling at Montana Idaho State Northern lowa* South Dakota State*# Montana State at South Dakota State*# Montana State at Augustana* at Morningside* Parsons (Pecan Bowl) 4-6-0, 4-2 NCC) : Marv Helling at Northern Arizona Montana Morningside* at Northern lowa* at South Dakota* South Dakota State*#	22 37 34 14 3 3 33 21 27) 37 248 30 41 23 31 43 52 42 338	13 14 0 7 6 7 12 0 20 85 6 0 10 17 0 18 59 20 0 24 154 154	Coach 9/11 9/18 9/25 10/2 10/9 10/16 10/23 10/30 11/6 11/13 1972 (NCC C Coach 9/9 9/16 9/23 9/30 10/7 10/14 10/21 10/28 11/4 11/11 12/9 1973 (Coach 9/8 9/15 9/2 9/2 9/29 10/6	at Montana State Montana at MSU Mankato* Augustana* South Dakota State*# at North Dakota State* Morningside* at Northern lowa* at South Dakota* at Nevada-Las Vegas 10-1-0, 6-1 NCC) HAMPIONS :Jerry Olson Montana State at Montana South Dakota* at Augustana* at Morningside* at South Dakota State*# North Dakota State*# North Dakota State*# North Dakota State*# Northern lowa* MSU Mankato* at Nevada, Las Vegas Cal-Poly-SLO (Camellia Bowl) 6-4-0, 4-3 NCC) : Jerry Olson at MSU Mankato* Montana at Minnesota Augustana* Morningside* Morningside*	14 10 26 35 23 59 23 21 17 245 42 42 42 33 28 69 51 17 38 48 17 38 42 34 42 34 42 34 42 34 42 42 42 42 42 42 42 42 42 42 42 44 44	27 13 10 7 7 7 7 10 29 17 142 28 14 3 16 0 21 22 9 14 13 21 16 10 17 10 10 10 11 11 11 11 11 11 11 11 11 11	11/6 11/13 1977 (Coach: 9/3 9/10 9/17 9/24 10/1 10/8 10/15 10/22 10/29 11/5 11/12 1978 (Coach: 9/2 9/9 9/16 9/23 9/30 10/7 10/14 10/21 10/28 11/4	at Augustana* at Morningside* 4-6-1, 3-4-1 NCC) : Jerry Olson Moorhead State at Montana State St. Cloud State* Morningside* at Northern lowa* at South Dakota State*# at North Dakota State*# at North Dakota State* at Nebraska-Omaha* Augustana* at Nevada-Las Vegas 5-5-0, 3-4 NCC) : Gene Murphy Moorhead State Montana State at Eastern Montana Nebraska-Omaha* South Dakota State* at Northern lowa* Augustana* North Dakota State* at Northern lowa* Augustana* North Dakota State* at Morningside* 10-2, 5-1 NCC) HAMPIONS : Gene Murphy Moorhead State	14 10 13 13 117 233 21 18 7 21 21 14 12 14 6 9 20 0 6 6 20 45 14 17 24 13 14 38 165 195 13 3 13 21 55 0 35 22 19 30 17 35 14 42 24 21 7 24 48 3 245 201
10/11 at South Dakota State* 10/18 North Dakota State*# 10/25 Northern Iowa* 11/1 at Augustana* 1959 (2-5-1, 1-4-1 NCC) Coach: Mary Helling 9/12 at Montana 9/12 at Montana 9/16 Morningside* 10/10 South Dakota State*# 10/17 at North Dakota State*# 10/17 at North Dakota State*# 10/24 at Northern Iowa* 10/31 at Montana State 1960 (4-3-1, 4-1 NCC) Coach: Mary Helling 9/10 Montana State 9/24 at Morningside* 10/1 at South Dakota State* 10/1 at South Dakota State* 10/15 North Dakota State*# 10/16 North Dakota State*# 10/29 at Augustana 1961 (6-3-0, 4-2 NCC) Coach: Mary Helling 9/16 Montana State 9/23 at Nebraska 9/30 Morningside* 10/7 at South Dakota* 10/14 South Dakota State*# 10/15 North Dakota State*# 10/16 Montana State 10/29 at Nebraska 10/21 at North Dakota State*# 10/14 South Dakota State*# 10/14 South Dakota State*#	30 36 14 10 157 27 22 6 14 0 20 9 14 112 14 6 34 27 27 16 3 18 18 145	12 0 0 23 85 19 22 24 31 6 15 14 35 166	Coach 9/11 9/18 9/25 10/2 10/9 10/16 10/23 10/30 11/6 11/27 1966 (NCC Coach 9/17 9/24 10/1 10/8 10/15 10/22 10/29 11/5 11/12 12/10 1967 (Coach 9/9 9/16 9/23 9/30 10/7 10/14 10/21 1	: Marv Helling Bemidji State Augustana* Morningside* at Northern lowa* South Dakota State*# at North Dakota State* at North Dakota State at Idaho State at Idaho State* Northern Illinois (MWB) 8-2-0, 5-1 NCC) HAMPIONS : Marv Helling at Montana Idaho State Northern lowa* South Dakota State* North Dakota State*# Montana State at Augustana* at Morningside* Parsons (Pecan Bowl) 4-6-0, 4-2 NCC) : Marv Helling at Northern Iowa* at Northern Arizona Montana Morningside* at Northern Iowa* at Northern Jowa* at Northern Dakota State*# at North Dakota State*# at North Dakota State*# at North Dakota State*# at North Dakota State*#	22 37 34 14 3 3 32 27 37 248 30 41 23 31 43 15 21 30 62 42 338	13 14 0 7 6 7 12 0 20 85 85 6 6 0 10 17 0 18 59 20 0 24 154 154	Coach 9/11 9/18 9/25 10/2 10/9 10/16 10/23 10/30 11/6 11/13 1972 (NCC Coach 9/9 9/16 9/23 9/30 10/7 10/14 10/21 10/28 11/4 11/11 12/9 1973 (Coach 9/8 9/15 9/22 9/29 10/6 10/13	at Montana State Montana at MSU Mankato* Augustana* South Dakota State*# at North Dakota State* Morningside* at Northern Iowa* at Nevada-Las Vegas 10-1-0, 6-1 NCC) HAMPIONS : Jerry Olson Montana State at Montana South Dakota* at Augustana* at Morningside* at South Dakota State* North Dakota State* North Dakota State* North Dakota State* North Dakota State* Morthern Iowa* MSU Mankato* at Nevada, Las Vegas Cal-Poly-SLO (Camellia Bowl) 6-4-0, 4-3 NCC) : Jerry Olson at MSU Mankato* Montana at Minnesota Augustana* Morningside* South Dakota State*# South Dakota State*#	14 10 26 35 23 59 23 21 17 245 42 42 42 33 28 69 51 17 38 48 17 38 42 31 42 31 31 42 42 42 42 42 42 42 42 42 42 42 42 42	27 13 10 7 7 7 7 10 29 17 142 28 14 3 16 0 21 22 9 14 13 21 15 16 16 0 41 34 7 7 7 7 7 7 9 17 10 4 10 4 10 10 10 10 10 10 10 10 10 10 10 10 10	11/6 11/13 1977 (coach: 9/3 9/10 9/17 9/24 10/1 10/8 10/15 10/22 10/29 11/5 11/12 1978 (coach: 9/2 9/9 9/16 9/23 9/30 10/7 10/14 10/21 10/28 11/4 1979 (coach: 9/1 9/1 9/8	at Augustana* at Morningside* 4-6-1, 3-4-1 NCC) : Jerry Olson Moorhead State at Montana State St. Cloud State* Morningside* at Northern lowa* at South Dakota State*# at North Dakota State*# at North Dakota State*# at Nebraska-Omaha* Augustana* at Nevada-Las Vegas 5-5-0, 3-4 NCC) : Gene Murphy Moorhead State Montana State at Eastern Montana Nebraska-Omaha* South Dakota State* at Northern lowa* Augustana* at Northern lowa* Augustana* North Dakota State* at South Dakota State* at South Dakota State*# at South Dakota State*# at South Dakota State*# at Morningside* 10-2, 5-1 NCC) HAMPIONS : Gene Murphy Moorhead State at Montana State at Montana State	14 10 13 13 117 233 21 18 7 21 21 14 12 14 6 9 20 0 6 6 6 20 45 14 17 24 13 14 38 165 195 13 3 13 21 55 0 35 22 19 30 17 35 14 42 24 21 7 24 24 21 7 24 28 23 245 201
10/11 at South Dakota State* 10/18 North Dakota State*# 10/25 Northern lowa* 11/1 at Augustana* 1959 (2-5-1, 1-4-1 NCC) Coach: Mary Helling 9/12 at Montana 9/12 Morningside* 10/3 at South Dakota State*# 10/10 South Dakota State*# 10/17 at North Dakota State*# 10/17 at North Dakota State*# 10/24 at Northern lowa* 10/31 at Montana State 1960 (4-3-1, 4-1 NCC) Coach: Mary Helling 9/10 Montana State 9/24 at Morningside* 10/1 at South Dakota State*# 10/1 at South Dakota State*# 10/1 at South Dakota State*# 10/12 Northern lowa* 10/29 at Augustana 1961 (6-3-0, 4-2 NCC) Coach: Mary Helling 9/16 Montana State 9/23 at Nebraska 9/30 Morningside* 10/17 at South Dakota State*# 10/14 Touch Dakota State*# 10/14 Touch Dakota State*# 10/10/18 at North Dakota State*# 10/28 at Northern lowa*	30 36 14 10 157 27 22 6 14 0 20 9 14 112 14 6 34 27 16 3 18 145	12 0 0 23 85 19 22 24 31 6 15 14 35 166 13 7 7 7 7 28 112	Coach 9/11 9/18 9/25 10/2 10/9 10/16 11/27 1966 (: Marv Helling Bemidji State Augustana* Morningside* at Northern lowa* South Dakota State*# at North Dakota State* at North Dakota State* at Montana State at Idaho State* Northern Illinois (MWB) 8-2-0, 5-1 NCC) HAMPIONS : Marv Helling at Montana Idaho State Northern lowa* South Dakota State* Worthern lowa* at South Dakota State* Montana State at Augustana* at Morningside* Parsons (Pecan Bowl) 4-6-0, 4-2 NCC) : Marv Helling at Northern Arizona Montana Morningside* at Northern Iowa* at South Dakota State* at Northern Iowa* South Dakota State* at Northern Arizona Montana Morningside* at Northern Dakota State*# at North Dakota State* at Montana State	22 37 34 14 3 33 21 27 37 248 30 41 23 31 43 15 21 30 62 42 338	13 14 0 7 6 6 7 12 0 20 85 85 6 6 0 10 17 0 28 20 0 22 4 154 19 19 19 19 19 19 19 19 19 19 19 19 19	Coach 9/11 9/18 9/25 10/2 10/9 10/16 10/23 10/30 11/6 11/13 1972 (NCC Coach 9/9 9/16 9/23 9/30 10/7 10/14 10/21 10/28 11/4 11/11 12/9 1973 (Coach 9/8 9/15 9/22 9/29 10/6 10/13 10/20	at Montana State Montana at MSU Mankato* Augustana* South Dakota State*# at North Dakota State* Morningside* at Northern lowa* at South Dakota* at Nevada-Las Vegas 10-1-0, 6-1 NCC) HAMPIONS : Jerry Olson Montana State at Montana South Dakota* at Augustana* at Morningside* at South Dakota State* North Dakota State* North Dakota State*# Northern lowa* MSU Mankato* at Nevada, Las Vegas Cal-Poly-SLO (Camellia Bowl) 6-4-0, 4-3 NCC) : Jerry Olson at MSU Mankato* Montana at Minnesota Augustana* Morningside* South Dakota State*# South Dakota State*# at Northern lowa*	14 10 26 35 23 23 21 17 245 42 42 42 42 33 32 869 51 17 38 48 17 38 43 22 42 31 42 42 42 42 42 42 42 42 42 42 42 42 42	27 13 10 7 7 7 7 10 29 17 142 28 14 3 16 0 21 22 9 14 13 21 17 10 41 41 34 7 7 20 21	11/6 11/13 1977 (coach: 9/3 9/10 9/17 9/24 10/1 10/8 10/15 10/22 10/29 11/5 11/12 1978 (coach: 9/2 9/9 9/16 9/23 9/30 10/7 10/14 10/21 10/28 11/4 1979 (coach: 9/1 1979 (coach:	at Augustana* at Morningside* 4-6-1, 3-4-1 NCC) : Jerry Olson Moorhead State at Montana State St. Cloud State* Morningside* at Northern lowa* at South Dakota State*# at North Dakota State*# at Nebraska-Omaha* Augustana* at Nevada-Las Vegas 5-5-0, 3-4 NCC) : Gene Murphy Moorhead State Montana State at Eastern Montana Nebraska-Omaha* South Dakota State* at Northern lowa* at Northern lowa* Augustana* North Dakota State* at Northern lowa* Augustana* North Dakota State*# at South Dakota State*# at South Dakota State*# at Morningside* 10-2, 5-1 NCC) HAMPIONS : Gene Murphy Moorhead State at Montana State at Montana State Cal State-Sacramento	14 10 13 13 117 233 21 18 7 21 21 14 12 14 6 9 20 0 6 6 6 20 45 14 17 24 13 14 38 165 195 13 3 13 21 555 0 35 22 19 30 17 35 14 42 24 21 7 24 48 3 245 201
10/11 at South Dakota State* 10/18 North Dakota State*# 10/25 Northern Iowa* 11/1 at Augustana* 1959 (2-5-1, 1-4-1 NCC) Coach: Mary Helling 9/12 at Montana 9/12 at Montana 9/16 Morningside* 10/10 South Dakota State*# 10/17 at North Dakota State*# 10/17 at North Dakota State*# 10/24 at Northern Iowa* 10/31 at Montana State 1960 (4-3-1, 4-1 NCC) Coach: Mary Helling 9/10 Montana State 9/24 at Morningside* 10/1 at South Dakota State* 10/1 at South Dakota State* 10/15 North Dakota State*# 10/16 North Dakota State*# 10/29 at Augustana 1961 (6-3-0, 4-2 NCC) Coach: Mary Helling 9/16 Montana State 9/23 at Nebraska 9/30 Morningside* 10/7 at South Dakota* 10/14 South Dakota State*# 10/15 North Dakota State*# 10/16 Montana State 10/29 at Nebraska 10/21 at North Dakota State*# 10/14 South Dakota State*# 10/14 South Dakota State*#	30 36 14 10 157 27 22 6 14 0 20 9 14 112 14 6 34 27 27 16 3 18 18 145	12 0 0 23 85 19 22 24 31 6 15 14 35 166 13 7 7 7 7 28 112	Coach 9/11 9/18 9/25 10/2 10/9 10/16 10/23 10/30 11/6 11/27 1966 (NCC Coach 9/17 9/24 10/1 10/8 10/15 10/22 10/29 11/5 11/12 12/10 1967 (Coach 9/9 9/16 9/23 9/30 10/7 10/14 10/21 1	: Marv Helling Bemidji State Augustana* Morningside* at Northern lowa* South Dakota State*# at North Dakota State* at North Dakota State at Idaho State at Idaho State* Northern Illinois (MWB) 8-2-0, 5-1 NCC) HAMPIONS : Marv Helling at Montana Idaho State Northern lowa* South Dakota State* North Dakota State*# Montana State at Augustana* at Morningside* Parsons (Pecan Bowl) 4-6-0, 4-2 NCC) : Marv Helling at Northern Iowa* at Northern Arizona Montana Morningside* at Northern Iowa* at Northern Jowa* at Northern Dakota State*# at North Dakota State*# at North Dakota State*# at North Dakota State*# at North Dakota State*#	22 37 34 14 3 3 32 27 37 248 30 41 23 31 43 15 21 30 62 42 338	13 14 0 7 6 7 12 0 20 85 85 6 6 0 10 17 0 18 59 20 0 24 154 154	Coach 9/11 9/18 9/25 10/2 10/9 10/16 10/23 10/30 11/6 11/13 1972 (NCC Coach 9/9 9/16 9/23 9/30 10/7 10/14 10/21 10/28 11/4 11/11 12/9 1973 (Coach 9/8 9/15 9/22 9/29 10/6 10/13	at Montana State Montana at MSU Mankato* Augustana* South Dakota State*# at North Dakota State* Morningside* at Northern Iowa* at Nevada-Las Vegas 10-1-0, 6-1 NCC) HAMPIONS : Jerry Olson Montana State at Montana South Dakota* at Augustana* at Morningside* at South Dakota State* North Dakota State* North Dakota State* North Dakota State* North Dakota State* Morthern Iowa* MSU Mankato* at Nevada, Las Vegas Cal-Poly-SLO (Camellia Bowl) 6-4-0, 4-3 NCC) : Jerry Olson at MSU Mankato* Montana at Minnesota Augustana* Morningside* South Dakota State*# South Dakota State*#	14 10 26 35 23 59 23 21 17 245 42 42 42 33 28 69 51 17 38 48 17 38 42 31 42 31 31 42 42 42 42 42 42 42 42 42 42 42 42 42	27 13 10 7 7 7 7 10 29 17 142 28 14 3 16 0 21 22 9 14 13 21 15 16 16 0 41 34 7 7 7 7 7 7 9 17 10 4 10 4 10 10 10 10 10 10 10 10 10 10 10 10 10	11/6 11/13 1977 (coach: 9/3 9/10 9/17 9/24 10/1 10/8 10/15 10/22 10/29 11/5 11/12 1978 (coach: 9/2 9/9 9/16 9/23 9/30 10/7 10/14 10/21 10/28 11/4 1979 (coach: 9/1 9/1 9/8	at Augustana* at Morningside* 4-6-1, 3-4-1 NCC) : Jerry Olson Moorhead State at Montana State St. Cloud State* Morningside* at Northern lowa* at South Dakota State*# at North Dakota State*# at North Dakota State*# at Nebraska-Omaha* Augustana* at Nevada-Las Vegas 5-5-0, 3-4 NCC) : Gene Murphy Moorhead State Montana State at Eastern Montana Nebraska-Omaha* South Dakota State* at Northern lowa* Augustana* at Northern lowa* Augustana* North Dakota State* at South Dakota State* at South Dakota State*# at South Dakota State*# at South Dakota State*# at Morningside* 10-2, 5-1 NCC) HAMPIONS : Gene Murphy Moorhead State at Montana State at Montana State	14 10 13 13 117 233 21 18 7 21 21 14 12 14 6 9 20 0 6 6 6 20 45 14 17 24 13 14 38 165 195 13 3 13 21 555 0 35 22 19 30 17 35 14 42 24 21 7 24 48 3 245 201



9/29 Illinois State 20 0	1985 (3-8-0, 2-7 NCC)	11/3 MSU Mankato* 17 13	1996 (7-3-0, 6-3 NCC)
10/6 at Augustana* 30 24	Coach: Pat Behrns	11/10 North Dakota State* 14 42	Coach: Roger Thomas
10/13 at North Dakota State* 14 7	9/7 at Northern Arizona 0 41	276 215	9/14 Moorhead State 38 7
10/20 South Dakota*# 23 22	9/14 East Stroudsburg 38 7	1001 (7.2.0.6.2 NGC)	9/21 at Northern Colorado* 6 21
10/27 Morningside* 37 7 11/3 at Nebraska-Omaha* 13 24	9/21 South Dakota* 3 45 9/28 at South Dakota State* 23 29	1991 (7-2-0, 6-2 NCC) Coach: Roger Thomas	9/28 Augustana* 27 14 10/5 at South Dakota State* 23 28
11/10 at Western Illinois 28 7	10/5 at MSU Mankato* 6 28	9/14 Moorhead State 21 14	10/12 Nebraska-Omaha*# 7 26
11/24 at Mississippi College& 15 35	10/12 Augustana*# 41 18	9/21 South Dakota State* 36 10	10/19 at MSU Mankato* 49 10
261 142	10/19 at Morningside* 7 48	9/28 at South Dakota* 21 6	10/26 South Dakota* 29 6
	10/26 St. Cloud State* 30 3	10/5 Morningside* 35 0	11/2 Morningside* 23 13
1980 (6-4-0, 5-2 NCC)	11/2 at Northern Colorado* 27 28	10/12 Augustana* 20 15	11/9 at North Dakota St.*^ 33 19
Coach: Pat Behrns	11/9 Nebraska-Omaha* 7 19	10/19 St. Cloud State*# 21 17	11/16 at St. Cloud State* 27 6
9/6 at Portland State 14 28	11/16 at North Dakota State* 0 49	10/26 at MSU Mankato* 18 21	262 150
9/13 Montana State 14 6 9/20 at Northern Colorado* 22 27	182 315	11/2 Northern Colorado PPD 11/9 at Nebraska-Omaha* 28 13	1997 (8-2-0, 7-2 NCC)
9/27 Augustana* 34 7	1986 (2-9-0, 2-7 NCC)	11/16 at North Dakota St.* 28 35	Coach: Roger Thomas
10/4 North Dakota State*# 38 20	Coach: Roger Thomas	228 131	9/12 at Moorhead State 45 14
10/11 at South Dakota* 24 32	9/6 at Northwest Missouri 28 38		9/19 South Dakota State* 28 7
10/18 at Morningside* 33 7	9/13 Texas A&M-Kingsville 44 67	1992 (6-4-1, 6-2-1 NCC)	9/26 at Morningside* 28 14
10/25 Nebraska-Omaha* 31 14	9/20 at South Dakota* 12 28	Coach: Roger Thomas	10/3 Nebraska-Omaha*# 35 24
11/1 South Dakota State* 47 13	9/27 South Dakota State* 21 52	9/12 at Indiana (Pa.) 13 31	10/10 at MSU Mankato* 21 7
11/8 at Puget Sound 6 10 263 164	10/4 MSU Mankato*# 10 43 10/11 at Augustana* 10 19	9/19 at South Dakota St* 14 3 9/26 South Dakota* 52 3	10/17 North Dakota State* 10 31 10/24 St. Cloud State* 41 21
203 104	10/11 at Augustana 10 13 10/18 Morningside* 24 21	10/3 at Morningside* 24 24	10/24 St. Cloud State 41 21 10/31 at South Dakota* 20 19
1981 (6-4-0, 4-3 NCC)	10/25 at St. Cloud State* 24 13	10/10 Augustana* 20 24	11/7 Augustana* 42 14
Coach: Pat Behrns	11/1 Northern Colorado* 33 36	10/17 at St. Cloud State* 22 13	11/14 at Northern Colorado* 7 34
9/5 Portland State 17 10	11/8 at Nebraska-Omaha* 14 17	10/24 MSU Mankato*# 16 7	277 185
9/12 at Nevada-Reno 17 11	11/15 North Dakota State* 13 62	10/31 at No. Colorado* 21 14	
9/19 at Augustana* 34 16	233 396	11/7 Nebraska-Omaha* 52 0	1998 (8-3-0, 7-2 NCC)
9/26 at North Dakota State* 7 31	1987 (6-4-0, 5-4 NCC)	11/14 North Dakota State* 19 20 11/21 at Pittsburg State& 21 26	Coach: Roger Thomas 9/12 Moorhead State 34 0
10/3 South Dakota*# 27 0 10/10 Morningside* 27 0	Coach: Roger Thomas	11/21 at Pittsburg State& 21 26 274 165	9/12 Moorhead State 34 0 9/19 at South Dakota State* 20 6
10/17 at Nebraska-Omaha* 19 21	9/12 Northwest Missouri 37 7	274 103	9/26 Morningside* 46 7
10/24 at South Dakota State* 16 28	9/19 Augustana* 49 3	1993 (10-3-0, 7-2 NCC)	10/3 at Nebraska-Omaha* 10 20
10/31 Northern Colorado* 6 0	9/26 at Morningside* 15 16	NCC CHAMPIONS	10/10 MSU Mankato*# 27 17
11/7 Northern Michigan 11 30	10/3 St. Cloud State*# 16 13	Coach: Roger Thomas	10/17 at North Dakota St.*^ 39 25
181 147	10/10 at MSU Mankato* 35 24	9/11 Southern Conn. St. 52 0	10/24 St. Cloud State (ot)* 31 28
1982 (7-3-0, 5-3 NCC)	10/17 at Northern Colorado* 22 17 10/24 Nebraska-Omaha* 20 34	9/18 Morningside* 52 21 9/25 at St. Cloud State* 10 0	10/31 South Dakota* 33 14 11/7 at Augustana* 35 18
Coach: Pat Behrns	10/31 at South Dakota State* 9 24	10/2 Northern Colorado*# 14 10	11/14 Northern Colorado* 9 14
9/4 Puget So 7 3	11/7 South Dakota* 30 29	10/9 MSU Mankato* 20 9	11/21 at Northern Colorado& 24 52
9/11 at Montana State 28 27	11/14 at North Dakota State* 10 42	10/16 at Augustana* 7 20	308 201
9/18 North Dakota State* 3 10	243 209	10/23 at Nebraska-Omaha*^ 17 8	
9/25 at South Dakota* 9 10	1988 (7-4-0, 6-3 NCC)	10/30 North Dakota State* 22 21	1999 (9-2-0, 8-1 NCC)
10/2 at Morningside* 29 6	Coach: Roger Thomas 9/3 Northern Michigan 9 0	11/6 South Dakota* 42 7	NCC CHAMPIONS
10/9 Nebraska-Omaha*# 30 8]	11/13 at South Dakota State* 0 28 11/20 Pittsburg State& 17 14	Coach: Dale Lennon 9/11 Northern Michigan 29 0
111/16 South Dakota Stato* 3/1 12			
10/16 South Dakota State* 34 13 10/23 at Northern Colorado* 18 17	9/10 at Minnesota-Duluth 28 14 9/17 at Augustana* 9 35		l 9/18 at South Dakota* 17 10
10/16 South Dakota State* 34 13 10/23 at Northern Colorado* 18 17 10/30 Augustana* 49 7	9/17 at Augustana* 9 35	11/27 MSU Mankato& 54 21	9/18 at South Dakota* 17 10 9/25 MSU Mankato* 35 28
10/23 at Northern Colorado* 18 17	9/17 at Augustana* 9 35	11/27 MSU Mankato& 54 21	
10/23 at Northern Colorado* 18 17 10/30 Augustana* 49 7	9/17 at Augustana* 9 35 9/24 Morningside* 50 21 10/1 at St. Cloud State* 33 10 10/8 MSU Mankato* 18 21	11/27 MSU Mankato& 54 21 12/4 at Indiana, Pa.& 6 21 313 180	9/25 MSU Mankato* 35 28 10/2 North Dakota State* 13 10 10/9 at Morningside* 31 6
10/23 at Northern Colorado* 18 17 10/30 Augustana* 49 7 11/6 at Northern Michigan* 6 30 213 131	9/17 at Augustana* 9 35 9/24 Morningside* 50 21 10/1 at St. Cloud State* 33 10 10/8 MSU Mankato* 18 21 10/15 Northern Colorado*# 52 40	11/27 MSU Mankato& 54 21 12/4 at Indiana, Pa.& 6 21 313 180 1994 (10-3-0, 7-2 NCC)	9/25 MSU Mankato* 35 28 10/2 North Dakota State* 13 10 10/9 at Morningside* 31 6 10/16 Northern Colorado*# 24 16
10/23 at Northern Colorado* 18 17 10/30 Augustana* 49 7 11/6 at Northern Michigan* 6 30 213 131 1983 (6-5-0, 4-5 NCC)	9/17 at Augustana* 9 35 9/24 Morningside* 50 21 10/1 at St. Cloud State* 33 10 10/8 MSU Mankato* 18 21 10/15 Northern Colorado*# 52 40 10/22 at Nebraska-Omaha* 7 10	11/27 MSU Mankato& 54 21 12/4 at Indiana, Pa.& 6 21 313 180 1994 (10-3-0, 7-2 NCC) NCC CHAMPIONS	9/25 MSU Mankato* 35 28 10/2 North Dakota State* 13 10 10/9 at Morningside* 31 6 10/16 Northern Colorado*# 24 16 10/23 at South Dakota State* 7 21
10/23 at Northern Colorado* 18 17 10/30 Augustana* 49 7 11/6 at Northern Michigan* 6 30 213 131 1983 (6-5-0, 4-5 NCC) Coach: Pat Behrns	9/17 at Augustana* 9 35 9/24 Morningside* 50 21 10/1 at St. Cloud State* 33 10 10/8 MSU Mankato* 18 21 10/15 Northern Colorado*# 52 40 10/22 at Nebraska-Omaha* 7 10 10/29 South Dakota State* 35 34	11/27 MSU Mankato& 54 21 12/4 at Indiana, Pa.& 6 21 313 180 1994 (10-3-0, 7-2 NCC) NCC CHAMPIONS Coach: Roger Thomas	9/25 MSU Mankato* 35 28 10/2 North Dakota State* 13 10 10/9 at Morningside* 31 6 10/16 Northern Colorado*# 24 16 10/23 at South Dakota State* 7 21 10/30 at Augustana* 27 0
10/23 at Northern Colorado* 18 17 10/30 Augustana* 49 7 11/6 at Northern Michigan* 6 30 213 131 1983 (6-5-0, 4-5 NCC) Coach: Pat Behrns 9/3 Michigan Tech 55 7	9/17 at Augustana* 9 35 9/24 Morningside* 50 21 10/1 at St. Cloud State* 33 10 10/8 MSU Mankato* 18 21 10/15 Northern Colorado*# 52 40 10/22 at Nebraska-Omaha* 7 10 10/29 South Dakota State* 35 34 11/5 at South Dakota* 24 9	11/27 MSU Mankato& 54 21 12/4 at Indiana, Pa.& 6 21 313 180 1994 (10-3-0, 7-2 NCC) NCC CHAMPIONS	9/25 MSU Mankato* 35 28 10/2 North Dakota State* 13 10 10/9 at Morningside* 31 6 10/16 Northern Colorado*# 24 16 10/23 at South Dakota State* 7 21 10/30 at Augustana* 27 0 11/6 St. Cloud State* 45 7
10/23 at Northern Colorado* 18 17 10/30 Augustana* 49 7 11/6 at Northern Michigan* 6 30 213 131 1983 (6-5-0, 4-5 NCC) Coach: Pat Behrns 9/3 Michigan Tech 55 7	9/17 at Augustana* 9 35 9/24 Morningside* 50 21 10/1 at St. Cloud State* 33 10 10/8 MSU Mankato* 18 21 10/15 Northern Colorado*# 52 40 10/22 at Nebraska-Omaha* 7 10 10/29 South Dakota State* 35 34 11/5 at South Dakota* 24 9	11/27 MSU Mankato& 54 21 12/4 at Indiana, Pa.& 6 21 313 180 1994 (10-3-0, 7-2 NCC) NCC CHAMPIONS Coach: Roger Thomas 9/10 Bemidji State 42 6	9/25 MSU Mankato* 35 28 10/2 North Dakota State* 13 10 10/9 at Morningside* 31 6 10/16 Northern Colorado*# 24 16 10/23 at South Dakota State* 7 21 10/30 at Augustana* 27 0 11/6 St. Cloud State* 45 7
10/23 at Northern Colorado* 18 17 10/30 Augustana* 49 7 11/6 at Northern Michigan* 6 30 213 131 1983 (6-5-0, 4-5 NCC) Coach: Pat Behrns 9/3 Michigan Tech 55 7 9/10 Montana State 21 3 9/17 at Augustana* 24 26 9/24 South Dakota State* 27 28	9/17 at Augustana* 9 35 9/24 Morningside* 50 21 10/1 at St. Cloud State* 33 10 10/8 MSU Mankato* 18 21 10/15 Northern Colorado*# 52 40 10/22 at Nebraska-Omaha* 7 10 10/29 South Dakota State* 35 34 11/5 at South Dakota State* 24 9 11/12 North Dakota State* 27 34 292 228	11/27 MSU Mankato& 54 21 12/4 at Indiana, Pa.& 6 21 313 180 1994 (10-3-0, 7-2 NCC) NCC CHAMPIONS Coach: Roger Thomas 9/10 Bemidji State 42 6 9/17 at Morningside* 31 0 9/24 St. Cloud State* 17 18 10/1 at Northern Colorado* 6 21	9/25 MSU Mankato* 35 28 10/2 North Dakota State* 13 10 10/9 at Morningside* 31 6 10/16 Northern Colorado*# 24 16 10/23 at South Dakota State* 7 21 10/30 at Augustana* 27 0 11/6 St. Cloud State* 45 7 11/13 Nebraska-Omaha* 31 13
10/23 at Northern Colorado* 18 17 10/30 Augustana* 49 7 11/6 at Northern Michigan* 6 30 213 131 1983 (6-5-0, 4-5 NCC) Coach: Pat Behrns 9/3 Michigan Tech 55 7 9/10 Montana State 21 3 9/17 at Augustana* 24 26 9/24 South Dakota State* 27 28 10/1 at Northern Colorado* 24 26	9/17 at Augustana* 9 35 9/24 Morningside* 50 21 10/1 at St. Cloud State* 33 10 10/8 MSU Mankato* 18 21 10/15 Northern Colorado*# 52 40 10/22 at Nebraska-Omaha* 7 10 10/29 South Dakota State* 35 34 11/5 at South Dakota* 24 9 11/12 North Dakota State* 27 34 292 228	11/27 MSU Mankato& 54 21 12/4 at Indiana, Pa.& 6 21 313 180 1994 (10-3-0, 7-2 NCC) NCC CHAMPIONS Coach: Roger Thomas 9/10 Bemidji State 42 6 9/17 at Morningside* 31 0 9/24 St. Cloud State* 17 18 10/1 at Northern Colorado* 6 21 10/8 at MSU Mankato* 17 16	9/25 MSU Mankato* 35 28 10/2 North Dakota State* 13 10 10/9 at Morningside* 31 6 10/16 Northern Colorado*# 24 16 10/23 at South Dakota State* 7 21 10/30 at Augustana* 27 0 11/6 St. Cloud State* 45 7 11/13 Nebraska-Omaha* 31 13 11/20 at NW Mo. State& (ot) 13 20 272 131
10/23 at Northern Colorado* 18 17 10/30 Augustana* 49 7 11/6 at Northern Michigan* 6 30 213 131 1983 (6-5-0, 4-5 NCC) Coach: Pat Behrns 9/3 Michigan Tech 55 7 9/10 Montana State 21 3 9/17 at Augustana* 24 26 10/8 MSU Mankato*# 23 9	9/17 at Augustana* 9 35 9/24 Morningside* 50 21 10/1 at St. Cloud State* 33 10 10/8 MSU Mankato* 18 21 10/12 at Nebraska-Omaha* 7 10 10/29 South Dakota State* 35 34 11/5 at South Dakota State* 24 9 11/12 North Dakota State* 27 34 292 228 1989 (3-7-1, 2-6-1 NCC) Coach: Roger Thomas	11/27 MSU Mankato& 54 21 12/4 at Indiana, Pa.& 6 21 313 180 1994 (10-3-0, 7-2 NCC) NCC CHAMPIONS Coach: Roger Thomas 9/10 Bemidji State 42 6 9/17 at Morningside* 31 0 9/24 St. Cloud State* 17 18 10/1 at Northern Colorado* 6 21 10/8 at MSU Mankato* 17 16 10/15 Augustana*# 21 7	9/25 MSU Mankato* 35 28 10/2 North Dakota State* 13 10 10/9 at Morningside* 31 6 10/16 Northern Colorado*# 24 16 10/23 at South Dakota State* 7 21 10/30 at Augustana* 27 0 11/6 St. Cloud State* 45 7 11/13 Nebraska-Omaha* 31 13 11/20 at NW Mo. State& (ot) 13 20 272 131 2000 (8-3-0, 6-3 NCC)
10/23 at Northern Colorado* 18 17 10/30 Augustana* 49 7 11/6 at Northern Michigan* 6 30 213 131 1983 (6-5-0, 4-5 NCC) Coach: Pat Behrns 9/3 Michigan Tech 55 7 9/10 Montana State 21 3 9/17 at Augustana* 24 26 9/24 South Dakota State* 27 28 10/1 at Northern Colorado* 24 26 10/8 MSU Mankato*# 23 9 10/15 at St. Cloud State* 35 6	9/17 at Augustana* 9 35 9/24 Morningside* 50 21 10/1 at St. Cloud State* 33 10 10/8 MSU Mankato* 18 21 10/15 Northern Colorado*# 52 40 10/22 at Nebraska-Omaha* 7 10 10/29 South Dakota State* 35 34 11/5 at South Dakota State* 24 9 11/12 North Dakota State* 27 34 292 228 1989 (3-7-1, 2-6-1 NCC) Coach: Roger Thomas 9/2 at No. Michigan 22 24	11/27 MSU Mankato& 54 21 12/4 at Indiana, Pa.& 6 21 313 180 1994 (10-3-0, 7-2 NCC) NCC CHAMPIONS Coach: Roger Thomas 9/10 Bemidji State 42 6 9/17 at Morningside* 31 0 9/24 St. Cloud State* 17 18 10/1 at Northern Colorado* 6 21 10/8 at MSU Mankato* 17 16 10/15 Augustana*# 21 7 10/22 Nebraska-Omaha* 40 11	9/25 MSU Mankato* 35 28 10/2 North Dakota State* 13 10 10/9 at Morningside* 31 6 10/16 Northern Colorado*# 24 16 10/23 at South Dakota State* 7 21 10/30 at Augustana* 27 0 11/6 St. Cloud State* 45 7 11/13 Nebraska-Omaha* 31 13 11/20 at NW Mo. State& (ot) 13 20 272 131 2000 (8-3-0, 6-3 NCC) Coach: Dale Lennon
10/23 at Northern Colorado* 18 17 10/30 Augustana* 49 7 11/6 at Northern Michigan* 6 30 213 131 1983 (6-5-0, 4-5 NCC) Coach: Pat Behrns 9/3 Michigan Tech 55 7 9/10 Montana State 21 3 9/17 at Augustana* 24 26 9/24 South Dakota State* 27 28 10/1 at Northern Colorado* 24 26 10/8 MSU Mankato*# 23 9 10/15 at St. Cloud State* 35 6 10/22 Nebraska-Omaha* 24 19	9/17 at Augustana* 9 35 9/24 Morningside* 50 21 10/1 at St. Cloud State* 33 10 10/8 MSU Mankato* 18 21 10/15 Northern Colorado*# 52 40 10/29 South Dakota State* 35 34 11/5 at South Dakota State* 27 34 11/12 North Dakota State* 27 34 292 228 1989 (3-7-1, 2-6-1 NCC) Coach: Roger Thomas 9/2 at No. Michigan 22 24 9/9 Minnesota-Duluth 17 14	11/27 MSU Mankato& 54 21 12/4 at Indiana, Pa.& 6 21 313 180 1994 (10-3-0, 7-2 NCC) NCC CHAMPIONS Coach: Roger Thomas 9/10 Bemidji State 42 6 9/17 at Morningside* 31 0 9/24 St. Cloud State* 17 18 10/1 at Northern Colorado* 6 21 10/8 at MSU Mankato* 17 16 10/15 Augustana*# 21 7 10/22 Nebraska-Omaha* 40 11 10/29 at North Dakota St.*^ 34 13	9/25 MSU Mankato* 35 28 10/2 North Dakota State* 13 10 10/9 at Morningside* 31 6 10/16 Northern Colorado*# 24 16 10/23 at South Dakota State* 7 21 10/30 at Augustana* 27 0 11/6 St. Cloud State* 45 7 11/13 Nebraska-Omaha* 31 13 11/20 at NW Mo. State& (ot) 13 20 272 131 2000 (8-3-0, 6-3 NCC) Coach: Dale Lennon 9/2 Central Washington 52 7
10/23 at Northern Colorado* 18 17 10/30 Augustana* 49 7 11/6 at Northern Michigan* 6 30 213 131 1983 (6-5-0, 4-5 NCC) Coach: Pat Behrns 9/3 Michigan Tech 55 7 9/10 Montana State 21 3 9/17 at Augustana* 24 26 9/24 South Dakota State* 27 28 10/1 at Northern Colorado* 24 26 10/8 MSU Mankato*# 23 9 10/15 at St. Cloud State* 35 6	9/17 at Augustana* 9 35 9/24 Morningside* 50 21 10/1 at St. Cloud State* 33 10 10/8 MSU Mankato* 18 21 10/15 Northern Colorado*# 52 40 10/22 at Nebraska-Omaha* 7 10 10/29 South Dakota State* 35 34 11/5 at South Dakota State* 24 9 11/12 North Dakota State* 27 34 292 228 1989 (3-7-1, 2-6-1 NCC) Coach: Roger Thomas 9/2 at No. Michigan 22 24	11/27 MSU Mankato& 54 21 12/4 at Indiana, Pa.& 6 21 313 180 1994 (10-3-0, 7-2 NCC) NCC CHAMPIONS Coach: Roger Thomas 9/10 Bemidji State 42 6 9/17 at Morningside* 31 0 9/24 St. Cloud State* 17 18 10/1 at Northern Colorado* 6 21 10/8 at MSU Mankato* 17 16 10/15 Augustana*# 21 7 10/22 Nebraska-Omaha* 40 11	9/25 MSU Mankato* 35 28 10/2 North Dakota State* 13 10 10/9 at Morningside* 31 6 10/16 Northern Colorado*# 24 16 10/23 at South Dakota State* 7 21 10/30 at Augustana* 27 0 11/6 St. Cloud State* 45 7 11/13 Nebraska-Omaha* 31 13 11/20 at NW Mo. State& (ot) 13 20 272 131 2000 (8-3-0, 6-3 NCC) Coach: Dale Lennon
10/23 at Northern Colorado* 18 17 10/30 Augustana* 49 7 11/6 at Northern Michigan* 6 30 213 131 1983 (6-5-0, 4-5 NCC) Coach: Pat Behrns 9/3 Michigan Tech 55 7 9/10 Montana State 21 3 9/17 at Augustana* 24 26 9/24 South Dakota State* 27 28 10/1 at Northern Colorado* 24 26 10/8 MSU Mankato*# 23 9 10/15 at St. Cloud State* 35 6 10/22 Nebraska-Omaha* 24 19 10/29 at North Dakota State* 6 23	9/17 at Augustana* 9 35 9/24 Morningside* 50 21 10/1 at St. Cloud State* 33 10 10/8 MSU Mankato* 18 21 10/15 Northern Colorado*# 52 40 10/22 at Nebraska-Omaha* 7 10 10/29 South Dakota State* 35 34 11/5 at South Dakota State* 24 9 11/12 North Dakota State* 27 34 292 228 1989 (3-7-1, 2-6-1 NCC) Coach: Roger Thomas 9/2 at No. Michigan 22 24 9/9 Minnesota-Duluth 17 14 9/16 South Dakota State* 13 23 9/23 at South Dakota* 14 17 9/30 Morningside* 17 12	11/27 MSU Mankato& 54 21 12/4 at Indiana, Pa.& 6 21 313 180 1994 (10-3-0, 7-2 NCC) NCC CHAMPIONS Coach: Roger Thomas 9/10 Bemidji State 42 6 9/17 at Morningside* 31 0 9/24 St. Cloud State* 17 18 10/1 at Northern Colorado* 6 21 10/8 at MSU Mankato* 17 16 10/15 Augustana*# 21 7 10/22 Nebraska-Omaha* 40 11 10/29 at North Dakota St.*^ 34 13 11/5 at South Dakota* 23 20	9/25 MSU Mankato* 35 28 10/2 North Dakota State* 13 10 10/9 at Morningside* 31 6 10/16 Northern Colorado*# 24 16 10/23 at South Dakota State* 7 21 10/30 at Augustana* 27 0 11/6 St. Cloud State* 45 7 11/13 Nebraska-Omaha* 31 13 11/20 at NW Mo. State& (ot) 13 20 272 131 2000 (8-3-0, 6-3 NCC) Coach: Dale Lennon 9/2 Central Washington 52 7 9/9 Minnesota-Crookston 49 3
10/23 at Northern Colorado* 18 17 10/30 Augustana* 49 7 11/6 at Northern Michigan* 6 30 113 131 1983 (6-5-0, 4-5 NCC) Coach: Pat Behrns 9/3 Michigan Tech 55 7 9/10 Montana State 21 3 9/17 at Augustana* 24 26 9/24 South Dakota State* 27 28 10/1 at Northern Colorado* 24 26 10/8 MSU Mankato*# 23 9 10/15 at St. Cloud State* 35 6 10/22 Nebraska-Omaha* 24 19 10/29 at North Dakota State* 6 23 11/5 at South Dakota* 16 26	9/17 at Augustana* 9 35 9/24 Morningside* 50 21 10/1 at St. Cloud State* 33 10 10/8 MSU Mankato* 18 21 10/15 Northern Colorado*# 52 40 10/22 at Nebraska-Omaha* 7 10 10/29 South Dakota State* 35 34 11/5 at South Dakota State* 24 9 11/12 North Dakota State* 27 34 292 228 1989 (3-7-1, 2-6-1 NCC) Coach: Roger Thomas 9/2 at No. Michigan 22 24 9/9 Minnesota-Duluth 17 14 9/16 South Dakota State* 13 23 9/23 at South Dakota State* 13 9/23 at South Dakota State* 14 17 9/30 Morningside* 17 12 10/7 at Augustana* 39 49	11/27 MSU Mankato& 54 21 12/4 at Indiana, Pa.& 6 21 313 180 1994 (10-3-0, 7-2 NCC) NCC CHAMPIONS Coach: Roger Thomas 9/10 Bemidji State 42 6 9/17 at Morningside* 31 0 9/24 St. Cloud State* 17 18 10/1 at Northern Colorado* 6 21 10/8 at MSU Mankato* 17 16 10/15 Augustana*# 21 7 10/22 Nebraska-Omaha* 40 11 10/29 at North Dakota St.*^ 34 13 11/5 at South Dakota State* 32 0 11/12 South Dakota State* 32 6 11/19 NE Missouri State& 18 6 11/26 North Dakota State& 14	9/25 MSU Mankato* 35 28 10/2 North Dakota State* 13 10 10/9 at Morningside* 31 6 10/16 Northern Colorado*# 24 16 10/23 at South Dakota State* 7 21 10/30 at Augustana* 27 0 11/6 St. Cloud State* 45 7 11/13 Nebraska-Omaha* 31 13 11/20 at NW Mo. State& (ot) 13 20 272 131 2000 (8-3-0, 6-3 NCC) Coach: Dale Lennon 9/2 Central Washington 52 7 9/9 Minnesota-Crookston 49 3 9/16 South Dakota* 42 14 9/23 at MSU Mankato* 28 0 9/30 at North Dakota State* 13 16
10/23 at Northern Colorado* 18 17 10/30 Augustana* 49 7 11/6 at Northern Michigan* 6 30 213 131 1983 (6-5-0, 4-5 NCC) Coach: Pat Behrns 9/3 Michigan Tech 55 7 9/10 Montana State 21 3 9/17 at Augustana* 24 26 9/24 South Dakota State* 27 28 10/1 at Northern Colorado* 24 26 10/8 MSU Mankato*# 23 9 10/15 at St. Cloud State* 35 6 10/22 Nebraska-Omaha* 24 19 10/29 at North Dakota State* 6 23 11/5 at South Dakota* 16 26 11/12 Morningside* 20 7 275 180	9/17 at Augustana* 9 35 9/24 Morningside* 50 21 10/1 at St. Cloud State* 33 10 10/8 MSU Mankato* 18 21 10/15 Northern Colorado*# 52 40 10/22 at Nebraska-Omaha* 7 10 10/29 South Dakota State* 35 34 11/5 at South Dakota State* 24 9 11/12 North Dakota State* 27 34 292 228 1989 (3-7-1, 2-6-1 NCC) Coach: Roger Thomas 9/2 at No. Michigan 22 24 9/9 Minnesota-Duluth 17 14 9/16 South Dakota State* 13 23 9/23 at South Dakota State* 14 17 9/30 Morningside* 17 12 10/7 at Augustana* 39 49 10/14 Nebraska-Omaha* 33 23	11/27 MSU Mankato& 54 21 12/4 at Indiana, Pa.& 6 21 313 180 1994 (10-3-0, 7-2 NCC) NCC CHAMPIONS Coach: Roger Thomas 9/10 Bemidji State 42 6 9/17 at Morningside* 31 0 9/24 St. Cloud State* 17 18 10/1 at Northern Colorado* 6 21 10/8 at MSU Mankato* 17 16 10/15 Augustana*# 21 7 10/22 Nebraska-Omaha* 40 11 10/29 at North Dakota St.*^ 34 13 11/5 at South Dakota* 23 20 11/12 South Dakota State* 32 6 11/19 NE Missouri State& 18 6 11/26 North Dakota State& 14 7 12/3 at North Alabama& 7 35	9/25 MSU Mankato* 35 28 10/2 North Dakota State* 13 10 10/9 at Morningside* 31 6 10/16 Northern Colorado*# 24 16 10/23 at South Dakota State* 7 21 10/30 at Augustana* 27 0 11/6 St. Cloud State* 45 7 11/13 Nebraska-Omaha* 31 13 11/20 at NW Mo. State& (ot) 13 20 272 131 2000 (8-3-0, 6-3 NCC) Coach: Dale Lennon 9/2 Central Washington 52 7 9/9 Minnesota-Crookston 49 3 9/16 South Dakota* 42 14 9/23 at MSU Mankato* 28 0 9/30 at North Dakota State* 13 16 10/7 Morningside*# 54 6
10/23 at Northern Colorado* 18 17 10/30 Augustana* 49 7 11/6 at Northern Michigan* 6 30 213 131 1983 (6-5-0, 4-5 NCC) Coach: Pat Behrns 9/3 Michigan Tech 55 7 9/10 Montana State 21 3 9/17 at Augustana* 24 26 9/24 South Dakota State* 27 28 10/1 at Northern Colorado* 24 26 10/8 MSU Mankato*# 23 9 10/15 at St. Cloud State* 35 6 10/22 Nebraska-Omaha* 24 19 10/29 at North Dakota State* 6 23 11/5 at South Dakota State* 6 23 11/5 at South Dakota State* 6 23 11/5 at South Dakota State* 16 26 11/12 Morningside* 20 7 275 180	9/17 at Augustana* 9 35 9/24 Morningside* 50 21 10/1 at St. Cloud State* 33 10 10/8 MSU Mankato* 18 21 10/15 Northern Colorado*# 52 40 10/22 at Nebraska-Omaha* 7 10 10/29 South Dakota State* 35 34 11/5 at South Dakota State* 27 34 292 228 1989 (3-7-1, 2-6-1 NCC) Coach: Roger Thomas 9/2 at No. Michigan 22 24 9/9 Minnesota-Duluth 17 14 9/16 South Dakota State* 13 23 9/23 at South Dakota State* 14 17 9/30 Morningside* 17 12 10/7 at Augustana* 39 49 10/14 Nebraska-Omaha* 33 23 10/21 at Northern Colorado* 17 34	11/27 MSU Mankato& 54 21 12/4 at Indiana, Pa.& 6 21 313 180 1994 (10-3-0, 7-2 NCC) NCC CHAMPIONS Coach: Roger Thomas 9/10 Bemidji State 42 6 9/17 at Morningside* 31 0 9/24 St. Cloud State* 17 18 10/1 at Northern Colorado* 6 21 10/8 at MSU Mankato* 17 16 10/15 Augustana*# 21 7 10/22 Nebraska-Omaha* 40 11 10/29 at North Dakota St.*^ 34 13 11/5 at South Dakota State* 32 0 11/12 South Dakota State* 32 6 11/19 NE Missouri State& 18 6 11/26 North Dakota State& 14	9/25 MSU Mankato* 35 28 10/2 North Dakota State* 13 10 10/9 at Morningside* 31 6 10/16 Northern Colorado*# 24 16 10/23 at South Dakota State* 7 21 10/30 at Augustana* 27 0 11/6 St. Cloud State* 45 7 11/13 Nebraska-Omaha* 31 13 11/20 at NW Mo. State& (ot) 13 20 272 131 2000 (8-3-0, 6-3 NCC) Coach: Dale Lennon 9/2 Central Washington 52 7 9/9 Minnesota-Crookston 49 3 9/16 South Dakota* 42 14 9/23 at MSU Mankato* 28 0 9/30 at North Dakota State* 13 16 10/7 Morningside*# 54 6 10/14 at Northern Colorado* 38 24
10/23 at Northern Colorado* 18 17 10/30 Augustana* 49 7 11/6 at Northern Michigan* 6 30 213 131 1983 (6-5-0, 4-5 NCC) Coach: Pat Behrns 9/3 Michigan Tech 55 7 9/10 Montana State 21 3 9/17 at Augustana* 24 26 9/24 South Dakota State* 27 28 10/1 at Northern Colorado* 24 26 10/8 MSU Mankato*# 23 9 10/15 at St. Cloud State* 35 6 10/22 Nebraska-Omaha* 24 19 10/29 at North Dakota State* 6 23 11/5 at South Dakota* 16 26 11/12 Morningside* 20 7 275 180 1984 (8-3-0, 6-3 NCC) Coach: Pat Behrns	9/17 at Augustana* 9 35 9/24 Morningside* 50 21 10/1 at St. Cloud State* 33 10 10/8 MSU Mankato* 18 21 10/15 Northern Colorado*# 52 40 10/22 at Nebraska-Omaha* 7 10 10/29 South Dakota State* 35 34 11/5 at South Dakota State* 27 34 292 228 1989 (3-7-1, 2-6-1 NCC) Coach: Roger Thomas 9/2 at No. Michigan 22 24 9/9 Minnesota-Duluth 17 14 9/16 South Dakota State* 13 23 9/23 at South Dakota State* 14 17 9/30 Morningside* 14 17 9/30 Morningside* 17 12 10/7 at Augustana* 39 49 10/14 Nebraska-Omaha* 33 23 10/21 at Northern Colorado* 17 34 10/28 St. Cloud State*# 18 31	11/27 MSU Mankato& 54 21 12/4 at Indiana, Pa.& 6 21 313 180 1994 (10-3-0, 7-2 NCC) NCC CHAMPIONS Coach: Roger Thomas 9/10 Bemidji State 42 6 9/17 at Morningside* 31 0 9/24 St. Cloud State* 17 18 10/1 at Northern Colorado* 6 21 10/8 at MSU Mankato* 17 16 10/15 Augustana*# 21 7 10/22 Nebraska-Omaha* 40 11 10/29 at North Dakota St.*^ 34 13 11/5 at South Dakota St.*^ 34 13 11/5 at South Dakota State* 32 6 11/19 NE Missouri State& 18 6 11/26 North Dakota State& 14 7 12/3 at North Alabama& 7 35	9/25 MSU Mankato* 35 28 10/2 North Dakota State* 13 10 10/9 at Morningside* 31 6 10/16 Northern Colorado*# 24 16 10/23 at South Dakota State* 7 21 10/30 at Augustana* 27 0 11/6 St. Cloud State* 45 7 11/13 Nebraska-Omaha* 31 13 11/20 at NW Mo. State& (ot) 13 20 272 131 2000 (8-3-0, 6-3 NCC) Coach: Dale Lennon 9/2 Central Washington 52 7 9/9 Minnesota-Crookston 49 3 9/16 South Dakota* 42 14 9/23 at MSU Mankato* 28 0 9/30 at North Dakota State* 13 16 10/7 Morningside*# 54 6 10/14 at Northern Colorado* 38 24 10/21 South Dakota State* 42 0
10/23 at Northern Colorado* 18 17 10/30 Augustana* 49 7 11/6 at Northern Michigan* 6 30 213 131 1983 (6-5-0, 4-5 NCC) Coach: Pat Behrns 9/3 Michigan Tech 55 7 9/10 Montana State 21 3 9/17 at Augustana* 24 26 9/24 South Dakota State* 27 28 10/1 at Northern Colorado* 24 26 10/8 MSU Mankato*# 23 9 10/15 at St. Cloud State* 35 6 10/22 Nebraska-Omaha* 24 19 10/29 at North Dakota State* 6 23 11/5 at South Dakota* 16 26 11/12 Morningside* 20 7 275 180 1984 (8-3-0, 6-3 NCC) Coach: Pat Behrns 9/1 Michigan Tech 42 13	9/17 at Augustana* 9 35 9/24 Morningside* 50 21 10/1 at St. Cloud State* 33 10 10/8 MSU Mankato* 18 21 10/15 Northern Colorado*# 52 40 10/22 at Nebraska-Omaha* 7 10 10/29 South Dakota State* 35 34 11/5 at South Dakota State* 27 34 292 228 1989 (3-7-1, 2-6-1 NCC) Coach: Roger Thomas 9/2 at No. Michigan 22 24 9/9 Minnesota-Duluth 17 14 9/16 South Dakota State* 13 23 9/23 at South Dakota State* 14 17 9/30 Morningside* 17 12 10/7 at Augustana* 39 49 10/14 Nebraska-Omaha* 33 23 10/21 at Northern Colorado* 17 34 10/28 St. Cloud State*# 18 31 11/4 at MSU Mankato* 14	11/27 MSU Mankato& 54 21 12/4 at Indiana, Pa.& 6 21 313 180 1994 (10-3-0, 7-2 NCC) NCC CHAMPIONS Coach: Roger Thomas 9/10 Bemidji State 42 6 9/17 at Morningside* 31 0 9/24 St. Cloud State* 17 18 10/1 at Northern Colorado* 6 21 10/8 at MSU Mankato* 17 16 10/15 Augustana*# 21 7 10/22 Nebraska-Omaha* 40 11 10/29 at North Dakota St.*^ 34 13 11/5 at South Dakota* 23 20 11/12 South Dakota State* 32 6 11/19 NE Missouri State& 18 6 11/26 North Dakota State& 14 7 12/3 at North Alabama& 7 35	9/25 MSU Mankato* 35 28 10/2 North Dakota State* 13 10 10/9 at Morningside* 31 6 10/16 Northern Colorado*# 24 16 10/23 at South Dakota State* 7 21 10/30 at Augustana* 27 0 11/6 St. Cloud State* 45 7 11/13 Nebraska-Omaha* 31 13 11/20 at NW Mo. State& (ot) 13 20 272 131 2000 (8-3-0, 6-3 NCC) Coach: Dale Lennon 9/2 Central Washington 52 7 9/9 Minnesota-Crookston 49 3 9/16 South Dakota* 42 14 9/23 at MSU Mankato* 28 0 9/30 at North Dakota State* 13 16 10/7 Morningside*# 54 6 10/14 at Northern Colorado* 38 24 10/21 South Dakota State* 42 0 10/28 Augustana* 23 35
10/23 at Northern Colorado* 18 17 10/30 Augustana* 49 7 11/6 at Northern Michigan* 6 30 213 131 1983 (6-5-0, 4-5 NCC) Coach: Pat Behrns 9/3 Michigan Tech 55 7 9/10 Montana State 21 3 9/17 at Augustana* 24 26 9/24 South Dakota State* 27 28 10/1 at Northern Colorado* 24 26 10/8 MSU Mankato*# 23 9 10/15 at St. Cloud State* 35 6 10/22 Nebraska-Omaha* 24 19 10/29 at North Dakota State* 6 23 11/5 at South Dakota* 16 26 11/12 Morningside* 20 7 275 180 1984 (8-3-0, 6-3 NCC) Coach: Pat Behrns	9/17 at Augustana* 9 35 9/24 Morningside* 50 21 10/1 at St. Cloud State* 33 10 10/8 MSU Mankato* 18 21 10/15 Northern Colorado*# 52 40 10/22 at Nebraska-Omaha* 7 10 10/29 South Dakota State* 35 34 11/5 at South Dakota State* 27 34 292 228 1989 (3-7-1, 2-6-1 NCC) Coach: Roger Thomas 9/2 at No. Michigan 22 24 9/9 Minnesota-Duluth 17 14 9/16 South Dakota State* 13 23 9/23 at South Dakota State* 14 17 9/30 Morningside* 14 17 9/30 Morningside* 17 12 10/7 at Augustana* 39 49 10/14 Nebraska-Omaha* 33 23 10/21 at Northern Colorado* 17 34 10/28 St. Cloud State*# 18 31	11/27 MSU Mankato& 54 21 12/4 at Indiana, Pa.& 6 21 313 180 1994 (10-3-0, 7-2 NCC) NCC CHAMPIONS Coach: Roger Thomas 9/10 Bemidji State 42 6 9/17 at Morningside* 31 0 9/24 St. Cloud State* 17 18 10/1 at Northern Colorado* 6 21 10/8 at MSU Mankato* 17 16 10/15 Augustana*# 21 7 10/22 Nebraska-Omaha* 40 11 10/29 at North Dakota St.*^ 34 13 11/5 at South Dakota* 23 20 11/12 South Dakota State* 32 6 11/19 NE Missouri State& 18 6 11/26 North Dakota State& 14 7 12/3 at North Alabama& 7 35 302 166 1995 (9-2-0, 8-1 NCC) NCC CHAMPIONS Coach: Roger Thomas	9/25 MSU Mankato* 35 28 10/2 North Dakota State* 13 10 10/9 at Morningside* 31 6 10/16 Northern Colorado*# 24 16 10/23 at South Dakota State* 7 21 10/30 at Augustana* 27 0 11/6 St. Cloud State* 45 7 11/13 Nebraska-Omaha* 31 13 11/20 at NW Mo. State& (ot) 13 20 272 131 2000 (8-3-0, 6-3 NCC) Coach: Dale Lennon 9/2 Central Washington 52 7 9/9 Minnesota-Crookston 49 3 9/16 South Dakota* 42 14 9/23 at MSU Mankato* 28 0 9/30 at North Dakota State* 13 16 10/7 Morningside*# 54 6 10/14 at Northern Colorado* 38 24 10/21 South Dakota State* 42 0
10/23 at Northern Colorado* 18 17 10/30 Augustana* 49 7 11/6 at Northern Michigan* 6 30 213 131 1983 (6-5-0, 4-5 NCC) Coach: Pat Behrns 9/3 Michigan Tech 55 7 9/10 Montana State 21 3 9/17 at Augustana* 24 26 9/24 South Dakota State* 27 28 10/1 at Northern Colorado* 24 26 10/8 MSU Mankato*# 23 9 10/15 at St. Cloud State* 35 6 10/22 Nebraska-Omaha* 24 19 10/29 at North Dakota State* 6 23 11/5 at South Dakota* 16 26 11/12 Morningside* 20 7 275 180 1984 (8-3-0, 6-3 NCC) Coach: Pat Behrns 9/1 Michigan Tech 42 13 9/8 Wisconsin-Superior 6	9/17 at Augustana* 9 35 9/24 Morningside* 50 21 10/1 at St. Cloud State* 33 10 10/8 MSU Mankato* 18 21 10/15 Northern Colorado*# 52 40 10/22 at Nebraska-Omaha* 7 10 10/29 South Dakota State* 35 34 11/5 at South Dakota State* 27 34 292 228 1989 (3-7-1, 2-6-1 NCC) Coach: Roger Thomas 9/2 at No. Michigan 22 24 9/9 Minnesota-Duluth 17 14 9/16 South Dakota State* 13 23 9/23 at South Dakota State* 14 17 9/30 Morningside* 17 12 10/7 at Augustana* 39 49 10/14 Nebraska-Omaha* 33 23 10/21 at Northern Colorado* 17 34 10/28 St. Cloud State*# 18 31 11/4 at MSU Mankato* 14 14 11/11 at North Dakota St.* 0 21 204 262	11/27 MSU Mankato& 54 21 12/4 at Indiana, Pa.& 6 21 313 180 1994 (10-3-0, 7-2 NCC) NCC CHAMPIONS Coach: Roger Thomas 9/10 Bemidji State 42 6 9/17 at Morningside* 31 0 9/24 St. Cloud State* 17 18 10/1 at Northern Colorado* 6 21 10/8 at MSU Mankato* 17 16 10/15 Augustana*# 21 7 10/22 Nebraska-Omaha* 40 11 10/29 at North Dakota St.*^ 34 13 11/5 at South Dakota St.*^ 34 13 11/5 at South Dakota State* 32 6 11/19 NE Missouri State& 18 6 11/26 North Dakota State& 14 7 12/3 at North Alabama& 7 35 302 166 1995 (9-2-0, 8-1 NCC) NCC CHAMPIONS Coach: Roger Thomas 9/9 at Bemidji State^ 63 0	9/25 MSU Mankato* 35 28 10/2 North Dakota State* 13 10 10/9 at Morningside* 31 6 10/16 Northern Colorado*# 24 16 10/23 at South Dakota State* 7 21 10/30 at Augustana* 27 0 11/6 St. Cloud State* 45 7 11/13 Nebraska-Omaha* 31 13 11/20 at NW Mo. State& (ot) 13 20 272 131 2000 (8-3-0, 6-3 NCC) Coach: Dale Lennon 9/2 Central Washington 52 7 9/9 Minnesota-Crookston 49 3 9/16 South Dakota* 42 14 9/23 at MSU Mankato* 28 0 9/30 at North Dakota State* 13 16 10/7 Morningside*# 54 6 10/14 at Northern Colorado* 38 24 10/21 South Dakota State* 42 0 10/22 Augustana* 23 35 11/4 at St. Cloud State*^ 38 14
10/23 at Northern Colorado* 18 17 10/30 Augustana* 49 7 11/6 at Northern Michigan* 6 30 213 131 1983 (6-5-0, 4-5 NCC) Coach: Pat Behrns 9/3 Michigan Tech 55 7 9/10 Montana State 21 3 9/17 at Augustana* 24 26 9/24 South Dakota State* 27 28 10/1 at Northern Colorado* 24 26 10/8 MSU Mankato*# 23 9 10/15 at St. Cloud State* 35 6 10/22 Nebraska-Omaha* 24 19 10/29 at North Dakota State* 6 23 11/5 at South Dakota* 16 26 11/12 Morningside* 20 7 275 180 1984 (8-3-0, 6-3 NCC) Coach: Pat Behrns 9/1 Michigan Tech 42 13 9/8 Wisconsin-Superior 6	9/17 at Augustana* 9 35 9/24 Morningside* 50 21 10/1 at St. Cloud State* 33 10 10/8 MSU Mankato* 18 21 10/15 Northern Colorado*# 52 40 10/22 at Nebraska-Omaha* 7 10 10/29 South Dakota State* 35 34 11/5 at South Dakota State* 24 9 11/12 North Dakota State* 27 34 292 228 1989 (3-7-1, 2-6-1 NCC) Coach: Roger Thomas 9/2 at No. Michigan 22 24 9/9 Minnesota-Duluth 17 14 9/16 South Dakota State* 13 23 9/23 at South Dakota* 14 17 9/30 Morningside* 17 12 10/7 at Augustana* 39 49 10/14 Nebraska-Omaha* 33 23 10/21 at Northern Colorado* 17 34 10/28 St. Cloud State*# 18 31 11/4 at MSU Mankato* 14 14 11/11 at North Dakota St.* 0 21 204 262	11/27 MSU Mankato& 54 21 12/4 at Indiana, Pa.& 6 21 313 180 1994 (10-3-0, 7-2 NCC) NCC CHAMPIONS Coach: Roger Thomas 9/10 Bemidji State 42 6 9/17 at Morningside* 31 0 9/24 St. Cloud State* 17 18 10/1 at Northern Colorado* 6 21 10/8 at MSU Mankato* 17 16 10/15 Augustana*# 21 7 10/22 Nebraska-Omaha* 40 11 10/29 at North Dakota St.*^ 34 13 11/5 at South Dakota St.*^ 34 13 11/5 at South Dakota State* 32 6 11/19 NE Missouri State& 18 6 11/26 North Dakota State& 14 7 12/3 at North Alabama& 7 35 302 166 1995 (9-2-0, 8-1 NCC) NCC CHAMPIONS Coach: Roger Thomas 9/9 at Bemidji State^ 63 0 9/16 Northern Colorado* 34 13	9/25 MSU Mankato* 35 28 10/2 North Dakota State* 13 10 10/9 at Morningside* 31 6 10/16 Northern Colorado*# 24 16 10/23 at South Dakota State* 7 21 10/30 at Augustana* 27 0 11/6 St. Cloud State* 45 7 11/13 Nebraska-Omaha* 31 13 11/20 at NW Mo. State& (ot) 13 20 272 131 2000 (8-3-0, 6-3 NCC) Coach: Dale Lennon 9/2 Central Washington 52 7 9/9 Minnesota-Crookston 49 3 9/16 South Dakota* 42 14 9/23 at MSU Mankato* 28 0 9/30 at North Dakota State* 13 16 10/7 Morningside*# 54 6 10/14 at Northern Colorado* 38 24 10/21 South Dakota State* 42 0 10/28 Augustana* 23 35 11/4 at St. Cloud State* 38 14 11/11 at Nebraska-Omaha* 25 27 404 146
10/23 at Northern Colorado* 18 17 10/30 Augustana* 49 7 11/6 at Northern Michigan* 6 30 213 131 1983 (6-5-0, 4-5 NCC) Coach: Pat Behrns 9/3 Michigan Tech 55 7 9/10 Montana State 21 3 9/17 at Augustana* 24 26 9/24 South Dakota State* 27 28 10/1 at Northern Colorado* 24 26 10/18 MSU Mankato*# 23 9 10/15 at S.C. Cloud State* 35 6 23 11/29 at North Dakota State* 6 23 11/5 at South Dakota* 16 26 11/12 Morningside* 20 7 275 180 1984 (8-3-0, 6-3 NCC) Coach: Pat Behrns 9/1 Michigan Tech 42 13 9/8 Wisconsin-Superior 62 0 9/15 Augustana* 35 10	9/17 at Augustana* 9 35 9/24 Morningside* 50 21 10/1 at St. Cloud State* 33 10 10/8 MSU Mankato* 18 21 10/15 Northern Colorado*# 52 40 10/22 at Nebraska-Omaha* 7 10 10/29 South Dakota State* 35 34 11/5 at South Dakota State* 27 34 292 228 1989 (3-7-1, 2-6-1 NCC) Coach: Roger Thomas 9/2 at No. Michigan 22 24 9/9 Minnesota-Duluth 17 14 9/16 South Dakota State* 13 23 9/23 at South Dakota State* 14 17 9/30 Morningside* 17 12 10/7 at Augustana* 39 49 10/14 Nebraska-Omaha* 33 23 10/21 at Northern Colorado* 17 34 10/28 St. Cloud State*# 18 31 11/4 at MSU Mankato* 14 14 11/11 at North Dakota St.* 0 21 204 262 1990 (7-3-0, 7-2 NCC) Coach: Roger Thomas	11/27 MSU Mankato& 54 21 12/4 at Indiana, Pa.& 6 21 313 180 1994 (10-3-0, 7-2 NCC) NCC CHAMPIONS Coach: Roger Thomas 9/10 Bemidji State 42 6 9/17 at Morningside* 31 0 9/24 St. Cloud State* 17 18 10/1 at Northern Colorado* 6 21 10/8 at MSU Mankato* 17 16 10/15 Augustana*# 21 7 10/22 Nebraska-Omaha* 40 11 10/29 at North Dakota St.*^ 34 13 11/5 at South Dakota St.*^ 34 13 11/5 North Dakota State* 32 6 11/19 NE Missouri State& 18 6 11/26 North Dakota State& 14 7 12/3 at North Alabama& 7 35 302 166 1995 (9-2-0, 8-1 NCC) NCC CHAMPIONS Coach: Roger Thomas 9/9 at Bemidji State^ 63 0 9/16 Northern Colorado* 34 13 9/23 at Augustana* 39 29	9/25 MSU Mankato* 35 28 10/2 North Dakota State* 13 10 10/9 at Morningside* 31 6 10/16 Northern Colorado*# 24 16 10/23 at South Dakota State* 7 21 10/30 at Augustana* 27 0 11/6 St. Cloud State* 45 7 11/13 Nebraska-Omaha* 31 13 11/20 at NW Mo. State& (ot) 13 20 272 131 2000 (8-3-0, 6-3 NCC) Coach: Dale Lennon 9/2 Central Washington 52 7 9/9 Minnesota-Crookston 49 3 9/16 South Dakota* 42 14 9/23 at MSU Mankato* 28 0 9/16 South Dakota* 42 14 9/23 at North Dakota State* 13 16 10/7 Morningside*# 54 6 10/14 at Northern Colorado* 38 24 10/21 South Dakota State* 42 0 10/28 Augustana* 23 35 11/4 at St. Cloud State* 3 14 11/11 at Nebraska-Omaha* 25 27 404 146 2001 (14-1-0, 7-1 NCC)
10/23 at Northern Colorado* 18 17 10/30 Augustana* 49 7 11/6 at Northern Michigan* 6 30 213 131 1983 (6-5-0, 4-5 NCC) Coach: Pat Behrns 9/3 Michigan Tech 55 7 9/10 Montana State 21 3 9/17 at Augustana* 24 26 9/24 South Dakota State* 27 28 10/1 at Northern Colorado* 24 26 10/8 MSU Mankato*# 23 9 10/15 at SC Cloud State* 35 6 10/22 Nebraska-Omaha* 24 19 10/22 Nebraska-Omaha* 24 19 11/5 at South Dakota State* 6 23 11/5 at South Dakota* 16 26 11/12 Morningside* 20 7 275 180 1984 (8-3-0, 6-3 NCC) Coach: Pat Behrns 20 7 <t< td=""><td>9/17 at Augustana* 9 35 9/24 Morningside* 50 21 10/1 at St. Cloud State* 33 10 10/8 MSU Mankato* 18 21 10/15 Northern Colorado*# 52 40 10/22 at Nebraska-Omaha* 7 10 10/29 South Dakota State* 35 34 11/5 at South Dakota State* 27 34 292 228 1989 (3-7-1, 2-6-1 NCC) Coach: Roger Thomas 9/2 at No. Michigan 22 24 9/9 Minnesota-Duluth 17 14 9/16 South Dakota State* 13 23 9/23 at South Dakota State* 14 17 9/30 Morningside* 17 12 10/7 at Augustana* 39 49 10/14 Nebraska-Omaha* 33 23 10/21 at Northern Colorado* 17 34 10/28 St. Cloud State*# 18 31 11/4 at MSU Mankato* 14 14 11/11 at North Dakota St.* 0 21 204 262 1990 (7-3-0, 7-2 NCC) Coach: Roger Thomas 9/8 at Tex. A&M-Kingsville 23 26</td><td>11/27 MSU Mankato& 54 21 12/4 at Indiana, Pa.& 6 21 313 180 1994 (10-3-0, 7-2 NCC) NCC CHAMPIONS Coach: Roger Thomas 9/10 Bemidji State 42 6 9/17 at Morningside* 31 0 9/24 St. Cloud State* 17 18 10/1 at Northern Colorado* 6 21 10/8 at MSU Mankato* 17 16 10/15 Augustana*# 21 7 10/22 Nebraska-Omaha* 40 11 10/29 at North Dakota St.*^ 34 13 11/5 at South Dakota St.*^ 34 13 11/5 South Dakota State* 32 6 11/12 South Dakota State* 32 6 11/19 NE Missouri State& 18 6 11/26 North Dakota State& 14 7 12/3 at North Alabama& 7 35 302 166 1995 (9-2-0, 8-1 NCC) NCC CHAMPIONS Coach: Roger Thomas 9/9 at Bemidji State^ 63 0 9/16 Northern Colorado* 34 13 9/23 at Augustana* 39 29 9/30 South Dakota State* 14 3 10/7 at Nebraska-Omaha*^ 31 16</td><td>9/25 MSU Mankato* 35 28 10/2 North Dakota State* 13 10 10/9 at Morningside* 31 6 10/16 Northern Colorado*# 24 16 10/23 at South Dakota State* 7 21 10/30 at Augustana* 27 0 11/6 St. Cloud State* 45 7 11/13 Nebraska-Omaha* 31 13 11/20 at NW Mo. State& (ot) 13 20 272 131 2000 (8-3-0, 6-3 NCC) Coach: Dale Lennon 9/2 Central Washington 52 7 9/9 Minnesota-Crookston 49 3 9/16 South Dakota* 42 14 9/23 at MSU Mankato* 28 0 9/30 at North Dakota State* 13 16 10/7 Morningside*# 54 6 10/14 at Northern Colorado* 38 24 10/21 South Dakota State* 42 0 10/28 Augustana* 23 35 11/4 at St. Cloud State* 42 0 10/28 Augustana* 23 35 11/4 at St. Cloud State* 38 14 11/11 at Nebraska-Omaha* 25 27 404 146 2001 (14-1-0, 7-1 NCC) NCC CHAMPIONS</td></t<>	9/17 at Augustana* 9 35 9/24 Morningside* 50 21 10/1 at St. Cloud State* 33 10 10/8 MSU Mankato* 18 21 10/15 Northern Colorado*# 52 40 10/22 at Nebraska-Omaha* 7 10 10/29 South Dakota State* 35 34 11/5 at South Dakota State* 27 34 292 228 1989 (3-7-1, 2-6-1 NCC) Coach: Roger Thomas 9/2 at No. Michigan 22 24 9/9 Minnesota-Duluth 17 14 9/16 South Dakota State* 13 23 9/23 at South Dakota State* 14 17 9/30 Morningside* 17 12 10/7 at Augustana* 39 49 10/14 Nebraska-Omaha* 33 23 10/21 at Northern Colorado* 17 34 10/28 St. Cloud State*# 18 31 11/4 at MSU Mankato* 14 14 11/11 at North Dakota St.* 0 21 204 262 1990 (7-3-0, 7-2 NCC) Coach: Roger Thomas 9/8 at Tex. A&M-Kingsville 23 26	11/27 MSU Mankato& 54 21 12/4 at Indiana, Pa.& 6 21 313 180 1994 (10-3-0, 7-2 NCC) NCC CHAMPIONS Coach: Roger Thomas 9/10 Bemidji State 42 6 9/17 at Morningside* 31 0 9/24 St. Cloud State* 17 18 10/1 at Northern Colorado* 6 21 10/8 at MSU Mankato* 17 16 10/15 Augustana*# 21 7 10/22 Nebraska-Omaha* 40 11 10/29 at North Dakota St.*^ 34 13 11/5 at South Dakota St.*^ 34 13 11/5 South Dakota State* 32 6 11/12 South Dakota State* 32 6 11/19 NE Missouri State& 18 6 11/26 North Dakota State& 14 7 12/3 at North Alabama& 7 35 302 166 1995 (9-2-0, 8-1 NCC) NCC CHAMPIONS Coach: Roger Thomas 9/9 at Bemidji State^ 63 0 9/16 Northern Colorado* 34 13 9/23 at Augustana* 39 29 9/30 South Dakota State* 14 3 10/7 at Nebraska-Omaha*^ 31 16	9/25 MSU Mankato* 35 28 10/2 North Dakota State* 13 10 10/9 at Morningside* 31 6 10/16 Northern Colorado*# 24 16 10/23 at South Dakota State* 7 21 10/30 at Augustana* 27 0 11/6 St. Cloud State* 45 7 11/13 Nebraska-Omaha* 31 13 11/20 at NW Mo. State& (ot) 13 20 272 131 2000 (8-3-0, 6-3 NCC) Coach: Dale Lennon 9/2 Central Washington 52 7 9/9 Minnesota-Crookston 49 3 9/16 South Dakota* 42 14 9/23 at MSU Mankato* 28 0 9/30 at North Dakota State* 13 16 10/7 Morningside*# 54 6 10/14 at Northern Colorado* 38 24 10/21 South Dakota State* 42 0 10/28 Augustana* 23 35 11/4 at St. Cloud State* 42 0 10/28 Augustana* 23 35 11/4 at St. Cloud State* 38 14 11/11 at Nebraska-Omaha* 25 27 404 146 2001 (14-1-0, 7-1 NCC) NCC CHAMPIONS
10/23 at Northern Colorado* 18 17 10/30 Augustana* 49 7 11/6 at Northern Michigan* 6 30 213 131 1983 (6-5-0, 4-5 NCC) Coach: Pat Behrns 9/3 Michigan Tech 55 7 9/10 Montana State 21 3 9/17 at Augustana* 24 26 9/24 South Dakota State* 27 28 10/1 at Northern Colorado* 24 26 10/8 MSU Mankato*# 23 9 10/15 at St. Cloud State* 35 6 10/29 at North Dakota State* 6 23 11/5 at South Dakota State* 6 23 11/12 Morningside* 20 7 275 180 1984 (8-3-0, 6-3 NCC) Coach: Pat Behrns 9/1 Michigan Tech 42 13 9/8 Wisconsin-Superior 62 0 9/15 </td <td>9/17 at Augustana* 9 35 9/24 Morningside* 50 21 10/1 at St. Cloud State* 33 10 10/8 MSU Mankato* 18 21 10/15 Northern Colorado*# 52 40 10/22 at Nebraska-Omaha* 7 10 10/29 South Dakota State* 35 34 11/5 at South Dakota State* 27 34 292 228 1989 (3-7-1, 2-6-1 NCC) Coach: Roger Thomas 9/2 at No. Michigan 22 24 9/9 Minnesota-Duluth 17 14 9/16 South Dakota State* 13 23 9/23 at South Dakota State* 13 23 9/23 at South Dakota State* 14 17 9/30 Morningside* 17 12 10/7 at Augustana* 39 49 10/14 Nebraska-Omaha* 33 23 10/21 at Northern Colorado* 17 34 10/28 St. Cloud State*# 18 31 11/4 at MSU Mankato* 14 14 11/11 at North Dakota St.* 0 21 204 262 1990 (7-3-0, 7-2 NCC) Coach: Roger Thomas 9/8 at Tex. A&M-Kingsville 23 26 9/15 at South Dakota St.* 24 21</td> <td>11/27 MSU Mankato& 54 21 12/4 at Indiana, Pa.& 6 21 313 180 1994 (10-3-0, 7-2 NCC) NCC CHAMPIONS Coach: Roger Thomas 9/10 Bemidji State 42 6 9/17 at Morningside* 31 0 9/24 St. Cloud State* 17 18 10/1 at Northern Colorado* 6 21 10/8 at MSU Mankato* 17 16 10/15 Augustana*# 21 7 10/22 Nebraska-Omaha* 40 11 10/29 at North Dakota St.*^ 34 13 11/5 at South Dakota St.* 32 6 11/12 South Dakota State* 32 6 11/19 NE Missouri State& 18 6 11/26 North Dakota State& 14 7 12/3 at North Alabama& 7 35 302 166 1995 (9-2-0, 8-1 NCC) NCC CHAMPIONS Coach: Roger Thomas 9/9 at Bemidji State^ 63 0 9/16 Northern Colorado* 34 13 9/23 at Augustana* 39 29 9/30 South Dakota State* 14 3 10/7 at Nebraska-Omaha*^ 31 16 10/14 MSU Mankato*# 27 21</td> <td>9/25 MSU Mankato* 35 28 10/2 North Dakota State* 13 10 10/9 at Morningside* 31 6 10/16 Northern Colorado*# 24 16 10/23 at South Dakota State* 7 21 10/30 at Augustana* 27 0 11/6 St. Cloud State* 45 7 11/13 Nebraska-Omaha* 31 13 11/20 at NW Mo. State& (ot) 13 20 272 131 2000 (8-3-0, 6-3 NCC) Coach: Dale Lennon 9/2 Central Washington 52 7 9/9 Minnesota-Crookston 49 3 9/16 South Dakota* 42 14 9/23 at MSU Mankato* 28 0 9/30 at North Dakota State* 13 16 10/7 Morningside*# 54 6 10/14 at Northern Colorado* 38 24 10/21 South Dakota State* 13 16 10/7 Morningside*# 54 6 10/14 at Northern Colorado* 38 24 10/21 South Dakota State* 13 16 10/28 Augustana* 23 35 11/4 at St. Cloud State* 13 14 11/11 at Nebraska-Omaha* 25 27 404 146 2001 (14-1-0, 7-1 NCC) NCC CHAMPIONS Coach: Dale Lennon</td>	9/17 at Augustana* 9 35 9/24 Morningside* 50 21 10/1 at St. Cloud State* 33 10 10/8 MSU Mankato* 18 21 10/15 Northern Colorado*# 52 40 10/22 at Nebraska-Omaha* 7 10 10/29 South Dakota State* 35 34 11/5 at South Dakota State* 27 34 292 228 1989 (3-7-1, 2-6-1 NCC) Coach: Roger Thomas 9/2 at No. Michigan 22 24 9/9 Minnesota-Duluth 17 14 9/16 South Dakota State* 13 23 9/23 at South Dakota State* 13 23 9/23 at South Dakota State* 14 17 9/30 Morningside* 17 12 10/7 at Augustana* 39 49 10/14 Nebraska-Omaha* 33 23 10/21 at Northern Colorado* 17 34 10/28 St. Cloud State*# 18 31 11/4 at MSU Mankato* 14 14 11/11 at North Dakota St.* 0 21 204 262 1990 (7-3-0, 7-2 NCC) Coach: Roger Thomas 9/8 at Tex. A&M-Kingsville 23 26 9/15 at South Dakota St.* 24 21	11/27 MSU Mankato& 54 21 12/4 at Indiana, Pa.& 6 21 313 180 1994 (10-3-0, 7-2 NCC) NCC CHAMPIONS Coach: Roger Thomas 9/10 Bemidji State 42 6 9/17 at Morningside* 31 0 9/24 St. Cloud State* 17 18 10/1 at Northern Colorado* 6 21 10/8 at MSU Mankato* 17 16 10/15 Augustana*# 21 7 10/22 Nebraska-Omaha* 40 11 10/29 at North Dakota St.*^ 34 13 11/5 at South Dakota St.* 32 6 11/12 South Dakota State* 32 6 11/19 NE Missouri State& 18 6 11/26 North Dakota State& 14 7 12/3 at North Alabama& 7 35 302 166 1995 (9-2-0, 8-1 NCC) NCC CHAMPIONS Coach: Roger Thomas 9/9 at Bemidji State^ 63 0 9/16 Northern Colorado* 34 13 9/23 at Augustana* 39 29 9/30 South Dakota State* 14 3 10/7 at Nebraska-Omaha*^ 31 16 10/14 MSU Mankato*# 27 21	9/25 MSU Mankato* 35 28 10/2 North Dakota State* 13 10 10/9 at Morningside* 31 6 10/16 Northern Colorado*# 24 16 10/23 at South Dakota State* 7 21 10/30 at Augustana* 27 0 11/6 St. Cloud State* 45 7 11/13 Nebraska-Omaha* 31 13 11/20 at NW Mo. State& (ot) 13 20 272 131 2000 (8-3-0, 6-3 NCC) Coach: Dale Lennon 9/2 Central Washington 52 7 9/9 Minnesota-Crookston 49 3 9/16 South Dakota* 42 14 9/23 at MSU Mankato* 28 0 9/30 at North Dakota State* 13 16 10/7 Morningside*# 54 6 10/14 at Northern Colorado* 38 24 10/21 South Dakota State* 13 16 10/7 Morningside*# 54 6 10/14 at Northern Colorado* 38 24 10/21 South Dakota State* 13 16 10/28 Augustana* 23 35 11/4 at St. Cloud State* 13 14 11/11 at Nebraska-Omaha* 25 27 404 146 2001 (14-1-0, 7-1 NCC) NCC CHAMPIONS Coach: Dale Lennon
10/23 at Northern Colorado* 18 17 10/30 Augustana* 49 7 11/6 at Northern Michigan* 6 30 213 131 1983 (6-5-0, 4-5 NCC) Coach: Pat Behrns 9/3 Michigan Tech 55 7 9/10 Montana State 21 3 9/17 at Augustana* 24 26 9/24 South Dakota State* 27 28 10/1 at Northern Colorado* 24 26 10/8 MSU Mankato*# 23 9 10/15 at SC Cloud State* 35 6 10/22 Nebraska-Omaha* 24 19 10/22 Nebraska-Omaha* 24 19 11/5 at South Dakota State* 6 23 11/5 at South Dakota* 16 26 11/12 Morningside* 20 7 275 180 1984 (8-3-0, 6-3 NCC) Coach: Pat Behrns 20 7 <t< td=""><td>9/17 at Augustana* 9 35 9/24 Morningside* 50 21 10/1 at St. Cloud State* 33 10 10/8 MSU Mankato* 18 21 10/15 Northern Colorado*# 52 40 10/22 at Nebraska-Omaha* 7 10 10/29 South Dakota State* 35 34 11/5 at South Dakota State* 27 34 292 228 1989 (3-7-1, 2-6-1 NCC) Coach: Roger Thomas 9/2 at No. Michigan 22 24 9/9 Minnesota-Duluth 17 14 9/16 South Dakota State* 13 23 9/23 at South Dakota State* 14 17 9/30 Morningside* 17 12 10/7 at Augustana* 39 49 10/14 Nebraska-Omaha* 33 23 10/21 at Northern Colorado* 17 34 10/28 St. Cloud State*# 18 31 11/4 at MSU Mankato* 14 14 11/11 at North Dakota St.* 0 21 204 262 1990 (7-3-0, 7-2 NCC) Coach: Roger Thomas 9/8 at Tex. A&M-Kingsville 23 26</td><td>11/27 MSU Mankato& 54 21 12/4 at Indiana, Pa.& 6 21 313 180 1994 (10-3-0, 7-2 NCC) NCC CHAMPIONS Coach: Roger Thomas 9/10 Bemidji State 42 6 9/17 at Morningside* 31 0 9/24 St. Cloud State* 17 18 10/1 at Northern Colorado* 6 21 10/8 at MSU Mankato* 17 16 10/15 Augustana*# 21 7 10/22 Nebraska-Omaha* 40 11 10/29 at North Dakota St.*^ 34 13 11/5 at South Dakota St.*^ 34 13 11/5 at South Dakota State* 32 6 11/19 NE Missouri State& 18 6 11/26 North Dakota State& 14 7 12/3 at North Alabama& 7 35 302 166 1995 (9-2-0, 8-1 NCC) NCC CHAMPIONS Coach: Roger Thomas 9/9 at Bemidji State^ 63 0 9/16 Northern Colorado* 34 13 9/23 at Augustana* 39 29 9/30 South Dakota State* 14 3 10/7 at Nebraska-Omaha*^ 31 16 10/14 MSU Mankato*# 27 21 10/21 at South Dakota* 0 35</td><td>9/25 MSU Mankato* 35 28 10/2 North Dakota State* 13 10 10/9 at Morningside* 31 6 10/16 Northern Colorado*# 24 16 10/23 at South Dakota State* 7 21 10/30 at Augustana* 27 0 11/6 St. Cloud State* 45 7 11/13 Nebraska-Omaha* 31 13 11/20 at NW Mo. State& (ot) 13 20 272 131 2000 (8-3-0, 6-3 NCC) Coach: Dale Lennon 9/2 Central Washington 52 7 9/9 Minnesota-Crookston 49 3 9/16 South Dakota* 42 14 9/23 at MSU Mankato* 28 0 9/30 at North Dakota State* 13 16 10/7 Morningside*# 54 6 10/14 at Northern Colorado* 38 24 10/21 South Dakota State* 42 0 10/28 Augustana* 23 35 11/4 at St. Cloud State* 42 0 10/28 Augustana* 23 35 11/4 at St. Cloud State* 38 14 11/11 at Nebraska-Omaha* 25 27 404 146 2001 (14-1-0, 7-1 NCC) NCC CHAMPIONS</td></t<>	9/17 at Augustana* 9 35 9/24 Morningside* 50 21 10/1 at St. Cloud State* 33 10 10/8 MSU Mankato* 18 21 10/15 Northern Colorado*# 52 40 10/22 at Nebraska-Omaha* 7 10 10/29 South Dakota State* 35 34 11/5 at South Dakota State* 27 34 292 228 1989 (3-7-1, 2-6-1 NCC) Coach: Roger Thomas 9/2 at No. Michigan 22 24 9/9 Minnesota-Duluth 17 14 9/16 South Dakota State* 13 23 9/23 at South Dakota State* 14 17 9/30 Morningside* 17 12 10/7 at Augustana* 39 49 10/14 Nebraska-Omaha* 33 23 10/21 at Northern Colorado* 17 34 10/28 St. Cloud State*# 18 31 11/4 at MSU Mankato* 14 14 11/11 at North Dakota St.* 0 21 204 262 1990 (7-3-0, 7-2 NCC) Coach: Roger Thomas 9/8 at Tex. A&M-Kingsville 23 26	11/27 MSU Mankato& 54 21 12/4 at Indiana, Pa.& 6 21 313 180 1994 (10-3-0, 7-2 NCC) NCC CHAMPIONS Coach: Roger Thomas 9/10 Bemidji State 42 6 9/17 at Morningside* 31 0 9/24 St. Cloud State* 17 18 10/1 at Northern Colorado* 6 21 10/8 at MSU Mankato* 17 16 10/15 Augustana*# 21 7 10/22 Nebraska-Omaha* 40 11 10/29 at North Dakota St.*^ 34 13 11/5 at South Dakota St.*^ 34 13 11/5 at South Dakota State* 32 6 11/19 NE Missouri State& 18 6 11/26 North Dakota State& 14 7 12/3 at North Alabama& 7 35 302 166 1995 (9-2-0, 8-1 NCC) NCC CHAMPIONS Coach: Roger Thomas 9/9 at Bemidji State^ 63 0 9/16 Northern Colorado* 34 13 9/23 at Augustana* 39 29 9/30 South Dakota State* 14 3 10/7 at Nebraska-Omaha*^ 31 16 10/14 MSU Mankato*# 27 21 10/21 at South Dakota* 0 35	9/25 MSU Mankato* 35 28 10/2 North Dakota State* 13 10 10/9 at Morningside* 31 6 10/16 Northern Colorado*# 24 16 10/23 at South Dakota State* 7 21 10/30 at Augustana* 27 0 11/6 St. Cloud State* 45 7 11/13 Nebraska-Omaha* 31 13 11/20 at NW Mo. State& (ot) 13 20 272 131 2000 (8-3-0, 6-3 NCC) Coach: Dale Lennon 9/2 Central Washington 52 7 9/9 Minnesota-Crookston 49 3 9/16 South Dakota* 42 14 9/23 at MSU Mankato* 28 0 9/30 at North Dakota State* 13 16 10/7 Morningside*# 54 6 10/14 at Northern Colorado* 38 24 10/21 South Dakota State* 42 0 10/28 Augustana* 23 35 11/4 at St. Cloud State* 42 0 10/28 Augustana* 23 35 11/4 at St. Cloud State* 38 14 11/11 at Nebraska-Omaha* 25 27 404 146 2001 (14-1-0, 7-1 NCC) NCC CHAMPIONS
10/23 at Northern Colorado* 18 17 10/30 Augustana* 49 7 11/6 at Northern Michigan* 6 30 213 131 1983 (6-5-0, 4-5 NCC) Coach: Pat Behrns 9/3 Michigan Tech 55 7 9/10 Montana State 21 3 9/17 at Augustana* 24 26 10/1 at Northern Colorado* 24 26 10/8 MSU Mankato*# 23 9 10/15 at St. Cloud State* 35 6 10/29 at North Dakota State* 6 23 11/5 at South Dakota State* 6 26 11/12 Morningside* 20 7 275 180 1984 (8-3-0, 6-3 NCC) Coach: Pat Behrns 9/1 Michigan Tech 42 13 9/8 Wisconsin-Superior 62 0 9/15 Augustana* 35 10 9/22 at Sout	9/17 at Augustana* 9 35 9/24 Morningside* 50 21 10/1 at St. Cloud State* 33 10 10/8 MSU Mankato* 18 21 10/15 Northern Colorado*# 52 40 10/22 at Nebraska-Omaha* 7 10 10/29 South Dakota State* 35 34 11/5 at South Dakota State* 24 9 11/12 North Dakota State* 27 34 292 228 1989 (3-7-1, 2-6-1 NCC) Coach: Roger Thomas 9/2 at No. Michigan 22 24 9/9 Minnesota-Duluth 17 14 9/16 South Dakota State* 13 23 9/23 at South Dakota State* 14 17 9/30 Morningside* 17 12 10/7 at Augustana* 39 49 10/14 Nebraska-Omaha* 33 23 10/21 at Northern Colorado* 17 34 10/28 St. Cloud State*# 18 31 11/4 at MSU Mankato* 14 14 11/11 at North Dakota St.* 0 21 204 262 1990 (7-3-0, 7-2 NCC) Coach: Roger Thomas 9/8 at Tex. A&M-Kingsville 23 26 9/15 at South Dakota St.* 24 21 9/22 South Dakota* 24 21 9/22 South Dakota* 24 21	11/27 MSU Mankato& 54 21 12/4 at Indiana, Pa.& 6 21 313 180 1994 (10-3-0, 7-2 NCC) NCC CHAMPIONS Coach: Roger Thomas 9/10 Bemidji State 42 6 9/17 at Morningside* 31 0 9/24 St. Cloud State* 17 18 10/1 at Northern Colorado* 6 21 10/8 at MSU Mankato* 17 16 10/15 Augustana*# 21 7 10/22 Nebraska-Omaha* 40 11 10/29 at North Dakota St.*^ 34 13 11/5 at South Dakota State* 32 6 11/19 NE Missouri State& 18 6 11/26 North Dakota State& 14 7 12/3 at North Alabama& 7 35 302 166 1995 (9-2-0, 8-1 NCC) NCC CHAMPIONS Coach: Roger Thomas 9/9 at Bemidji State^ 63 0 9/16 Northern Colorado* 34 13 9/23 at Augustana* 39 29 9/30 South Dakota State* 14 3 10/7 at Nebraska-Omaha*^ 31 16 10/14 MSU Mankato*# 27 21 10/21 at South Dakota* 0 35 10/28 at Morningside* 44 21	9/25 MSU Mankato* 35 28 10/2 North Dakota State* 13 10 10/9 at Morningside* 31 6 10/16 Northern Colorado*# 24 16 10/23 at South Dakota State* 7 21 10/30 at Augustana* 27 0 11/6 St. Cloud State* 45 7 11/13 Nebraska-Omaha* 31 13 11/20 at NW Mo. State& (ot) 13 20 272 131 2000 (8-3-0, 6-3 NCC) Coach: Dale Lennon 9/2 Central Washington 52 7 9/9 Minnesota-Crookston 49 3 9/16 South Dakota* 42 14 9/23 at MSU Mankato* 28 0 9/30 at North Dakota State* 13 16 10/7 Morningside*# 54 6 10/14 at Northern Colorado* 38 24 10/21 South Dakota State* 42 0 10/28 Augustana* 23 35 11/4 at St. Cloud State* 38 14 11/11 at Nebraska-Omaha* 25 27 404 146 2001 (14-1-0, 7-1 NCC) NCC CHAMPIONS Coach: Dale Lennon NCAA Division II Champions
10/23 at Northern Colorado* 18 17 10/30 Augustana* 49 7 11/6 at Northern Michigan* 6 30 213 131 1983 (6-5-0, 4-5 NCC) Coach: Pat Behrns 9/3 Michigan Tech 55 7 9/10 Montana State 21 3 9/17 at Augustana* 24 26 9/24 South Dakota State* 27 28 10/1 at Northern Colorado* 24 26 10/8 MSU Mankato*# 23 9 10/15 at St. Cloud State* 35 6 10/22 Nebraska-Omaha* 24 19 10/29 at North Dakota State* 6 23 11/5 at South Dakota* 16 26 11/12 Morningside* 20 7 275 180 1984 (8-3-0, 6-3 NCC) Coach: Pat Behrns 20 7 9/1 Michigan Tech 42 13	9/17 at Augustana* 9 35 9/24 Morningside* 50 21 10/1 at St. Cloud State* 33 10 10/8 MSU Mankato* 18 21 10/15 Northern Colorado*# 52 40 10/22 at Nebraska-Omaha* 7 10 10/29 South Dakota State* 35 34 11/5 at South Dakota State* 27 34 292 228 1989 (3-7-1, 2-6-1 NCC) Coach: Roger Thomas 9/2 at No. Michigan 22 24 9/9 Minnesota-Duluth 17 14 9/16 South Dakota State* 13 23 9/23 at South Dakota State* 14 17 9/30 Morningside* 17 12 10/7 at Augustana* 39 49 10/14 Nebraska-Omaha* 33 23 10/21 at Northern Colorado* 17 34 10/28 St. Cloud State*# 18 31 11/4 at MSU Mankato* 14 14 11/11 at North Dakota St.* 0 21 204 262 1990 (7-3-0, 7-2 NCC) Coach: Roger Thomas 9/8 at Tex. A&M-Kingsville 23 26 9/15 at South Dakota St.* 24 21 9/29 at Morningside* 25 22 10/6 Augustana* 35 27 10/13 at Nebraska-Omaha* 35 10	11/27 MSU Mankato& 54 21 12/4 at Indiana, Pa.& 6 21 313 180 1994 (10-3-0, 7-2 NCC) NCC CHAMPIONS Coach: Roger Thomas 9/10 Bemidji State 42 6 9/17 at Morningside* 31 0 9/24 St. Cloud State* 17 18 10/1 at Northern Colorado* 6 21 10/8 at MSU Mankato* 17 16 10/15 Augustana*# 21 7 10/22 Nebraska-Omaha* 40 11 10/29 at North Dakota St.*^ 34 13 11/5 at South Dakota St.*^ 34 13 11/5 at South Dakota State* 32 6 11/19 NE Missouri State& 18 6 11/26 North Dakota State& 14 7 12/3 at North Alabama& 7 35 302 166 1995 (9-2-0, 8-1 NCC) NCC CHAMPIONS Coach: Roger Thomas 9/9 at Bemidji State^ 63 0 9/16 Northern Colorado* 34 13 9/23 at Augustana* 39 29 9/30 South Dakota State* 14 3 10/7 at Nebraska-Omaha*^ 31 16 10/14 MSU Mankato*# 27 21 10/21 at South Dakota* 0 35	9/25 MSU Mankato* 35 28 10/2 North Dakota State* 13 10 10/9 at Morningside* 31 6 10/16 Northern Colorado*# 24 16 10/23 at South Dakota State* 7 21 10/30 at Augustana* 27 0 11/6 St. Cloud State* 45 7 11/13 Nebraska-Omaha* 31 13 11/20 at NW Mo. State& (ot) 13 20 272 131 2000 (8-3-0, 6-3 NCC) Coach: Dale Lennon 9/2 Central Washington 52 7 9/9 Minnesota-Crookston 49 3 9/16 South Dakota* 42 14 9/23 at MSU Mankato* 28 0 9/30 at North Dakota State* 13 16 10/7 Morningside*# 54 6 10/14 at Northern Colorado* 38 24 10/21 South Dakota State* 42 0 10/28 Augustana* 23 35 11/4 at St. Cloud State* 42 0 10/28 Augustana* 23 35 11/4 at St. Cloud State* 38 14 11/11 at Nebraska-Omaha* 25 27 404 146 2001 (14-1-0, 7-1 NCC) NCC CHAMPIONS Coach: Dale Lennon NCAA Division II Champions 9/1 at Central Washington 17 14 9/8 Minnesota-Crookston 57 6 9/15 Northern Colorado* 13 7
10/23 at Northern Colorado* 18 17 10/30 Augustana* 49 7 11/6 at Northern Michigan* 6 30 213 131 1983 (6-5-0, 4-5 NCC) Coach: Pat Behrns 9/3 Michigan Tech 55 7 9/10 Montana State 21 3 9/17 at Augustana* 24 26 9/24 South Dakota State* 27 28 10/1 at Northern Colorado* 24 26 10/8 MSU Mankato*# 23 9 10/15 at St. Cloud State* 35 6 10/22 Nebraska-Omaha* 24 19 10/29 at North Dakota State* 6 23 11/5 at South Dakota* 16 26 11/12 Morningside* 20 7 275 180 1984 (8-3-0, 6-3 NCC) Coach: Pat Behrns 9/1 Michigan Tech 42 13 9/8 Wisconsin-Superior 62 0 9/15 Augustana* 35 10 9/22 at South Dakota State* 46 7 9/29 Northern Colorado* 33 7 10/6 at MSU Mankato* 7 3 10/13 St. Cloud State*# 24 13 10/20 at Nebraska-Omaha* 3 28 10/27 North Dakota State* 3 14 11/3 South Dakota* 14 16 11/11 at Morningside* 30 0	9/17 at Augustana* 9 35 9/24 Morningside* 50 21 10/1 at St. Cloud State* 33 10 10/8 MSU Mankato* 18 21 10/15 Northern Colorado*# 52 40 10/22 at Nebraska-Omaha* 7 10 10/29 South Dakota State* 35 34 11/5 at South Dakota State* 27 34 292 228 1989 (3-7-1, 2-6-1 NCC) Coach: Roger Thomas 9/2 at No. Michigan 22 24 9/19 Minnesota-Duluth 17 14 9/16 South Dakota State* 13 23 9/23 at South Dakota State* 13 23 9/23 at South Dakota State* 14 17 9/30 Morningside* 17 12 10/7 at Augustana* 39 49 10/14 Nebraska-Omaha* 33 23 10/21 at Northern Colorado* 17 34 10/28 St. Cloud State*# 18 31 11/4 at MSU Mankato* 14 14 11/11 at North Dakota St.* 0 21 204 262 1990 (7-3-0, 7-2 NCC) Coach: Roger Thomas 9/8 at Tex. A&M-Kingsville 23 26 9/15 at South Dakota St.* 24 21 9/29 at Morningside* 25 22 10/6 Augustana* 35 27 10/13 at Nebraska-Omaha* 35 10 10/20 Northern Colorado*# 15 17	11/27 MSU Mankato& 54 21 12/4 at Indiana, Pa.& 6 21 313 180 1994 (10-3-0, 7-2 NCC) NCC CHAMPIONS Coach: Roger Thomas 9/10 Bemidji State 42 6 9/17 at Morningside* 31 0 9/24 St. Cloud State* 17 18 10/1 at Northern Colorado* 6 21 10/8 at MSU Mankato* 17 16 10/15 Augustana*# 21 7 10/22 Nebraska-Omaha* 40 11 10/29 at North Dakota St.*^ 34 13 11/5 at South Dakota St.*^ 34 13 11/5 at South Dakota State* 32 6 11/19 NE Missouri State& 18 6 11/26 North Dakota State& 14 7 12/3 at North Alabama& 7 35 302 166 1995 (9-2-0, 8-1 NCC) NCC CHAMPIONS Coach: Roger Thomas 9/9 at Bemidji State^ 63 0 9/16 Northern Colorado* 34 13 9/23 at Augustana* 39 29 9/30 South Dakota State* 14 3 10/7 at Nebraska-Omaha*^ 31 16 10/14 MSU Mankato*# 27 21 10/21 at South Dakota* 16 10/14 MSU Mankato*# 27 21 10/28 at Morningside* 44 21 11/4 North Dakota State* 35 21 11/18 North Dakota State* 35 21	9/25 MSU Mankato* 35 28 10/2 North Dakota State* 13 10 10/9 at Morningside* 31 6 10/16 Northern Colorado*# 24 16 10/23 at South Dakota State* 7 21 10/30 at Augustana* 27 0 11/6 St. Cloud State* 45 7 11/13 Nebraska-Omaha* 31 13 11/20 at NW Mo. State& (ot) 13 20 272 131 2000 (8-3-0, 6-3 NCC) Coach: Dale Lennon 9/2 Central Washington 52 7 9/9 Minnesota-Crookston 49 3 9/16 South Dakota* 42 14 9/23 at MSU Mankato* 28 0 9/30 at North Dakota State* 13 16 10/7 Morningside*# 54 6 10/14 at Northern Colorado* 38 24 10/21 South Dakota State* 42 0 10/28 Augustana* 23 35 11/4 at St. Cloud State* 42 0 10/28 Augustana* 23 35 11/4 at Nebraska-Omaha* 25 27 404 146 2001 (14-1-0, 7-1 NCC) NCC CHAMPIONS Coach: Dale Lennon NCAA Division II Champions 9/1 at Central Washington 17 14 9/8 Minnesota-Crookston^5 7 6 9/15 Northern Colorado*^1 13 7 9/22 New Haven^1 42 10
10/23 at Northern Colorado* 18 17 10/30 Augustana* 49 7 11/6 at Northern Michigan* 6 30 213 131 1983 (6-5-0, 4-5 NCC) Coach: Pat Behrns 9/3 Michigan Tech 55 7 9/10 Montana State 21 3 9/17 at Augustana* 24 26 9/24 South Dakota State* 27 28 10/1 at Northern Colorado* 24 26 10/8 MSU Mankato*# 23 9 10/15 at St. Cloud State* 35 6 10/22 Nebraska-Omaha* 24 19 10/29 at North Dakota State* 6 23 11/5 at South Dakota* 16 26 11/12 Morningside* 20 7 275 180 1984 (8-3-0, 6-3 NCC) Coach: Pat Behrns 9/1 Michigan Tech 42 13 9/8 Wisconsin-Superior 62 0 9/15 Augustana* 35 10 9/22 at South Dakota State* 46 7 9/29 Northern Colorado* 33 7 10/6 at MSU Mankato* 7 3 10/13 St. Cloud State*# 24 13 10/20 at Nebraska-Omaha* 3 28 10/27 North Dakota State* 3 14 11/3 South Dakota* 14 16 11/11 at Morningside* 30 0	9/17 at Augustana* 9 35 9/24 Morningside* 50 21 10/1 at St. Cloud State* 33 10 10/8 MSU Mankato* 18 21 10/15 Northern Colorado*# 52 40 10/22 at Nebraska-Omaha* 7 10 10/29 South Dakota State* 35 34 11/5 at South Dakota State* 27 34 292 228 1989 (3-7-1, 2-6-1 NCC) Coach: Roger Thomas 9/2 at No. Michigan 22 24 9/9 Minnesota-Duluth 17 14 9/16 South Dakota State* 13 23 9/23 at South Dakota State* 14 17 9/30 Morningside* 17 12 10/7 at Augustana* 39 49 10/14 Nebraska-Omaha* 33 23 10/21 at Northern Colorado* 17 34 10/28 St. Cloud State*# 18 31 11/4 at MSU Mankato* 14 14 11/11 at North Dakota St.* 0 21 204 262 1990 (7-3-0, 7-2 NCC) Coach: Roger Thomas 9/8 at Tex. A&M-Kingsville 23 26 9/15 at South Dakota St.* 24 21 9/29 at Morningside* 25 22 10/6 Augustana* 35 27 10/13 at Nebraska-Omaha* 35 10	11/27 MSU Mankato& 54 21 12/4 at Indiana, Pa.& 6 21 313 180 1994 (10-3-0, 7-2 NCC) NCC CHAMPIONS Coach: Roger Thomas 9/10 Bemidji State 42 6 9/17 at Morningside* 31 0 9/24 St. Cloud State* 17 18 10/1 at Northern Colorado* 6 21 10/8 at MSU Mankato* 17 16 10/15 Augustana*# 21 7 10/22 Nebraska-Omaha* 40 11 10/29 at North Dakota St.*^ 34 13 11/5 at South Dakota St.*^ 34 13 11/5 at South Dakota State* 32 6 11/19 NE Missouri State& 18 6 11/26 North Dakota State& 14 7 12/3 at North Alabama& 7 35 302 166 1995 (9-2-0, 8-1 NCC) NCC CHAMPIONS Coach: Roger Thomas 9/9 at Bemidji State^ 63 0 9/16 Northern Colorado* 34 13 9/23 at Augustana* 39 29 9/30 South Dakota State* 14 3 10/7 at Nebraska-Omaha*^ 31 16 10/14 MSU Mankato*# 27 21 10/21 at South Dakota* 42 21 11/4 North Dakota State* 0 35 10/28 at Morningside* 44 21 11/11 St. Cloud State* 35 21	9/25 MSU Mankato* 35 28 10/2 North Dakota State* 13 10 10/9 at Morningside* 31 6 10/16 Northern Colorado*# 24 16 10/23 at South Dakota State* 7 21 10/30 at Augustana* 27 0 11/6 St. Cloud State* 45 7 11/13 Nebraska-Omaha* 31 13 11/20 at NW Mo. State& (ot) 13 20 272 131 2000 (8-3-0, 6-3 NCC) Coach: Dale Lennon 9/2 Central Washington 52 7 9/9 Minnesota-Crookston 49 3 9/16 South Dakota* 42 14 9/23 at MSU Mankato* 28 0 9/30 at North Dakota State* 13 16 10/7 Morningside*# 54 6 10/14 at Northern Colorado* 38 24 10/21 South Dakota State* 42 0 10/28 Augustana* 23 35 11/4 at St. Cloud State* 42 0 10/28 Augustana* 23 35 11/4 at St. Cloud State* 38 14 11/11 at Nebraska-Omaha* 25 27 404 146 2001 (14-1-0, 7-1 NCC) NCC CHAMPIONS Coach: Dale Lennon NCAA Division II Champions 9/1 at Central Washington 17 14 9/8 Minnesota-Crookston 57 6 9/15 Northern Colorado* 13 7

	2019 MEDIA	GUIDE		
10/6	North Dakota State* 19 7	11/12 Minnesota Duluth& 23 12	2011 (8-3, 3-1 GWC)	9/24 at Montana State* 17 15
10/13	at St. Cloud State* 35 28	11/19 at Grand Valley State& 3 17	GREAT WEST CHAMPIONS	10/1 Cal Poly* 31 24
	Nebraska-Omaha*#(ot) 24 27 at MSU Mankato* 28 14	450 172	Coach: Chris Mussman	10/8 at Sacramento State* 40 7 10/15 Southern Utah*# 45 23
10/27 11/3	at MSU Mankato* 28 14 Augustana* 37 14	2006 (11-2, 6-1 NCC)	9/1 Drake^ 16 0 9/10 at Idaho 14 44	10/15 Southern Utah*# 45 23 10/22 at Idaho State* 28 21
	at South Dakota*^ 48 7	NCC CHAMPIONS	9/17 at Fresno State 22 27	10/29 Weber State* 27 19
	Winona State& 42 28	Coach: Dale Lennon	9/24 Black Hills State 53 19	11/5 at Northern Colorado* 23 13
11/24 12/1	Pittsburg State& 38 0 UC Davis& 14 2	9/1 at Central Wash.* 28 14 9/9 at Northern Iowa 35 31	10/1 at Southern Utah* 26 20 10/8 Montana Western 42 9	11/12 Northern Arizona* 38 31 12/3 Richmond^& 24 27
	vs. Grand Valley State# 17 14	9/16 Winona State 49 2	10/22 Cal Poly*# 19 23	309 283
,_	475 183	9/23 Western Washington* 26 20	10/29 at Northern Colorado 27 25	
2002 (9/30 at Augustana (ot)* 24 21	11/5 Sioux Falls 15 13	2017 (3-8, 2-6 BSC)
	5-6-0, 4-4 NCC)** HAMPIONS	10/7 Minnesota State* 24 3 10/14 at Nebraska-Omaha* 20 21	11/12 at UC Davis* 14 7 11/19 South Dakota* 38 37	Coach: Bubba Schweigert 8/31 at Utah^ 16 37
	: Dale Lennon	10/28 Minnesota Duluth* 38 14	286 224	9/9 Missouri State 34 0
8/29	Minnesota-Crookston 57 0	11/4 at St. Cloud State (ot)*# 34 27	2042 (7.4.2.7.05)	9/16 at South Dakota 7 45
9/7 9/14	Central Washington 7 43 Mesa State 66 7	11/11 South Dakota* 33 26 11/18 Winona State& 42 0	2012 (5-6, 3-5 BSC) Coach: Chris Mussman	9/23 Montana State* 21 49 9/30 at UC Davis^* 24 48
9/21	at Northern Colorado* 12 28	11/25 at Nebraska-Omaha& 38 35	8/30 SD Mines^ 66 0	10/7 Northern Colorado*# 48 38
10/5	at South Dakota State* 21 13	12/2 at Grand Valley St.& 20 30	9/8 Portland State 45 37	10/14 at Montana* 17 41
	at North Dakota State* 12 6 St. Cloud State*# 17 20	411 244	9/15 at San Diego State 41 49 9/22 at Sacramento State* 35 13	10/21 Sacramento State* 27 34 10/28 at Portland State* 48 21
	at Nebraska-Omaha* 17 20	2007 (10-2-0, 6-1 NCC)	9/22 at Sacramento State* 33 13 9/29 Cal Poly 17 35	11/04 at Southern Utah^* 21 47
11/2	MSU Mankato* 35 36	Coach: Dale Lennon	10/6 at Eastern Washington* 17 55	11/11 Eastern Washington* 14 21
11/9	at Augustana* 31 38	8/23 Humboldt State 59 0	10/13 Northern Arizona*# 38 45	277 381
11/16	South Dakota* 20 0 295 211	9/8 at Southern Utah 37 10 9/15 Central Washington* 35 28	10/20 Montana* 40 34 10/27 at Montana State* 10 55	2018 (6-5, FCS Independent)
**Note	: Due to an NCAA ruling regarding	9/22 at Western Wash.* 63 42	11/3 Southern Utah* 33 29	Coach: Bubba Schweigert
Northe	rn Colorado's forfeiture of three	9/29 Augustana*# 37 0	11/17 at Northern Colorado* 27 28	8/30 Mississippi Valley State 35 7
,	IND's 2002 NCC record is officially	10/6 at Minnesota State* 38 34	369 380	9/8 at Washington 3 45
	ed as 4-4. UND's overall record ls 5-6 due to NCAA bylaws.	10/13 Nebraska-Omaha* 17 28 10/27 at Minnesota Duluth* 31 14	2013 (3-8, 2-6 BSC)	9/15 at Sam Houston State 24 23 9/22 Idaho State# 21 25
remain	is 5 o due to NEAA bylaws.	11/3 St. Cloud State* 59 14	Coach: Chris Mussman	9/29 at Northern Colorado 38 13
	12-2-0, 7-0 NCC)	11/10 at South Dakota 31 27	8/29 Valparaiso^ 69 10	10/13 Montana 41 14
<u>Coach:</u> 9/6	UM-Crookston 59 0	11/17 Winona State& 44 2 11/24 at Grand Valley St.& 14 21	9/7 South Dakota State 28 35 9/14 Montana 17 55	10/20 at Sacramento State 41 15 10/27 Weber State 30 35
9/13	at Mesa State (ot) 24 31	465 220	9/14 Montana State* 20 63	11/3 at Idaho 27 31
9/20	Newberry 42 23		10/5 at Idaho State* 28 25	11/10 Portland State 17 10
9/27	Augustana*# 13 3	2008 (6-4-0, 1-2 GWC)	10/12 Eastern Washington*# 14 35	11/17 at Northern Arizona 16 31
10/4 10/11	St. Cloud State* 29 28 at South Dakota State* 25 24	Coach: Chris Mussman 8/28 Texas A&M-Kingsville 40 14	10/19 Sacramento State* 7 31 10/26 at Portland State* 10 14	293 249
	North Dakota State (ot)* 28 21	9/6 St. Cloud State 31 17	11/2 at Northern Arizona* 27 48	
	at Minnesota State* 41 25	9/13 Wisconins-LaCrosse 45 7	11/9 Northern Colorado* 24 21	
11/1 11/8	Nebraska-Omaha* 38 35 at South Dakota* 37 3	9/18 at Idaho State 38 35 9/27 at Southeastern La. 35 38	11/16 at UC Davis* 18 34 262 371	
	Pittsburg State& 24 14	9/27 at Southeastern La. 35 38 10/18 Western Washington# 42 32	202 3/1	* Conference game (UND was a member of the
	Winona State& 36 29	10/25 at UC Davis* 21 34	2014 (5-7, 3-5 BSC)	North Central Conference (NCC) from 1922-2007, the Great West Conference from 2008-2011 and
12/6	North Alabama& 29 22	11/1 at Southern Illinois 21 40	Coach: Bubba Schweigert	the Big Sky Conference from 2012-2017)
12/13	Grand Valley State# 3 10 428 268	11/8 Southern Utah* 14 15 11/22 at South Dakota (ot)* 34 31	8/28 at San Jose State^ 10 42 9/6 Robert Morris^ 16 13	^ Night games
	420 200	321 263	9/13 Missouri State 0 38	# Homecoming & NCAA Playoff Games
	11-3-0, 4-2 NCC)		9/20 Stony Brook 13 3	a New York admics
	Delta State 28 19	2009 (6-5-0, 2-2 GWC) Coach: Chris Mussman	9/27 at Montana State* 18 29 10/4 Montana* 15 18	
9/4	Mesa State 65 7	9/5 at Texas Tech 13 38	10/4 Montana 13 16 10/11 Portland State* 24 16	
9/11	Central Washington 34 0	9/19 at Northwestern State 27 20	10/25 at Southern Utah* 17 35	
9/25	at Augustana* 13 7	9/26 at Stephen F. Austin 31 65	11/1 at Eastern Washington* 3 54	
10/2 10/9	at St. Cloud State* 17 21 Ferris State 45 0	10/3 South Dakota*# 27 12 10/10 Stony Brook 31 24	11/8 Weber State* 12 24 11/15 Northern Arizona* 30 28	
	Minnesota Duluth*# 26 0	10/17 Sioux Falls 13 28	11/22 at Northern Colorado* 33 14	
	Minnesota State* 20 3	10/24 at Southern Utah* 10 35	191 314	
10/30 11/6	at Nebraska-Omaha* 17 27 South Dakota* 41 21	10/31 Cal Poly* 31 17 11/7 Southern Oregon 30 24	2015 (7-4, 5-5 BSC)	
	at St. Cloud State (ot)& 20 17	11/14 at UC Davis* 20 28	Coach: Bubba Schweigert	
	at Michigan Tech& 20 3	11/28 at Central Arkansas 17 16	9/5 at Wyoming 24 13	
	Grand Valley State 9 19 15	250 307	9/12 Drake 21 18	
12/4	<u>at Pittsburg State& 19 31</u> 384 171	2010 (3-8, 0-4 GWC)	9/19 at North Dakota State 9 34 9/26 UC Davis* 31 24	
		Coach: Chris Mussman	10/3 at Portland State* 19 17	
	10-3, 4-2 NCC)	9/2 at Idaho 0 45	10/10 Idaho State*# 31 37	
	HAMPIONS : Dale Lennon	9/11 at Northern Illinois 17 23 9/18 Northeastern State 55 14	10/17 at Weber State* 24 25 10/24 at Montana* 16 42	
8/27	at Central Washington 44 20	9/25 Northwestern State 49 24	10/24 at Montana 10 42 10/31 Montana State* 44 38	
9/03	West Chester 41 7	10/2 at South Dakota* 17 27	11/14 Northern Colorado* 45 14	
9/10 9/17	at Winona State 51 6 Western Washington 47 7	10/9 Southern Utah*# 21 31 10/23 Cal Poly* 21 22	11/21 at Cal Poly* 45 21 309 283	
9/17	Augustana* 52 3	10/23 Carpoly" 21 22 10/30 Lamar 31 6	309 283	
10/1	St. Cloud State* 37 14	11/6 UC Davis* 16 35	2016 (9-3, 8-0 BSC)	
10/8	Ferris State 44 7	11/13 at Montana 17 27	BIG SKY CHAMPIONS	
1015 10/22	at Minnesota Duluth* 33 10 at Minnesota State*# 26 7	11/20 at South Dakota State 0 21 244 275	Coach: Bubba Schweigert 9/1 at Stony Brook^ 9 13	
	Nebraska-Omaha* 19 20	277 2/3	9/10 at Bowling Green 26 27	
11/5	at South Dakota* 30 42		9/17 South Dakota (2ot) 47 44	
			ı	